#### **Trademarks**

Autel®, MaxiSys®, MaxiDAS®, MaxiScan®, MaxiRecorder®, MaxiTPMS®, and MaxiCheck® are trademarks of Autel Intelligent Technology Corp., Ltd., registered in China, the United States and other countries. All other marks are trademarks or registered trademarks of their respective holders.

#### **Copyright Information**

No part of this manual may be reproduced, stored in a retrieval system or transmitted, in any form or by any means, electronic, mechanical, photocopying, recording, or otherwise, without the prior written permission of Autel.

#### **Disclaimer of Warranties and Limitation of Liabilities**

All information, specifications and illustrations in this manual are based on the latest information available at the time of printing.

Autel reserves the right to make changes at any time without notice. While information of this manual has been carefully checked for accuracy, no guarantee is given for the completeness and correctness of the contents, including but not limited to the product specifications, functions, and illustrations.

Autel will not be liable for any direct damages or for any special, incidental, or indirect damages or for any economic consequential damages (including lost profits).

#### IMPORTANT

Before operating or maintaining this unit, please read this manual carefully, paying extra attention to the safety warnings and precautions.

#### For Services and Support:



http://pro.autel.com www.autel.com



1-855-288-3587/1-855-AUTELUS (North America) 0086-755-8614 7779 (China)



support@autel.com

For details, please refer to the Service and Support section in this manual.

#### Safety Precautions and Warnings

To prevent personal injury or damage to vehicles and/or the scan tool, read this instruction manual first and observe the following safety precautions at a minimum whenever working on a vehicle:

- Always perform automotive testing in a safe environment.
- Wear safety eye protection that meets ANSI standards.
- Keep clothing, hair, hands, tools, test equipment, etc. away from all moving or hot engine parts.
- Operate the vehicle in a well-ventilated work area: Exhaust gases are poisonous.
- Put blocks in front of the drive wheels and never leave the vehicle unattended while running tests.
- Use extreme caution when working around the ignition coil, distributor cap, ignition wires and spark plugs. These components create hazardous voltages when the engine is running.
- Put the transmission in PARK (for automatic transmission) or NEUTRAL (for manual transmission) and make sure the parking brake is engaged.
- Keep a fire extinguisher suitable for gasoline/chemical/ electrical fires nearby.
- Don't connect or disconnect any test equipment while the ignition is on or the engine is running.
- Keep the scan tool dry, clean, free from oil/water or grease. Use a mild detergent on a clean cloth to clean the outside of the scan tool, when necessary.

#### **CONTENTS**

1	GENERAL INFORMATION	1
	On-Board Diagnostics (OBD) II	1
	DIAGNOSTIC TROUBLE CODES (DTCs)	1
	LOCATION OF THE DATA LINK CONNECTOR (DLC)	2
	OBD II READINESS MONITORS	3
	OBD II MONITOR READINESS STATUS	4
	OBD II DEFINITIONS	4
2	USING THE SCAN TOOL	6
	Tool Description	6
	SPECIFICATIONS	6
	Product Features	7
	VEHICLE COVERAGE	7
3	OPERATING INSTRUCTIONS	9
	READ CODES	9
	ERASE CODES	11
	RETRIEVE I/M READINESS STATUS	12
	VIEW VIN NUMBER	14
	RESCAN DATA	14
4	WARRANTY AND SERVICE	15
	LIMITED ONE YEAR WARRANTY	15
	SERVICE AND SUPPORT	16
5	DIAGNOSTIC TROUBLE CODE (DTC) DEFINITIONS	17

### **1** General Information

#### **On-Board Diagnostics (OBD) II**

The first generation of On-Board Diagnostics (called OBD I) was developed by the California Air Resources Board (ARB) and implemented in 1988 to monitor some of the emission control components on vehicles. As technology evolved and the desire to improve the On-Board Diagnostic system increased, a new generation of On-Board Diagnostic system was developed. This second generation of On-Board Diagnostic regulations is called "OBD II".

The OBD II system is designed to monitor emission control systems and key engine components by performing either continuous or periodic tests of specific components and vehicle conditions. When a problem is detected, the OBD II system turns on a warning lamp (MIL) on the vehicle instrument panel to alert the driver typically by the phrase of "Check Engine" or "Service Engine Soon". The system will also store important information about the detected malfunction so that a technician can accurately find and fix the problem. Here below follow three pieces of such valuable information:

- Whether the Malfunction Indicator Light (MIL) is commanded 'on' or 'off':
- 2) Which, if any, Diagnostic Trouble Codes (DTCs) are stored;
- 3) Readiness Monitor status.

#### **Diagnostic Trouble Codes (DTCs)**

OBD II Diagnostic Trouble Codes are codes that are stored by the on-board computer diagnostic system in response to a problem found in the vehicle. These codes identify a particular problem area and are intended to provide you with a guide as to where a fault might be occurring within a vehicle. OBD II Diagnostic Trouble Codes consists of a five-digit alphanumeric code. The first character, a letter, identifies which control system sets the code. The other four characters, all numbers, provide additional information on where the DTC originated and the operating conditions that caused it to set. Here below is an example to illustrate the structure of the digits:




Figure 1-1

#### Location of the Data Link Connector (DLC)

The DLC (Data Link Connector or Diagnostic Link Connector) is the standardized 16-cavity connector where diagnostic scan tools interface with the vehicle's on-board computer. The DLC is usually located 12 inches from the center of the instrument panel (dash), under or around the driver's side for most vehicles. If Data Link Connector is not located under dashboard, a label should be there telling location. For some Asian and European vehicles, the DLC is located behind the ashtray and the ashtray must be removed to access the connector. If the DLC cannot be found, refer to the vehicle's service manual for the location.



Figure 1-2

#### **OBD II Readiness Monitors**

An important part of a vehicle's OBD II system is the Readiness Monitors, which are indicators used to find out if all of the emissions components have been evaluated by the OBD II system. They are running periodic tests on specific systems and components to ensure that they are performing within allowable limits.

Currently, there are eleven OBD II Readiness Monitors (or I/M Monitors) defined by the U.S. Environmental Protection Agency (EPA). Not all monitors are supported by all vehicles and the exact number of monitors in any vehicle depends on the motor vehicle manufacturer's emissions control strategy.

**Continuous Monitors** – Some of the vehicle components or systems are continuously tested by the vehicle's OBD II system, while others are tested only under specific vehicle operating conditions. The continuously monitored components listed below are always ready:

- 1) Misfire
- 2) Fuel System
- 3) Comprehensive Components (CCM)

Once the vehicle is running, the OBD II system is continuously checking the above components, monitoring key engine sensors, watching for engine misfire, and monitoring fuel demands.

**Non-Continuous Monitors** – unlike the continuous monitors, many emissions and engine system components require the vehicle to be operated under specific conditions before the monitor is ready. These monitors are termed non-continuous monitors and are listed below:

- 4) EGR System
- 5) O2 Sensors
- 6) Catalyst
- 7) Evaporative System
- 8) O2 Sensor Heater
- Secondary air
- 10) Heated Catalyst
- 11) A/C system

#### **OBD II Monitor Readiness Status**

OBD II systems must indicate whether or not the vehicle's PCM's monitor system has completed testing on each component. Components that have been tested will be reported as "Ready", or "Complete", meaning they have been tested by the OBD II system. The purpose of recording readiness status is to allow inspectors to determine if the vehicle's OBD II system has tested all the components and/or systems.

The power-train control module (PCM) sets a monitor to "Ready" or "Complete" after an appropriate drive cycle has been performed. The drive cycle that enables a monitor and sets readiness codes to "Ready" varies for each individual monitor. Once a monitor is set as "Ready" or "Complete", it will remain in this state. A number of factors, including erasing of diagnostic trouble codes (DTCs) with a scan tool or a disconnected battery, can result in Readiness Monitors being set to "Not Ready". Since the three continuous monitors are constantly evaluating, they will be reported as "Ready" all of the time. If testing of a particular supported non-continuous monitor has not been completed, the monitor status will be reported as "Not Complete" or "Not Ready."

In order for the OBD monitor system to become ready, the vehicle should be driven under a variety of normal operating conditions. These operating conditions may include a mix of highway driving and stop and go, city type driving, and at least one overnight-off period. For specific information on getting your vehicle's OBD monitor system ready, please consult your vehicle owner's manual.

#### **OBD II Definitions**

**Power-train Control Module (PCM)** – OBD II terminology for the on-board computer that controls engine and drive train.

**Malfunction Indicator Light (MIL)** – Malfunction Indicator Light (Service Engine Soon, Check Engine) is a term used for the light on the instrument panel. It is to alert the driver and/or the repair technician that there is a problem with one or more of vehicle's systems and may cause emissions to exceed federal standards. If the MIL illuminates with a steady light, it indicates that a problem has been detected and the vehicle should be serviced as soon as possible. Under certain conditions, the dashboard light will blink or flash. This indicates a severe problem and flashing is intended to discourage vehicle operation. The vehicle onboard diagnostic system

cannot turn the MIL off until necessary repairs are completed or the condition no longer exists.

**DTC** – Diagnostic Trouble Codes (DTC) that identify which section of the emission control system has malfunctioned.

**Enabling Criteria** – also termed Enabling Conditions. They are the vehicle-specific events or conditions that must occur within the engine before the various monitors will set, or run. Some monitors require the vehicle to follow a prescribed "drive cycle" routine as part of the enabling criteria. Drive cycles vary among vehicles and for each monitor in any particular vehicle.

**OBD II Drive Cycle** – a specific mode of vehicle operation that provides conditions required to set all the readiness monitors applicable to the vehicle to the "ready" condition. The purpose of completing an OBD II drive cycle is to force the vehicle to run its onboard diagnostics. Some form of a drive cycle needs to be performed after DTCs have been erased from the PCM's memory or after the battery has been disconnected. Running through a vehicle's complete drive cycle will "set" the readiness monitors so that future faults can be detected. Drive cycles vary depending on the vehicle and the monitor that needs to be reset. For vehicle specific drive cycle, consult the vehicle's Owner's Manual.

Freeze Frame Data – when an emissions related fault occurs, the OBD II system not only sets a code but also records a snapshot of the vehicle operating parameters to help in identifying the problem. This set of values is referred to as Freeze Frame Data and may include important engine parameters such as engine RPM, vehicle speed, air flow, engine load, fuel pressure, fuel trim value, engine coolant temperature, ignition timing advance, or closed loop status.

## 2 Using the Scan Tool

#### **Tool Description**



Figure 2-1

- OBD II CONNECTOR connects the scan tool to the vehicle's Data Link Connector (DLC).
- 2) LCD DISPLAY indicates test results. Backlit, 128 x 64 pixel display.
- ENTER/Exit BUTTON confirms a selection (or action) from a menu. Or returns to previous menu.
- 4) SCROLL BUTTON scrolls through menu items or cancel an operation.

#### **Specifications**

- 1) Display: Backlit LCD, 2 lines, 8 characters each line.
- Operating Temperature: 0 to 50°C (32 to 122 F°)
- 3) Storage Temperature: -20 to 70°C (-4 to 158 F°)
- 4) External Power: DC12V provided via the vehicle's battery

5) Dimensions:

Length: 110 mm (4.33") Width: 69 mm (2.72") Height: 18 mm (0.71")

6) NW: 153 g (0.337 lb.)

#### **Product Features**

- Works with all 1996 and newer cars & light trucks that are OBDII compliant (including the CAN, VPW, PWM, ISO and KWP2000 protocols).
- Reads and clears generic and manufacturer specific Diagnostic Trouble Codes (DTCs) and turns off check engine light.
- Supports multiple trouble code requests: generic codes, pending codes and manufacturer's specific codes.
- 4) Reviews the emission readiness status of OBD monitors.
- 5) Retrieves VIN (Vehicle Identification No.) on 2002 and newer vehicles that support Mode 9.
- 6) Determines the malfunction indicator lamp (MIL) status.
- 7) Easy to use with one plug-in; highly reliable and accurate.
- 8) Easy-to-read crystal-clear backlit 2-line LCD display.
- Stand-alone unit with no need for an additional laptop computer to operate.
- 10) Small in size and conveniently fits in your palm.
- 11) Safely communicates with the on-board computer.
- 12) No batteries needed--powered via detachable OBD II cable.

#### **Vehicle Coverage**

The MaxiLink ML301 OBDII Scanner is specially designed to work with all OBD II compliant vehicles, including those equipped with next-generation protocol -- Control Area Network (CAN). It is required by EPA that all 1996 and newer vehicles (cars and light trucks) sold in the United States must be OBD II compliant and this includes all Domestic, Asian and European vehicles.

A small number of 1994 and 1995 model year gasoline vehicles are OBD II compliant. To verify if a 1994 or 1995 vehicle is OBD II compliant, check the Vehicle Emissions Control Information (VECI) Label which is located under the hood or by the radiator of most vehicles. If the vehicle is OBD II

compliant, the label will designate "OBD II Certified". Additionally, Government regulations mandate that all OBD II compliant vehicles must have a "common" sixteen-pin Data Link Connector (DLC).

For your vehicle to be OBD II compliant it must have a 16-pin DLC (Data Link Connector) under the dash and the Vehicle Emission Control Information Label must state that the vehicle is OBD II compliant.

## **3** Operating Instructions

#### **Read Codes**

CAUTION: Don't connect or disconnect any test equipment with ignition on or engine running.

- 1. Turn the ignition off.
- Locate the 16-pin Data Link Connector (DLC) and plug into the Scan Tool cable connector to the DLC.
- Wait for the LCD display to read C.A.N.OBD2.



Figure 3-1

- 4. Turn the ignition on. But do not start the engine.
- Press the ENTER button. A sequence of messages showing the OBD2 protocols will be observed on the display until the vehicle protocol is detected.

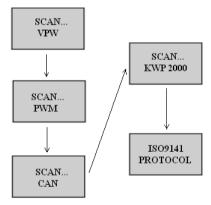


Figure 3-2

 Not all the above messages will be displayed unless protocol of the vehicle being tested is the last one — the ISO9141 protocol. They will stop appearing after the vehicle protocol is detected and a confirmation message of "XXX Protocol" is displayed.

- If a "LINK ERROR!" message shows up, turn the ignition off for about 10 seconds, check if the Scan Tool's OBDII connector is securely connected to the vehicle's DLC, and then turn the ignition back to on. Repeat the procedure from step 5. If the "LINK ERROR" message does not go away, then there may be problems for the Scan Tool to communicate with the vehicle.
- Wait for the main menu to come up after a brief overview displaying the scanning results with the total number of DTCs and the overall I/M Monitor Status

DTC: 02 IM: YES

Figure 3-3

7. Select **DTC** from the main menu by pressing the **ENTER** button.

MENU: 1. DTC

Figure 3-4

 If there are no Diagnostic Trouble Codes retrieved, the display will indicate NO CODES.

> NO CODES

Figure 3-5

 If there are any Diagnostic Trouble Codes, then the total number of the Fault Codes followed by that of the Pending Codes will be reported on the display.

> FAULT:02 PEND: 02

Figure 3-6

- 8. Read the Diagnostic Trouble Codes by pressing the SCROLL button.
  - The first code number will appear on the first line of the LCD display, the numerical sequence of the code and the total number

of the codes stored will appear on the second line. To view additional codes, press the **SCROLL** button to scroll, as necessary, until all the codes have been shown up.

P0101 01/04

Figure 3-7

 If the code retrieved is a pending code, a "PD" will show on the LCD display in the end.

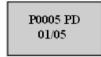


Figure 3-8

- To view previous codes, press the SCROLL button to scroll through to the end, and then start from the first of the list.
- 9. Look up part 5 for Diagnostic Trouble Code Definitions. Match the retrieved DTC(S) with those listed and read the definitions.

#### **Erase Codes**

CAUTION: Erasing the Diagnostic Trouble Codes allows the Scan Tool to delete not only the codes from the vehicle's on-board computer, but also "Freeze Frame" data and manufacturer specific enhanced data. Further, the I/M Readiness Monitor Status for all vehicle Monitors is reset to Not Ready or Not Complete status. Do not erase the codes before the system has been checked completely by a technician.

 If you decide to erase the DTCs, Select 2. ERASE from the main menu by pressing the ENTER button.



Figure 3-9

 If the Scan Tool is not connected or no communication is established with the vehicle yet, then refer to Read Codes from 1 to 6. A message of "ERASE? YES NO" comes up asking for your confirmation.



Figure 3-10

- If you do not want to proceed with erasing the codes, press SCROLL to exit.
- 4. If you do wish to proceed to erase the codes, then press **ENTER**.
- 5. If the codes are cleared successfully, an "ERASE DONE!" message will show on the display. Press ENTER to return to the main Menu list.



Figure 3-11

6. If the codes are not cleared, then an "ERASE FAIL!" message will appear. Press the ENTER button to return to the main Menu list.



Figure 3-12

HOT KEY: Pressing and Holding the **SCROLL** button for about 3 seconds will allow you to erase the DTCs more quickly than through the main menu.

#### Retrieve I/M Readiness Status

#### **IMPORTANT**

- I/M Readiness function is used to check the operations of the Emission System on OBD2 compliant vehicles. It is an excellent function to use prior to having a vehicle inspected for compliance to a state emissions program.
- An I/M Readiness Status result of "NO" does not necessarily indicate
  that the vehicle being tested will fail the state I/M inspection. For some
  states, one or more such monitors may be allowed to be "Not Ready" to
  pass the emissions inspection.

**YES** – all monitors supported on the vehicle have completed their diagnostic testing and the MIL light is not on.\

**NO** – at least one monitor supported on the vehicle has not completed its diagnostic testing, and (or) the "Check Engine" (MIL) light is on.

**READY** – indicates that a particular monitor being checked has completed its diagnostic testing.

**Not RDY (NOT READY)** – indicates that a particular monitor being checked has not completed its diagnostic testing.

**N/A** – the monitor is not supported on that vehicle.

- $\rightarrow$  a flashing Right Arrow indicates additional information is available on the next screen.
- $\leftarrow$  a flashing Left Arrow indicates additional information is available on the previous screen.
- 1. Select **3. I/M** from the main menu by pressing the **ENTER** button.



Figure 3-13

- If the Scan Tool is not connected yet, then refer to Read Codes from 1 to 6.
- 2. Use the SCROLL button to view the status of the MIL light (**ON** or **OFF**) and the following monitors:

MISFIRE - Misfire monitor

FUEL - Fuel System Monitor

**CCM** – Comprehensive Components Monitor

**CAT** – Catalyst Monitor

**HCM** – Heated Catalyst Monitor

**EVAP** – Evaporative System Monitor

2AIR - Secondary Air Monitor

A/C - A/C system Monitor

O2S - O2 Sensors Monitor

HO2S - O2 Sensor Heater Monitor

EGR - EGR System Monitor

Press the ENTER button to return to the main Menu.

#### **View VIN Number**

The **View VIN** function allows you to retrieve the Vehicle Identification No. on 2002 and newer vehicles that support Mode 9.

Select 4. VIN from the main menu by pressing the ENTER Button.



Figure 3-14

- If the Scan Tool is not connected yet, then refer to Read Codes from step 1 to.
- Use the SCROLL button to view additional digits of the 17-digit string.
  - → a flashing Right Arrow indicates additional digits of VIN string are available on the next screen.
  - $\leftarrow$  a flashing Left Arrow indicates additional digits of VIN string are available on the previous screen.
- 3. Press the ENTER button to return to the main Menu.

#### Rescan Data

The **RESCAN** function allows you to retrieve the most current data stored in the ECM or to re-link to the vehicle if communication is disconnected.

 Select 5. RESCAN from the main menu by pressing the ENTER button.



Figure 3-15

- If the Scan Tool is not connected yet, then refer to Read Codes from 1 to 6.
- Use either the SCROLL or ENTER button to return to the main menu.

## 4 Warranty and Service

#### **Limited One Year Warranty**

Autel Intelligent Technology Corp., Ltd. (the Company) warrants the original retail purchaser of this device that should this product or any part thereof during normal usage and under normal conditions be proven defective in material or workmanship that results in product failure within 1 year period from the date of delivery, such defect(s) will be repaired, or replaced (with new or rebuilt parts) with Proof of Purchase, at the Company's option, without charge for parts or labor directly related to the defect(s).

The Company shall not be liable for any incidental or consequential damages arising from the use, misuse, or mounting of the device. Some states do not allow limitation on how long an implied warranty lasts, so the above limitations may not apply to you.

#### This warranty does not apply to:

- Products subjected to abnormal use or conditions, accident, mishandling, neglect, unauthorized alteration, misuse, improper installation or repair or improper storage;
- Products whose mechanical serial number or electronic serial number has been removed, altered or defaced;
- Damage from exposure to excessive temperatures or extreme environmental conditions;
- Damage resulting from connection to, or use of any accessory or other product not approved or authorized by the Company;
- 5) Defects in appearance, cosmetic, decorative or structural items such as framing and non-operative parts.
- Products damaged from external causes such as fire, dirt, sand, battery leakage, blown fuse, theft or improper usage of any electrical source.

#### IMPORTANT

All contents of the product may be deleted during the process of repair. You should create a back-up copy of any contents of your product before delivering the product for warranty service.

#### **Service and Support**

If you have any questions regarding the product, please contact one of our offices in your region or your local distributor.

#### **AUTEL NORTH AMERICA**

Phone: 855-AUTEL-US (855-288-3587) Mon.-Fri. 9am-6pm EST

• Website: <u>www.autel.com</u>

• Email: <u>ussupport@autel.com</u>

 Address: 175 Central Avenue, Suite 200, Farmingdale, New York, USA 11735

#### **AUTEL EUROPE**

• Phone: 0049 (0) 61032000522

Website: <u>www.autel.eu</u>

• Email: sales.eu@autel.com, support.eu@autel.com

Address: Robert-Bosch-Strasse 25, 63225, Langen, Germany

#### **AUTEL CHINA HQ**

Phone: 0086-755-8614 7779

Website: www.autel.comEmail: support@autel.com

 Address: 6th-10th floor, Building B1, Zhiyuan, Xueyuan Road, Xili, Nanshan, Shenzhen, 518055, China.

#### **AUTEL SOUTH AMERICA**

Phone: (+507) 308-7566Website: www.autel.com/es

• Email: sales.latin@autel.com, latsupport@autel.com

 Address: Office 103, Building 3845, International Business Park, Veracruz, Panamá Pacífico, Panamá

#### **AUTEL AUSTRALIA**

Phone: 03 9480 2978 / +61 476293327

Website: <a href="www.autel.com.au">www.autel.com.au</a>Email: <a href="sales@autel.com.au">sales@autel.com.au</a>

Address: 155 Islington Street, Melbourne, Collingwood, VIC

# **5** Diagnostic Trouble Code (DTC) Definitions

The following Diagnostic Trouble Code Definitions lists provide only Generic Diagnostic Trouble Codes. For Manufacturer Specific Diagnostic Trouble Code Definitions, consult the vehicle's service manual or the enclosed CD software.

CAUTION: Parts or components should not be replaced based on only a DTC without first consulting the vehicle service manual for more information on possible causes of the fault as well as required testing procedures.

#### **OBDII Generic DTC Definitions**

DTC	Definition
P0001	Fuel Volume Regulator Control Circuit/Open
P0002	Fuel Volume Regulator Control Circuit Range/Performance
P0003	Fuel Volume Regulator Control Circuit Low
P0004	Fuel Volume Regulator Control Circuit High
P0005	Fuel Shutoff Valve "A" Control Circuit/Open
P0006	Fuel Shutoff Valve "A" Control Circuit Low
P0007	Fuel Shutoff Valve "A" Control Circuit High
P0008	Engine Position System Performance Bank 1
P0009	Engine Position System Performance Bank 2
P000A	"A" Camshaft Position Slow Response Bank 1
P000B	"B" Camshaft Position Slow Response Bank 1
P000C	"A" Camshaft Position Slow Response Bank 2
P000D	"B" Camshaft Position Slow Response Bank 2
P000E	Fuel Volume Regulator Control Exceeded Learning Limit
P000F	Fuel System Over Pressure Relief Valve Activated
P0010	"A" Camshaft Position Actuator Circuit/Open Bank 1
P0011	"A" Camshaft Position - Timing Over-Advanced or System Performance Bank 1
P0012	"A" Camshaft Position - Timing Over-Retarded Bank 1
P0013	"B" Camshaft Position - Actuator Circuit/Open Bank 1
P0014	"B" Camshaft Position - Timing Over-Advanced or System Performance Bank 1
P0015	"B" Camshaft Position - Timing Over-Retarded Bank 1
P0016	Crankshaft Position - Camshaft Position Correlation Bank 1 Sensor A

P0017	Crankshaft Position - Camshaft Position Correlation Bank 1 Sensor B
P0018	Crankshaft Position - Camshaft Position Correlation Bank 2 Sensor A
P0019	Crankshaft Position - Camshaft Position Correlation Bank 2 Sensor B
P001A	"A" Camshaft Profile Control Circuit/Open Bank 1
P001B	"A" Camshaft Profile Control Circuit Low Bank 1
P001C	"A" Camshaft Profile Control Circuit High Bank 1
P001D	"A" Camshaft Profile Control Circuit/Open Bank 2
P001E	"A" Camshaft Profile Control Circuit Low Bank 2
P001F	"A" Camshaft Profile Control Circuit High Bank 2
P0020	"A" Camshaft Position Actuator Circuit/Open Bank 2
P0021	"A" Camshaft Position - Timing Over-Advanced or System Performance Bank 2
P0022	"A" Camshaft Position - Timing Over-Retarded Bank 2
P0023	"B" Camshaft Position - Actuator Circuit/Open Bank 2
P0024	"B" Camshaft Position - Timing Over-Advanced or System Performance Bank 2
P0025	"B" Camshaft Position - Timing Over-Retarded Bank 2
P0026	Intake Valve Control Solenoid Circuit Range/Performance Bank 1
P0027	Exhaust Valve Control Solenoid Circuit Range/Performance Bank 1
P0028	Intake Valve Control Solenoid Circuit Range/Performance Bank 2
P0029	Exhaust Valve Control Solenoid Circuit Range/Performance Bank 2
P002A	"B" Camshaft Profile Control Circuit/Open Bank 1
P002B	"B" Camshaft Profile Control Circuit Low Bank 1
P002C	"B" Camshaft Profile Control Circuit High Bank 1
P002D	"B" Camshaft Profile Control Circuit/Open Bank 2
P002E	"B" Camshaft Profile Control Circuit Low Bank 2
P002F	"B" Camshaft Profile Control Circuit High Bank 2
P0030	HO2S Heater Control Circuit Bank 1 Sensor 1
P0031	HO2S Heater Control Circuit Low Bank 1 Sensor 1
P0032	HO2S Heater Control Circuit High Bank 1 Sensor 1
P0033	Turbocharger/Supercharger Bypass Valve Control Circuit
P0034	Turbocharger/Supercharger Bypass Valve Control Circuit Low
P0035	Turbocharger/Supercharger Bypass Valve Control Circuit High
P0036	HO2S Heater Control Circuit Bank 1 Sensor 2
P0037	HO2S Heater Control Circuit Low Bank 1 Sensor 2
P0038	HO2S Heater Control Circuit High Bank 1 Sensor 2
P0039	Turbocharger/Supercharger Bypass Valve Control Circuit Range/Performance
P003A	Turbocharger/Supercharger Boost Control "A" Position Exceeded Learning Limit
P003B	Turbocharger/Supercharger Boost Control "B" Position Exceeded Learning Limit
P003C	"A" Camshaft Profile Control Performance/Stuck Off Bank 1

P003D	"A" Camshaft Profile Control Stuck On Bank 1
P003E	"A" Camshaft Profile Control Performance/Stuck Off Bank 2
P003F	"A" Camshaft Profile Control Stuck On Bank 2
P0040	O2 Sensor Signals Swapped Bank 1 Sensor 1/Bank 2 Sensor 1
P0041	O2 Sensor Signals Swapped Bank 1 Sensor 2/Bank 2 Sensor 2
P0042	HO2S Heater Control Circuit Bank 1 Sensor 3
P0043	HO2S Heater Control Circuit Low Bank 1 Sensor 3
P0044	HO2S Heater Control Circuit High Bank 1 Sensor 3
P0045	Turbocharger/Supercharger Boost Control "A" Circuit/Open
P0046	Turbocharger/Supercharger Boost Control "A" Circuit Range/Performance
P0047	Turbocharger/Supercharger Boost Control "A" Circuit Low
P0048	Turbocharger/Supercharger Boost Control "A" Circuit High
P0049	Turbocharger/Supercharger Turbine Overspeed
P004A	Turbocharger/Supercharger Boost Control "B" Circuit/Open
P004B	Turbocharger/Supercharger Boost Control "B" Circuit Range/Performance
P004C	Turbocharger/Supercharger Boost Control "B" Circuit Low
P004D	Turbocharger/Supercharger Boost Control "B" Circuit High
P004E	Turbocharger/Supercharger Boost Control "A" Circuit Intermittent/Erratic
P004F	Turbocharger/Supercharger Boost Control "B" Circuit Intermittent/Erratic
P0050	HO2S Heater Control Circuit Bank 2 Sensor 1
P0051	HO2S Heater Control Circuit Low Bank 2 Sensor 1
P0052	HO2S Heater Control Circuit High Bank 2 Sensor 1
P0053	HO2S Heater Resistance Bank 1 Sensor 1
P0054	HO2S Heater Resistance Bank 1 Sensor 2
P0055	HO2S Heater Resistance Bank 1 Sensor 3
P0056	HO2S Heater Control Circuit Bank 2 Sensor 2
P0057	HO2S Heater Control Circuit Low Bank 2 Sensor 2
P0058	HO2S Heater Control Circuit High Bank 2 Sensor 2
P0059	HO2S Heater Resistance Bank 2 Sensor 1
P005A	"B" Camshaft Profile Control Performance/Stuck Off Bank 1
P005B	"B" Camshaft Profile Control Stuck On Bank 1
P005C	"B" Camshaft Profile Control Performance/Stuck Off Bank 2
P005D	"B" Camshaft Profile Control Stuck On Bank 2
P005E	Turbocharger/Supercharger Boost Control "B" Supply Voltage Circuit Low
P005F	Turbocharger/Supercharger Boost Control "B" Supply Voltage Circuit High
P0060	HO2S Heater Resistance Bank 2 Sensor 2
P0061	HO2S Heater Resistance Bank 2 Sensor 3
P0062	HO2S Heater Control Circuit Bank 2 Sensor 3

P0063	HO2S Heater Control Circuit Low Bank 2 Sensor 3
P0064	HO2S Heater Control Circuit High Bank 2 Sensor 3
P0065	Air Assisted Injector Control Range/Performance
P0066	Air Assisted Injector Control Circuit or Circuit Low
P0067	Air Assisted Injector Control Circuit High
P0068	MAP/MAF - Throttle Position Correlation
P0069	Manifold Absolute Pressure - Barometric Pressure Correlation
P006A	MAP - Mass or Volume Air Flow Correlation Bank 1
P006B	MAP - Exhaust Pressure Correlation
P006C	MAP - Turbocharger/Supercharger Inlet Pressure Correlation
P006D	Barometric Pressure - Turbocharger/Supercharger Inlet Pressure Correlation
P006E	Turbocharger/Supercharger Boost Control "A" Supply Voltage Circuit Low
P006F	Turbocharger/Supercharger Boost Control "A" Supply Voltage Circuit High
P0070	Ambient Air Temperature Sensor Circuit
P0071	Ambient Air Temperature Sensor Range/Performance
P0072	Ambient Air Temperature Sensor Circuit Low
P0073	Ambient Air Temperature Sensor Circuit High
P0074	Ambient Air Temperature Sensor Circuit Intermittent
P0075	Intake Valve Control Solenoid Circuit Bank 1
P0076	Intake Valve Control Solenoid Circuit Low Bank 1
P0077	Intake Valve Control Solenoid Circuit High Bank 1
P0078	Exhaust Valve Control Solenoid Circuit Bank 1
P0079	Exhaust Valve Control Solenoid Circuit Low Bank 1
P007A	Charge Air Cooler Temperature Sensor Circuit Bank 1
P007B	Charge Air Cooler Temperature Sensor Circuit Range/Performance Bank 1
P007C	Charge Air Cooler Temperature Sensor Circuit Low Bank 1
P007D	Charge Air Cooler Temperature Sensor Circuit High Bank 1
P007E	Charge Air Cooler Temperature Sensor Circuit Intermittent/Erratic Bank 1
P007F	Charge Air Cooler Temperature Sensor Bank1/Bank2 Correlation
P0080	Exhaust Valve Control Solenoid Circuit High Bank 1
P0081	Intake Valve Control Solenoid Circuit Bank 2
P0082	Intake Valve Control Solenoid Circuit Low Bank 2
P0083	Intake Valve Control Solenoid Circuit High Bank 2
P0084	Exhaust Valve Control Solenoid Circuit Bank 2
P0085	Exhaust Valve Control Solenoid Circuit Low Bank 2
P0086	Exhaust Valve Control Solenoid Circuit High Bank 2
P0087	Fuel Rail/System Pressure - Too Low
P0088	Fuel Rail/System Pressure - Too High

P008A Low Pressure Fuel System Pressure - Too Low P008B Low Pressure Fuel System Pressure - Too Low P008B Low Pressure Fuel System Pressure - Too High P008C Fuel Cooler Pump Control Circuit/Open P008D Fuel Cooler Pump Control Circuit Low P008E Fuel Cooler Pump Control Circuit High P008F Fuel Cooler Pump Control Circuit High P008F Engine Coolant Temperature/Fuel Temperature Correlation P0090 Fuel Pressure Regulator 1 Control Circuit Low P0091 Fuel Pressure Regulator 1 Control Circuit High P0093 Fuel Pressure Regulator 1 Control Circuit High P0093 Fuel Pressure Regulator 1 Control Circuit High P0094 Fuel System Leak Detected - Large Leak P0095 Intake Air Temperature Sensor 2 Circuit Bank 1 P0096 Intake Air Temperature Sensor 2 Circuit Low Bank 1 P0097 Intake Air Temperature Sensor 2 Circuit Low Bank 1 P0098 Intake Air Temperature Sensor 2 Circuit Intermittent/Erratic Bank 1 P0099 Intake Air Temperature Sensor 2 Circuit Intermittent/Erratic Bank 1 P0099 Intake Air Temperature Sensor 2 Circuit Intermittent/Erratic Bank 1 P0090 Intake Air Temperature Sensor 2 Circuit Intermittent/Erratic Bank 1 P0090 Intake Air Temperature Sensor 2 Circuit Intermittent/Erratic Bank 1 P0090 Intake Air Temperature Sensor 2 Circuit Intermittent/Erratic Bank 1 P0090 Intake Air Temperature Sensor 2 Circuit Intermittent/Erratic Bank 1 P0090 Fuel Pressure Relief Control Circuit/Open P0090 Fuel Pressure Relief Control Circuit Low P0090 Fuel Pressure Relief Control Circuit Low P0090 Fuel Pressure Relief Control Circuit Bank 2 P0004 Charge Air Cooler Temperature Sensor Circuit Bank 2 P0005 Fuel Pressure Relief Control Stuck On P006 Intake Air Temperature Sensor Circuit High Bank 2 P007 Charge Air Cooler Temperature Sensor Circuit High Bank 2 P0006 Intake Air Temperature Sensor 2 Circuit Bank 2 P0007 Intake Air Temperature Sensor 2 Circuit Bank 2 P0008 Intake Air Temperature Sensor 2 Circuit High Bank 2 P0009 Intake Air Temperature Sensor 2 Circuit High Bank 2 P0009 Intake Air Temperature Sensor 2 Circuit High Bank 2 P0000 Intake Air Temperatu		·
P008B Low Pressure Fuel System Pressure - Too High P008C Fuel Cooler Pump Control Circuit/Open P008D Fuel Cooler Pump Control Circuit Low P008E Fuel Cooler Pump Control Circuit High P008F Engine Coolant Temperature/Fuel Temperature Correlation P0090 Fuel Pressure Regulator 1 Control Circuit/Open P0091 Fuel Pressure Regulator 1 Control Circuit Low P0092 Fuel Pressure Regulator 1 Control Circuit High P0093 Fuel System Leak Detected - Large Leak P0094 Fuel System Leak Detected - Small Leak P0095 Intake Air Temperature Sensor 2 Circuit Bank 1 P0096 Intake Air Temperature Sensor 2 Circuit Low Bank 1 P0097 Intake Air Temperature Sensor 2 Circuit High Bank 1 P0098 Intake Air Temperature Sensor 2 Circuit High Bank 1 P0099 Intake Air Temperature Sensor 2 Circuit High Bank 1 P0090 Intake Air Temperature Sensor 2 Circuit High Bank 1 P0090 Intake Air Temperature Sensor 2 Circuit High Bank 1 P0090 Fuel Pressure Relief Control Circuit/Open P0090 Fuel Pressure Relief Control Circuit Low P0090 Fuel Pressure Relief Control Circuit Low P0090 Fuel Pressure Relief Control Circuit High P0090 Fuel Pressure Relief Control Circuit High P0091 Fuel Pressure Relief Control Circuit High P0092 Fuel Pressure Relief Control Stuck On P0093 Fuel Pressure Relief Control Stuck On P0040 Charge Air Cooler Temperature Sensor Circuit Range/Performance Bank 2 P0041 Charge Air Cooler Temperature Sensor Circuit High Bank 2 P0042 Charge Air Cooler Temperature Sensor Circuit High Bank 2 P0043 Intake Air Temperature Sensor Circuit High Bank 2 P0044 Intake Air Temperature Sensor Circuit High Bank 2 P0045 Intake Air Temperature Sensor Circuit High Bank 2 P0046 Intake Air Temperature Sensor 2 Circuit Range/Performance Bank 2 P0047 Intake Air Temperature Sensor 2 Circuit Range/Performance Bank 2 P0048 Intake Air Temperature Sensor 2 Circuit Range/Performance Bank 2 P0049 Intake Air Temperature Sensor 2 Circuit Range/Performance Bank 2 P0049 Intake Air Temperature Sensor 1 Circuit Range/Performance Bank 2 P0040 Intake Air Temperature Sensor 1 Circuit Range/Per	P0089	Fuel Pressure Regulator 1 Performance
P008C Fuel Cooler Pump Control Circuit/Open P008D Fuel Cooler Pump Control Circuit Low P008E Fuel Cooler Pump Control Circuit High P008F Engine Coolant Temperature/Fuel Temperature Correlation P0090 Fuel Pressure Regulator 1 Control Circuit/Open P0091 Fuel Pressure Regulator 1 Control Circuit High P0092 Fuel Pressure Regulator 1 Control Circuit High P0093 Fuel System Leak Detected - Large Leak P0094 Fuel System Leak Detected - Small Leak P0095 Intake Air Temperature Sensor 2 Circuit Bank 1 P0096 Intake Air Temperature Sensor 2 Circuit Bank 1 P0096 Intake Air Temperature Sensor 2 Circuit Low Bank 1 P0098 Intake Air Temperature Sensor 2 Circuit High Bank 1 P0099 Intake Air Temperature Sensor 2 Circuit High Bank 1 P0090 Intake Air Temperature Sensor 2 Circuit High Bank 1 P0090 Intake Air Temperature Sensor 2 Circuit Intermittent/Erratic Bank 1 P0090 Intake Air Temperature Sensor 2 Circuit Low P0090 Fuel Pressure Relief Control Circuit/Open P0090 Fuel Pressure Relief Control Circuit Low P0090 Fuel Pressure Relief Control Circuit Low P0090 Fuel Pressure Relief Control Performance/Stuck Off P0090 Fuel Pressure Relief Control Stuck On P0000 Charge Air Cooler Temperature Sensor Circuit Bank 2 P0001 Charge Air Cooler Temperature Sensor Circuit Range/Performance Bank 2 P0001 Charge Air Cooler Temperature Sensor Circuit High Bank 2 P0002 Charge Air Cooler Temperature Sensor Circuit Intermittent/Erratic Bank 2 P0003 Intake Air Temperature Sensor 2 Circuit Bank 2 P0004 Charge Air Cooler Temperature Sensor Circuit Intermittent/Erratic Bank 2 P0005 Intake Air Temperature Sensor 2 Circuit Bank 2 P0006 Intake Air Temperature Sensor 2 Circuit Intermittent/Erratic Bank 2 P0007 Intake Air Temperature Sensor 2 Circuit Intermittent/Erratic Bank 2 P0008 Intake Air Temperature Sensor 2 Circuit Intermittent/Erratic Bank 2 P0009 Intake Air Temperature Sensor 2 Circuit Intermittent/Erratic Bank 2 P0000 Intake Air Temperature Sensor 1 Circuit Bank 2 P0000 Intake Air Temperature Sensor 1 Circuit Bank 2 P0000 Intake Air Temperature Sensor 1	P008A	Low Pressure Fuel System Pressure - Too Low
P008D Fuel Cooler Pump Control Circuit Low P008E Fuel Cooler Pump Control Circuit High P008F Engine Coolant Temperature/Fuel Temperature Correlation P0090 Fuel Pressure Regulator 1 Control Circuit/Open P0091 Fuel Pressure Regulator 1 Control Circuit Low P0092 Fuel Pressure Regulator 1 Control Circuit High P0093 Fuel System Leak Detected - Large Leak P0094 Fuel System Leak Detected - Small Leak P0095 Intake Air Temperature Sensor 2 Circuit Bank 1 P0096 Intake Air Temperature Sensor 2 Circuit Low Bank 1 P0097 Intake Air Temperature Sensor 2 Circuit Low Bank 1 P0098 Intake Air Temperature Sensor 2 Circuit Intermittent/Erratic Bank 1 P0099 Intake Air Temperature Sensor 2 Circuit Intermittent/Erratic Bank 1 P0090 Intake Air Temperature Sensor 2 Circuit Intermittent/Erratic Bank 1 P0090 Intake Air Temperature/Ambient Air Temperature Correlation P0090 Fuel Pressure Relief Control Circuit/Open P0090 Fuel Pressure Relief Control Circuit/Open P0090 Fuel Pressure Relief Control Circuit Low P0090 Fuel Pressure Relief Control Performance/Stuck Off P0090 Fuel Pressure Relief Control Stuck On P0000 Charge Air Cooler Temperature Sensor Circuit Bank 2 P0001 Charge Air Cooler Temperature Sensor Circuit Range/Performance Bank 2 P0002 Charge Air Cooler Temperature Sensor Circuit Low Bank 2 P0004 Charge Air Cooler Temperature Sensor Circuit Low Bank 2 P0004 Charge Air Cooler Temperature Sensor Circuit Bank 2 P0005 Intake Air Temperature Sensor Circuit Bank 2 P006 Intake Air Temperature Sensor Circuit Bank 2 P007 Intake Air Temperature Sensor Circuit Bank 2 P008 Intake Air Temperature Sensor Circuit Range/Performance Bank 2 P0090 Intake Air Temperature Sensor Circuit High Bank 2 P0090 Intake Air Temperature Sensor 2 Circuit How Bank 2 P0090 Intake Air Temperature Sensor 2 Circuit How Bank 2 P0090 Intake Air Temperature Sensor 2 Circuit How Bank 2 P0090 Intake Air Temperature Sensor 2 Circuit Horemittent/Erratic Bank 2 P0090 Intake Air Temperature Sensor 2 Circuit Horemittent/Erratic Bank 2 P0090 Intake Air Temperature Sensor 1 Circu	P008B	Low Pressure Fuel System Pressure - Too High
P008E Fuel Cooler Pump Control Circuit High P008F Engine Coolant Temperature/Fuel Temperature Correlation P0090 Fuel Pressure Regulator 1 Control Circuit Low P0091 Fuel Pressure Regulator 1 Control Circuit High P0092 Fuel Pressure Regulator 1 Control Circuit High P0093 Fuel System Leak Detected - Large Leak P0094 Fuel System Leak Detected - Small Leak P0095 Intake Air Temperature Sensor 2 Circuit Bank 1 P0096 Intake Air Temperature Sensor 2 Circuit Bank 1 P0097 Intake Air Temperature Sensor 2 Circuit Low Bank 1 P0098 Intake Air Temperature Sensor 2 Circuit High Bank 1 P0099 Intake Air Temperature Sensor 2 Circuit Intermittent/Erratic Bank 1 P0090 Intake Air Temperature Sensor 2 Circuit Intermittent/Erratic Bank 1 P0090 Intake Air Temperature Sensor 2 Circuit Intermittent/Erratic Bank 1 P0090 Intake Air Temperature Sensor 2 Circuit Intermittent/Erratic Bank 1 P0090 Fuel Pressure Relief Control Circuit/Open P0090 Fuel Pressure Relief Control Circuit Low P0090 Fuel Pressure Relief Control Circuit Low P0090 Fuel Pressure Relief Control Performance/Stuck Off P0090 Fuel Pressure Relief Control Stuck On P0000 Charge Air Cooler Temperature Sensor Circuit Bank 2 P0001 Charge Air Cooler Temperature Sensor Circuit Low Bank 2 P0002 Charge Air Cooler Temperature Sensor Circuit Low Bank 2 P0004 Charge Air Cooler Temperature Sensor Circuit High Bank 2 P0004 Charge Air Cooler Temperature Sensor Circuit High Bank 2 P0004 Charge Air Cooler Temperature Sensor Circuit Low Bank 2 P0004 Charge Air Cooler Temperature Sensor Circuit High Bank 2 P0004 Charge Air Cooler Temperature Sensor Circuit High Bank 2 P0004 Charge Air Cooler Temperature Sensor Circuit High Bank 2 P0004 Charge Air Cooler Temperature Sensor Circuit High Bank 2 P0004 Charge Air Cooler Temperature Sensor Circuit Bank 2 P0004 Intake Air Temperature Sensor 2 Circuit Bank 2 P0006 Intake Air Temperature Sensor 2 Circuit High Bank 2 P0007 Intake Air Temperature Sensor 2 Circuit High Bank 2 P0008 Intake Air Temperature Sensor 1 Circuit Bank 2 P0009 Intake Air Temperature S	P008C	Fuel Cooler Pump Control Circuit/Open
P008F Engine Coolant Temperature/Fuel Temperature Correlation P0090 Fuel Pressure Regulator 1 Control Circuit/Open P0091 Fuel Pressure Regulator 1 Control Circuit Low P0092 Fuel Pressure Regulator 1 Control Circuit High P0093 Fuel System Leak Detected - Large Leak P0094 Fuel System Leak Detected - Small Leak P0095 Intake Air Temperature Sensor 2 Circuit Bank 1 P0096 Intake Air Temperature Sensor 2 Circuit Range/Performance Bank 1 P0097 Intake Air Temperature Sensor 2 Circuit Low Bank 1 P0098 Intake Air Temperature Sensor 2 Circuit High Bank 1 P0099 Intake Air Temperature Sensor 2 Circuit Intermittent/Erratic Bank 1 P0090 Intake Air Temperature Sensor 2 Circuit Intermittent/Erratic Bank 1 P0090 Intake Air Temperature/Ambient Air Temperature Correlation P0090 Fuel Pressure Relief Control Circuit/Open P0090 Fuel Pressure Relief Control Circuit Low P0090 Fuel Pressure Relief Control Circuit High P0091 Fuel Pressure Relief Control Circuit High P0092 Fuel Pressure Relief Control Performance/Stuck Off P0094 Fuel Pressure Relief Control Stuck On P0040 Charge Air Cooler Temperature Sensor Circuit Bank 2 P0041 Charge Air Cooler Temperature Sensor Circuit Range/Performance Bank 2 P0042 Charge Air Cooler Temperature Sensor Circuit High Bank 2 P0043 Charge Air Cooler Temperature Sensor Circuit High Bank 2 P0044 Charge Air Cooler Temperature Sensor Circuit Intermittent/Erratic Bank 2 P0045 Intake Air Temperature Sensor 2 Circuit Range/Performance Bank 2 P0046 Intake Air Temperature Sensor 2 Circuit Range/Performance Bank 2 P0047 Intake Air Temperature Sensor 2 Circuit Low Bank 2 P0048 Intake Air Temperature Sensor 2 Circuit Low Bank 2 P0049 Intake Air Temperature Sensor 2 Circuit Low Bank 2 P0040 Intake Air Temperature Sensor 1 Circuit Low Bank 2 P0041 Intake Air Temperature Sensor 2 Circuit Low Bank 2 P0042 Intake Air Temperature Sensor 1 Circuit Low Bank 2 P0043 Intake Air Temperature Sensor 1 Circuit Low Bank 2 P0044 Intake Air Temperature Sensor 1 Circuit Low Bank 2 P0045 Intake Air Temperature Sensor 1 Circuit Low Bank	P008D	Fuel Cooler Pump Control Circuit Low
P0090 Fuel Pressure Regulator 1 Control Circuit/Open P0091 Fuel Pressure Regulator 1 Control Circuit Low P0092 Fuel Pressure Regulator 1 Control Circuit High P0093 Fuel System Leak Detected - Large Leak P0094 Fuel System Leak Detected - Small Leak P0095 Intake Air Temperature Sensor 2 Circuit Bank 1 P0096 Intake Air Temperature Sensor 2 Circuit Low Bank 1 P0097 Intake Air Temperature Sensor 2 Circuit Low Bank 1 P0098 Intake Air Temperature Sensor 2 Circuit High Bank 1 P0099 Intake Air Temperature Sensor 2 Circuit High Bank 1 P0090 Intake Air Temperature Sensor 2 Circuit Intermittent/Erratic Bank 1 P0090 Intake Air Temperature Sensor 2 Circuit Intermittent/Erratic Bank 1 P0090 Intake Air Temperature/Ambient Air Temperature Correlation P0090 Fuel Pressure Relief Control Circuit/Open P0090 Fuel Pressure Relief Control Circuit Low P0090 Fuel Pressure Relief Control Circuit High P0091 Fuel Pressure Relief Control Performance/Stuck Off P0092 Fuel Pressure Relief Control Stuck On P0004 Charge Air Cooler Temperature Sensor Circuit Bank 2 P0004 Charge Air Cooler Temperature Sensor Circuit Low Bank 2 P0004 Charge Air Cooler Temperature Sensor Circuit High Bank 2 P0004 Charge Air Cooler Temperature Sensor Circuit High Bank 2 P0004 Charge Air Cooler Temperature Sensor Circuit High Bank 2 P0004 Charge Air Cooler Temperature Sensor Circuit Bank 2 P0004 Charge Air Cooler Temperature Sensor Circuit Bank 2 P0004 Charge Air Cooler Temperature Sensor Circuit Bank 2 P0005 Intake Air Temperature Sensor 2 Circuit Bank 2 P006 Intake Air Temperature Sensor 2 Circuit Bank 2 P0006 Intake Air Temperature Sensor 2 Circuit Bank 2 P0007 Intake Air Temperature Sensor 2 Circuit Range/Performance Bank 2 P0008 Intake Air Temperature Sensor 2 Circuit Range/Performance Bank 2 P0009 Intake Air Temperature Sensor 2 Circuit Range/Performance Bank 2 P0009 Intake Air Temperature Sensor 1 Circuit Bank 2 P0000 Intake Air Temperature Sensor 1 Circuit Bank 2 P0000 Intake Air Temperature Sensor 1 Circuit Bank 2	P008E	Fuel Cooler Pump Control Circuit High
P0091 Fuel Pressure Regulator 1 Control Circuit Low P0092 Fuel Pressure Regulator 1 Control Circuit High P0093 Fuel System Leak Detected - Large Leak P0094 Fuel System Leak Detected - Small Leak P0095 Intake Air Temperature Sensor 2 Circuit Bank 1 P0096 Intake Air Temperature Sensor 2 Circuit Range/Performance Bank 1 P0097 Intake Air Temperature Sensor 2 Circuit Low Bank 1 P0098 Intake Air Temperature Sensor 2 Circuit High Bank 1 P0099 Intake Air Temperature Sensor 2 Circuit High Bank 1 P0090 Intake Air Temperature Sensor 2 Circuit High Bank 1 P0090 Intake Air Temperature/Ambient Air Temperature Correlation P0090 Fuel Pressure Relief Control Circuit/Open P0090 Fuel Pressure Relief Control Circuit Low P0090 Fuel Pressure Relief Control Circuit High P0090 Fuel Pressure Relief Control Performance/Stuck Off P0090 Fuel Pressure Relief Control Stuck On P0000 Charge Air Cooler Temperature Sensor Circuit Bank 2 P0001 Charge Air Cooler Temperature Sensor Circuit Low Bank 2 P0002 Charge Air Cooler Temperature Sensor Circuit High Bank 2 P0003 Charge Air Cooler Temperature Sensor Circuit High Bank 2 P0004 Charge Air Cooler Temperature Sensor Circuit High Bank 2 P0004 Charge Air Cooler Temperature Sensor Circuit Range/Performance Bank 2 P0004 Charge Air Cooler Temperature Sensor Circuit Range/Performance Bank 2 P0004 Charge Air Cooler Temperature Sensor Circuit Range/Performance Bank 2 P0004 Charge Air Cooler Temperature Sensor Circuit Range/Performance Bank 2 P0004 Charge Air Cooler Temperature Sensor Circuit Range/Performance Bank 2 P0004 Intake Air Temperature Sensor 2 Circuit Range/Performance Bank 2 P0008 Intake Air Temperature Sensor 2 Circuit Range/Performance Bank 2 P0008 Intake Air Temperature Sensor 2 Circuit Range/Performance Bank 2 P0008 Intake Air Temperature Sensor 1 Circuit Range/Performance Bank 2 P0009 Intake Air Temperature Sensor 1 Circuit Range/Performance Bank 2 P0000 Intake Air Temperature Sensor 1 Circuit Range/Performance Bank 2 P0000 Intake Air Temperature Sensor 1 Circuit High Bank 2	P008F	Engine Coolant Temperature/Fuel Temperature Correlation
P0092 Fuel Pressure Regulator 1 Control Circuit High P0093 Fuel System Leak Detected - Large Leak P0094 Fuel System Leak Detected - Small Leak P0095 Intake Air Temperature Sensor 2 Circuit Bank 1 P0096 Intake Air Temperature Sensor 2 Circuit Bank 1 P0097 Intake Air Temperature Sensor 2 Circuit Low Bank 1 P0098 Intake Air Temperature Sensor 2 Circuit High Bank 1 P0099 Intake Air Temperature Sensor 2 Circuit Intermittent/Erratic Bank 1 P0090 Intake Air Temperature/Ambient Air Temperature Correlation P0091 Intake Air Temperature/Ambient Air Temperature Correlation P0092 Fuel Pressure Relief Control Circuit/Open P0093 Fuel Pressure Relief Control Circuit High P0094 Fuel Pressure Relief Control Circuit High P0095 Fuel Pressure Relief Control Performance/Stuck Off P0096 Fuel Pressure Relief Control Stuck On P0097 Fuel Pressure Relief Control Stuck On P0098 Fuel Pressure Relief Control Stuck On P0090 Charge Air Cooler Temperature Sensor Circuit Bank 2 P0097 Fuel Pressure Relief Control Stuck On P0098 Fuel Pressure Relief Control Stuck On P0099 Charge Air Cooler Temperature Sensor Circuit Bank 2 P0099 Fuel Pressure Relief Control Stuck On P0090 Charge Air Cooler Temperature Sensor Circuit Bank 2 P0090 Charge Air Cooler Temperature Sensor Circuit High Bank 2 P0090 Charge Air Cooler Temperature Sensor Circuit High Bank 2 P0090 Charge Air Cooler Temperature Sensor 2 Circuit Range/Performance Bank 2 P0090 Intake Air Temperature Sensor 2 Circuit Bank 2 P0090 Intake Air Temperature Sensor 2 Circuit High Bank 2 P0090 Intake Air Temperature Sensor 2 Circuit High Bank 2 P0090 Intake Air Temperature Sensor 2 Circuit High Bank 2 P0090 Intake Air Temperature Sensor 1 Circuit Bank 2 P0090 Intake Air Temperature Sensor 1 Circuit Bank 2 P0090 Intake Air Temperature Sensor 1 Circuit Bank 2 P0090 Intake Air Temperature Sensor 1 Circuit Bank 2 P0090 Intake Air Temperature Sensor 1 Circuit Bank 2 P0090 Intake Air Temperature Sensor 1 Circuit High Bank 2	P0090	Fuel Pressure Regulator 1 Control Circuit/Open
P0093 Fuel System Leak Detected - Large Leak P0094 Fuel System Leak Detected - Small Leak P0095 Intake Air Temperature Sensor 2 Circuit Bank 1 P0096 Intake Air Temperature Sensor 2 Circuit Bank 1 P0097 Intake Air Temperature Sensor 2 Circuit Low Bank 1 P0098 Intake Air Temperature Sensor 2 Circuit High Bank 1 P0099 Intake Air Temperature Sensor 2 Circuit Intermittent/Erratic Bank 1 P0090 Intake Air Temperature/Ambient Air Temperature Correlation P0091 Fuel Pressure Relief Control Circuit/Open P0092 Fuel Pressure Relief Control Circuit Low P0093 Fuel Pressure Relief Control Circuit Low P0094 Fuel Pressure Relief Control Performance/Stuck Off P0095 Fuel Pressure Relief Control Stuck On P0096 Fuel Pressure Relief Control Stuck On P0097 Fuel Pressure Relief Control Stuck On P0098 Charge Air Cooler Temperature Sensor Circuit Bank 2 P0099 Fuel Pressure Relief Control Stuck On P0000 Charge Air Cooler Temperature Sensor Circuit Bank 2 P0001 Charge Air Cooler Temperature Sensor Circuit Low Bank 2 P0002 Charge Air Cooler Temperature Sensor Circuit Low Bank 2 P0003 Charge Air Cooler Temperature Sensor Circuit High Bank 2 P0004 Charge Air Cooler Temperature Sensor Circuit Intermittent/Erratic Bank 2 P0005 Intake Air Temperature Sensor 2 Circuit Bank 2 P0006 Intake Air Temperature Sensor 2 Circuit Bank 2 P0007 Intake Air Temperature Sensor 2 Circuit Bank 2 P0008 Intake Air Temperature Sensor 2 Circuit High Bank 2 P0009 Intake Air Temperature Sensor 2 Circuit High Bank 2 P0009 Intake Air Temperature Sensor 2 Circuit High Bank 2 P0009 Intake Air Temperature Sensor 2 Circuit High Bank 2 P0009 Intake Air Temperature Sensor 1 Circuit Bank 2 P0000 Intake Air Temperature Sensor 1 Circuit Bank 2 P0000 Intake Air Temperature Sensor 1 Circuit Bank 2 P0000 Intake Air Temperature Sensor 1 Circuit Bank 2	P0091	Fuel Pressure Regulator 1 Control Circuit Low
P0094 Fuel System Leak Detected - Small Leak P0095 Intake Air Temperature Sensor 2 Circuit Bank 1 P0096 Intake Air Temperature Sensor 2 Circuit Range/Performance Bank 1 P0097 Intake Air Temperature Sensor 2 Circuit Low Bank 1 P0098 Intake Air Temperature Sensor 2 Circuit High Bank 1 P0099 Intake Air Temperature Sensor 2 Circuit Intermittent/Erratic Bank 1 P0090 Intake Air Temperature/Ambient Air Temperature Correlation P0091 Fuel Pressure Relief Control Circuit/Open P0092 Fuel Pressure Relief Control Circuit Low P0093 Fuel Pressure Relief Control Circuit High P0094 Fuel Pressure Relief Control Circuit High P0095 Fuel Pressure Relief Control Stuck On P0096 Fuel Pressure Relief Control Stuck On P0097 Fuel Pressure Relief Control Stuck On P0098 Fuel Pressure Relief Control Stuck On P0099 Charge Air Cooler Temperature Sensor Circuit Bank 2 P0001 Charge Air Cooler Temperature Sensor Circuit Range/Performance Bank 2 P0002 Charge Air Cooler Temperature Sensor Circuit Low Bank 2 P0003 Charge Air Cooler Temperature Sensor Circuit High Bank 2 P0004 Charge Air Cooler Temperature Sensor Circuit High Bank 2 P0004 Charge Air Cooler Temperature Sensor Circuit Range/Performance Bank 2 P0005 Intake Air Temperature Sensor 2 Circuit Range/Performance Bank 2 P0006 Intake Air Temperature Sensor 2 Circuit Range/Performance Bank 2 P0007 Intake Air Temperature Sensor 2 Circuit Low Bank 2 P0008 Intake Air Temperature Sensor 2 Circuit High Bank 2 P0009 Intake Air Temperature Sensor 2 Circuit Range/Performance Bank 2 P0009 Intake Air Temperature Sensor 2 Circuit Range/Performance Bank 2 P0009 Intake Air Temperature Sensor 1 Circuit Range/Performance Bank 2 P0009 Intake Air Temperature Sensor 1 Circuit Range/Performance Bank 2 P0000 Intake Air Temperature Sensor 1 Circuit Range/Performance Bank 2 P0000 Intake Air Temperature Sensor 1 Circuit Range/Performance Bank 2 P0000 Intake Air Temperature Sensor 1 Circuit Range/Performance Bank 2 P0000 Intake Air Temperature Sensor 1 Circuit High Bank 2	P0092	Fuel Pressure Regulator 1 Control Circuit High
P0095 Intake Air Temperature Sensor 2 Circuit Bank 1 P0096 Intake Air Temperature Sensor 2 Circuit Range/Performance Bank 1 P0097 Intake Air Temperature Sensor 2 Circuit Low Bank 1 P0098 Intake Air Temperature Sensor 2 Circuit High Bank 1 P0099 Intake Air Temperature Sensor 2 Circuit Intermittent/Erratic Bank 1 P0090 Intake Air Temperature/Ambient Air Temperature Correlation P0091 Fuel Pressure Relief Control Circuit/Open P0092 Fuel Pressure Relief Control Circuit Low P0093 Fuel Pressure Relief Control Circuit High P0094 Fuel Pressure Relief Control Circuit High P0095 Fuel Pressure Relief Control Performance/Stuck Off P0096 Fuel Pressure Relief Control Stuck On P0097 Fuel Pressure Relief Control Stuck On P0098 Fuel Pressure Relief Control Stuck On P0099 Charge Air Cooler Temperature Sensor Circuit Bank 2 P0001 Charge Air Cooler Temperature Sensor Circuit Range/Performance Bank 2 P0002 Charge Air Cooler Temperature Sensor Circuit Low Bank 2 P0003 Charge Air Cooler Temperature Sensor Circuit High Bank 2 P0004 Charge Air Cooler Temperature Sensor Circuit High Bank 2 P0004 Charge Air Cooler Temperature Sensor Circuit Range/Performance Bank 2 P0005 Intake Air Temperature Sensor 2 Circuit Range/Performance Bank 2 P0006 Intake Air Temperature Sensor 2 Circuit Range/Performance Bank 2 P0007 Intake Air Temperature Sensor 2 Circuit High Bank 2 P0008 Intake Air Temperature Sensor 2 Circuit High Bank 2 P0009 Intake Air Temperature Sensor 2 Circuit High Bank 2 P0009 Intake Air Temperature Sensor 2 Circuit Range/Performance Bank 2 P0009 Intake Air Temperature Sensor 1 Circuit Range/Performance Bank 2 P0000 Intake Air Temperature Sensor 1 Circuit Range/Performance Bank 2 P0000 Intake Air Temperature Sensor 1 Circuit Range/Performance Bank 2 P0000 Intake Air Temperature Sensor 1 Circuit Range/Performance Bank 2 P0000 Intake Air Temperature Sensor 1 Circuit Range/Performance Bank 2 P0000 Intake Air Temperature Sensor 1 Circuit Range/Performance Bank 2	P0093	Fuel System Leak Detected - Large Leak
P0096 Intake Air Temperature Sensor 2 Circuit Range/Performance Bank 1 P0097 Intake Air Temperature Sensor 2 Circuit Low Bank 1 P0098 Intake Air Temperature Sensor 2 Circuit High Bank 1 P0099 Intake Air Temperature Sensor 2 Circuit Intermittent/Erratic Bank 1 P0090 Intake Air Temperature/Ambient Air Temperature Correlation P0091 Fuel Pressure Relief Control Circuit/Open P0092 Fuel Pressure Relief Control Circuit Low P0093 Fuel Pressure Relief Control Circuit High P0094 Fuel Pressure Relief Control Circuit High P0095 Fuel Pressure Relief Control Stuck Off P0096 Fuel Pressure Relief Control Stuck On P0096 Charge Air Cooler Temperature Sensor Circuit Bank 2 P0097 Fuel Pressure Relief Control Stuck On P0098 Charge Air Cooler Temperature Sensor Circuit Range/Performance Bank 2 P0099 Charge Air Cooler Temperature Sensor Circuit Low Bank 2 P0090 Charge Air Cooler Temperature Sensor Circuit High Bank 2 P0090 Charge Air Cooler Temperature Sensor Circuit High Bank 2 P0090 Charge Air Cooler Temperature Sensor Circuit Intermittent/Erratic Bank 2 P0090 Intake Air Temperature Sensor 2 Circuit Range/Performance Bank 2 P0090 Intake Air Temperature Sensor 2 Circuit Low Bank 2 P0090 Intake Air Temperature Sensor 2 Circuit Low Bank 2 P0090 Intake Air Temperature Sensor 2 Circuit High Bank 2 P0090 Intake Air Temperature Sensor 1 Circuit Intermittent/Erratic Bank 2 P0090 Intake Air Temperature Sensor 1 Circuit Range/Performance Bank 2 P0090 Intake Air Temperature Sensor 1 Circuit Range/Performance Bank 2 P0090 Intake Air Temperature Sensor 1 Circuit Range/Performance Bank 2 P0090 Intake Air Temperature Sensor 1 Circuit Range/Performance Bank 2 P0090 Intake Air Temperature Sensor 1 Circuit Range/Performance Bank 2 P0090 Intake Air Temperature Sensor 1 Circuit Range/Performance Bank 2 P0090 Intake Air Temperature Sensor 1 Circuit Bank 2 P0090 Intake Air Temperature Sensor 1 Circuit Bank 2	P0094	Fuel System Leak Detected - Small Leak
P0097 Intake Air Temperature Sensor 2 Circuit Low Bank 1 P0098 Intake Air Temperature Sensor 2 Circuit High Bank 1 P0099 Intake Air Temperature Sensor 2 Circuit Intermittent/Erratic Bank 1 P0090 Intake Air Temperature/Ambient Air Temperature Correlation P0091 Fuel Pressure Relief Control Circuit/Open P0092 Fuel Pressure Relief Control Circuit Low P0095 Fuel Pressure Relief Control Circuit High P0096 Fuel Pressure Relief Control Circuit High P0097 Fuel Pressure Relief Control Stuck On P0080 Charge Air Cooler Temperature Sensor Circuit Bank 2 P0081 Charge Air Cooler Temperature Sensor Circuit Range/Performance Bank 2 P0082 Charge Air Cooler Temperature Sensor Circuit Low Bank 2 P0083 Charge Air Cooler Temperature Sensor Circuit High Bank 2 P0084 Charge Air Cooler Temperature Sensor Circuit High Bank 2 P0085 Intake Air Temperature Sensor 2 Circuit Bank 2 P0086 Intake Air Temperature Sensor 2 Circuit Range/Performance Bank 2 P0087 Intake Air Temperature Sensor 2 Circuit Low Bank 2 P0088 Intake Air Temperature Sensor 2 Circuit Low Bank 2 P0089 Intake Air Temperature Sensor 2 Circuit Low Bank 2 P0080 Intake Air Temperature Sensor 2 Circuit Low Bank 2 P0080 Intake Air Temperature Sensor 2 Circuit Intermittent/Erratic Bank 2 P0080 Intake Air Temperature Sensor 1 Circuit Bank 2 P0080 Intake Air Temperature Sensor 1 Circuit Range/Performance Bank 2 P0080 Intake Air Temperature Sensor 1 Circuit Bank 2 P0080 Intake Air Temperature Sensor 1 Circuit Range/Performance Bank 2 P0080 Intake Air Temperature Sensor 1 Circuit Range/Performance Bank 2 P0080 Intake Air Temperature Sensor 1 Circuit Range/Performance Bank 2 P0080 Intake Air Temperature Sensor 1 Circuit Bank 2 P0080 Intake Air Temperature Sensor 1 Circuit Bank 2 P0080 Intake Air Temperature Sensor 1 Circuit Bank 2	P0095	Intake Air Temperature Sensor 2 Circuit Bank 1
P0098 Intake Air Temperature Sensor 2 Circuit High Bank 1 P0099 Intake Air Temperature Sensor 2 Circuit Intermittent/Erratic Bank 1 P009A Intake Air Temperature/Ambient Air Temperature Correlation P009B Fuel Pressure Relief Control Circuit/Open P009C Fuel Pressure Relief Control Circuit Low P009D Fuel Pressure Relief Control Circuit High P009E Fuel Pressure Relief Control Performance/Stuck Off P009F Fuel Pressure Relief Control Stuck On P0040 Charge Air Cooler Temperature Sensor Circuit Bank 2 P0041 Charge Air Cooler Temperature Sensor Circuit Low Bank 2 P0042 Charge Air Cooler Temperature Sensor Circuit High Bank 2 P0043 Charge Air Cooler Temperature Sensor Circuit High Bank 2 P0044 Charge Air Cooler Temperature Sensor Circuit Intermittent/Erratic Bank 2 P0045 Intake Air Temperature Sensor 2 Circuit Bank 2 P0046 Intake Air Temperature Sensor 2 Circuit Range/Performance Bank 2 P0047 Intake Air Temperature Sensor 2 Circuit Low Bank 2 P0048 Intake Air Temperature Sensor 2 Circuit High Bank 2 P0049 Intake Air Temperature Sensor 2 Circuit High Bank 2 P0049 Intake Air Temperature Sensor 2 Circuit High Bank 2 P0049 Intake Air Temperature Sensor 1 Circuit Range/Performance Bank 2 P0040 Intake Air Temperature Sensor 1 Circuit Range/Performance Bank 2 P0040 Intake Air Temperature Sensor 1 Circuit Range/Performance Bank 2 P0040 Intake Air Temperature Sensor 1 Circuit Bank 2 P0040 Intake Air Temperature Sensor 1 Circuit Bank 2 P0040 Intake Air Temperature Sensor 1 Circuit Bank 2 P0040 Intake Air Temperature Sensor 1 Circuit Bank 2	P0096	Intake Air Temperature Sensor 2 Circuit Range/Performance Bank 1
P0099 Intake Air Temperature Sensor 2 Circuit Intermittent/Erratic Bank 1 P009A Intake Air Temperature/Ambient Air Temperature Correlation P009B Fuel Pressure Relief Control Circuit/Open P009C Fuel Pressure Relief Control Circuit Low P009D Fuel Pressure Relief Control Circuit High P009E Fuel Pressure Relief Control Performance/Stuck Off P009F Fuel Pressure Relief Control Stuck On P00A0 Charge Air Cooler Temperature Sensor Circuit Bank 2 P00A1 Charge Air Cooler Temperature Sensor Circuit Range/Performance Bank 2 P00A2 Charge Air Cooler Temperature Sensor Circuit Low Bank 2 P00A3 Charge Air Cooler Temperature Sensor Circuit High Bank 2 P00A4 Charge Air Cooler Temperature Sensor Circuit Intermittent/Erratic Bank 2 P00A5 Intake Air Temperature Sensor 2 Circuit Bank 2 P00A6 Intake Air Temperature Sensor 2 Circuit Range/Performance Bank 2 P00A7 Intake Air Temperature Sensor 2 Circuit Low Bank 2 P00A8 Intake Air Temperature Sensor 2 Circuit High Bank 2 P00A9 Intake Air Temperature Sensor 2 Circuit High Bank 2 P00A9 Intake Air Temperature Sensor 2 Circuit High Bank 2 P00A9 Intake Air Temperature Sensor 1 Circuit Range/Performance Bank 2 P00AA Intake Air Temperature Sensor 1 Circuit Range/Performance Bank 2 P00AB Intake Air Temperature Sensor 1 Circuit Range/Performance Bank 2 P00AB Intake Air Temperature Sensor 1 Circuit Range/Performance Bank 2 P00AC Intake Air Temperature Sensor 1 Circuit Range/Performance Bank 2 P00AC Intake Air Temperature Sensor 1 Circuit Range/Performance Bank 2 P00AC Intake Air Temperature Sensor 1 Circuit Low Bank 2	P0097	Intake Air Temperature Sensor 2 Circuit Low Bank 1
P009A Intake Air Temperature/Ambient Air Temperature Correlation P009B Fuel Pressure Relief Control Circuit/Open P009C Fuel Pressure Relief Control Circuit Low P009D Fuel Pressure Relief Control Circuit High P009E Fuel Pressure Relief Control Performance/Stuck Off P009F Fuel Pressure Relief Control Stuck On P00A0 Charge Air Cooler Temperature Sensor Circuit Bank 2 P00A1 Charge Air Cooler Temperature Sensor Circuit Low Bank 2 P00A2 Charge Air Cooler Temperature Sensor Circuit Low Bank 2 P00A3 Charge Air Cooler Temperature Sensor Circuit High Bank 2 P00A4 Charge Air Cooler Temperature Sensor Circuit Intermittent/Erratic Bank 2 P00A5 Intake Air Temperature Sensor 2 Circuit Bank 2 P00A6 Intake Air Temperature Sensor 2 Circuit Range/Performance Bank 2 P00A7 Intake Air Temperature Sensor 2 Circuit Low Bank 2 P00A8 Intake Air Temperature Sensor 2 Circuit High Bank 2 P00A9 Intake Air Temperature Sensor 2 Circuit High Bank 2 P00A9 Intake Air Temperature Sensor 1 Circuit High Bank 2 P00AB Intake Air Temperature Sensor 1 Circuit Bank 2 P00AB Intake Air Temperature Sensor 1 Circuit Bank 2 P00AB Intake Air Temperature Sensor 1 Circuit Bank 2 P00AB Intake Air Temperature Sensor 1 Circuit Bank 2 P00AC Intake Air Temperature Sensor 1 Circuit Bank 2 P00AC Intake Air Temperature Sensor 1 Circuit Bank 2	P0098	Intake Air Temperature Sensor 2 Circuit High Bank 1
P009B Fuel Pressure Relief Control Circuit/Open P009C Fuel Pressure Relief Control Circuit Low P009D Fuel Pressure Relief Control Circuit High P009E Fuel Pressure Relief Control Performance/Stuck Off P009F Fuel Pressure Relief Control Stuck On P00A0 Charge Air Cooler Temperature Sensor Circuit Bank 2 P00A1 Charge Air Cooler Temperature Sensor Circuit Low Bank 2 P00A2 Charge Air Cooler Temperature Sensor Circuit Low Bank 2 P00A3 Charge Air Cooler Temperature Sensor Circuit High Bank 2 P00A4 Charge Air Cooler Temperature Sensor Circuit Intermittent/Erratic Bank 2 P00A5 Intake Air Temperature Sensor 2 Circuit Bank 2 P00A6 Intake Air Temperature Sensor 2 Circuit Range/Performance Bank 2 P00A7 Intake Air Temperature Sensor 2 Circuit Low Bank 2 P00A8 Intake Air Temperature Sensor 2 Circuit High Bank 2 P00A9 Intake Air Temperature Sensor 2 Circuit High Bank 2 P00A9 Intake Air Temperature Sensor 1 Circuit Bank 2 P00AB Intake Air Temperature Sensor 1 Circuit Bank 2 P00AB Intake Air Temperature Sensor 1 Circuit Bank 2 P00AC Intake Air Temperature Sensor 1 Circuit Bank 2 P00AC Intake Air Temperature Sensor 1 Circuit Bank 2 P00AC Intake Air Temperature Sensor 1 Circuit Bank 2 P00AD Intake Air Temperature Sensor 1 Circuit Bank 2	P0099	Intake Air Temperature Sensor 2 Circuit Intermittent/Erratic Bank 1
P009C Fuel Pressure Relief Control Circuit Low P009D Fuel Pressure Relief Control Circuit High P009E Fuel Pressure Relief Control Performance/Stuck Off P009F Fuel Pressure Relief Control Stuck On P00A0 Charge Air Cooler Temperature Sensor Circuit Bank 2 P00A1 Charge Air Cooler Temperature Sensor Circuit Range/Performance Bank 2 P00A2 Charge Air Cooler Temperature Sensor Circuit Low Bank 2 P00A3 Charge Air Cooler Temperature Sensor Circuit High Bank 2 P00A4 Charge Air Cooler Temperature Sensor Circuit Intermittent/Erratic Bank 2 P00A5 Intake Air Temperature Sensor 2 Circuit Bank 2 P00A6 Intake Air Temperature Sensor 2 Circuit Range/Performance Bank 2 P00A7 Intake Air Temperature Sensor 2 Circuit Low Bank 2 P00A8 Intake Air Temperature Sensor 2 Circuit High Bank 2 P00A9 Intake Air Temperature Sensor 2 Circuit Intermittent/Erratic Bank 2 P00AA Intake Air Temperature Sensor 1 Circuit Bank 2 P00AB Intake Air Temperature Sensor 1 Circuit Range/Performance Bank 2 P00AB Intake Air Temperature Sensor 1 Circuit Range/Performance Bank 2 P00AB Intake Air Temperature Sensor 1 Circuit Range/Performance Bank 2 P00AC Intake Air Temperature Sensor 1 Circuit Range/Performance Bank 2 P00AD Intake Air Temperature Sensor 1 Circuit High Bank 2	P009A	Intake Air Temperature/Ambient Air Temperature Correlation
P009D Fuel Pressure Relief Control Circuit High P009E Fuel Pressure Relief Control Performance/Stuck Off P009F Fuel Pressure Relief Control Stuck On P00A0 Charge Air Cooler Temperature Sensor Circuit Bank 2 P00A1 Charge Air Cooler Temperature Sensor Circuit Range/Performance Bank 2 P00A2 Charge Air Cooler Temperature Sensor Circuit Low Bank 2 P00A3 Charge Air Cooler Temperature Sensor Circuit High Bank 2 P00A4 Charge Air Cooler Temperature Sensor Circuit Intermittent/Erratic Bank 2 P00A5 Intake Air Temperature Sensor 2 Circuit Bank 2 P00A6 Intake Air Temperature Sensor 2 Circuit Range/Performance Bank 2 P00A7 Intake Air Temperature Sensor 2 Circuit Low Bank 2 P00A8 Intake Air Temperature Sensor 2 Circuit High Bank 2 P00A9 Intake Air Temperature Sensor 2 Circuit Intermittent/Erratic Bank 2 P00AA Intake Air Temperature Sensor 1 Circuit Bank 2 P00AB Intake Air Temperature Sensor 1 Circuit Range/Performance Bank 2 P00AB Intake Air Temperature Sensor 1 Circuit Range/Performance Bank 2 P00AC Intake Air Temperature Sensor 1 Circuit Range/Performance Bank 2 P00AC Intake Air Temperature Sensor 1 Circuit Range/Performance Bank 2 P00AD Intake Air Temperature Sensor 1 Circuit High Bank 2	P009B	Fuel Pressure Relief Control Circuit/Open
P009E Fuel Pressure Relief Control Performance/Stuck Off P009F Fuel Pressure Relief Control Stuck On P00A0 Charge Air Cooler Temperature Sensor Circuit Bank 2 P00A1 Charge Air Cooler Temperature Sensor Circuit Range/Performance Bank 2 P00A2 Charge Air Cooler Temperature Sensor Circuit Low Bank 2 P00A3 Charge Air Cooler Temperature Sensor Circuit High Bank 2 P00A4 Charge Air Cooler Temperature Sensor Circuit Intermittent/Erratic Bank 2 P00A5 Intake Air Temperature Sensor 2 Circuit Bank 2 P00A6 Intake Air Temperature Sensor 2 Circuit Range/Performance Bank 2 P00A7 Intake Air Temperature Sensor 2 Circuit Low Bank 2 P00A8 Intake Air Temperature Sensor 2 Circuit High Bank 2 P00A9 Intake Air Temperature Sensor 2 Circuit Intermittent/Erratic Bank 2 P00A9 Intake Air Temperature Sensor 1 Circuit Bank 2 P00AB Intake Air Temperature Sensor 1 Circuit Range/Performance Bank 2 P00AB Intake Air Temperature Sensor 1 Circuit Range/Performance Bank 2 P00AB Intake Air Temperature Sensor 1 Circuit Range/Performance Bank 2 P00AC Intake Air Temperature Sensor 1 Circuit Low Bank 2 P00AD Intake Air Temperature Sensor 1 Circuit High Bank 2	P009C	Fuel Pressure Relief Control Circuit Low
P009F Fuel Pressure Relief Control Stuck On P00A0 Charge Air Cooler Temperature Sensor Circuit Bank 2 P00A1 Charge Air Cooler Temperature Sensor Circuit Range/Performance Bank 2 P00A2 Charge Air Cooler Temperature Sensor Circuit Low Bank 2 P00A3 Charge Air Cooler Temperature Sensor Circuit High Bank 2 P00A4 Charge Air Cooler Temperature Sensor Circuit Intermittent/Erratic Bank 2 P00A5 Intake Air Temperature Sensor 2 Circuit Bank 2 P00A6 Intake Air Temperature Sensor 2 Circuit Range/Performance Bank 2 P00A7 Intake Air Temperature Sensor 2 Circuit Low Bank 2 P00A8 Intake Air Temperature Sensor 2 Circuit High Bank 2 P00A9 Intake Air Temperature Sensor 2 Circuit Intermittent/Erratic Bank 2 P00A9 Intake Air Temperature Sensor 1 Circuit Bank 2 P00AB Intake Air Temperature Sensor 1 Circuit Range/Performance Bank 2 P00AB Intake Air Temperature Sensor 1 Circuit Range/Performance Bank 2 P00AC Intake Air Temperature Sensor 1 Circuit Low Bank 2 P00AD Intake Air Temperature Sensor 1 Circuit High Bank 2	P009D	Fuel Pressure Relief Control Circuit High
P00A0 Charge Air Cooler Temperature Sensor Circuit Bank 2 P00A1 Charge Air Cooler Temperature Sensor Circuit Range/Performance Bank 2 P00A2 Charge Air Cooler Temperature Sensor Circuit Low Bank 2 P00A3 Charge Air Cooler Temperature Sensor Circuit High Bank 2 P00A4 Charge Air Cooler Temperature Sensor Circuit Intermittent/Erratic Bank 2 P00A5 Intake Air Temperature Sensor 2 Circuit Bank 2 P00A6 Intake Air Temperature Sensor 2 Circuit Range/Performance Bank 2 P00A7 Intake Air Temperature Sensor 2 Circuit Low Bank 2 P00A8 Intake Air Temperature Sensor 2 Circuit High Bank 2 P00A9 Intake Air Temperature Sensor 2 Circuit Intermittent/Erratic Bank 2 P00AA Intake Air Temperature Sensor 1 Circuit Bank 2 P00AB Intake Air Temperature Sensor 1 Circuit Range/Performance Bank 2 P00AC Intake Air Temperature Sensor 1 Circuit Range/Performance Bank 2 P00AC Intake Air Temperature Sensor 1 Circuit Low Bank 2 P00AD Intake Air Temperature Sensor 1 Circuit High Bank 2	P009E	Fuel Pressure Relief Control Performance/Stuck Off
P00A1 Charge Air Cooler Temperature Sensor Circuit Range/Performance Bank 2 P00A2 Charge Air Cooler Temperature Sensor Circuit Low Bank 2 P00A3 Charge Air Cooler Temperature Sensor Circuit High Bank 2 P00A4 Charge Air Cooler Temperature Sensor Circuit Intermittent/Erratic Bank 2 P00A5 Intake Air Temperature Sensor 2 Circuit Bank 2 P00A6 Intake Air Temperature Sensor 2 Circuit Range/Performance Bank 2 P00A7 Intake Air Temperature Sensor 2 Circuit Low Bank 2 P00A8 Intake Air Temperature Sensor 2 Circuit High Bank 2 P00A9 Intake Air Temperature Sensor 2 Circuit Intermittent/Erratic Bank 2 P00AA Intake Air Temperature Sensor 1 Circuit Bank 2 P00AB Intake Air Temperature Sensor 1 Circuit Range/Performance Bank 2 P00AC Intake Air Temperature Sensor 1 Circuit Low Bank 2 P00AD Intake Air Temperature Sensor 1 Circuit Low Bank 2	P009F	Fuel Pressure Relief Control Stuck On
P00A2 Charge Air Cooler Temperature Sensor Circuit Low Bank 2 P00A3 Charge Air Cooler Temperature Sensor Circuit High Bank 2 P00A4 Charge Air Cooler Temperature Sensor Circuit Intermittent/Erratic Bank 2 P00A5 Intake Air Temperature Sensor 2 Circuit Bank 2 P00A6 Intake Air Temperature Sensor 2 Circuit Range/Performance Bank 2 P00A7 Intake Air Temperature Sensor 2 Circuit Low Bank 2 P00A8 Intake Air Temperature Sensor 2 Circuit High Bank 2 P00A9 Intake Air Temperature Sensor 2 Circuit Intermittent/Erratic Bank 2 P00A0 Intake Air Temperature Sensor 1 Circuit Bank 2 P00A0 Intake Air Temperature Sensor 1 Circuit Range/Performance Bank 2 P00AC Intake Air Temperature Sensor 1 Circuit Low Bank 2 P00AC Intake Air Temperature Sensor 1 Circuit Low Bank 2 P00AD Intake Air Temperature Sensor 1 Circuit High Bank 2	P00A0	Charge Air Cooler Temperature Sensor Circuit Bank 2
P00A3 Charge Air Cooler Temperature Sensor Circuit High Bank 2 P00A4 Charge Air Cooler Temperature Sensor Circuit Intermittent/Erratic Bank 2 P00A5 Intake Air Temperature Sensor 2 Circuit Bank 2 P00A6 Intake Air Temperature Sensor 2 Circuit Range/Performance Bank 2 P00A7 Intake Air Temperature Sensor 2 Circuit Low Bank 2 P00A8 Intake Air Temperature Sensor 2 Circuit High Bank 2 P00A9 Intake Air Temperature Sensor 2 Circuit Intermittent/Erratic Bank 2 P00A0 Intake Air Temperature Sensor 1 Circuit Bank 2 P00AB Intake Air Temperature Sensor 1 Circuit Range/Performance Bank 2 P00AC Intake Air Temperature Sensor 1 Circuit Low Bank 2 P00AD Intake Air Temperature Sensor 1 Circuit High Bank 2	P00A1	Charge Air Cooler Temperature Sensor Circuit Range/Performance Bank 2
P00A4 Charge Air Cooler Temperature Sensor Circuit Intermittent/Erratic Bank 2 P00A5 Intake Air Temperature Sensor 2 Circuit Bank 2 P00A6 Intake Air Temperature Sensor 2 Circuit Range/Performance Bank 2 P00A7 Intake Air Temperature Sensor 2 Circuit Low Bank 2 P00A8 Intake Air Temperature Sensor 2 Circuit High Bank 2 P00A9 Intake Air Temperature Sensor 2 Circuit Intermittent/Erratic Bank 2 P00A0 Intake Air Temperature Sensor 1 Circuit Bank 2 P00AB Intake Air Temperature Sensor 1 Circuit Range/Performance Bank 2 P00AC Intake Air Temperature Sensor 1 Circuit Low Bank 2 P00AD Intake Air Temperature Sensor 1 Circuit High Bank 2	P00A2	Charge Air Cooler Temperature Sensor Circuit Low Bank 2
P00A5 Intake Air Temperature Sensor 2 Circuit Bank 2 P00A6 Intake Air Temperature Sensor 2 Circuit Range/Performance Bank 2 P00A7 Intake Air Temperature Sensor 2 Circuit Low Bank 2 P00A8 Intake Air Temperature Sensor 2 Circuit High Bank 2 P00A9 Intake Air Temperature Sensor 2 Circuit Intermittent/Erratic Bank 2 P00A0 Intake Air Temperature Sensor 1 Circuit Bank 2 P00AB Intake Air Temperature Sensor 1 Circuit Range/Performance Bank 2 P00AC Intake Air Temperature Sensor 1 Circuit Low Bank 2 P00AD Intake Air Temperature Sensor 1 Circuit High Bank 2	P00A3	Charge Air Cooler Temperature Sensor Circuit High Bank 2
P00A6 Intake Air Temperature Sensor 2 Circuit Range/Performance Bank 2 P00A7 Intake Air Temperature Sensor 2 Circuit Low Bank 2 P00A8 Intake Air Temperature Sensor 2 Circuit High Bank 2 P00A9 Intake Air Temperature Sensor 2 Circuit Intermittent/Erratic Bank 2 P00AA Intake Air Temperature Sensor 1 Circuit Bank 2 P00AB Intake Air Temperature Sensor 1 Circuit Range/Performance Bank 2 P00AC Intake Air Temperature Sensor 1 Circuit Low Bank 2 P00AD Intake Air Temperature Sensor 1 Circuit High Bank 2	P00A4	Charge Air Cooler Temperature Sensor Circuit Intermittent/Erratic Bank 2
P00A7 Intake Air Temperature Sensor 2 Circuit Low Bank 2 P00A8 Intake Air Temperature Sensor 2 Circuit High Bank 2 P00A9 Intake Air Temperature Sensor 2 Circuit Intermittent/Erratic Bank 2 P00AA Intake Air Temperature Sensor 1 Circuit Bank 2 P00AB Intake Air Temperature Sensor 1 Circuit Range/Performance Bank 2 P00AC Intake Air Temperature Sensor 1 Circuit Low Bank 2 P00AD Intake Air Temperature Sensor 1 Circuit High Bank 2	P00A5	Intake Air Temperature Sensor 2 Circuit Bank 2
P00A8 Intake Air Temperature Sensor 2 Circuit High Bank 2 P00A9 Intake Air Temperature Sensor 2 Circuit Intermittent/Erratic Bank 2 P00AA Intake Air Temperature Sensor 1 Circuit Bank 2 P00AB Intake Air Temperature Sensor 1 Circuit Range/Performance Bank 2 P00AC Intake Air Temperature Sensor 1 Circuit Low Bank 2 P00AD Intake Air Temperature Sensor 1 Circuit High Bank 2	P00A6	Intake Air Temperature Sensor 2 Circuit Range/Performance Bank 2
P00A9 Intake Air Temperature Sensor 2 Circuit Intermittent/Erratic Bank 2 P00AA Intake Air Temperature Sensor 1 Circuit Bank 2 P00AB Intake Air Temperature Sensor 1 Circuit Range/Performance Bank 2 P00AC Intake Air Temperature Sensor 1 Circuit Low Bank 2 P00AD Intake Air Temperature Sensor 1 Circuit High Bank 2	P00A7	Intake Air Temperature Sensor 2 Circuit Low Bank 2
P00AA Intake Air Temperature Sensor 1 Circuit Bank 2 P00AB Intake Air Temperature Sensor 1 Circuit Range/Performance Bank 2 P00AC Intake Air Temperature Sensor 1 Circuit Low Bank 2 P00AD Intake Air Temperature Sensor 1 Circuit High Bank 2	P00A8	Intake Air Temperature Sensor 2 Circuit High Bank 2
P00AB Intake Air Temperature Sensor 1 Circuit Range/Performance Bank 2 P00AC Intake Air Temperature Sensor 1 Circuit Low Bank 2 P00AD Intake Air Temperature Sensor 1 Circuit High Bank 2	P00A9	Intake Air Temperature Sensor 2 Circuit Intermittent/Erratic Bank 2
P00AC Intake Air Temperature Sensor 1 Circuit Low Bank 2 P00AD Intake Air Temperature Sensor 1 Circuit High Bank 2	P00AA	Intake Air Temperature Sensor 1 Circuit Bank 2
P00AD Intake Air Temperature Sensor 1 Circuit High Bank 2	P00AB	Intake Air Temperature Sensor 1 Circuit Range/Performance Bank 2
	P00AC	Intake Air Temperature Sensor 1 Circuit Low Bank 2
P00AE Intake Air Temperature Sensor 1 Circuit Intermittent Bank 2	P00AD	Intake Air Temperature Sensor 1 Circuit High Bank 2
	P00AE	Intake Air Temperature Sensor 1 Circuit Intermittent Bank 2

P00AF	Turbocharger/Supercharger Boost Control "A" Module Performance
P00B0	Turbocharger/Supercharger Boost Control "B" Module Performance
P00B1	Radiator Coolant Temperature Sensor Circuit
P00B2	Radiator Coolant Temperature Sensor Circuit Range/Performance
P00B3	Radiator Coolant Temperature Sensor Circuit Low
P00B4	Radiator Coolant Temperature Sensor Circuit High
P00B5	Radiator Coolant Temperature Sensor Circuit Intermittent/Erratic
P00B6	Radiator Coolant Temperature/Engine Coolant Temperature Correlation
P00B7	Engine Coolant Flow Low/Performance
P00B8	MAP - Mass or Volume Air Flow Correlation Bank 2
P00B9	Low Pressure Fuel System Pressure - Too Low, Low Ambient Temperature
P00BA	Low Fuel Pressure - Forced Limited Power
P00BB	Fuel Injector Insufficient Flow - Forced Limited Power
P00BC	Mass or Volume Air Flow "A" Circuit Range/Performance - Air Flow Too Low
P00BD	Mass or Volume Air Flow "A" Circuit Range/Performance - Air Flow Too High
P00BE	Mass or Volume Air Flow "B" Circuit Range/Performance - Air Flow Too Low
P00BF	Mass or Volume Air Flow "B" Circuit Range/Performance - Air Flow Too High
P0100	Mass or Volume Air Flow "A" Circuit
P0101	Mass or Volume Air Flow "A" Circuit Range/Performance
P0102	Mass or Volume Air Flow "A" Circuit Low
P0103	Mass or Volume Air Flow "A" Circuit High
P0104	Mass or Volume Air Flow "A" Circuit Intermittent
P0105	Manifold Absolute Pressure/Barometric Pressure Circuit
P0106	Manifold Absolute Pressure/Barometric Pressure Circuit Range/Performance
P0107	Manifold Absolute Pressure/Barometric Pressure Circuit Low
P0108	Manifold Absolute Pressure/Barometric Pressure Circuit High
P0109	Manifold Absolute Pressure/Barometric Pressure Circuit Intermittent
P010A	Mass or Volume Air Flow "B" Circuit
P010B	Mass or Volume Air Flow "B" Circuit Range/Performance
P010C	Mass or Volume Air Flow "B" Circuit Low
P010D	Mass or Volume Air Flow "B" Circuit High
P010E	Mass or Volume Air Flow "B" Circuit Intermittent/Erratic
P010F	Mass or Volume Air Flow Sensor A/B Correlation
P0110	Intake Air Temperature Sensor 1 Circuit Bank 1
P0111	Intake Air Temperature Sensor 1 Circuit Range/Performance Bank 1
P0112	Intake Air Temperature Sensor 1 Circuit Low Bank 1
P0113	Intake Air Temperature Sensor 1 Circuit High Bank 1
P0114	Intake Air Temperature Sensor 1 Circuit Intermittent Bank 1

P0115	Engine Coolant Temperature Sensor 1 Circuit
P0116	Engine Coolant Temperature Sensor 1 Circuit Range/Performance
P0117	Engine Coolant Temperature Sensor 1 Circuit Low
P0118	Engine Coolant Temperature Sensor 1 Circuit High
P0119	Engine Coolant Temperature Sensor 1 Circuit Intermittent
P011A	Engine Coolant Temperature Sensor 1/2 Correlation
P011B	Engine Coolant Temperature/Intake Air Temperature Correlation
P011C	Charge Air Temperature/Intake Air Temperature Correlation Bank 1
P011D	Charge Air Temperature/Intake Air Temperature Correlation Bank 2
P0120	Throttle/Pedal Position Sensor/Switch "A" Circuit
P0121	Throttle/Pedal Position Sensor/Switch "A" Circuit Range/Performance
P0122	Throttle/Pedal Position Sensor/Switch "A" Circuit Low
P0123	Throttle/Pedal Position Sensor/Switch "A" Circuit High
P0124	Throttle/Pedal Position Sensor/Switch "A" Circuit Intermittent
P0125	Insufficient Coolant Temperature for Closed Loop Fuel Control
P0126	Insufficient Coolant Temperature for Stable Operation
P0127	Intake Air Temperature Too High
P0128	Coolant Thermostat (Coolant Temperature Below Thermostat Regulating Temperature)
P0129	Barometric Pressure Too Low
P012A	Turbocharger/Supercharger Inlet Pressure Sensor Circuit
PUIZA	Downstream of throttle valve
P012B	Turbocharger/Supercharger Inlet Pressure Sensor Circuit Range/Performance
1 0120	Downstream of throttle valve
P012C	Turbocharger/Supercharger Inlet Pressure Sensor Circuit Low
1 0120	Downstream of throttle valve
P012D	Turbocharger/Supercharger Inlet Pressure Sensor Circuit High
10128	Downstream of throttle valve
P012E	Turbocharger/Supercharger Inlet Pressure Sensor Circuit Intermittent/Erratic
- 0122	Downstream of throttle valve
P0130	O2 Sensor Circuit Bank 1 Sensor 1
P0131	O2 Sensor Circuit Low Voltage Bank 1 Sensor 1
P0132	O2 Sensor Circuit High Voltage Bank 1 Sensor 1
P0133	O2 Sensor Circuit Slow Response Bank 1 Sensor 1
P0134	O2 Sensor Circuit No Activity Detected Bank 1 Sensor 1
P0135	O2 Sensor Heater Circuit Bank 1 Sensor 1
P0136	O2 Sensor Circuit Bank 1 Sensor 2
P0137	O2 Sensor Circuit Low Voltage Bank 1 Sensor 2

P0138 O2 Sensor Circuit High Voltage Bank 1 Sensor 2 P0139 O2 Sensor Circuit Slow Response Bank 1 Sensor 2 P013A O2 Sensor Slow Response - Rich to Lean Bank 1 Sensor 2 P013B O2 Sensor Slow Response - Lean to Rich Bank 1 Sensor 2 P013B O2 Sensor Slow Response - Lean to Rich Bank 1 Sensor 2 P013C O2 Sensor Slow Response - Lean to Rich Bank 2 Sensor 2 P013D O2 Sensor Delayed Response - Rich to Lean Bank 2 Sensor 2 P013E O2 Sensor Delayed Response - Lean to Rich Bank 1 Sensor 2 P013F O2 Sensor Delayed Response - Lean to Rich Bank 1 Sensor 2 P014D O2 Sensor Circuit No Activity Detected Bank 1 Sensor 2 P0141 O2 Sensor Circuit Bank 1 Sensor 3 P0142 O2 Sensor Circuit Bank 1 Sensor 3 P0143 O2 Sensor Circuit Low Voltage Bank 1 Sensor 3 P0144 O2 Sensor Circuit Bank 1 Sensor 3 P0145 O2 Sensor Circuit No Activity Detected Bank 1 Sensor 3 P0146 O2 Sensor Circuit No Activity Detected Bank 1 Sensor 3 P0147 O2 Sensor Circuit No Activity Detected Bank 1 Sensor 3 P0148 Fuel Delivery Error P0149 Fuel Timing Error P014A O2 Sensor Delayed Response - Rich to Lean Bank 2 Sensor 2 P014B O2 Sensor Delayed Response - Rich to Lean Bank 2 Sensor 2 P014B O2 Sensor Slow Response - Lean to Rich Bank 2 Sensor 1 P014C O2 Sensor Slow Response - Rich to Lean Bank 1 Sensor 1 P014A O2 Sensor Slow Response - Rich to Lean Bank 2 Sensor 1 P014B O2 Sensor Slow Response - Rich to Lean Bank 2 Sensor 1 P014C O2 Sensor Slow Response - Rich to Lean Bank 2 Sensor 1 P014C O2 Sensor Slow Response - Rich to Lean Bank 2 Sensor 1 P014F O2 Sensor Slow Response - Rich to Lean Bank 2 Sensor 1 P014F O2 Sensor Circuit Bank 2 Sensor 1 P015O O2 Sensor Circuit Bank 2 Sensor 1 P015O O2 Sensor Circuit Bank 2 Sensor 1 P015O O2 Sensor Circuit Bank 2 Sensor 2 P015O O2 Sensor Circuit Low Voltage Bank 2 Sensor 2 P015O O2 Sensor Circuit Bank 2		
P013A O2 Sensor Slow Response - Rich to Lean Bank 1 Sensor 2 P013B O2 Sensor Slow Response - Lean to Rich Bank 2 Sensor 2 P013C O2 Sensor Slow Response - Rich to Lean Bank 2 Sensor 2 P013D O2 Sensor Slow Response - Rich to Lean Bank 2 Sensor 2 P013E O2 Sensor Delayed Response - Rich to Lean Bank 1 Sensor 2 P013F O2 Sensor Delayed Response - Lean to Rich Bank 1 Sensor 2 P014F O2 Sensor Circuit No Activity Detected Bank 1 Sensor 2 P014D O2 Sensor Circuit Bank 1 Sensor 2 P014D O2 Sensor Circuit Bank 1 Sensor 3 P014D O2 Sensor Circuit Bank 1 Sensor 3 P014D O2 Sensor Circuit Bank 1 Sensor 3 P014D O2 Sensor Circuit Slow Response Bank 1 Sensor 3 P014D O2 Sensor Circuit Slow Response Bank 1 Sensor 3 P014D O2 Sensor Circuit No Activity Detected Bank 1 Sensor 3 P014D O2 Sensor Circuit No Activity Detected Bank 1 Sensor 3 P014D O2 Sensor Circuit No Activity Detected Bank 1 Sensor 3 P014D O2 Sensor Circuit No Activity Detected Bank 1 Sensor 3 P014D O2 Sensor Delayed Response - Rich to Lean Bank 2 Sensor 2 P014D O2 Sensor Delayed Response - Rich to Lean Bank 2 Sensor 2 P014D O2 Sensor Slow Response - Rich to Lean Bank 1 Sensor 1 P014D O2 Sensor Slow Response - Lean to Rich Bank 1 Sensor 1 P014D O2 Sensor Slow Response - Lean to Rich Bank 1 Sensor 1 P014F O2 Sensor Slow Response - Lean to Rich Bank 2 Sensor 1 P014F O2 Sensor Slow Response - Lean to Rich Bank 2 Sensor 1 P014F O2 Sensor Circuit Bank 2 Sensor 1 P015D O2 Sensor Circuit Bank 2 Sensor 2 P015D O2 Sensor Circuit Bank	P0138	O2 Sensor Circuit High Voltage Bank 1 Sensor 2
P013B O2 Sensor Slow Response - Lean to Rich Bank 1 Sensor 2 P013C O2 Sensor Slow Response - Rich to Lean Bank 2 Sensor 2 P013D O2 Sensor Slow Response - Lean to Rich Bank 2 Sensor 2 P013E O2 Sensor Delayed Response - Lean to Rich Bank 1 Sensor 2 P013F O2 Sensor Delayed Response - Lean to Rich Bank 1 Sensor 2 P014F O2 Sensor Circuit No Activity Detected Bank 1 Sensor 2 P0140 O2 Sensor Circuit Bank 1 Sensor 2 P0141 O2 Sensor Circuit Bank 1 Sensor 3 P0142 O2 Sensor Circuit Bank 1 Sensor 3 P0143 O2 Sensor Circuit Low Voltage Bank 1 Sensor 3 P0144 O2 Sensor Circuit High Voltage Bank 1 Sensor 3 P0145 O2 Sensor Circuit High Voltage Bank 1 Sensor 3 P0146 O2 Sensor Circuit No Activity Detected Bank 1 Sensor 3 P0147 O2 Sensor Circuit No Activity Detected Bank 1 Sensor 3 P0148 Fuel Delivery Error P0149 Fuel Timing Error P0149 Fuel Timing Error P0140 O2 Sensor Delayed Response - Rich to Lean Bank 2 Sensor 2 P014C O2 Sensor Delayed Response - Lean to Rich Bank 2 Sensor 2 P014C O2 Sensor Slow Response - Rich to Lean Bank 1 Sensor 1 P014B O2 Sensor Slow Response - Lean to Rich Bank 2 Sensor 1 P014F O2 Sensor Slow Response - Rich to Lean Bank 1 Sensor 1 P014F O2 Sensor Slow Response - Rich to Lean Bank 2 Sensor 1 P014F O2 Sensor Slow Response - Rich to Lean Bank 2 Sensor 1 P0150 O2 Sensor Circuit Bank 2 Sensor 1 P0151 O2 Sensor Circuit Bank 2 Sensor 1 P0152 O2 Sensor Circuit Bank 2 Sensor 1 P0153 O2 Sensor Circuit Bank 2 Sensor 1 P0154 O2 Sensor Circuit Bank 2 Sensor 1 P0155 O2 Sensor Circuit Bank 2 Sensor 1 P0156 O2 Sensor Circuit Bank 2 Sensor 2 P0157 O2 Sensor Circuit Bank 2 Sensor 2 P0158 O2 Sensor Circuit Bank 2 Sensor 2 P0159 O2 Sensor Circuit Bank 2 Sensor 2 P0150 O2 Sensor Circuit Bank 2 Sensor 2 P0150 O2 Sensor Delayed Response - Rich to Lean Bank 1 Sensor 1 P0150 O2 Sensor Delayed Response - Rich to Lean Bank 1 Sensor 1 P0150 O2 Sensor Delayed Response - Rich	P0139	O2 Sensor Circuit Slow Response Bank 1 Sensor 2
P013C O2 Sensor Slow Response - Rich to Lean Bank 2 Sensor 2 P013D O2 Sensor Slow Response - Lean to Rich Bank 2 Sensor 2 P013E O2 Sensor Delayed Response - Rich to Lean Bank 1 Sensor 2 P013F O2 Sensor Delayed Response - Lean to Rich Bank 1 Sensor 2 P0140 O2 Sensor Circuit No Activity Detected Bank 1 Sensor 2 P0141 O2 Sensor Circuit Bank 1 Sensor 3 P0142 O2 Sensor Circuit Bank 1 Sensor 3 P0143 O2 Sensor Circuit Low Voltage Bank 1 Sensor 3 P0144 O2 Sensor Circuit High Voltage Bank 1 Sensor 3 P0145 O2 Sensor Circuit High Voltage Bank 1 Sensor 3 P0146 O2 Sensor Circuit No Activity Detected Bank 1 Sensor 3 P0147 O2 Sensor Circuit No Activity Detected Bank 1 Sensor 3 P0148 Fuel Delivery Error P0149 Fuel Timing Error P0149 Fuel Timing Error P0149 O2 Sensor Delayed Response - Rich to Lean Bank 2 Sensor 2 P014C O2 Sensor Delayed Response - Lean to Rich Bank 2 Sensor 1 P014D O2 Sensor Slow Response - Rich to Lean Bank 1 Sensor 1 P014D O2 Sensor Slow Response - Lean to Rich Bank 1 Sensor 1 P014D O2 Sensor Slow Response - Lean to Rich Bank 2 Sensor 1 P014F O2 Sensor Slow Response - Lean to Rich Bank 2 Sensor 1 P014F O2 Sensor Slow Response - Lean to Rich Bank 2 Sensor 1 P014F O2 Sensor Circuit Bank 2 Sensor 1 P015O O2 Sensor Circuit Bank 2 Sensor 2 P015O O2 Sensor Delayed Response - Rich to Lean Bank 1 Sensor 1 P015	P013A	O2 Sensor Slow Response - Rich to Lean Bank 1 Sensor 2
P013D O2 Sensor Slow Response - Lean to Rich Bank 2 Sensor 2 P013E O2 Sensor Delayed Response - Rich to Lean Bank 1 Sensor 2 P013F O2 Sensor Delayed Response - Lean to Rich Bank 1 Sensor 2 P0140 O2 Sensor Circuit No Activity Detected Bank 1 Sensor 2 P0141 O2 Sensor Heater Circuit Bank 1 Sensor 2 P0142 O2 Sensor Circuit Bank 1 Sensor 3 P0143 O2 Sensor Circuit Low Voltage Bank 1 Sensor 3 P0144 O2 Sensor Circuit Low Voltage Bank 1 Sensor 3 P0145 O2 Sensor Circuit High Voltage Bank 1 Sensor 3 P0146 O2 Sensor Circuit No Activity Detected Bank 1 Sensor 3 P0147 O2 Sensor Circuit No Activity Detected Bank 1 Sensor 3 P0148 Fuel Delivery Error P0149 Fuel Timing Error P0140 O2 Sensor Delayed Response - Rich to Lean Bank 2 Sensor 2 P0140 O2 Sensor Delayed Response - Lean to Rich Bank 2 Sensor 2 P0141 O2 Sensor Slow Response - Rich to Lean Bank 1 Sensor 1 P0142 O2 Sensor Slow Response - Rich to Lean Bank 2 Sensor 1 P0145 O2 Sensor Slow Response - Rich to Lean Bank 2 Sensor 1 P0146 O2 Sensor Slow Response - Rich to Lean Bank 2 Sensor 1 P0147 O2 Sensor Slow Response - Rich to Lean Bank 2 Sensor 1 P0148 O2 Sensor Slow Response - Rich to Lean Bank 2 Sensor 1 P0149 O2 Sensor Slow Response - Rich to Lean Bank 2 Sensor 1 P0140 O2 Sensor Slow Response - Rich to Lean Bank 2 Sensor 1 P0150 O2 Sensor Circuit Bank 2 Sensor 1 P0151 O2 Sensor Circuit Bank 2 Sensor 1 P0152 O2 Sensor Circuit Bank 2 Sensor 1 P0153 O2 Sensor Circuit Bank 2 Sensor 1 P0154 O2 Sensor Circuit Bank 2 Sensor 1 P0155 O2 Sensor Circuit Bank 2 Sensor 2 P0156 O2 Sensor Circuit Bank 2 Sensor 2 P0157 O2 Sensor Circuit Bank 2 Sensor 2 P0158 O2 Sensor Circuit Bank 2 Sensor 2 P0159 O2 Sensor Circuit Bank 2 Sensor 2 P0150 O2 Sensor Circuit Bank 2 Sensor 2 P0151 O2 Sensor Circuit Bank 2 Sensor 2 P0150 O2 Sensor Circuit Bank 2 Sensor 2 P0151 O2 Sensor Circuit Bank 2 Sensor 2 P0150 O2 Sensor Circuit Bank 2 Sensor 2 P0150 O2 Sensor Circuit Bank 2 Sensor 2 P0150 O2 Sensor Delayed Response - Rich to Lean Bank 1 Sensor 1 P0150 O2 Sensor Delayed Response - Rich to Lean Bank 2 Senso	P013B	O2 Sensor Slow Response - Lean to Rich Bank 1 Sensor 2
P013E O2 Sensor Delayed Response - Rich to Lean Bank 1 Sensor 2 P013F O2 Sensor Delayed Response - Lean to Rich Bank 1 Sensor 2 P0140 O2 Sensor Circuit No Activity Detected Bank 1 Sensor 2 P0141 O2 Sensor Heater Circuit Bank 1 Sensor 2 P0142 O2 Sensor Circuit Bank 1 Sensor 3 P0143 O2 Sensor Circuit Low Voltage Bank 1 Sensor 3 P0144 O2 Sensor Circuit High Voltage Bank 1 Sensor 3 P0145 O2 Sensor Circuit Slow Response Bank 1 Sensor 3 P0146 O2 Sensor Circuit No Activity Detected Bank 1 Sensor 3 P0147 O2 Sensor Circuit No Activity Detected Bank 1 Sensor 3 P0148 Fuel Delivery Error P0149 Fuel Timing Error P0149 Fuel Timing Error P0140 O2 Sensor Delayed Response - Rich to Lean Bank 2 Sensor 2 P014C O2 Sensor Slow Response - Lean to Rich Bank 2 Sensor 1 P014D O2 Sensor Slow Response - Lean to Rich Bank 1 Sensor 1 P014D O2 Sensor Slow Response - Lean to Rich Bank 2 Sensor 1 P014D O2 Sensor Slow Response - Lean to Rich Bank 2 Sensor 1 P014D O2 Sensor Slow Response - Lean to Rich Bank 2 Sensor 1 P014D O2 Sensor Slow Response - Lean to Rich Bank 2 Sensor 1 P014D O2 Sensor Circuit Bank 2 Sensor 1 P015D O2 Sensor Circuit Bank 2 Sensor 1 P015D O2 Sensor Circuit Low Voltage Bank 2 Sensor 1 P015D O2 Sensor Circuit Bank 2 Sensor 1 P015D O2 Sensor Circuit High Voltage Bank 2 Sensor 1 P015D O2 Sensor Circuit Slow Response Bank 2 Sensor 1 P015D O2 Sensor Circuit Slow Response Bank 2 Sensor 1 P015D O2 Sensor Circuit Slow Response Bank 2 Sensor 1 P015D O2 Sensor Circuit Slow Response Bank 2 Sensor 1 P015D O2 Sensor Circuit Slow Response Bank 2 Sensor 1 P015D O2 Sensor Circuit Slow Response Bank 2 Sensor 2 P015D O2 Sensor Circuit Bank 2 Sensor 2 P015D O2 Sensor Circuit High Voltage Bank 2 Sensor 2 P015D O2 Sensor Circuit Bank 2 Sensor 2 P015D O2 Sensor Circuit High Voltage Bank 2 Sensor 2 P015D O2 Sensor Circuit High Voltage Bank 2 Sensor 2 P015D O2 Sensor Circuit High Voltage Bank 2 Sensor 2 P015D O2 Sensor Circuit High Voltage Bank 2 Sensor 2 P015D O2 Sensor Circuit High Voltage Bank 2 Sensor 2	P013C	O2 Sensor Slow Response - Rich to Lean Bank 2 Sensor 2
P013F O2 Sensor Delayed Response - Lean to Rich Bank 1 Sensor 2 P0140 O2 Sensor Circuit No Activity Detected Bank 1 Sensor 2 P0141 O2 Sensor Heater Circuit Bank 1 Sensor 2 P0142 O2 Sensor Circuit Bank 1 Sensor 3 P0143 O2 Sensor Circuit Low Voltage Bank 1 Sensor 3 P0144 O2 Sensor Circuit High Voltage Bank 1 Sensor 3 P0145 O2 Sensor Circuit Slow Response Bank 1 Sensor 3 P0146 O2 Sensor Circuit No Activity Detected Bank 1 Sensor 3 P0147 O2 Sensor Circuit No Activity Detected Bank 1 Sensor 3 P0148 Fuel Delivery Error P0149 Fuel Timing Error P014A O2 Sensor Delayed Response - Rich to Lean Bank 2 Sensor 2 P014C O2 Sensor Delayed Response - Lean to Rich Bank 2 Sensor 1 P014D O2 Sensor Slow Response - Lean to Rich Bank 1 Sensor 1 P014D O2 Sensor Slow Response - Lean to Rich Bank 2 Sensor 1 P014E O2 Sensor Slow Response - Lean to Rich Bank 2 Sensor 1 P014F O2 Sensor Slow Response - Lean to Rich Bank 2 Sensor 1 P014F O2 Sensor Slow Response - Lean to Rich Bank 2 Sensor 1 P0150 O2 Sensor Circuit Bank 2 Sensor 1 P0151 O2 Sensor Circuit Bank 2 Sensor 1 P0152 O2 Sensor Circuit High Voltage Bank 2 Sensor 1 P0153 O2 Sensor Circuit High Voltage Bank 2 Sensor 1 P0154 O2 Sensor Circuit Bank 2 Sensor 1 P0155 O2 Sensor Circuit Bank 2 Sensor 2 P0157 O2 Sensor Circuit Bank 2 Sensor 2 P0158 O2 Sensor Circuit High Voltage Bank 2 Sensor 1 P0159 O2 Sensor Circuit Bank 2 Sensor 2 P0150 O2 Sensor Circuit Bank 2 Sensor 2 P0151 O2 Sensor Circuit Bank 2 Sensor 2 P0152 O2 Sensor Circuit High Voltage Bank 2 Sensor 2 P0153 O2 Sensor Circuit High Voltage Bank 2 Sensor 2 P0154 O2 Sensor Circuit High Voltage Bank 2 Sensor 2 P0155 O2 Sensor Circuit High Voltage Bank 2 Sensor 2 P0156 O2 Sensor Circuit High Voltage Bank 2 Sensor 2 P0157 O2 Sensor Circuit High Voltage Bank 2 Sensor 2 P0158 O2 Sensor Delayed Response - Rich to Lean Bank 1 Sensor 1 P0156 O2 Sensor Delayed Response - Rich to Lean Bank 1 Sensor 1 P0157 O2 Sensor Delayed Response - Rich to Lean Bank 2 Sensor 1	P013D	O2 Sensor Slow Response - Lean to Rich Bank 2 Sensor 2
P0140 O2 Sensor Circuit No Activity Detected Bank 1 Sensor 2 P0141 O2 Sensor Heater Circuit Bank 1 Sensor 2 P0142 O2 Sensor Circuit Bank 1 Sensor 3 P0143 O2 Sensor Circuit Low Voltage Bank 1 Sensor 3 P0144 O2 Sensor Circuit High Voltage Bank 1 Sensor 3 P0145 O2 Sensor Circuit Slow Response Bank 1 Sensor 3 P0146 O2 Sensor Circuit No Activity Detected Bank 1 Sensor 3 P0147 O2 Sensor Heater Circuit Bank 1 Sensor 3 P0148 Fuel Delivery Error P0149 Fuel Timing Error P014A O2 Sensor Delayed Response - Rich to Lean Bank 2 Sensor 2 P014B O2 Sensor Delayed Response - Lean to Rich Bank 2 Sensor 2 P014C O2 Sensor Slow Response - Rich to Lean Bank 1 Sensor 1 P014B O2 Sensor Slow Response - Rich to Lean Bank 2 Sensor 1 P014C O2 Sensor Slow Response - Lean to Rich Bank 1 Sensor 1 P014D O2 Sensor Slow Response - Lean to Rich Bank 2 Sensor 1 P014F O2 Sensor Slow Response - Lean to Rich Bank 2 Sensor 1 P014F O2 Sensor Circuit Bank 2 Sensor 1 P0150 O2 Sensor Circuit Bank 2 Sensor 1 P0151 O2 Sensor Circuit Low Voltage Bank 2 Sensor 1 P0152 O2 Sensor Circuit High Voltage Bank 2 Sensor 1 P0153 O2 Sensor Circuit Row Response Bank 2 Sensor 1 P0155 O2 Sensor Circuit Bank 2 Sensor 2 P0157 O2 Sensor Circuit Bank 2 Sensor 2 P0158 O2 Sensor Circuit Bank 2 Sensor 2 P0159 O2 Sensor Circuit High Voltage Bank 2 Sensor 2 P0150 O2 Sensor Circuit Bank 2 Sensor 2 P0151 O2 Sensor Circuit Bank 2 Sensor 2 P0152 O2 Sensor Circuit Bank 2 Sensor 2 P0153 O2 Sensor Circuit Bank 2 Sensor 2 P0154 O2 Sensor Circuit Bank 2 Sensor 2 P0155 O2 Sensor Circuit Bank 2 Sensor 2 P0156 O2 Sensor Circuit High Voltage Bank 2 Sensor 2 P0157 O2 Sensor Circuit Bank 2 Sensor 2 P0158 O2 Sensor Circuit High Voltage Bank 2 Sensor 2 P0159 O2 Sensor Circuit High Voltage Bank 2 Sensor 2 P0150 O2 Sensor Circuit Row Response Bank 2 Sensor 2 P0151 O2 Sensor Circuit Row Poltage Bank 2 Sensor 2 P0150 O2 Sensor Circuit Row Poltage Response - Rich to Lean Bank 1 Sensor 1 P0150 O2 Sensor Delayed Response - Rich to Lean Bank 1 Sensor 1	P013E	O2 Sensor Delayed Response - Rich to Lean Bank 1 Sensor 2
P0141 O2 Sensor Heater Circuit Bank 1 Sensor 2 P0142 O2 Sensor Circuit Bank 1 Sensor 3 P0143 O2 Sensor Circuit Low Voltage Bank 1 Sensor 3 P0144 O2 Sensor Circuit High Voltage Bank 1 Sensor 3 P0145 O2 Sensor Circuit Slow Response Bank 1 Sensor 3 P0146 O2 Sensor Circuit No Activity Detected Bank 1 Sensor 3 P0147 O2 Sensor Heater Circuit Bank 1 Sensor 3 P0148 Fuel Delivery Error P0149 Fuel Timing Error P014A O2 Sensor Delayed Response - Rich to Lean Bank 2 Sensor 2 P014B O2 Sensor Delayed Response - Lean to Rich Bank 2 Sensor 2 P014C O2 Sensor Slow Response - Rich to Lean Bank 1 Sensor 1 P014D O2 Sensor Slow Response - Lean to Rich Bank 1 Sensor 1 P014E O2 Sensor Slow Response - Rich to Lean Bank 2 Sensor 1 P014F O2 Sensor Slow Response - Lean to Rich Bank 2 Sensor 1 P014F O2 Sensor Slow Response - Lean to Rich Bank 2 Sensor 1 P0150 O2 Sensor Circuit Bank 2 Sensor 1 P0151 O2 Sensor Circuit Bank 2 Sensor 1 P0152 O2 Sensor Circuit High Voltage Bank 2 Sensor 1 P0153 O2 Sensor Circuit Slow Response Bank 2 Sensor 1 P0154 O2 Sensor Circuit Slow Response Bank 2 Sensor 1 P0155 O2 Sensor Circuit Bank 2 Sensor 2 P0157 O2 Sensor Circuit Bank 2 Sensor 2 P0158 O2 Sensor Circuit Bank 2 Sensor 2 P0159 O2 Sensor Circuit Bank 2 Sensor 2 P0150 O2 Sensor Circuit Bank 2 Sensor 2 P0151 O2 Sensor Circuit Bank 2 Sensor 2 P0153 O2 Sensor Circuit Bank 2 Sensor 2 P0154 O2 Sensor Circuit Bank 2 Sensor 2 P0155 O2 Sensor Circuit Bank 2 Sensor 2 P0156 O2 Sensor Circuit Bank 2 Sensor 2 P0157 O2 Sensor Circuit Bank 2 Sensor 2 P0158 O2 Sensor Circuit Bank Response Bank 2 Sensor 2 P0159 O2 Sensor Circuit Response Bank 2 Sensor 2 P0159 O2 Sensor Circuit Response Bank 2 Sensor 2 P0150 O2 Sensor Delayed Response - Rich to Lean Bank 1 Sensor 1 P0156 O2 Sensor Delayed Response - Rich to Lean Bank 1 Sensor 1	P013F	O2 Sensor Delayed Response - Lean to Rich Bank 1 Sensor 2
P0142 O2 Sensor Circuit Bank 1 Sensor 3 P0143 O2 Sensor Circuit Low Voltage Bank 1 Sensor 3 P0144 O2 Sensor Circuit High Voltage Bank 1 Sensor 3 P0145 O2 Sensor Circuit Slow Response Bank 1 Sensor 3 P0146 O2 Sensor Circuit No Activity Detected Bank 1 Sensor 3 P0147 O2 Sensor Heater Circuit Bank 1 Sensor 3 P0148 Fuel Delivery Error P0149 Fuel Timing Error P0140 O2 Sensor Delayed Response - Rich to Lean Bank 2 Sensor 2 P0141 O2 Sensor Delayed Response - Lean to Rich Bank 2 Sensor 2 P0142 O2 Sensor Slow Response - Lean to Rich Bank 1 Sensor 1 P0144 O2 Sensor Slow Response - Lean to Rich Bank 1 Sensor 1 P0145 O2 Sensor Slow Response - Lean to Rich Bank 2 Sensor 1 P0146 O2 Sensor Slow Response - Lean to Rich Bank 2 Sensor 1 P0147 O2 Sensor Slow Response - Lean to Rich Bank 2 Sensor 1 P0148 O2 Sensor Slow Response - Lean to Rich Bank 2 Sensor 1 P0149 O2 Sensor Slow Response - Lean to Rich Bank 2 Sensor 1 P0150 O2 Sensor Circuit Bank 2 Sensor 1 P0151 O2 Sensor Circuit Low Voltage Bank 2 Sensor 1 P0152 O2 Sensor Circuit High Voltage Bank 2 Sensor 1 P0153 O2 Sensor Circuit Slow Response Bank 2 Sensor 1 P0154 O2 Sensor Circuit No Activity Detected Bank 2 Sensor 1 P0155 O2 Sensor Circuit Bank 2 Sensor 2 P0157 O2 Sensor Circuit Bank 2 Sensor 2 P0158 O2 Sensor Circuit Bank 2 Sensor 2 P0159 O2 Sensor Circuit High Voltage Bank 2 Sensor 2 P0150 O2 Sensor Circuit High Voltage Bank 2 Sensor 2 P0151 O2 Sensor Circuit High Voltage Bank 2 Sensor 2 P0150 O2 Sensor Circuit High Voltage Bank 2 Sensor 2 P0151 O2 Sensor Circuit High Voltage Bank 2 Sensor 2 P0153 O2 Sensor Circuit High Voltage Bank 2 Sensor 2 P0154 O2 Sensor Circuit High Voltage Bank 2 Sensor 2 P0155 O2 Sensor Circuit High Voltage Bank 2 Sensor 2 P0156 O2 Sensor Circuit High Voltage Bank 2 Sensor 2 P0157 O2 Sensor Circuit High Voltage Bank 2 Sensor 2 P0158 O2 Sensor Circuit High Voltage Bank 2 Sensor 2 P0159 O2 Sensor Circuit Row Response Bank 2 Sensor 2 P0150 O2 Sensor Delayed Response - Rich to Lean Bank 1 Sensor 1	P0140	O2 Sensor Circuit No Activity Detected Bank 1 Sensor 2
P0143 O2 Sensor Circuit Low Voltage Bank 1 Sensor 3 P0144 O2 Sensor Circuit High Voltage Bank 1 Sensor 3 P0145 O2 Sensor Circuit Slow Response Bank 1 Sensor 3 P0146 O2 Sensor Circuit No Activity Detected Bank 1 Sensor 3 P0147 O2 Sensor Heater Circuit Bank 1 Sensor 3 P0148 Fuel Delivery Error P0149 Fuel Timing Error P0149 Fuel Timing Error P0140 O2 Sensor Delayed Response - Rich to Lean Bank 2 Sensor 2 P0141 O2 Sensor Delayed Response - Lean to Rich Bank 2 Sensor 2 P0140 O2 Sensor Slow Response - Rich to Lean Bank 1 Sensor 1 P0141 O2 Sensor Slow Response - Lean to Rich Bank 1 Sensor 1 P0140 O2 Sensor Slow Response - Lean to Rich Bank 2 Sensor 1 P0141 O2 Sensor Slow Response - Lean to Rich Bank 2 Sensor 1 P0142 O2 Sensor Slow Response - Lean to Rich Bank 2 Sensor 1 P0145 O2 Sensor Circuit Bank 2 Sensor 1 P0150 O2 Sensor Circuit Bank 2 Sensor 1 P0151 O2 Sensor Circuit Low Voltage Bank 2 Sensor 1 P0152 O2 Sensor Circuit High Voltage Bank 2 Sensor 1 P0153 O2 Sensor Circuit No Activity Detected Bank 2 Sensor 1 P0154 O2 Sensor Circuit Bank 2 Sensor 2 P0155 O2 Sensor Circuit Bank 2 Sensor 2 P0156 O2 Sensor Circuit Bank 2 Sensor 2 P0157 O2 Sensor Circuit High Voltage Bank 2 Sensor 2 P0158 O2 Sensor Circuit High Voltage Bank 2 Sensor 2 P0159 O2 Sensor Circuit High Voltage Bank 2 Sensor 2 P0150 O2 Sensor Circuit High Voltage Bank 2 Sensor 2 P0151 O2 Sensor Circuit High Voltage Bank 2 Sensor 2 P0151 O2 Sensor Circuit High Voltage Bank 2 Sensor 2 P0153 O2 Sensor Circuit High Voltage Bank 2 Sensor 2 P0154 O2 Sensor Circuit High Voltage Bank 2 Sensor 2 P0155 O2 Sensor Circuit High Voltage Bank 2 Sensor 2 P0156 O2 Sensor Delayed Response - Rich to Lean Bank 1 Sensor 1 P0157 O2 Sensor Delayed Response - Rich to Lean Bank 1 Sensor 1 P0158 O2 Sensor Delayed Response - Rich to Lean Bank 2 Sensor 1	P0141	O2 Sensor Heater Circuit Bank 1 Sensor 2
P0144 O2 Sensor Circuit High Voltage Bank 1 Sensor 3 P0145 O2 Sensor Circuit Slow Response Bank 1 Sensor 3 P0146 O2 Sensor Circuit No Activity Detected Bank 1 Sensor 3 P0147 O2 Sensor Heater Circuit Bank 1 Sensor 3 P0148 Fuel Delivery Error P0149 Fuel Timing Error P0140 O2 Sensor Delayed Response - Rich to Lean Bank 2 Sensor 2 P0141 O2 Sensor Delayed Response - Lean to Rich Bank 2 Sensor 2 P0142 O2 Sensor Slow Response - Rich to Lean Bank 1 Sensor 1 P0144 O2 Sensor Slow Response - Lean to Rich Bank 1 Sensor 1 P0145 O2 Sensor Slow Response - Lean to Rich Bank 1 Sensor 1 P0146 O2 Sensor Slow Response - Rich to Lean Bank 2 Sensor 1 P0147 O2 Sensor Slow Response - Lean to Rich Bank 2 Sensor 1 P0148 O2 Sensor Circuit Bank 2 Sensor 1 P0150 O2 Sensor Circuit Bank 2 Sensor 1 P0151 O2 Sensor Circuit Low Voltage Bank 2 Sensor 1 P0152 O2 Sensor Circuit High Voltage Bank 2 Sensor 1 P0153 O2 Sensor Circuit No Activity Detected Bank 2 Sensor 1 P0154 O2 Sensor Circuit Bank 2 Sensor 2 P0155 O2 Sensor Circuit Bank 2 Sensor 2 P0156 O2 Sensor Circuit Bank 2 Sensor 2 P0157 O2 Sensor Circuit High Voltage Bank 2 Sensor 2 P0158 O2 Sensor Circuit High Voltage Bank 2 Sensor 2 P0159 O2 Sensor Circuit High Voltage Bank 2 Sensor 2 P0150 O2 Sensor Circuit High Voltage Bank 2 Sensor 2 P0151 O2 Sensor Circuit High Voltage Bank 2 Sensor 2 P0159 O2 Sensor Circuit Slow Response Bank 2 Sensor 2 P0150 O2 Sensor Delayed Response - Rich to Lean Bank 1 Sensor 1 P0150 O2 Sensor Delayed Response - Rich to Lean Bank 1 Sensor 1 P0150 O2 Sensor Delayed Response - Rich to Lean Bank 1 Sensor 1	P0142	O2 Sensor Circuit Bank 1 Sensor 3
P0145 O2 Sensor Circuit Slow Response Bank 1 Sensor 3 P0146 O2 Sensor Circuit No Activity Detected Bank 1 Sensor 3 P0147 O2 Sensor Heater Circuit Bank 1 Sensor 3 P0148 Fuel Delivery Error P0149 Fuel Timing Error P014A O2 Sensor Delayed Response - Rich to Lean Bank 2 Sensor 2 P014B O2 Sensor Delayed Response - Lean to Rich Bank 2 Sensor 2 P014C O2 Sensor Slow Response - Rich to Lean Bank 1 Sensor 1 P014D O2 Sensor Slow Response - Lean to Rich Bank 1 Sensor 1 P014D O2 Sensor Slow Response - Rich to Lean Bank 2 Sensor 1 P014E O2 Sensor Slow Response - Lean to Rich Bank 2 Sensor 1 P014F O2 Sensor Slow Response - Lean to Rich Bank 2 Sensor 1 P015O O2 Sensor Circuit Bank 2 Sensor 1 P0151 O2 Sensor Circuit Bank 2 Sensor 1 P0152 O2 Sensor Circuit Low Voltage Bank 2 Sensor 1 P0153 O2 Sensor Circuit High Voltage Bank 2 Sensor 1 P0154 O2 Sensor Circuit No Activity Detected Bank 2 Sensor 1 P0155 O2 Sensor Circuit Bank 2 Sensor 2 P0156 O2 Sensor Circuit Bank 2 Sensor 2 P0157 O2 Sensor Circuit High Voltage Bank 2 Sensor 2 P0158 O2 Sensor Circuit High Voltage Bank 2 Sensor 2 P0159 O2 Sensor Circuit High Voltage Bank 2 Sensor 2 P0150 O2 Sensor Circuit High Voltage Bank 2 Sensor 2 P0151 O2 Sensor Circuit High Voltage Bank 2 Sensor 2 P0155 O2 Sensor Circuit High Voltage Bank 2 Sensor 2 P0156 O2 Sensor Circuit High Voltage Bank 2 Sensor 2 P0157 O2 Sensor Circuit High Voltage Bank 2 Sensor 2 P0158 O2 Sensor Circuit Slow Response Bank 2 Sensor 2 P0159 O2 Sensor Circuit Slow Response Bank 2 Sensor 1 P0150 O2 Sensor Delayed Response - Rich to Lean Bank 1 Sensor 1 P0156 O2 Sensor Delayed Response - Lean to Rich Bank 1 Sensor 1 P0157 O2 Sensor Delayed Response - Lean to Rich Bank 1 Sensor 1	P0143	O2 Sensor Circuit Low Voltage Bank 1 Sensor 3
P0146 O2 Sensor Circuit No Activity Detected Bank 1 Sensor 3 P0147 O2 Sensor Heater Circuit Bank 1 Sensor 3 P0148 Fuel Delivery Error P0149 Fuel Timing Error P014A O2 Sensor Delayed Response - Rich to Lean Bank 2 Sensor 2 P014B O2 Sensor Delayed Response - Lean to Rich Bank 2 Sensor 2 P014C O2 Sensor Slow Response - Rich to Lean Bank 1 Sensor 1 P014D O2 Sensor Slow Response - Lean to Rich Bank 1 Sensor 1 P014D O2 Sensor Slow Response - Rich to Lean Bank 2 Sensor 1 P014F O2 Sensor Slow Response - Lean to Rich Bank 2 Sensor 1 P014F O2 Sensor Slow Response - Lean to Rich Bank 2 Sensor 1 P0150 O2 Sensor Circuit Bank 2 Sensor 1 P0151 O2 Sensor Circuit Low Voltage Bank 2 Sensor 1 P0152 O2 Sensor Circuit High Voltage Bank 2 Sensor 1 P0153 O2 Sensor Circuit Slow Response Bank 2 Sensor 1 P0154 O2 Sensor Circuit No Activity Detected Bank 2 Sensor 1 P0155 O2 Sensor Circuit Bank 2 Sensor 2 P0156 O2 Sensor Circuit Bank 2 Sensor 2 P0157 O2 Sensor Circuit High Voltage Bank 2 Sensor 2 P0158 O2 Sensor Circuit High Voltage Bank 2 Sensor 2 P0159 O2 Sensor Circuit High Voltage Bank 2 Sensor 2 P0150 O2 Sensor Circuit High Voltage Bank 2 Sensor 2 P0151 O2 Sensor Circuit High Voltage Bank 2 Sensor 2 P0152 O2 Sensor Circuit High Voltage Bank 2 Sensor 2 P0153 O2 Sensor Circuit High Voltage Bank 2 Sensor 2 P0154 O2 Sensor Circuit High Voltage Bank 2 Sensor 2 P0155 O2 Sensor Circuit High Voltage Bank 2 Sensor 2 P0156 O2 Sensor Circuit Slow Response Bank 2 Sensor 1 P0157 O2 Sensor Circuit Slow Response Bank 2 Sensor 2 P0158 O2 Sensor Delayed Response - Rich to Lean Bank 1 Sensor 1 P0156 O2 Sensor Delayed Response - Lean to Rich Bank 1 Sensor 1 P0157 O2 Sensor Delayed Response - Lean to Rich Bank 1 Sensor 1	P0144	O2 Sensor Circuit High Voltage Bank 1 Sensor 3
P0147 O2 Sensor Heater Circuit Bank 1 Sensor 3 P0148 Fuel Delivery Error P0149 Fuel Timing Error P014A O2 Sensor Delayed Response - Rich to Lean Bank 2 Sensor 2 P014B O2 Sensor Delayed Response - Lean to Rich Bank 2 Sensor 2 P014C O2 Sensor Slow Response - Rich to Lean Bank 1 Sensor 1 P014D O2 Sensor Slow Response - Lean to Rich Bank 1 Sensor 1 P014E O2 Sensor Slow Response - Lean to Rich Bank 2 Sensor 1 P014F O2 Sensor Slow Response - Lean to Rich Bank 2 Sensor 1 P015O O2 Sensor Circuit Bank 2 Sensor 1 P0151 O2 Sensor Circuit Bank 2 Sensor 1 P0152 O2 Sensor Circuit Low Voltage Bank 2 Sensor 1 P0153 O2 Sensor Circuit High Voltage Bank 2 Sensor 1 P0154 O2 Sensor Circuit No Activity Detected Bank 2 Sensor 1 P0155 O2 Sensor Circuit Bank 2 Sensor 2 P0156 O2 Sensor Circuit Low Voltage Bank 2 Sensor 2 P0157 O2 Sensor Circuit High Voltage Bank 2 Sensor 2 P0158 O2 Sensor Circuit High Voltage Bank 2 Sensor 2 P0159 O2 Sensor Circuit High Voltage Bank 2 Sensor 2 P0150 O2 Sensor Circuit High Voltage Bank 2 Sensor 2 P0151 O2 Sensor Circuit High Voltage Bank 2 Sensor 2 P0152 O2 Sensor Circuit High Voltage Bank 2 Sensor 2 P0153 O2 Sensor Circuit High Voltage Bank 2 Sensor 2 P0155 O2 Sensor Circuit High Voltage Bank 2 Sensor 2 P0156 O2 Sensor Circuit High Voltage Bank 2 Sensor 2 P0157 O2 Sensor Circuit High Voltage Bank 2 Sensor 2 P0158 O2 Sensor Delayed Response - Rich to Lean Bank 1 Sensor 1 P0158 O2 Sensor Delayed Response - Lean to Rich Bank 1 Sensor 1	P0145	O2 Sensor Circuit Slow Response Bank 1 Sensor 3
P0148 Fuel Delivery Error P0149 Fuel Timing Error P014A O2 Sensor Delayed Response - Rich to Lean Bank 2 Sensor 2 P014B O2 Sensor Delayed Response - Lean to Rich Bank 2 Sensor 2 P014C O2 Sensor Slow Response - Rich to Lean Bank 1 Sensor 1 P014D O2 Sensor Slow Response - Lean to Rich Bank 1 Sensor 1 P014E O2 Sensor Slow Response - Rich to Lean Bank 2 Sensor 1 P014F O2 Sensor Slow Response - Lean to Rich Bank 2 Sensor 1 P0150 O2 Sensor Circuit Bank 2 Sensor 1 P0151 O2 Sensor Circuit Low Voltage Bank 2 Sensor 1 P0152 O2 Sensor Circuit High Voltage Bank 2 Sensor 1 P0153 O2 Sensor Circuit Slow Response Bank 2 Sensor 1 P0154 O2 Sensor Circuit No Activity Detected Bank 2 Sensor 1 P0155 O2 Sensor Circuit Bank 2 Sensor 2 P0156 O2 Sensor Circuit Low Voltage Bank 2 Sensor 2 P0157 O2 Sensor Circuit Low Voltage Bank 2 Sensor 2 P0158 O2 Sensor Circuit High Voltage Bank 2 Sensor 2 P0159 O2 Sensor Circuit Slow Response Bank 2 Sensor 2 P0150 O2 Sensor Circuit High Voltage Bank 2 Sensor 2 P0151 O2 Sensor Circuit Low Voltage Bank 2 Sensor 2 P0152 O2 Sensor Circuit Low Voltage Bank 2 Sensor 2 P0153 O2 Sensor Circuit Slow Response Bank 2 Sensor 2 P0154 O2 Sensor Circuit Slow Response Bank 2 Sensor 1 P0155 O2 Sensor Delayed Response - Rich to Lean Bank 1 Sensor 1 P0156 O2 Sensor Delayed Response - Lean to Rich Bank 1 Sensor 1 P0157 O2 Sensor Delayed Response - Rich to Lean Bank 1 Sensor 1	P0146	O2 Sensor Circuit No Activity Detected Bank 1 Sensor 3
P0149 Fuel Timing Error P014A O2 Sensor Delayed Response - Rich to Lean Bank 2 Sensor 2 P014B O2 Sensor Delayed Response - Lean to Rich Bank 2 Sensor 2 P014C O2 Sensor Slow Response - Rich to Lean Bank 1 Sensor 1 P014D O2 Sensor Slow Response - Lean to Rich Bank 1 Sensor 1 P014E O2 Sensor Slow Response - Rich to Lean Bank 2 Sensor 1 P014F O2 Sensor Slow Response - Lean to Rich Bank 2 Sensor 1 P015D O2 Sensor Circuit Bank 2 Sensor 1 P015D O2 Sensor Circuit Low Voltage Bank 2 Sensor 1 P0151 O2 Sensor Circuit High Voltage Bank 2 Sensor 1 P0152 O2 Sensor Circuit High Voltage Bank 2 Sensor 1 P0153 O2 Sensor Circuit Slow Response Bank 2 Sensor 1 P0154 O2 Sensor Circuit No Activity Detected Bank 2 Sensor 1 P0155 O2 Sensor Circuit Bank 2 Sensor 2 P0156 O2 Sensor Circuit Bank 2 Sensor 2 P0157 O2 Sensor Circuit High Voltage Bank 2 Sensor 2 P0158 O2 Sensor Circuit High Voltage Bank 2 Sensor 2 P0159 O2 Sensor Circuit Slow Response Bank 2 Sensor 2 P015A O2 Sensor Delayed Response - Rich to Lean Bank 1 Sensor 1 P015B O2 Sensor Delayed Response - Lean to Rich Bank 1 Sensor 1 P015C O2 Sensor Delayed Response - Rich to Lean Bank 1 Sensor 1	P0147	O2 Sensor Heater Circuit Bank 1 Sensor 3
P014A O2 Sensor Delayed Response - Rich to Lean Bank 2 Sensor 2 P014B O2 Sensor Delayed Response - Lean to Rich Bank 2 Sensor 2 P014C O2 Sensor Slow Response - Rich to Lean Bank 1 Sensor 1 P014D O2 Sensor Slow Response - Lean to Rich Bank 1 Sensor 1 P014E O2 Sensor Slow Response - Rich to Lean Bank 2 Sensor 1 P014F O2 Sensor Slow Response - Lean to Rich Bank 2 Sensor 1 P015O O2 Sensor Circuit Bank 2 Sensor 1 P0151 O2 Sensor Circuit Low Voltage Bank 2 Sensor 1 P0152 O2 Sensor Circuit High Voltage Bank 2 Sensor 1 P0153 O2 Sensor Circuit Slow Response Bank 2 Sensor 1 P0154 O2 Sensor Circuit No Activity Detected Bank 2 Sensor 1 P0155 O2 Sensor Circuit Bank 2 Sensor 2 P0156 O2 Sensor Circuit Low Voltage Bank 2 Sensor 2 P0157 O2 Sensor Circuit High Voltage Bank 2 Sensor 2 P0158 O2 Sensor Circuit High Voltage Bank 2 Sensor 2 P0159 O2 Sensor Circuit High Voltage Bank 2 Sensor 2 P0150 O2 Sensor Circuit High Voltage Bank 2 Sensor 2 P0151 O2 Sensor Circuit High Voltage Bank 2 Sensor 2 P0152 O2 Sensor Circuit High Voltage Bank 2 Sensor 2 P0153 O2 Sensor Circuit Slow Response Bank 2 Sensor 2 P0154 O2 Sensor Delayed Response - Rich to Lean Bank 1 Sensor 1 P0155 O2 Sensor Delayed Response - Lean to Rich Bank 1 Sensor 1 P0155 O2 Sensor Delayed Response - Rich to Lean Bank 2 Sensor 1	P0148	Fuel Delivery Error
P014B O2 Sensor Delayed Response - Lean to Rich Bank 2 Sensor 2 P014C O2 Sensor Slow Response - Rich to Lean Bank 1 Sensor 1 P014D O2 Sensor Slow Response - Lean to Rich Bank 1 Sensor 1 P014E O2 Sensor Slow Response - Rich to Lean Bank 2 Sensor 1 P014F O2 Sensor Slow Response - Lean to Rich Bank 2 Sensor 1 P0150 O2 Sensor Circuit Bank 2 Sensor 1 P0151 O2 Sensor Circuit Low Voltage Bank 2 Sensor 1 P0152 O2 Sensor Circuit High Voltage Bank 2 Sensor 1 P0153 O2 Sensor Circuit Slow Response Bank 2 Sensor 1 P0154 O2 Sensor Circuit No Activity Detected Bank 2 Sensor 1 P0155 O2 Sensor Circuit Bank 2 Sensor 2 P0156 O2 Sensor Circuit Bank 2 Sensor 2 P0157 O2 Sensor Circuit High Voltage Bank 2 Sensor 2 P0158 O2 Sensor Circuit High Voltage Bank 2 Sensor 2 P0159 O2 Sensor Circuit Slow Response Bank 2 Sensor 2 P0150 O2 Sensor Circuit Slow Response Bank 2 Sensor 2 P0151 O2 Sensor Circuit Slow Response Bank 2 Sensor 2 P0151 O2 Sensor Circuit Slow Response Bank 2 Sensor 2 P0152 O2 Sensor Circuit Slow Response Bank 2 Sensor 2 P0153 O2 Sensor Delayed Response - Rich to Lean Bank 1 Sensor 1 P0155 O2 Sensor Delayed Response - Rich to Lean Bank 1 Sensor 1 P0156 O2 Sensor Delayed Response - Rich to Lean Bank 2 Sensor 1	P0149	Fuel Timing Error
P014C O2 Sensor Slow Response - Rich to Lean Bank 1 Sensor 1 P014D O2 Sensor Slow Response - Lean to Rich Bank 1 Sensor 1 P014E O2 Sensor Slow Response - Rich to Lean Bank 2 Sensor 1 P014F O2 Sensor Slow Response - Lean to Rich Bank 2 Sensor 1 P0150 O2 Sensor Circuit Bank 2 Sensor 1 P0151 O2 Sensor Circuit Low Voltage Bank 2 Sensor 1 P0152 O2 Sensor Circuit High Voltage Bank 2 Sensor 1 P0153 O2 Sensor Circuit High Voltage Bank 2 Sensor 1 P0154 O2 Sensor Circuit No Activity Detected Bank 2 Sensor 1 P0155 O2 Sensor Circuit Bank 2 Sensor 1 P0156 O2 Sensor Circuit Bank 2 Sensor 2 P0157 O2 Sensor Circuit Low Voltage Bank 2 Sensor 2 P0158 O2 Sensor Circuit High Voltage Bank 2 Sensor 2 P0159 O2 Sensor Circuit Slow Response Bank 2 Sensor 2 P0150 O2 Sensor Circuit Slow Response Bank 2 Sensor 2 P0151 O2 Sensor Circuit High Voltage Bank 2 Sensor 2 P0152 O2 Sensor Circuit Slow Response Bank 2 Sensor 2 P0153 O2 Sensor Circuit Slow Response Bank 2 Sensor 2 P0154 O2 Sensor Delayed Response - Rich to Lean Bank 1 Sensor 1 P0155 O2 Sensor Delayed Response - Rich to Lean Bank 1 Sensor 1 P0156 O2 Sensor Delayed Response - Rich to Lean Bank 2 Sensor 1	P014A	O2 Sensor Delayed Response - Rich to Lean Bank 2 Sensor 2
P014D O2 Sensor Slow Response - Lean to Rich Bank 1 Sensor 1 P014E O2 Sensor Slow Response - Rich to Lean Bank 2 Sensor 1 P014F O2 Sensor Slow Response - Lean to Rich Bank 2 Sensor 1 P0150 O2 Sensor Circuit Bank 2 Sensor 1 P0151 O2 Sensor Circuit Low Voltage Bank 2 Sensor 1 P0152 O2 Sensor Circuit High Voltage Bank 2 Sensor 1 P0153 O2 Sensor Circuit Slow Response Bank 2 Sensor 1 P0154 O2 Sensor Circuit No Activity Detected Bank 2 Sensor 1 P0155 O2 Sensor Circuit Bank 2 Sensor 1 P0156 O2 Sensor Circuit Bank 2 Sensor 2 P0157 O2 Sensor Circuit Low Voltage Bank 2 Sensor 2 P0158 O2 Sensor Circuit High Voltage Bank 2 Sensor 2 P0159 O2 Sensor Circuit Slow Response Bank 2 Sensor 2 P0150 O2 Sensor Circuit Slow Response Bank 2 Sensor 2 P0151 O2 Sensor Circuit High Voltage Bank 2 Sensor 2 P0152 O2 Sensor Circuit Slow Response Bank 2 Sensor 2 P0153 O2 Sensor Delayed Response - Rich to Lean Bank 1 Sensor 1 P0156 O2 Sensor Delayed Response - Rich to Lean Bank 1 Sensor 1 P0157 O2 Sensor Delayed Response - Rich to Lean Bank 2 Sensor 1	P014B	O2 Sensor Delayed Response - Lean to Rich Bank 2 Sensor 2
P014E O2 Sensor Slow Response - Rich to Lean Bank 2 Sensor 1 P014F O2 Sensor Slow Response - Lean to Rich Bank 2 Sensor 1 P0150 O2 Sensor Circuit Bank 2 Sensor 1 P0151 O2 Sensor Circuit Low Voltage Bank 2 Sensor 1 P0152 O2 Sensor Circuit High Voltage Bank 2 Sensor 1 P0153 O2 Sensor Circuit Slow Response Bank 2 Sensor 1 P0154 O2 Sensor Circuit No Activity Detected Bank 2 Sensor 1 P0155 O2 Sensor Circuit Bank 2 Sensor 1 P0156 O2 Sensor Circuit Bank 2 Sensor 2 P0157 O2 Sensor Circuit Low Voltage Bank 2 Sensor 2 P0158 O2 Sensor Circuit High Voltage Bank 2 Sensor 2 P0159 O2 Sensor Circuit Slow Response Bank 2 Sensor 2 P0150 O2 Sensor Circuit Slow Response Bank 2 Sensor 2 P0151 O2 Sensor Circuit Slow Response Bank 2 Sensor 2 P0152 O2 Sensor Delayed Response - Rich to Lean Bank 1 Sensor 1 P0153 O2 Sensor Delayed Response - Rich to Lean Bank 1 Sensor 1 P0155 O2 Sensor Delayed Response - Rich to Lean Bank 1 Sensor 1	P014C	O2 Sensor Slow Response - Rich to Lean Bank 1 Sensor 1
P014F O2 Sensor Slow Response - Lean to Rich Bank 2 Sensor 1 P0150 O2 Sensor Circuit Bank 2 Sensor 1 P0151 O2 Sensor Circuit Low Voltage Bank 2 Sensor 1 P0152 O2 Sensor Circuit High Voltage Bank 2 Sensor 1 P0153 O2 Sensor Circuit Slow Response Bank 2 Sensor 1 P0154 O2 Sensor Circuit No Activity Detected Bank 2 Sensor 1 P0155 O2 Sensor Heater Circuit Bank 2 Sensor 1 P0156 O2 Sensor Circuit Bank 2 Sensor 2 P0157 O2 Sensor Circuit Low Voltage Bank 2 Sensor 2 P0158 O2 Sensor Circuit High Voltage Bank 2 Sensor 2 P0159 O2 Sensor Circuit Slow Response Bank 2 Sensor 2 P0150 O2 Sensor Circuit Slow Response Bank 2 Sensor 2 P0151 O2 Sensor Circuit Slow Response Bank 2 Sensor 2 P0152 O2 Sensor Delayed Response - Rich to Lean Bank 1 Sensor 1 P0153 O2 Sensor Delayed Response - Rich to Lean Bank 1 Sensor 1 P0155 O2 Sensor Delayed Response - Rich to Lean Bank 2 Sensor 1	P014D	O2 Sensor Slow Response - Lean to Rich Bank 1 Sensor 1
P0150 O2 Sensor Circuit Bank 2 Sensor 1 P0151 O2 Sensor Circuit Low Voltage Bank 2 Sensor 1 P0152 O2 Sensor Circuit High Voltage Bank 2 Sensor 1 P0153 O2 Sensor Circuit Slow Response Bank 2 Sensor 1 P0154 O2 Sensor Circuit No Activity Detected Bank 2 Sensor 1 P0155 O2 Sensor Heater Circuit Bank 2 Sensor 1 P0156 O2 Sensor Circuit Bank 2 Sensor 2 P0157 O2 Sensor Circuit Bank 2 Sensor 2 P0158 O2 Sensor Circuit High Voltage Bank 2 Sensor 2 P0159 O2 Sensor Circuit Slow Response Bank 2 Sensor 2 P0150 O2 Sensor Circuit Slow Response Bank 2 Sensor 2 P0151 O2 Sensor Delayed Response - Rich to Lean Bank 1 Sensor 1 P0155 O2 Sensor Delayed Response - Lean to Rich Bank 1 Sensor 1 P0156 O2 Sensor Delayed Response - Rich to Lean Bank 1 Sensor 1	P014E	O2 Sensor Slow Response - Rich to Lean Bank 2 Sensor 1
P0151 O2 Sensor Circuit Low Voltage Bank 2 Sensor 1 P0152 O2 Sensor Circuit High Voltage Bank 2 Sensor 1 P0153 O2 Sensor Circuit Slow Response Bank 2 Sensor 1 P0154 O2 Sensor Circuit No Activity Detected Bank 2 Sensor 1 P0155 O2 Sensor Heater Circuit Bank 2 Sensor 1 P0156 O2 Sensor Circuit Bank 2 Sensor 2 P0157 O2 Sensor Circuit Bank 2 Sensor 2 P0158 O2 Sensor Circuit Low Voltage Bank 2 Sensor 2 P0159 O2 Sensor Circuit High Voltage Bank 2 Sensor 2 P0150 O2 Sensor Circuit Slow Response Bank 2 Sensor 2 P0151 O2 Sensor Delayed Response - Rich to Lean Bank 1 Sensor 1 P0158 O2 Sensor Delayed Response - Lean to Rich Bank 1 Sensor 1 P0150 O2 Sensor Delayed Response - Rich to Lean Bank 1 Sensor 1	P014F	O2 Sensor Slow Response - Lean to Rich Bank 2 Sensor 1
P0152 O2 Sensor Circuit High Voltage Bank 2 Sensor 1 P0153 O2 Sensor Circuit Slow Response Bank 2 Sensor 1 P0154 O2 Sensor Circuit No Activity Detected Bank 2 Sensor 1 P0155 O2 Sensor Heater Circuit Bank 2 Sensor 1 P0156 O2 Sensor Circuit Bank 2 Sensor 2 P0157 O2 Sensor Circuit Low Voltage Bank 2 Sensor 2 P0158 O2 Sensor Circuit High Voltage Bank 2 Sensor 2 P0159 O2 Sensor Circuit Slow Response Bank 2 Sensor 2 P015A O2 Sensor Delayed Response - Rich to Lean Bank 1 Sensor 1 P015B O2 Sensor Delayed Response - Rich to Lean Bank 1 Sensor 1 P015C O2 Sensor Delayed Response - Rich to Lean Bank 2 Sensor 1	P0150	O2 Sensor Circuit Bank 2 Sensor 1
P0153 O2 Sensor Circuit Slow Response Bank 2 Sensor 1 P0154 O2 Sensor Circuit No Activity Detected Bank 2 Sensor 1 P0155 O2 Sensor Heater Circuit Bank 2 Sensor 1 P0156 O2 Sensor Circuit Bank 2 Sensor 2 P0157 O2 Sensor Circuit Low Voltage Bank 2 Sensor 2 P0158 O2 Sensor Circuit High Voltage Bank 2 Sensor 2 P0159 O2 Sensor Circuit Slow Response Bank 2 Sensor 2 P015A O2 Sensor Delayed Response - Rich to Lean Bank 1 Sensor 1 P015B O2 Sensor Delayed Response - Rich to Lean Bank 1 Sensor 1 P015C O2 Sensor Delayed Response - Rich to Lean Bank 2 Sensor 1	P0151	O2 Sensor Circuit Low Voltage Bank 2 Sensor 1
P0154 O2 Sensor Circuit No Activity Detected Bank 2 Sensor 1 P0155 O2 Sensor Heater Circuit Bank 2 Sensor 1 P0156 O2 Sensor Circuit Bank 2 Sensor 2 P0157 O2 Sensor Circuit Low Voltage Bank 2 Sensor 2 P0158 O2 Sensor Circuit High Voltage Bank 2 Sensor 2 P0159 O2 Sensor Circuit Slow Response Bank 2 Sensor 2 P015A O2 Sensor Delayed Response - Rich to Lean Bank 1 Sensor 1 P015B O2 Sensor Delayed Response - Lean to Rich Bank 1 Sensor 1 P015C O2 Sensor Delayed Response - Rich to Lean Bank 2 Sensor 1	P0152	O2 Sensor Circuit High Voltage Bank 2 Sensor 1
P0155 O2 Sensor Heater Circuit Bank 2 Sensor 1 P0156 O2 Sensor Circuit Bank 2 Sensor 2 P0157 O2 Sensor Circuit Low Voltage Bank 2 Sensor 2 P0158 O2 Sensor Circuit High Voltage Bank 2 Sensor 2 P0159 O2 Sensor Circuit Slow Response Bank 2 Sensor 2 P015A O2 Sensor Delayed Response - Rich to Lean Bank 1 Sensor 1 P015B O2 Sensor Delayed Response - Lean to Rich Bank 1 Sensor 1 P015C O2 Sensor Delayed Response - Rich to Lean Bank 2 Sensor 1	P0153	O2 Sensor Circuit Slow Response Bank 2 Sensor 1
P0156 O2 Sensor Circuit Bank 2 Sensor 2 P0157 O2 Sensor Circuit Low Voltage Bank 2 Sensor 2 P0158 O2 Sensor Circuit High Voltage Bank 2 Sensor 2 P0159 O2 Sensor Circuit Slow Response Bank 2 Sensor 2 P015A O2 Sensor Delayed Response - Rich to Lean Bank 1 Sensor 1 P015B O2 Sensor Delayed Response - Lean to Rich Bank 1 Sensor 1 P015C O2 Sensor Delayed Response - Rich to Lean Bank 2 Sensor 1	P0154	O2 Sensor Circuit No Activity Detected Bank 2 Sensor 1
P0157 O2 Sensor Circuit Low Voltage Bank 2 Sensor 2 P0158 O2 Sensor Circuit High Voltage Bank 2 Sensor 2 P0159 O2 Sensor Circuit Slow Response Bank 2 Sensor 2 P015A O2 Sensor Delayed Response - Rich to Lean Bank 1 Sensor 1 P015B O2 Sensor Delayed Response - Lean to Rich Bank 1 Sensor 1 P015C O2 Sensor Delayed Response - Rich to Lean Bank 2 Sensor 1	P0155	O2 Sensor Heater Circuit Bank 2 Sensor 1
P0158 O2 Sensor Circuit High Voltage Bank 2 Sensor 2 P0159 O2 Sensor Circuit Slow Response Bank 2 Sensor 2 P015A O2 Sensor Delayed Response - Rich to Lean Bank 1 Sensor 1 P015B O2 Sensor Delayed Response - Lean to Rich Bank 1 Sensor 1 P015C O2 Sensor Delayed Response - Rich to Lean Bank 2 Sensor 1	P0156	O2 Sensor Circuit Bank 2 Sensor 2
P0159 O2 Sensor Circuit Slow Response Bank 2 Sensor 2 P015A O2 Sensor Delayed Response - Rich to Lean Bank 1 Sensor 1 P015B O2 Sensor Delayed Response - Lean to Rich Bank 1 Sensor 1 P015C O2 Sensor Delayed Response - Rich to Lean Bank 2 Sensor 1	P0157	O2 Sensor Circuit Low Voltage Bank 2 Sensor 2
P015A O2 Sensor Delayed Response - Rich to Lean Bank 1 Sensor 1 P015B O2 Sensor Delayed Response - Lean to Rich Bank 1 Sensor 1 P015C O2 Sensor Delayed Response - Rich to Lean Bank 2 Sensor 1	P0158	O2 Sensor Circuit High Voltage Bank 2 Sensor 2
P015B O2 Sensor Delayed Response - Lean to Rich Bank 1 Sensor 1 P015C O2 Sensor Delayed Response - Rich to Lean Bank 2 Sensor 1	P0159	O2 Sensor Circuit Slow Response Bank 2 Sensor 2
P015C O2 Sensor Delayed Response - Rich to Lean Bank 2 Sensor 1	P015A	O2 Sensor Delayed Response - Rich to Lean Bank 1 Sensor 1
<del> </del>	P015B	O2 Sensor Delayed Response - Lean to Rich Bank 1 Sensor 1
P015D O2 Sensor Delayed Response - Lean to Rich Bank 2 Sensor 1	P015C	O2 Sensor Delayed Response - Rich to Lean Bank 2 Sensor 1
	P015D	O2 Sensor Delayed Response - Lean to Rich Bank 2 Sensor 1

P0160	O2 Sensor Circuit No Activity Detected Bank 2 Sensor 2
P0161	O2 Sensor Heater Circuit Bank 2 Sensor 2
P0162	O2 Sensor Circuit Bank 2 Sensor 3
P0163	O2 Sensor Circuit Low Voltage Bank 2 Sensor 3
P0164	O2 Sensor Circuit High Voltage Bank 2 Sensor 3
P0165	O2 Sensor Circuit Slow Response Bank 2 Sensor 3
P0166	O2 Sensor Circuit No Activity Detected Bank 2 Sensor 3
P0167	O2 Sensor Heater Circuit Bank 2 Sensor 3
P0168	Fuel Temperature Too High
P0169	Incorrect Fuel Composition
P0170	Fuel Trim Bank 1
P0171	System Too Lean Bank 1
P0172	System Too Rich Bank 1
P0173	Fuel Trim Bank 2
P0174	System Too Lean Bank 2
P0175	System Too Rich Bank 2
P0176	Fuel Composition Sensor Circuit
P0177	Fuel Composition Sensor Circuit Range/Performance
P0178	Fuel Composition Sensor Circuit Low
P0179	Fuel Composition Sensor Circuit High
P0180	Fuel Temperature Sensor "A" Circuit
P0181	Fuel Temperature Sensor "A" Circuit Range/Performance
P0182	Fuel Temperature Sensor "A" Circuit Low
P0183	Fuel Temperature Sensor "A" Circuit High
P0184	Fuel Temperature Sensor "A" Circuit Intermittent
P0185	Fuel Temperature Sensor "B" Circuit
P0186	Fuel Temperature Sensor "B" Circuit Range/Performance
P0187	Fuel Temperature Sensor "B" Circuit Low
P0188	Fuel Temperature Sensor "B" Circuit High
P0189	Fuel Temperature Sensor "B" Circuit Intermittent
P018A	Fuel Pressure Sensor "B" Circuit
P018B	Fuel Pressure Sensor "B" Circuit Range/Performance
P018C	Fuel Pressure Sensor "B" Circuit Low
P018D	Fuel Pressure Sensor "B" Circuit High
P018E	Fuel Pressure Sensor "B" Circuit Intermittent/Erratic
P018F	Fuel System Over Pressure Relief Valve Frequent Activation
P0190	Fuel Rail Pressure Sensor "A" Circuit
P0191	Fuel Rail Pressure Sensor "A" Circuit Range/Performance

P0192	Fuel Rail Pressure Sensor "A" Circuit Low
P0193	Fuel Rail Pressure Sensor "A" Circuit High
P0194	Fuel Rail Pressure Sensor "A" Circuit Intermittent/Erratic
P0195	Engine Oil Temperature Sensor Circuit
P0196	Engine Oil Temperature Sensor Range/Performance
P0197	Engine Oil Temperature Sensor Circuit Low
P0198	Engine Oil Temperature Sensor Circuit High
P0199	Engine Oil Temperature Sensor Circuit Intermittent/Erratic
P0200	Injector Circuit/Open
P0201	Injector Circuit/Open - Cylinder 1
P0202	Injector Circuit/Open - Cylinder 2
P0203	Injector Circuit/Open - Cylinder 3
P0204	Injector Circuit/Open - Cylinder 4
P0205	Injector Circuit/Open - Cylinder 5
P0206	Injector Circuit/Open - Cylinder 6
P0207	Injector Circuit/Open - Cylinder 7
P0208	Injector Circuit/Open - Cylinder 8
P0209	Injector Circuit/Open - Cylinder 9
P020A	Cylinder 1 Injection Timing
P020B	Cylinder 2 Injection Timing
P020C	Cylinder 3 Injection Timing
P020D	Cylinder 4 Injection Timing
P020E	Cylinder 5 Injection Timing
P020F	Cylinder 6 Injection Timing
P0210	Injector Circuit/Open - Cylinder 10
P0211	Injector Circuit/Open - Cylinder 11
P0212	Injector Circuit/Open - Cylinder 12
P0213	Cold Start Injector 1
P0214	Cold Start Injector 2
P0215	Engine Shutoff Solenoid
P0216	Injector/Injection Timing Control Circuit
P0217	Engine Coolant Over Temperature Condition
P0218	Transmission Fluid Over Temperature Condition
P0219	Engine Overspeed Condition
P021A	Cylinder 7 Injection Timing
P021B	Cylinder 8 Injection Timing
D0040	Cylinder 9 Injection Timing
P021C	Cymraci 5 mjectori 1 mmg

P021E   Cylinder 11 Injection Timing     P021F   Cylinder 12 Injection Timing     P0220   Throttle/Pedal Position Sensor/Switch "B" Circuit     P0221   Throttle/Pedal Position Sensor/Switch "B" Circuit Low     P0222   Throttle/Pedal Position Sensor/Switch "B" Circuit Low     P0223   Throttle/Pedal Position Sensor/Switch "B" Circuit High     P0224   Throttle/Pedal Position Sensor/Switch "B" Circuit High     P0225   Throttle/Pedal Position Sensor/Switch "C" Circuit Intermittent     P0226   Throttle/Pedal Position Sensor/Switch "C" Circuit Range/Performance     P0227   Throttle/Pedal Position Sensor/Switch "C" Circuit Range/Performance     P0228   Throttle/Pedal Position Sensor/Switch "C" Circuit Low     P0229   Throttle/Pedal Position Sensor/Switch "C" Circuit High     P0229   Throttle/Pedal Position Sensor/Switch "C" Circuit Intermittent     P0220   Throttle/Pedal Position Sensor/Switch "C" Circuit Intermittent     P0221   Charge Air Cooler Bypass Control "A" Circuit Low     P0222   Charge Air Cooler Bypass Control "A" Circuit Low     P0222   Charge Air Cooler Bypass Control "B" Circuit High     P0220   Charge Air Cooler Bypass Control "B" Circuit High     P0221   Charge Air Cooler Bypass Control "B" Circuit How     P0222   Charge Air Cooler Bypass Control "B" Circuit High     P0230   Fuel Pump Pimary Circuit     P0231   Fuel Pump Secondary Circuit High     P0232   Fuel Pump Secondary Circuit High     P0233   Fuel Pump Secondary Circuit Intermittent     P0234   Turbocharger/Supercharger Boost Sensor "A" Circuit Range/Performance     P0235   Turbocharger/Supercharger Boost Sensor "A" Circuit Low     P0236   Turbocharger/Supercharger Boost Sensor "A" Circuit Low     P0237   Turbocharger/Supercharger Boost Sensor "A" Circuit High     P0238   Turbocharger/Supercharger Boost Sensor "A" Circuit Low     P0239   Turbocharger/Supercharger Boost Sensor "B" Circuit Low     P0230   Charge Air Cooler Coolant Pump Control Circuit High     P0231   Manifold Absolute Pressure - Turbocharger/Supercharger Boost Sensor "A" Correl		
P0220 Throttle/Pedal Position Sensor/Switch "B" Circuit P0221 Throttle/Pedal Position Sensor/Switch "B" Circuit Low P0222 Throttle/Pedal Position Sensor/Switch "B" Circuit Low P0223 Throttle/Pedal Position Sensor/Switch "B" Circuit High P0224 Throttle/Pedal Position Sensor/Switch "B" Circuit Intermittent P0225 Throttle/Pedal Position Sensor/Switch "C" Circuit P0226 Throttle/Pedal Position Sensor/Switch "C" Circuit Range/Performance P0227 Throttle/Pedal Position Sensor/Switch "C" Circuit Low P0228 Throttle/Pedal Position Sensor/Switch "C" Circuit Low P0229 Throttle/Pedal Position Sensor/Switch "C" Circuit High P0229 Throttle/Pedal Position Sensor/Switch "C" Circuit Intermittent P0220 Charge Air Cooler Bypass Control "A" Circuit Low P0220 Charge Air Cooler Bypass Control "A" Circuit Low P0220 Charge Air Cooler Bypass Control "A" Circuit High P0220 Charge Air Cooler Bypass Control "B" Circuit High P0220 Charge Air Cooler Bypass Control "B" Circuit High P0221 Charge Air Cooler Bypass Control "B" Circuit High P0230 Fuel Pump Primary Circuit P0231 Fuel Pump Secondary Circuit Low P0232 Fuel Pump Secondary Circuit Low P0233 Fuel Pump Secondary Circuit High P0233 Fuel Pump Secondary Circuit High P0234 Turbocharger/Supercharger Boost Sensor "A" Circuit Range/Performance P0235 Turbocharger/Supercharger Boost Sensor "A" Circuit Range/Performance P0236 Turbocharger/Supercharger Boost Sensor "A" Circuit Range/Performance P0237 Turbocharger/Supercharger Boost Sensor "A" Circuit High P0238 Turbocharger/Supercharger Boost Sensor "A" Circuit High P0239 Turbocharger/Supercharger Boost Sensor "A" Circuit High P0230 Charge Air Cooler Coolant Pump Control Circuit High P0231 Manifold Absolute Pressure - Turbocharger/Supercharger Boost Sensor "A" Circuit High P0232 Charge Air Cooler Coolant Pump Control Circuit High P0233 Charge Air Cooler Coolant Pump Control Circuit High P0236 Manifold Absolute Pressure - Turbocharger/Supercharger Boost Sensor "A" Correlation P0237 Fuel Pump Secondary Circuit/Open	P021E	Cylinder 11 Injection Timing
P0221 Throttle/Pedal Position Sensor/Switch "B" Circuit Range/Performance P0222 Throttle/Pedal Position Sensor/Switch "B" Circuit Low P0223 Throttle/Pedal Position Sensor/Switch "B" Circuit High P0224 Throttle/Pedal Position Sensor/Switch "B" Circuit Intermittent P0225 Throttle/Pedal Position Sensor/Switch "C" Circuit P0226 Throttle/Pedal Position Sensor/Switch "C" Circuit Range/Performance P0227 Throttle/Pedal Position Sensor/Switch "C" Circuit Low P0228 Throttle/Pedal Position Sensor/Switch "C" Circuit High P0229 Throttle/Pedal Position Sensor/Switch "C" Circuit High P0229 Throttle/Pedal Position Sensor/Switch "C" Circuit High P0220 Charge Air Cooler Bypass Control "A" Circuit Low P0221 Charge Air Cooler Bypass Control "A" Circuit Low P0222 Charge Air Cooler Bypass Control "A" Circuit Low P0220 Charge Air Cooler Bypass Control "B" Circuit Low P0221 Charge Air Cooler Bypass Control "B" Circuit Low P0222 Charge Air Cooler Bypass Control "B" Circuit Low P0225 Charge Air Cooler Bypass Control "B" Circuit High P0230 Fuel Pump Primary Circuit P0231 Fuel Pump Primary Circuit P0232 Fuel Pump Secondary Circuit Low P0232 Fuel Pump Secondary Circuit Low P0233 Fuel Pump Secondary Circuit High P0234 Turbocharger/Supercharger Boost Sensor "A" Circuit Range/Performance P0235 Turbocharger/Supercharger Boost Sensor "A" Circuit Low P0236 Turbocharger/Supercharger Boost Sensor "A" Circuit Low P0238 Turbocharger/Supercharger Boost Sensor "A" Circuit High P0230 Charge Air Cooler Coolant Pump Control Circuit Low P0231 Charge Air Cooler Coolant Pump Control Circuit Low P0232 Charge Air Cooler Coolant Pump Control Circuit Low P0233 Turbocharger/Supercharger Boost Sensor "A" Circuit High P0234 Charge Air Cooler Coolant Pump Control Circuit High P0235 Charge Air Cooler Coolant Pump Control Circuit High P0236 Charge Air Cooler Coolant Pump Control Circuit High P0237 P0238 Charge Air Cooler Coolant Pump Control Circuit High P0238 Charge Air Cooler Coolant Pump Control Circuit High P0239 Manifold Absolute Pressure - Turbocharger/Supercha	P021F	Cylinder 12 Injection Timing
P0222 Throttle/Pedal Position Sensor/Switch "B" Circuit Low P0223 Throttle/Pedal Position Sensor/Switch "B" Circuit High P0224 Throttle/Pedal Position Sensor/Switch "B" Circuit Intermittent P0225 Throttle/Pedal Position Sensor/Switch "C" Circuit P0226 Throttle/Pedal Position Sensor/Switch "C" Circuit Range/Performance P0227 Throttle/Pedal Position Sensor/Switch "C" Circuit Low P0228 Throttle/Pedal Position Sensor/Switch "C" Circuit High P0229 Throttle/Pedal Position Sensor/Switch "C" Circuit High P0229 Throttle/Pedal Position Sensor/Switch "C" Circuit Intermittent P022A Charge Air Cooler Bypass Control "A" Circuit Jopen P022B Charge Air Cooler Bypass Control "A" Circuit High P022D Charge Air Cooler Bypass Control "B" Circuit Jopen P022E Charge Air Cooler Bypass Control "B" Circuit Jopen P022E Charge Air Cooler Bypass Control "B" Circuit High P023D Charge Air Cooler Bypass Control "B" Circuit High P023D Fuel Pump Primary Circuit P0231 Fuel Pump Secondary Circuit Low P0232 Fuel Pump Secondary Circuit Low P0233 Fuel Pump Secondary Circuit Intermittent P0234 Turbocharger/Supercharger "A" Overboost Condition P0235 Turbocharger/Supercharger Boost Sensor "A" Circuit Range/Performance P0236 Turbocharger/Supercharger Boost Sensor "A" Circuit High P0230 Turbocharger/Supercharger Boost Sensor "A" Circuit High P0231 Turbocharger/Supercharger Boost Sensor "A" Circuit High P0232 Turbocharger/Supercharger Boost Sensor "A" Circuit High P0233 Turbocharger/Supercharger Boost Sensor "A" Circuit High P0236 Turbocharger/Supercharger Boost Sensor "A" Circuit High P0237 Turbocharger/Supercharger Boost Sensor "A" Circuit High P0238 Turbocharger/Supercharger Boost Sensor "B" Circuit High P0239 Turbocharger/Supercharger Boost Sensor "B" Circuit High P0230 Charge Air Cooler Coolant Pump Control Circuit Low P0231 Manifold Absolute Pressure - Turbocharger/Supercharger Boost Sensor "A" Correlation P0235 Fuel Pump Secondary Circuit/Open	P0220	Throttle/Pedal Position Sensor/Switch "B" Circuit
P0223 Throttle/Pedal Position Sensor/Switch "B" Circuit High P0224 Throttle/Pedal Position Sensor/Switch "B" Circuit Intermittent P0225 Throttle/Pedal Position Sensor/Switch "C" Circuit P0226 Throttle/Pedal Position Sensor/Switch "C" Circuit Range/Performance P0227 Throttle/Pedal Position Sensor/Switch "C" Circuit Low P0228 Throttle/Pedal Position Sensor/Switch "C" Circuit High P0229 Throttle/Pedal Position Sensor/Switch "C" Circuit Intermittent P022A Charge Air Cooler Bypass Control "A" Circuit /Open P022B Charge Air Cooler Bypass Control "A" Circuit /Open P022C Charge Air Cooler Bypass Control "A" Circuit /Open P022D Charge Air Cooler Bypass Control "B" Circuit /Open P022E Charge Air Cooler Bypass Control "B" Circuit Low P022C Charge Air Cooler Bypass Control "B" Circuit High P023D Charge Air Cooler Bypass Control "B" Circuit High P023D Fuel Pump Primary Circuit P0231 Fuel Pump Secondary Circuit Low P0232 Fuel Pump Secondary Circuit High P0233 Fuel Pump Secondary Circuit High P0234 Turbocharger/Supercharger "A" Overboost Condition P0235 Turbocharger/Supercharger Boost Sensor "A" Circuit Range/Performance P0237 Turbocharger/Supercharger Boost Sensor "A" Circuit Low P0238 Turbocharger/Supercharger Boost Sensor "A" Circuit High P0239 Turbocharger/Supercharger Boost Sensor "A" Circuit High P0230 Charge Air Cooler Coolant Pump Control Circuit/Open P0231 Charge Air Cooler Coolant Pump Control Circuit High P0232 Charge Air Cooler Coolant Pump Control Circuit High P0233 Charge Air Cooler Coolant Pump Control Circuit High P0234 Manifold Absolute Pressure - Turbocharger/Supercharger Boost Sensor "A" Correlation P0235 Fuel Pump Secondary Circuit/Open P0236 Charge Air Cooler Coolant Pump Control Circuit High P0237 Fuel Pump Secondary Circuit Pump Control Circuit High P0238 Manifold Absolute Pressure - Turbocharger/Supercharger Boost Sensor "A" Correlation P0237 Fuel Pump Secondary Circuit/Open	P0221	Throttle/Pedal Position Sensor/Switch "B" CircuitRange/Performance
P0224 Throttle/Pedal Position Sensor/Switch "B" Circuit Intermittent P0225 Throttle/Pedal Position Sensor/Switch "C" Circuit P0226 Throttle/Pedal Position Sensor/Switch "C" Circuit Range/Performance P0227 Throttle/Pedal Position Sensor/Switch "C" Circuit Low P0228 Throttle/Pedal Position Sensor/Switch "C" Circuit High P0229 Throttle/Pedal Position Sensor/Switch "C" Circuit Intermittent P022A Charge Air Cooler Bypass Control "A" Circuit /Open P022B Charge Air Cooler Bypass Control "A" Circuit Low P022C Charge Air Cooler Bypass Control "A" Circuit High P022D Charge Air Cooler Bypass Control "B" Circuit /Open P022E Charge Air Cooler Bypass Control "B" Circuit Low P022F Charge Air Cooler Bypass Control "B" Circuit Low P022F Charge Air Cooler Bypass Control "B" Circuit High P0230 Fuel Pump Primary Circuit P0231 Fuel Pump Secondary Circuit Low P0232 Fuel Pump Secondary Circuit Low P0232 Fuel Pump Secondary Circuit Intermittent P0233 Fuel Pump Secondary Circuit Intermittent P0234 Turbocharger/Supercharger Boost Sensor "A" Circuit Range/Performance P0235 Turbocharger/Supercharger Boost Sensor "A" Circuit Low P0236 Turbocharger/Supercharger Boost Sensor "A" Circuit Low P0237 Turbocharger/Supercharger Boost Sensor "A" Circuit High P0239 Turbocharger/Supercharger Boost Sensor "A" Circuit High P0239 Turbocharger/Supercharger Boost Sensor "B" Circuit High P0230 Charge Air Cooler Coolant Pump Control Circuit High P0231 Charge Air Cooler Coolant Pump Control Circuit High P0232 Charge Air Cooler Coolant Pump Control Circuit High P0233 Manifold Absolute Pressure - Turbocharger/Supercharger Boost Sensor "A" Correlation P0235 Fuel Pump Secondary Circuit/Open P0236 Fuel Pump Secondary Circuit Pressure - Turbocharger/Supercharger Boost Sensor "B" Correlation P0237 Fuel Pump Secondary Circuit/Open	P0222	Throttle/Pedal Position Sensor/Switch "B" Circuit Low
P0225 Throttle/Pedal Position Sensor/Switch "C" Circuit P0226 Throttle/Pedal Position Sensor/Switch "C" Circuit Range/Performance P0227 Throttle/Pedal Position Sensor/Switch "C" Circuit Low P0228 Throttle/Pedal Position Sensor/Switch "C" Circuit High P0229 Throttle/Pedal Position Sensor/Switch "C" Circuit High P0220 Charge Air Cooler Bypass Control "A" Circuit Jopen P0221 Charge Air Cooler Bypass Control "A" Circuit Low P0222 Charge Air Cooler Bypass Control "A" Circuit High P0220 Charge Air Cooler Bypass Control "B" Circuit Jopen P0221 Charge Air Cooler Bypass Control "B" Circuit Jopen P0222 Charge Air Cooler Bypass Control "B" Circuit High P0230 Charge Air Cooler Bypass Control "B" Circuit Low P0221 Charge Air Cooler Bypass Control "B" Circuit High P0231 Fuel Pump Primary Circuit P0231 Fuel Pump Secondary Circuit Low P0232 Fuel Pump Secondary Circuit High P0233 Fuel Pump Secondary Circuit Intermittent P0234 Turbocharger/Supercharger "A" Overboost Condition P0235 Turbocharger/Supercharger Boost Sensor "A" Circuit Range/Performance P0236 Turbocharger/Supercharger Boost Sensor "A" Circuit Low P0237 Turbocharger/Supercharger Boost Sensor "A" Circuit High P0239 Turbocharger/Supercharger Boost Sensor "B" Circuit High P0230 Charge Air Cooler Coolant Pump Control Circuit Low P0231 Charge Air Cooler Coolant Pump Control Circuit Low P0232 Charge Air Cooler Coolant Pump Control Circuit Low P0233 Charge Air Cooler Coolant Pump Control Circuit High P0234 Manifold Absolute Pressure - Turbocharger/Supercharger Boost Sensor "A" Correlation P0235 Fuel Pump Secondary Circuit/Open P0236 Manifold Absolute Pressure - Turbocharger/Supercharger Boost Sensor "B" Correlation P0237 Fuel Pump Secondary Circuit/Open	P0223	Throttle/Pedal Position Sensor/Switch "B" Circuit High
P0226 Throttle/Pedal Position Sensor/Switch "C" Circuit Range/Performance P0227 Throttle/Pedal Position Sensor/Switch "C" Circuit Low P0228 Throttle/Pedal Position Sensor/Switch "C" Circuit High P0229 Throttle/Pedal Position Sensor/Switch "C" Circuit Intermittent P022A Charge Air Cooler Bypass Control "A" Circuit Jopen P022B Charge Air Cooler Bypass Control "A" Circuit Low P022C Charge Air Cooler Bypass Control "A" Circuit High P022D Charge Air Cooler Bypass Control "B" Circuit Jopen P022E Charge Air Cooler Bypass Control "B" Circuit Jopen P022E Charge Air Cooler Bypass Control "B" Circuit Low P022F Charge Air Cooler Bypass Control "B" Circuit High P0230 Fuel Pump Primary Circuit P0231 Fuel Pump Secondary Circuit Low P0232 Fuel Pump Secondary Circuit High P0233 Fuel Pump Secondary Circuit Intermittent P0234 Turbocharger/Supercharger "A" Overboost Condition P0235 Turbocharger/Supercharger Boost Sensor "A" Circuit Range/Performance P0237 Turbocharger/Supercharger Boost Sensor "A" Circuit Low P0238 Turbocharger/Supercharger Boost Sensor "A" Circuit Low P0238 Turbocharger/Supercharger Boost Sensor "A" Circuit Low P0238 Turbocharger/Supercharger Boost Sensor "B" Circuit P023A Charge Air Cooler Coolant Pump Control Circuit/Open P023B Charge Air Cooler Coolant Pump Control Circuit Low P023C Charge Air Cooler Coolant Pump Control Circuit High Manifold Absolute Pressure - Turbocharger/Supercharger Boost Sensor "A" Correlation P023F Fuel Pump Secondary Circuit/Open	P0224	Throttle/Pedal Position Sensor/Switch "B" Circuit Intermittent
P0227 Throttle/Pedal Position Sensor/Switch "C" Circuit Low P0228 Throttle/Pedal Position Sensor/Switch "C" Circuit High P0229 Throttle/Pedal Position Sensor/Switch "C" Circuit Intermittent P022A Charge Air Cooler Bypass Control "A" Circuit Jopen P022B Charge Air Cooler Bypass Control "A" Circuit Low P022C Charge Air Cooler Bypass Control "A" Circuit High P022D Charge Air Cooler Bypass Control "B" Circuit Jopen P022E Charge Air Cooler Bypass Control "B" Circuit Jopen P022E Charge Air Cooler Bypass Control "B" Circuit Low P022F Charge Air Cooler Bypass Control "B" Circuit High P0230 Fuel Pump Primary Circuit P0231 Fuel Pump Secondary Circuit Low P0232 Fuel Pump Secondary Circuit High P0233 Fuel Pump Secondary Circuit Intermittent P0234 Turbocharger/Supercharger "A" Overboost Condition P0235 Turbocharger/Supercharger Boost Sensor "A" Circuit Range/Performance P0237 Turbocharger/Supercharger Boost Sensor "A" Circuit Low P0238 Turbocharger/Supercharger Boost Sensor "A" Circuit Low P0238 Turbocharger/Supercharger Boost Sensor "A" Circuit High P0239 Turbocharger/Supercharger Boost Sensor "B" Circuit High P0230 Charge Air Cooler Coolant Pump Control Circuit/Open P0231 Charge Air Cooler Coolant Pump Control Circuit Low P0232 Charge Air Cooler Coolant Pump Control Circuit High P0233 Manifold Absolute Pressure - Turbocharger/Supercharger Boost Sensor "A" Correlation P0235 Fuel Pump Secondary Circuit/Open P0236 Manifold Absolute Pressure - Turbocharger/Supercharger Boost Sensor "A" Correlation P0237 Fuel Pump Secondary Circuit/Open	P0225	Throttle/Pedal Position Sensor/Switch "C" Circuit
P0228 Throttle/Pedal Position Sensor/Switch "C" Circuit High P0229 Throttle/Pedal Position Sensor/Switch "C" Circuit Intermittent P022A Charge Air Cooler Bypass Control "A" Circuit /Open P022B Charge Air Cooler Bypass Control "A" Circuit Low P022C Charge Air Cooler Bypass Control "A" Circuit High P022D Charge Air Cooler Bypass Control "B" Circuit High P022D Charge Air Cooler Bypass Control "B" Circuit Low P022E Charge Air Cooler Bypass Control "B" Circuit Low P022F Charge Air Cooler Bypass Control "B" Circuit High P0230 Fuel Pump Primary Circuit P0231 Fuel Pump Secondary Circuit Low P0232 Fuel Pump Secondary Circuit High P0233 Fuel Pump Secondary Circuit Intermittent P0234 Turbocharger/Supercharger "A" Overboost Condition P0235 Turbocharger/Supercharger Boost Sensor "A" Circuit Range/Performance P0236 Turbocharger/Supercharger Boost Sensor "A" Circuit Low P0237 Turbocharger/Supercharger Boost Sensor "A" Circuit High P0238 Turbocharger/Supercharger Boost Sensor "A" Circuit High P0239 Turbocharger/Supercharger Boost Sensor "A" Circuit High P0230 Charge Air Cooler Coolant Pump Control Circuit Low P0231 Charge Air Cooler Coolant Pump Control Circuit Low P0232 Charge Air Cooler Coolant Pump Control Circuit High P0233 Manifold Absolute Pressure - Turbocharger/Supercharger Boost Sensor "A" Correlation P0235 Fuel Pump Secondary Circuit/Open	P0226	Throttle/Pedal Position Sensor/Switch "C" Circuit Range/Performance
P0229 Throttle/Pedal Position Sensor/Switch "C" Circuit Intermittent P022A Charge Air Cooler Bypass Control "A" Circuit /Open P022B Charge Air Cooler Bypass Control "A" Circuit Low P022C Charge Air Cooler Bypass Control "A" Circuit High P022D Charge Air Cooler Bypass Control "B" Circuit High P022D Charge Air Cooler Bypass Control "B" Circuit Low P022E Charge Air Cooler Bypass Control "B" Circuit Low P022F Charge Air Cooler Bypass Control "B" Circuit High P0230 Fuel Pump Primary Circuit P0231 Fuel Pump Secondary Circuit Low P0232 Fuel Pump Secondary Circuit High P0233 Fuel Pump Secondary Circuit Intermittent P0234 Turbocharger/Supercharger "A" Overboost Condition P0235 Turbocharger/Supercharger Boost Sensor "A" Circuit Range/Performance P0236 Turbocharger/Supercharger Boost Sensor "A" Circuit Low P0237 Turbocharger/Supercharger Boost Sensor "A" Circuit High P0238 Turbocharger/Supercharger Boost Sensor "A" Circuit High P0239 Turbocharger/Supercharger Boost Sensor "A" Circuit High P0239 Turbocharger/Supercharger Boost Sensor "B" Circuit P023A Charge Air Cooler Coolant Pump Control Circuit Low P023B Charge Air Cooler Coolant Pump Control Circuit Low P023C Charge Air Cooler Coolant Pump Control Circuit High Manifold Absolute Pressure - Turbocharger/Supercharger Boost Sensor "A" Correlation P023F Fuel Pump Secondary Circuit/Open	P0227	Throttle/Pedal Position Sensor/Switch "C" Circuit Low
P022A Charge Air Cooler Bypass Control "A" Circuit /Open P022B Charge Air Cooler Bypass Control "A" Circuit Low P022C Charge Air Cooler Bypass Control "A" Circuit High P022D Charge Air Cooler Bypass Control "B" Circuit /Open P022E Charge Air Cooler Bypass Control "B" Circuit Low P022F Charge Air Cooler Bypass Control "B" Circuit High P0230 Fuel Pump Primary Circuit P0231 Fuel Pump Secondary Circuit Low P0232 Fuel Pump Secondary Circuit High P0233 Fuel Pump Secondary Circuit Intermittent P0234 Turbocharger/Supercharger "A" Overboost Condition P0235 Turbocharger/Supercharger Boost Sensor "A" Circuit Range/Performance P0237 Turbocharger/Supercharger Boost Sensor "A" Circuit Low P0238 Turbocharger/Supercharger Boost Sensor "A" Circuit High P0230 Turbocharger/Supercharger Boost Sensor "A" Circuit High P0230 Turbocharger/Supercharger Boost Sensor "A" Circuit High P0230 Turbocharger/Supercharger Boost Sensor "B" Circuit P0231 Charge Air Cooler Coolant Pump Control Circuit/Open P0232 Charge Air Cooler Coolant Pump Control Circuit Low P0233 Manifold Absolute Pressure - Turbocharger/Supercharger Boost Sensor "A" Correlation P0235 Fuel Pump Secondary Circuit/Open	P0228	Throttle/Pedal Position Sensor/Switch "C" Circuit High
P022B Charge Air Cooler Bypass Control "A" Circuit Low P022C Charge Air Cooler Bypass Control "A" Circuit High P022D Charge Air Cooler Bypass Control "B" Circuit /Open P022E Charge Air Cooler Bypass Control "B" Circuit Low P022F Charge Air Cooler Bypass Control "B" Circuit Low P0230 Fuel Pump Primary Circuit P0231 Fuel Pump Secondary Circuit Low P0232 Fuel Pump Secondary Circuit High P0233 Fuel Pump Secondary Circuit Intermittent P0234 Turbocharger/Supercharger "A" Overboost Condition P0235 Turbocharger/Supercharger Boost Sensor "A" Circuit P0236 Turbocharger/Supercharger Boost Sensor "A" Circuit Range/Performance P0237 Turbocharger/Supercharger Boost Sensor "A" Circuit Low P0238 Turbocharger/Supercharger Boost Sensor "A" Circuit High P0239 Turbocharger/Supercharger Boost Sensor "B" Circuit P023A Charge Air Cooler Coolant Pump Control Circuit/Open P023B Charge Air Cooler Coolant Pump Control Circuit Low P023C Charge Air Cooler Coolant Pump Control Circuit High P023D Manifold Absolute Pressure - Turbocharger/Supercharger Boost Sensor "A" Correlation P023F Fuel Pump Secondary Circuit/Open	P0229	Throttle/Pedal Position Sensor/Switch "C" Circuit Intermittent
P022C Charge Air Cooler Bypass Control "A" Circuit High P022D Charge Air Cooler Bypass Control "B" Circuit /Open P022E Charge Air Cooler Bypass Control "B" Circuit Low P022F Charge Air Cooler Bypass Control "B" Circuit Low P0230 Fuel Pump Primary Circuit P0231 Fuel Pump Primary Circuit Low P0232 Fuel Pump Secondary Circuit High P0233 Fuel Pump Secondary Circuit High P0234 Turbocharger/Supercharger "A" Overboost Condition P0235 Turbocharger/Supercharger Boost Sensor "A" Circuit Range/Performance P0236 Turbocharger/Supercharger Boost Sensor "A" Circuit Range/Performance P0237 Turbocharger/Supercharger Boost Sensor "A" Circuit Low P0238 Turbocharger/Supercharger Boost Sensor "A" Circuit High P0239 Turbocharger/Supercharger Boost Sensor "B" Circuit P023A Charge Air Cooler Coolant Pump Control Circuit/Open P023B Charge Air Cooler Coolant Pump Control Circuit Low P023C Charge Air Cooler Coolant Pump Control Circuit High Manifold Absolute Pressure - Turbocharger/Supercharger Boost Sensor "A" Correlation P023E Fuel Pump Secondary Circuit/Open F023F Fuel Pump Secondary Circuit/Open	P022A	Charge Air Cooler Bypass Control "A" Circuit /Open
P022D Charge Air Cooler Bypass Control "B" Circuit /Open P022E Charge Air Cooler Bypass Control "B" Circuit Low P022F Charge Air Cooler Bypass Control "B" Circuit High P0230 Fuel Pump Primary Circuit P0231 Fuel Pump Secondary Circuit Low P0232 Fuel Pump Secondary Circuit Low P0233 Fuel Pump Secondary Circuit Intermittent P0234 Turbocharger/Supercharger "A" Overboost Condition P0235 Turbocharger/Supercharger Boost Sensor "A" Circuit Range/Performance P0236 Turbocharger/Supercharger Boost Sensor "A" Circuit Range/Performance P0237 Turbocharger/Supercharger Boost Sensor "A" Circuit Low P0238 Turbocharger/Supercharger Boost Sensor "A" Circuit High P0239 Turbocharger/Supercharger Boost Sensor "B" Circuit P023A Charge Air Cooler Coolant Pump Control Circuit/Open P023B Charge Air Cooler Coolant Pump Control Circuit Low P023C Charge Air Cooler Coolant Pump Control Circuit High Manifold Absolute Pressure - Turbocharger/Supercharger Boost Sensor "A" Correlation  P023E Fuel Pump Secondary Circuit/Open F023F Fuel Pump Secondary Circuit/Open	P022B	Charge Air Cooler Bypass Control "A" Circuit Low
P022E Charge Air Cooler Bypass Control "B" Circuit Low P022F Charge Air Cooler Bypass Control "B" Circuit High P0230 Fuel Pump Primary Circuit P0231 Fuel Pump Secondary Circuit Low P0232 Fuel Pump Secondary Circuit High P0233 Fuel Pump Secondary Circuit High P0234 Turbocharger/Supercharger "A" Overboost Condition P0235 Turbocharger/Supercharger Boost Sensor "A" Circuit P0236 Turbocharger/Supercharger Boost Sensor "A" Circuit Range/Performance P0237 Turbocharger/Supercharger Boost Sensor "A" Circuit Low P0238 Turbocharger/Supercharger Boost Sensor "A" Circuit High P0239 Turbocharger/Supercharger Boost Sensor "B" Circuit P023A Charge Air Cooler Coolant Pump Control Circuit/Open P023B Charge Air Cooler Coolant Pump Control Circuit Low P023C Charge Air Cooler Coolant Pump Control Circuit High P023D Manifold Absolute Pressure - Turbocharger/Supercharger Boost Sensor "A" Correlation P023E Fuel Pump Secondary Circuit/Open	P022C	Charge Air Cooler Bypass Control "A" Circuit High
P022F Charge Air Cooler Bypass Control "B" Circuit High P0230 Fuel Pump Primary Circuit P0231 Fuel Pump Secondary Circuit Low P0232 Fuel Pump Secondary Circuit High P0233 Fuel Pump Secondary Circuit High P0234 Turbocharger/Supercharger "A" Overboost Condition P0235 Turbocharger/Supercharger Boost Sensor "A" Circuit P0236 Turbocharger/Supercharger Boost Sensor "A" Circuit Range/Performance P0237 Turbocharger/Supercharger Boost Sensor "A" Circuit Low P0238 Turbocharger/Supercharger Boost Sensor "A" Circuit High P0239 Turbocharger/Supercharger Boost Sensor "B" Circuit P023A Charge Air Cooler Coolant Pump Control Circuit/Open P023B Charge Air Cooler Coolant Pump Control Circuit Low P023C Charge Air Cooler Coolant Pump Control Circuit High P023D Manifold Absolute Pressure - Turbocharger/Supercharger Boost Sensor "A" Correlation P023E Fuel Pump Secondary Circuit/Open	P022D	Charge Air Cooler Bypass Control "B" Circuit /Open
P0230 Fuel Pump Primary Circuit P0231 Fuel Pump Secondary Circuit Low P0232 Fuel Pump Secondary Circuit High P0233 Fuel Pump Secondary Circuit Intermittent P0234 Turbocharger/Supercharger "A" Overboost Condition P0235 Turbocharger/Supercharger Boost Sensor "A" Circuit P0236 Turbocharger/Supercharger Boost Sensor "A" Circuit Range/Performance P0237 Turbocharger/Supercharger Boost Sensor "A" Circuit Low P0238 Turbocharger/Supercharger Boost Sensor "A" Circuit High P0239 Turbocharger/Supercharger Boost Sensor "B" Circuit P023A Charge Air Cooler Coolant Pump Control Circuit/Open P023B Charge Air Cooler Coolant Pump Control Circuit Low P023C Charge Air Cooler Coolant Pump Control Circuit High P023D Manifold Absolute Pressure - Turbocharger/Supercharger Boost Sensor "A" Correlation P023F Fuel Pump Secondary Circuit/Open	P022E	Charge Air Cooler Bypass Control "B" Circuit Low
P0231 Fuel Pump Secondary Circuit Low P0232 Fuel Pump Secondary Circuit High P0233 Fuel Pump Secondary Circuit Intermittent P0234 Turbocharger/Supercharger "A" Overboost Condition P0235 Turbocharger/Supercharger Boost Sensor "A" Circuit P0236 Turbocharger/Supercharger Boost Sensor "A" Circuit Range/Performance P0237 Turbocharger/Supercharger Boost Sensor "A" Circuit Low P0238 Turbocharger/Supercharger Boost Sensor "A" Circuit High P0239 Turbocharger/Supercharger Boost Sensor "B" Circuit P023A Charge Air Cooler Coolant Pump Control Circuit/Open P023B Charge Air Cooler Coolant Pump Control Circuit Low P023C Charge Air Cooler Coolant Pump Control Circuit High P023D Manifold Absolute Pressure - Turbocharger/Supercharger Boost Sensor "A" Correlation P023F Fuel Pump Secondary Circuit/Open	P022F	Charge Air Cooler Bypass Control "B" Circuit High
P0232 Fuel Pump Secondary Circuit High P0233 Fuel Pump Secondary Circuit Intermittent P0234 Turbocharger/Supercharger "A" Overboost Condition P0235 Turbocharger/Supercharger Boost Sensor "A" Circuit P0236 Turbocharger/Supercharger Boost Sensor "A" Circuit Range/Performance P0237 Turbocharger/Supercharger Boost Sensor "A" Circuit Low P0238 Turbocharger/Supercharger Boost Sensor "A" Circuit High P0239 Turbocharger/Supercharger Boost Sensor "B" Circuit P023A Charge Air Cooler Coolant Pump Control Circuit/Open P023B Charge Air Cooler Coolant Pump Control Circuit Low P023C Charge Air Cooler Coolant Pump Control Circuit High P023D Manifold Absolute Pressure - Turbocharger/Supercharger Boost Sensor "A" Correlation P023F Fuel Pump Secondary Circuit/Open	P0230	Fuel Pump Primary Circuit
P0233 Fuel Pump Secondary Circuit Intermittent P0234 Turbocharger/Supercharger "A" Overboost Condition P0235 Turbocharger/Supercharger Boost Sensor "A" Circuit P0236 Turbocharger/Supercharger Boost Sensor "A" Circuit Range/Performance P0237 Turbocharger/Supercharger Boost Sensor "A" Circuit Low P0238 Turbocharger/Supercharger Boost Sensor "A" Circuit High P0239 Turbocharger/Supercharger Boost Sensor "B" Circuit P023A Charge Air Cooler Coolant Pump Control Circuit/Open P023B Charge Air Cooler Coolant Pump Control Circuit Low P023C Charge Air Cooler Coolant Pump Control Circuit High P023D Manifold Absolute Pressure - Turbocharger/Supercharger Boost Sensor "A" Correlation P023F Fuel Pump Secondary Circuit/Open	P0231	Fuel Pump Secondary Circuit Low
P0234 Turbocharger/Supercharger "A" Overboost Condition P0235 Turbocharger/Supercharger Boost Sensor "A" Circuit P0236 Turbocharger/Supercharger Boost Sensor "A" Circuit Range/Performance P0237 Turbocharger/Supercharger Boost Sensor "A" Circuit Low P0238 Turbocharger/Supercharger Boost Sensor "A" Circuit High P0239 Turbocharger/Supercharger Boost Sensor "B" Circuit P023A Charge Air Cooler Coolant Pump Control Circuit/Open P023B Charge Air Cooler Coolant Pump Control Circuit Low P023C Charge Air Cooler Coolant Pump Control Circuit High P023D Manifold Absolute Pressure - Turbocharger/Supercharger Boost Sensor "A" Correlation P023F Fuel Pump Secondary Circuit/Open	P0232	Fuel Pump Secondary Circuit High
P0235 Turbocharger/Supercharger Boost Sensor "A" Circuit P0236 Turbocharger/Supercharger Boost Sensor "A" Circuit Range/Performance P0237 Turbocharger/Supercharger Boost Sensor "A" Circuit Low P0238 Turbocharger/Supercharger Boost Sensor "A" Circuit High P0239 Turbocharger/Supercharger Boost Sensor "B" Circuit P023A Charge Air Cooler Coolant Pump Control Circuit/Open P023B Charge Air Cooler Coolant Pump Control Circuit Low P023C Charge Air Cooler Coolant Pump Control Circuit High P023D Manifold Absolute Pressure - Turbocharger/Supercharger Boost Sensor "A" Correlation P023E Fuel Pump Secondary Circuit/Open	P0233	Fuel Pump Secondary Circuit Intermittent
P0236 Turbocharger/Supercharger Boost Sensor "A" Circuit Range/Performance P0237 Turbocharger/Supercharger Boost Sensor "A" Circuit Low P0238 Turbocharger/Supercharger Boost Sensor "A" Circuit High P0239 Turbocharger/Supercharger Boost Sensor "B" Circuit P023A Charge Air Cooler Coolant Pump Control Circuit/Open P023B Charge Air Cooler Coolant Pump Control Circuit Low P023C Charge Air Cooler Coolant Pump Control Circuit High P023D Manifold Absolute Pressure - Turbocharger/Supercharger Boost Sensor "A" Correlation P023E Manifold Absolute Pressure - Turbocharger/Supercharger Boost Sensor "B" Correlation P023F Fuel Pump Secondary Circuit/Open	P0234	Turbocharger/Supercharger "A" Overboost Condition
P0237 Turbocharger/Supercharger Boost Sensor "A" Circuit Low P0238 Turbocharger/Supercharger Boost Sensor "A" Circuit High P0239 Turbocharger/Supercharger Boost Sensor "B" Circuit P023A Charge Air Cooler Coolant Pump Control Circuit/Open P023B Charge Air Cooler Coolant Pump Control Circuit Low P023C Charge Air Cooler Coolant Pump Control Circuit High P023D Manifold Absolute Pressure - Turbocharger/Supercharger Boost Sensor "A" Correlation P023E Manifold Absolute Pressure - Turbocharger/Supercharger Boost Sensor "B" Correlation P023F Fuel Pump Secondary Circuit/Open	P0235	Turbocharger/Supercharger Boost Sensor "A" Circuit
P0238 Turbocharger/Supercharger Boost Sensor "A" Circuit High P0239 Turbocharger/Supercharger Boost Sensor "B" Circuit P023A Charge Air Cooler Coolant Pump Control Circuit/Open P023B Charge Air Cooler Coolant Pump Control Circuit Low P023C Charge Air Cooler Coolant Pump Control Circuit High  P023D Manifold Absolute Pressure - Turbocharger/Supercharger Boost Sensor "A" Correlation P023E Manifold Absolute Pressure - Turbocharger/Supercharger Boost Sensor "B" Correlation P023F Fuel Pump Secondary Circuit/Open	P0236	Turbocharger/Supercharger Boost Sensor "A" Circuit Range/Performance
P0239 Turbocharger/Supercharger Boost Sensor "B" Circuit  P023A Charge Air Cooler Coolant Pump Control Circuit/Open  P023B Charge Air Cooler Coolant Pump Control Circuit Low  P023C Charge Air Cooler Coolant Pump Control Circuit High  P023D Manifold Absolute Pressure - Turbocharger/Supercharger Boost Sensor "A" Correlation  P023E Manifold Absolute Pressure - Turbocharger/Supercharger Boost Sensor "B" Correlation  P023F Fuel Pump Secondary Circuit/Open	P0237	Turbocharger/Supercharger Boost Sensor "A" Circuit Low
P023A Charge Air Cooler Coolant Pump Control Circuit/Open P023B Charge Air Cooler Coolant Pump Control Circuit Low P023C Charge Air Cooler Coolant Pump Control Circuit High  P023D Manifold Absolute Pressure - Turbocharger/Supercharger Boost Sensor "A" Correlation P023E Manifold Absolute Pressure - Turbocharger/Supercharger Boost Sensor "B" Correlation P023F Fuel Pump Secondary Circuit/Open	P0238	Turbocharger/Supercharger Boost Sensor "A" Circuit High
P023B Charge Air Cooler Coolant Pump Control Circuit Low  P023C Charge Air Cooler Coolant Pump Control Circuit High  P023D Manifold Absolute Pressure - Turbocharger/Supercharger Boost Sensor "A" Correlation  P023E Manifold Absolute Pressure - Turbocharger/Supercharger Boost Sensor "B" Correlation  P023F Fuel Pump Secondary Circuit/Open	P0239	Turbocharger/Supercharger Boost Sensor "B" Circuit
P023C Charge Air Cooler Coolant Pump Control Circuit High  P023D Manifold Absolute Pressure - Turbocharger/Supercharger Boost Sensor "A"  Correlation  P023E Manifold Absolute Pressure - Turbocharger/Supercharger Boost Sensor "B"  Correlation  P023F Fuel Pump Secondary Circuit/Open	P023A	Charge Air Cooler Coolant Pump Control Circuit/Open
P023D Manifold Absolute Pressure - Turbocharger/Supercharger Boost Sensor "A" Correlation  P023E Manifold Absolute Pressure - Turbocharger/Supercharger Boost Sensor "B" Correlation  P023F Fuel Pump Secondary Circuit/Open	P023B	Charge Air Cooler Coolant Pump Control Circuit Low
P023B Correlation  P023E Manifold Absolute Pressure - Turbocharger/Supercharger Boost Sensor "B" Correlation  P023F Fuel Pump Secondary Circuit/Open	P023C	Charge Air Cooler Coolant Pump Control Circuit High
P023E Correlation  Manifold Absolute Pressure - Turbocharger/Supercharger Boost Sensor "B"  Correlation  P023F Fuel Pump Secondary Circuit/Open	DOSD	Manifold Absolute Pressure - Turbocharger/Supercharger Boost Sensor "A"
P023E Correlation P023F Fuel Pump Secondary Circuit/Open	F023D	Correlation
Correlation P023F Fuel Pump Secondary Circuit/Open	DOSSE	Manifold Absolute Pressure - Turbocharger/Supercharger Boost Sensor "B"
	FUZSE	Correlation
	P023F	Fuel Pump Secondary Circuit/Open
P0240 Turbocharger/Supercharger Boost Sensor "B" Circuit Range/Performance	P0240	Turbocharger/Supercharger Boost Sensor "B" Circuit Range/Performance
P0241 Turbocharger/Supercharger Boost Sensor "B" Circuit Low	P0241	Turbocharger/Supercharger Boost Sensor "B" Circuit Low

P0242	Turbocharger/Supercharger Boost Sensor "B" Circuit High
P0243	Turbocharger/Supercharger Wastegate Solenoid "A"
P0244	Turbocharger/Supercharger Wastegate Solenoid "A" Range/Performance
P0245	Turbocharger/Supercharger Wastegate Solenoid "A" Low
P0246	Turbocharger/Supercharger Wastegate Solenoid "A" High
P0247	Turbocharger/Supercharger Wastegate Solenoid "B"
P0248	Turbocharger/Supercharger Wastegate Solenoid "B" Range/Performance
P0249	Turbocharger/Supercharger Wastegate Solenoid "B" Low
P024A	Charge Air Cooler Bypass Control "A" Range/Performance
P024B	Charge Air Cooler Bypass Control "A" Stuck
P024C	Charge Air Cooler Bypass Position Sensor "A" Circuit
P024D	Charge Air Cooler Bypass Position Sensor "A" Circuit Range/Performance
P024E	Charge Air Cooler Bypass Position Sensor "A" Circuit Low
P024F	Charge Air Cooler Bypass Position Sensor "A" Circuit High
P0250	Turbocharger/Supercharger Wastegate Solenoid "B" High
P0251	Injection Pump Fuel Metering Control "A" (Cam/Rotor/Injector)
P0252	Injection Pump Fuel Metering Control "A" Range/Performance
F0232	(Cam/Rotor/Injector)
P0253	Injection Pump Fuel Metering Control "A" Low (Cam/Rotor/Injector)
P0254	Injection Pump Fuel Metering Control "A" High (Cam/Rotor/Injector)
P0255	Injection Pump Fuel Metering Control "A" Intermittent (Cam/Rotor/Injector)
P0256	Injection Pump Fuel Metering Control "B" (Cam/Rotor/Injector)
P0257	Injection Pump Fuel Metering Control "B" Range/Performance (Cam/Rotor/Injector)
P0258	Injection Pump Fuel Metering Control "B" Low (Cam/Rotor/Injector)
P0259	Injection Pump Fuel Metering Control "B" High (Cam/Rotor/Injector)
P025A	Fuel Pump Module Control Circuit/Open
P025B	Fuel Pump Module Control Circuit Range/Performance
P025C	Fuel Pump Module Control Circuit Low
P025D	Fuel Pump Module Control Circuit High
P0260	Injection Pump Fuel Metering Control "B" Intermittent (Cam/Rotor/Injector)
P0261	Cylinder 1 Injector Circuit Low
P0262	Cylinder 1 Injector Circuit High
P0263	Cylinder 1 Contribution/Balance
P0264	Cylinder 2 Injector Circuit Low
P0265	Cylinder 2 Injector Circuit High
P0266	Cylinder 2 Contribution/Balance
P0267	Cylinder 3 Injector Circuit Low
	<del></del>

P0268 Cylinder 3 Injector Circuit High P0269 Cylinder 4 Injector Circuit Low P0271 Cylinder 4 Injector Circuit Low P0271 Cylinder 4 Injector Circuit High P0272 Cylinder 5 Injector Circuit Low P0273 Cylinder 5 Injector Circuit High P0274 Cylinder 5 Injector Circuit High P0275 Cylinder 5 Contribution/Balance P0276 Cylinder 6 Injector Circuit High P0277 Cylinder 6 Injector Circuit High P0277 Cylinder 6 Injector Circuit High P0278 Cylinder 6 Injector Circuit High P0278 Cylinder 7 Injector Circuit High P0279 Cylinder 7 Injector Circuit High P0280 Cylinder 7 Injector Circuit High P0281 Cylinder 7 Contribution/Balance P0282 Cylinder 8 Injector Circuit High P0283 Cylinder 8 Injector Circuit High P0284 Cylinder 8 Injector Circuit High P0285 Cylinder 8 Injector Circuit High P0286 Cylinder 9 Injector Circuit High P0287 Cylinder 9 Injector Circuit High P0288 Cylinder 9 Injector Circuit Low P0288 Cylinder 9 Contribution/Balance P0288 Cylinder 10 Injector Circuit Low P0289 Cylinder 10 Injector Circuit Low P0290 Cylinder 10 Injector Circuit Low P0291 Cylinder 11 Injector Circuit Low P0292 Cylinder 11 Injector Circuit Low P0291 Cylinder 11 Injector Circuit Low P0292 Cylinder 11 Injector Circuit Low P0293 Cylinder 11 Injector Circuit Low P0294 Cylinder 11 Injector Circuit Low P0295 Cylinder 12 Injector Circuit Low P0296 Cylinder 12 Injector Circuit Low P0297 Vehicle Overspeed Condition P0298 Engine Oil Over Temperature P0299 Cylinder 1 - Fuel Trim at Max Limit P0299 Cylinder 1 - Fuel Trim at Max Limit P0299 Cylinder 1 - Fuel Trim at Max Limit P0299 Cylinder 2 - Fuel Trim at Max Limit P0297 Cylinder 1 - Fuel Trim at Max Limit P0298 Cylinder 2 - Fuel Trim at Min Limit		
P0270 Cylinder 4 Injector Circuit Low P0271 Cylinder 4 Injector Circuit High P0272 Cylinder 4 Contribution/Balance P0273 Cylinder 5 Injector Circuit Low P0274 Cylinder 5 Injector Circuit Low P0274 Cylinder 5 Injector Circuit High P0275 Cylinder 6 Cylinder 5 Contribution/Balance P0276 Cylinder 6 Injector Circuit Low P0277 Cylinder 6 Injector Circuit High P0278 Cylinder 6 Injector Circuit High P0278 Cylinder 7 Injector Circuit Low P0279 Cylinder 7 Injector Circuit Low P0280 Cylinder 7 Injector Circuit High P0281 Cylinder 7 Contribution/Balance P0282 Cylinder 8 Injector Circuit High P0283 Cylinder 8 Injector Circuit High P0284 Cylinder 8 Injector Circuit Low P0285 Cylinder 8 Injector Circuit Low P0286 Cylinder 9 Injector Circuit High P0287 Cylinder 9 Injector Circuit High P0288 Cylinder 9 Injector Circuit High P0289 Cylinder 10 Injector Circuit Low P0289 Cylinder 10 Injector Circuit Low P0289 Cylinder 10 Injector Circuit High P0290 Cylinder 11 Injector Circuit High P0290 Cylinder 11 Injector Circuit Low P0291 Cylinder 11 Injector Circuit Low P0292 Cylinder 11 Injector Circuit High P0293 Cylinder 11 Injector Circuit High P0294 Cylinder 11 Injector Circuit High P0295 Cylinder 12 Injector Circuit High P0296 Cylinder 12 Injector Circuit High P0297 Cylinder 12 Injector Circuit High P0298 Engine Oil Over Temperature P0299 Turbocharger/Supercharger "A" Underboost Condition P0298 Engine Oil Over Temperature P0299 Cylinder 1 - Fuel Trim at Min Limit P029C Cylinder 1 - Injector Leaking	P0268	Cylinder 3 Injector Circuit High
P0271 Cylinder 4 Injector Circuit High P0272 Cylinder 4 Contribution/Balance P0273 Cylinder 5 Injector Circuit Low P0274 Cylinder 5 Injector Circuit High P0275 Cylinder 5 Cylinder 6 Injector Circuit Low P0276 Cylinder 6 Injector Circuit Low P0277 Cylinder 6 Injector Circuit Low P0277 Cylinder 6 Injector Circuit Low P0278 Cylinder 6 Contribution/Balance P0279 Cylinder 7 Injector Circuit Low P0280 Cylinder 7 Injector Circuit Low P0281 Cylinder 7 Injector Circuit Low P0282 Cylinder 8 Injector Circuit Low P0283 Cylinder 8 Injector Circuit High P0284 Cylinder 8 Contribution/Balance P0285 Cylinder 9 Injector Circuit High P0286 Cylinder 9 Injector Circuit High P0287 Cylinder 9 Injector Circuit High P0288 Cylinder 9 Injector Circuit High P0289 Cylinder 10 Injector Circuit Low P0289 Cylinder 10 Injector Circuit Low P0290 Cylinder 10 Injector Circuit Low P0290 Cylinder 11 Injector Circuit High P0291 Cylinder 11 Injector Circuit High P0292 Cylinder 11 Injector Circuit High P0293 Cylinder 11 Injector Circuit High P0294 Cylinder 11 Injector Circuit High P0295 Cylinder 12 Injector Circuit High P0296 Cylinder 12 Injector Circuit High P0297 Vehicle Overspeed Condition P0298 Engine Oil Over Temperature P0299 Turbocharger/Supercharger "A" Underboost Condition P0298 Cylinder 1 - Fuel Trim at Max Limit P029C Cylinder 1 - Injector Restricted P029D Cylinder 1 - Injector Leaking P029E Cylinder 2 - Fuel Trim at Max Limit	P0269	Cylinder 3 Contribution/Balance
P0272 Cylinder 4 Contribution/Balance P0273 Cylinder 5 Injector Circuit Low P0274 Cylinder 5 Injector Circuit Low P0275 Cylinder 5 Contribution/Balance P0276 Cylinder 6 Injector Circuit Low P0277 Cylinder 6 Injector Circuit Low P0277 Cylinder 6 Injector Circuit High P0278 Cylinder 6 Contribution/Balance P0279 Cylinder 7 Injector Circuit Low P0280 Cylinder 7 Injector Circuit High P0281 Cylinder 7 Injector Circuit High P0282 Cylinder 8 Injector Circuit Low P0283 Cylinder 8 Injector Circuit Low P0284 Cylinder 8 Injector Circuit High P0285 Cylinder 8 Injector Circuit High P0286 Cylinder 9 Injector Circuit High P0287 Cylinder 9 Injector Circuit High P0288 Cylinder 9 Injector Circuit High P0287 Cylinder 9 Contribution/Balance P0288 Cylinder 10 Injector Circuit Low P0289 Cylinder 10 Injector Circuit Low P0290 Cylinder 10 Contribution/Balance P0291 Cylinder 11 Injector Circuit High P0290 Cylinder 11 Injector Circuit Low P0291 Cylinder 11 Injector Circuit Low P0292 Cylinder 11 Injector Circuit High P0293 Cylinder 12 Injector Circuit Low P0294 Cylinder 11 Contribution/Balance P0295 Cylinder 12 Injector Circuit Low P0296 Cylinder 12 Injector Circuit High P0296 Cylinder 12 Injector Circuit High P0297 Vehicle Overspeed Condition P0298 Engine Oil Over Temperature P0299 Turbocharger/Supercharger "A" Underboost Condition P0298 Cylinder 1 - Fuel Trim at Max Limit P029C Cylinder 1 - Injector Restricted P029D Cylinder 2 - Fuel Trim at Max Limit	P0270	Cylinder 4 Injector Circuit Low
P0273 Cylinder 5 Injector Circuit Low P0274 Cylinder 5 Injector Circuit High P0275 Cylinder 5 Contribution/Balance P0276 Cylinder 6 Injector Circuit Low P0277 Cylinder 6 Injector Circuit High P0278 Cylinder 6 Injector Circuit High P0279 Cylinder 7 Injector Circuit Low P0280 Cylinder 7 Injector Circuit High P0281 Cylinder 7 Injector Circuit High P0281 Cylinder 8 Injector Circuit High P0282 Cylinder 8 Injector Circuit High P0283 Cylinder 8 Injector Circuit High P0284 Cylinder 8 Injector Circuit High P0285 Cylinder 9 Injector Circuit High P0286 Cylinder 9 Injector Circuit Low P0286 Cylinder 9 Injector Circuit High P0287 Cylinder 9 Contribution/Balance P0288 Cylinder 10 Injector Circuit Low P0289 Cylinder 10 Injector Circuit High P0290 Cylinder 10 Contribution/Balance P0291 Cylinder 11 Injector Circuit Low P0292 Cylinder 11 Injector Circuit Low P0292 Cylinder 11 Injector Circuit Low P0293 Cylinder 11 Injector Circuit Low P0294 Cylinder 12 Injector Circuit Low P0295 Cylinder 12 Injector Circuit Low P0296 Cylinder 12 Injector Circuit Low P0297 Vehicle Overspeed Condition P0298 Engine Oil Over Temperature P0299 Turbocharger/Supercharger "A" Underboost Condition P0298 Cylinder 1 - Fuel Trim at Max Limit P029C Cylinder 1 - Injector Restricted P029D Cylinder 1 - Injector Restricted P029D Cylinder 1 - Injector Restricted P029D Cylinder 1 - Injector Leaking P029E Cylinder 2 - Fuel Trim at Max Limit	P0271	Cylinder 4 Injector Circuit High
P0274 Cylinder 5 Injector Circuit High P0275 Cylinder 5 Contribution/Balance P0276 Cylinder 6 Injector Circuit Low P0277 Cylinder 6 Injector Circuit High P0278 Cylinder 6 Injector Circuit High P0278 Cylinder 6 Contribution/Balance P0279 Cylinder 7 Injector Circuit Low P0280 Cylinder 7 Injector Circuit Low P0281 Cylinder 7 Contribution/Balance P0282 Cylinder 8 Injector Circuit Low P0283 Cylinder 8 Injector Circuit High P0284 Cylinder 8 Contribution/Balance P0285 Cylinder 9 Injector Circuit Low P0286 Cylinder 9 Injector Circuit High P0287 Cylinder 9 Contribution/Balance P0288 Cylinder 9 Contribution/Balance P0288 Cylinder 10 Injector Circuit Low P0289 Cylinder 10 Injector Circuit Low P0290 Cylinder 11 Injector Circuit Low P0291 Cylinder 11 Injector Circuit Low P0292 Cylinder 11 Injector Circuit High P0293 Cylinder 11 Injector Circuit High P0294 Cylinder 12 Injector Circuit Low P0295 Cylinder 12 Injector Circuit Low P0296 Cylinder 12 Injector Circuit High P0297 Vehicle Overspeed Condition P0298 Engine Oil Over Temperature P0299 Turbocharger/Supercharger "A" Underboost Condition P0298 Cylinder 1 - Fuel Trim at Max Limit P029C Cylinder 1 - Injector Restricted P029D Cylinder 1 - Injector Restricted P029D Cylinder 1 - Fuel Trim at Max Limit	P0272	Cylinder 4 Contribution/Balance
P0275 Cylinder 5 Contribution/Balance P0276 Cylinder 6 Injector Circuit Low P0277 Cylinder 6 Injector Circuit High P0278 Cylinder 6 Contribution/Balance P0279 Cylinder 7 Injector Circuit Low P0280 Cylinder 7 Injector Circuit High P0281 Cylinder 7 Injector Circuit High P0281 Cylinder 8 Injector Circuit Low P0282 Cylinder 8 Injector Circuit Low P0283 Cylinder 8 Injector Circuit Low P0284 Cylinder 8 Contribution/Balance P0285 Cylinder 9 Injector Circuit Low P0286 Cylinder 9 Injector Circuit Low P0287 Cylinder 9 Injector Circuit Low P0288 Cylinder 9 Contribution/Balance P0288 Cylinder 10 Injector Circuit Low P0289 Cylinder 10 Contribution/Balance P0290 Cylinder 11 Injector Circuit High P0290 Cylinder 11 Injector Circuit High P0291 Cylinder 11 Injector Circuit High P0292 Cylinder 11 Contribution/Balance P0294 Cylinder 12 Injector Circuit High P0295 Cylinder 12 Injector Circuit High P0296 Cylinder 12 Injector Circuit High P0296 Cylinder 12 Injector Circuit High P0297 Vehicle Overspeed Condition P0298 Engine Oil Over Temperature P0299 Turbocharger/Supercharger "A" Underboost Condition P029A Cylinder 1 - Fuel Trim at Max Limit P029C Cylinder 1 - Injector Restricted P029D Cylinder 1 - Injector Restricted P029D Cylinder 2 - Fuel Trim at Max Limit	P0273	Cylinder 5 Injector Circuit Low
P0276 Cylinder 6 Injector Circuit Low P0277 Cylinder 6 Injector Circuit High P0278 Cylinder 6 Contribution/Balance P0279 Cylinder 7 Injector Circuit Low P0280 Cylinder 7 Injector Circuit High P0281 Cylinder 7 Contribution/Balance P0282 Cylinder 8 Injector Circuit Low P0283 Cylinder 8 Injector Circuit Low P0284 Cylinder 8 Injector Circuit High P0285 Cylinder 9 Injector Circuit Low P0286 Cylinder 9 Injector Circuit Low P0287 Cylinder 9 Contribution/Balance P0288 Cylinder 9 Contribution/Balance P0288 Cylinder 10 Injector Circuit Low P0289 Cylinder 10 Injector Circuit High P0290 Cylinder 10 Contribution/Balance P0291 Cylinder 11 Injector Circuit Low P0292 Cylinder 11 Injector Circuit High P0293 Cylinder 11 Contribution/Balance P0294 Cylinder 12 Injector Circuit High P0295 Cylinder 12 Contribution/Balance P0296 Cylinder 12 Injector Circuit High P0297 Vehicle Overspeed Condition P0298 Engine Oil Over Temperature P0299 Turbocharger/Supercharger "A" Underboost Condition P029A Cylinder 1 - Fuel Trim at Max Limit P029C Cylinder 1 - Injector Restricted P029D Cylinder 1 - Fuel Trim at Max Limit P029C Cylinder 1 - Fuel Trim at Max Limit	P0274	Cylinder 5 Injector Circuit High
P0277 Cylinder 6 Injector Circuit High P0278 Cylinder 6 Contribution/Balance P0279 Cylinder 7 Injector Circuit Low P0280 Cylinder 7 Injector Circuit High P0281 Cylinder 7 Contribution/Balance P0282 Cylinder 8 Injector Circuit Low P0283 Cylinder 8 Injector Circuit High P0284 Cylinder 8 Contribution/Balance P0285 Cylinder 9 Injector Circuit Low P0286 Cylinder 9 Injector Circuit High P0287 Cylinder 9 Contribution/Balance P0288 Cylinder 10 Injector Circuit High P0289 Cylinder 10 Injector Circuit High P0290 Cylinder 10 Contribution/Balance P0291 Cylinder 11 Injector Circuit Low P0292 Cylinder 11 Injector Circuit Low P0293 Cylinder 11 Injector Circuit High P0293 Cylinder 12 Injector Circuit High P0294 Cylinder 12 Injector Circuit High P0295 Cylinder 12 Injector Circuit High P0296 Cylinder 12 Injector Circuit High P0297 Vehicle Overspeed Condition P0298 Engine Oil Over Temperature P0299 Turbocharger/Supercharger "A" Underboost Condition P029A Cylinder 1 - Fuel Trim at Max Limit P029C Cylinder 1 - Injector Restricted P029D Cylinder 1 - Injector Leaking P029C Cylinder 1 - Injector Leaking P029C Cylinder 2 - Fuel Trim at Max Limit	P0275	Cylinder 5 Contribution/Balance
P0278 Cylinder 6 Contribution/Balance P0279 Cylinder 7 Injector Circuit Low P0280 Cylinder 7 Injector Circuit High P0281 Cylinder 7 Contribution/Balance P0282 Cylinder 8 Injector Circuit Low P0283 Cylinder 8 Injector Circuit High P0284 Cylinder 8 Contribution/Balance P0285 Cylinder 9 Injector Circuit Low P0286 Cylinder 9 Injector Circuit High P0287 Cylinder 9 Contribution/Balance P0288 Cylinder 10 Injector Circuit High P0289 Cylinder 10 Injector Circuit High P0290 Cylinder 10 Contribution/Balance P0291 Cylinder 11 Injector Circuit Low P0292 Cylinder 11 Injector Circuit Low P0293 Cylinder 11 Injector Circuit High P0293 Cylinder 12 Injector Circuit High P0294 Cylinder 12 Injector Circuit High P0295 Cylinder 12 Injector Circuit Low P0295 Cylinder 12 Contribution/Balance P0296 Cylinder 12 Contribution/Balance P0297 Vehicle Overspeed Condition P0298 Engine Oil Over Temperature P0299 Turbocharger/Supercharger "A" Underboost Condition P029A Cylinder 1 - Fuel Trim at Max Limit P029C Cylinder 1 - Fuel Trim at Min Limit P029C Cylinder 1 - Injector Restricted P029D Cylinder 1 - Injector Leaking P029E Cylinder 2 - Fuel Trim at Max Limit	P0276	Cylinder 6 Injector Circuit Low
P0279 Cylinder 7 Injector Circuit Low P0280 Cylinder 7 Injector Circuit High P0281 Cylinder 7 Contribution/Balance P0282 Cylinder 8 Injector Circuit Low P0283 Cylinder 8 Injector Circuit High P0284 Cylinder 8 Contribution/Balance P0285 Cylinder 9 Injector Circuit Low P0286 Cylinder 9 Injector Circuit High P0287 Cylinder 9 Contribution/Balance P0288 Cylinder 10 Injector Circuit Low P0289 Cylinder 10 Injector Circuit Low P0290 Cylinder 10 Contribution/Balance P0291 Cylinder 11 Injector Circuit Low P0292 Cylinder 11 Injector Circuit High P0293 Cylinder 11 Injector Circuit High P0294 Cylinder 12 Injector Circuit High P0295 Cylinder 12 Injector Circuit Low P0296 Cylinder 12 Injector Circuit Low P0297 Vehicle Overspeed Condition P0298 Engine Oil Over Temperature P0299 Turbocharger/Supercharger "A" Underboost Condition P029A Cylinder 1 - Fuel Trim at Max Limit P029C Cylinder 1 - Injector Restricted P029D Cylinder 1 - Injector Restricted P029D Cylinder 2 - Fuel Trim at Max Limit	P0277	Cylinder 6 Injector Circuit High
P0280 Cylinder 7 Injector Circuit High P0281 Cylinder 7 Contribution/Balance P0282 Cylinder 8 Injector Circuit Low P0283 Cylinder 8 Injector Circuit High P0284 Cylinder 8 Contribution/Balance P0285 Cylinder 9 Injector Circuit Low P0286 Cylinder 9 Injector Circuit High P0287 Cylinder 9 Contribution/Balance P0288 Cylinder 10 Injector Circuit Low P0289 Cylinder 10 Injector Circuit Low P0290 Cylinder 10 Contribution/Balance P0291 Cylinder 11 Injector Circuit Low P0292 Cylinder 11 Injector Circuit High P0293 Cylinder 11 Injector Circuit High P0294 Cylinder 12 Injector Circuit Low P0295 Cylinder 12 Injector Circuit Low P0296 Cylinder 12 Injector Circuit Low P0297 Cylinder 12 Injector Circuit Low P0298 Cylinder 12 Injector Circuit High P0299 Cylinder 12 Contribution/Balance P0290 Cylinder 12 Contribution/Balance P0291 Vehicle Overspeed Condition P0292 Engine Oil Over Temperature P0293 Turbocharger/Supercharger "A" Underboost Condition P0294 Cylinder 1 - Fuel Trim at Max Limit P0295 Cylinder 1 - Fuel Trim at Min Limit P0296 Cylinder 1 - Injector Restricted P0290 Cylinder 1 - Injector Restricted P0290 Cylinder 2 - Fuel Trim at Max Limit	P0278	Cylinder 6 Contribution/Balance
P0281 Cylinder 7 Contribution/Balance P0282 Cylinder 8 Injector Circuit Low P0283 Cylinder 8 Injector Circuit High P0284 Cylinder 8 Contribution/Balance P0285 Cylinder 9 Injector Circuit Low P0286 Cylinder 9 Injector Circuit High P0287 Cylinder 9 Contribution/Balance P0288 Cylinder 10 Injector Circuit Low P0289 Cylinder 10 Injector Circuit High P0290 Cylinder 10 Contribution/Balance P0291 Cylinder 11 Injector Circuit Low P0292 Cylinder 11 Injector Circuit Low P0293 Cylinder 11 Injector Circuit Low P0294 Cylinder 11 Injector Circuit High P0295 Cylinder 12 Injector Circuit Low P0296 Cylinder 12 Injector Circuit High P0297 Cylinder 12 Injector Circuit High P0298 Cylinder 12 Contribution/Balance P0297 Vehicle Overspeed Condition P0298 Engine Oil Over Temperature P0299 Turbocharger/Supercharger "A" Underboost Condition P029A Cylinder 1 - Fuel Trim at Max Limit P029C Cylinder 1 - Injector Restricted P029D Cylinder 1 - Injector Leaking P029E Cylinder 2 - Fuel Trim at Max Limit	P0279	Cylinder 7 Injector Circuit Low
P0282 Cylinder 8 Injector Circuit Low P0283 Cylinder 8 Injector Circuit High P0284 Cylinder 8 Contribution/Balance P0285 Cylinder 9 Injector Circuit Low P0286 Cylinder 9 Injector Circuit High P0287 Cylinder 9 Contribution/Balance P0288 Cylinder 10 Injector Circuit Low P0289 Cylinder 10 Injector Circuit High P0290 Cylinder 10 Contribution/Balance P0291 Cylinder 11 Injector Circuit Low P0292 Cylinder 11 Injector Circuit Low P0293 Cylinder 11 Injector Circuit High P0294 Cylinder 11 Contribution/Balance P0295 Cylinder 12 Injector Circuit Low P0296 Cylinder 12 Injector Circuit Low P0297 Cylinder 12 Contribution/Balance P0298 Cylinder 12 Contribution/Balance P0299 Cylinder 12 Contribution/Balance P0290 Cylinder 12 Contribution/Balance P0290 Cylinder 12 Contribution/Balance P0290 Cylinder 14 Contribution/Balance P0290 Cylinder 15 Contribution/Balance P0290 Cylinder 16 Contribution/Balance P0290 Cylinder 17 Fuel Trim at Max Limit P0290 Cylinder 18 Fuel Trim at Max Limit P0290 Cylinder 18 Injector Restricted P0290 Cylinder 18 Injector Leaking P0290 Cylinder 18 Fuel Trim at Max Limit	P0280	Cylinder 7 Injector Circuit High
P0283 Cylinder 8 Injector Circuit High P0284 Cylinder 8 Contribution/Balance P0285 Cylinder 9 Injector Circuit Low P0286 Cylinder 9 Injector Circuit High P0287 Cylinder 9 Contribution/Balance P0288 Cylinder 10 Injector Circuit Low P0289 Cylinder 10 Injector Circuit High P0290 Cylinder 10 Contribution/Balance P0291 Cylinder 11 Injector Circuit Low P0292 Cylinder 11 Injector Circuit High P0293 Cylinder 11 Injector Circuit High P0294 Cylinder 11 Contribution/Balance P0295 Cylinder 12 Injector Circuit Low P0296 Cylinder 12 Injector Circuit High P0297 Vehicle Overspeed Condition P0298 Engine Oil Over Temperature P0299 Turbocharger/Supercharger "A" Underboost Condition P029A Cylinder 1 - Fuel Trim at Max Limit P029C Cylinder 1 - Injector Restricted P029D Cylinder 1 - Injector Leaking P029E Cylinder 2 - Fuel Trim at Max Limit	P0281	Cylinder 7 Contribution/Balance
P0284 Cylinder 8 Contribution/Balance P0285 Cylinder 9 Injector Circuit Low P0286 Cylinder 9 Injector Circuit High P0287 Cylinder 9 Contribution/Balance P0288 Cylinder 10 Injector Circuit Low P0289 Cylinder 10 Injector Circuit High P0290 Cylinder 10 Contribution/Balance P0291 Cylinder 11 Injector Circuit Low P0292 Cylinder 11 Injector Circuit High P0293 Cylinder 11 Injector Circuit High P0294 Cylinder 11 Contribution/Balance P0295 Cylinder 12 Injector Circuit Low P0296 Cylinder 12 Injector Circuit High P0297 Vehicle Overspeed Condition P0298 Engine Oil Over Temperature P0299 Turbocharger/Supercharger "A" Underboost Condition P029A Cylinder 1 - Fuel Trim at Min Limit P029C Cylinder 1 - Injector Restricted P029D Cylinder 1 - Injector Leaking P029E Cylinder 2 - Fuel Trim at Max Limit	P0282	Cylinder 8 Injector Circuit Low
P0285 Cylinder 9 Injector Circuit Low P0286 Cylinder 9 Injector Circuit High P0287 Cylinder 9 Contribution/Balance P0288 Cylinder 10 Injector Circuit Low P0289 Cylinder 10 Injector Circuit High P0290 Cylinder 10 Contribution/Balance P0291 Cylinder 11 Injector Circuit Low P0292 Cylinder 11 Injector Circuit High P0293 Cylinder 11 Injector Circuit High P0294 Cylinder 12 Injector Circuit Low P0295 Cylinder 12 Injector Circuit High P0296 Cylinder 12 Injector Circuit High P0297 Vehicle Overspeed Condition P0298 Engine Oil Over Temperature P0299 Turbocharger/Supercharger "A" Underboost Condition P029A Cylinder 1 - Fuel Trim at Max Limit P029B Cylinder 1 - Injector Restricted P029D Cylinder 1 - Injector Leaking P029E Cylinder 2 - Fuel Trim at Max Limit	P0283	Cylinder 8 Injector Circuit High
P0286 Cylinder 9 Injector Circuit High P0287 Cylinder 9 Contribution/Balance P0288 Cylinder 10 Injector Circuit Low P0289 Cylinder 10 Injector Circuit High P0290 Cylinder 10 Contribution/Balance P0291 Cylinder 11 Injector Circuit Low P0292 Cylinder 11 Injector Circuit High P0293 Cylinder 11 Contribution/Balance P0294 Cylinder 12 Injector Circuit Low P0295 Cylinder 12 Injector Circuit High P0296 Cylinder 12 Injector Circuit High P0297 Vehicle Overspeed Condition P0298 Engine Oil Over Temperature P0299 Turbocharger/Supercharger "A" Underboost Condition P029A Cylinder 1 - Fuel Trim at Max Limit P029B Cylinder 1 - Injector Restricted P029D Cylinder 1 - Injector Leaking P029E Cylinder 2 - Fuel Trim at Max Limit	P0284	Cylinder 8 Contribution/Balance
P0287 Cylinder 9 Contribution/Balance P0288 Cylinder 10 Injector Circuit Low P0289 Cylinder 10 Injector Circuit High P0290 Cylinder 10 Contribution/Balance P0291 Cylinder 11 Injector Circuit Low P0292 Cylinder 11 Injector Circuit High P0293 Cylinder 11 Injector Circuit High P0294 Cylinder 12 Injector Circuit Low P0295 Cylinder 12 Injector Circuit High P0296 Cylinder 12 Contribution/Balance P0297 Vehicle Overspeed Condition P0298 Engine Oil Over Temperature P0299 Turbocharger/Supercharger "A" Underboost Condition P029A Cylinder 1 - Fuel Trim at Max Limit P029B Cylinder 1 - Injector Restricted P029C Cylinder 1 - Injector Leaking P029E Cylinder 2 - Fuel Trim at Max Limit	P0285	Cylinder 9 Injector Circuit Low
P0288 Cylinder 10 Injector Circuit Low P0289 Cylinder 10 Injector Circuit High P0290 Cylinder 10 Contribution/Balance P0291 Cylinder 11 Injector Circuit Low P0292 Cylinder 11 Injector Circuit High P0293 Cylinder 11 Contribution/Balance P0294 Cylinder 12 Injector Circuit Low P0295 Cylinder 12 Injector Circuit High P0296 Cylinder 12 Contribution/Balance P0297 Vehicle Overspeed Condition P0298 Engine Oil Over Temperature P0299 Turbocharger/Supercharger "A" Underboost Condition P029A Cylinder 1 - Fuel Trim at Max Limit P029B Cylinder 1 - Fuel Trim at Min Limit P029C Cylinder 1 - Injector Restricted P029D Cylinder 2 - Fuel Trim at Max Limit	P0286	Cylinder 9 Injector Circuit High
P0289 Cylinder 10 Injector Circuit High P0290 Cylinder 10 Contribution/Balance P0291 Cylinder 11 Injector Circuit Low P0292 Cylinder 11 Injector Circuit High P0293 Cylinder 11 Contribution/Balance P0294 Cylinder 12 Injector Circuit Low P0295 Cylinder 12 Injector Circuit High P0296 Cylinder 12 Contribution/Balance P0297 Vehicle Overspeed Condition P0298 Engine Oil Over Temperature P0299 Turbocharger/Supercharger "A" Underboost Condition P029A Cylinder 1 - Fuel Trim at Max Limit P029B Cylinder 1 - Fuel Trim at Min Limit P029C Cylinder 1 - Injector Restricted P029D Cylinder 2 - Fuel Trim at Max Limit	P0287	Cylinder 9 Contribution/Balance
P0290 Cylinder 10 Contribution/Balance P0291 Cylinder 11 Injector Circuit Low P0292 Cylinder 11 Injector Circuit High P0293 Cylinder 11 Contribution/Balance P0294 Cylinder 12 Injector Circuit Low P0295 Cylinder 12 Injector Circuit High P0296 Cylinder 12 Contribution/Balance P0297 Vehicle Overspeed Condition P0298 Engine Oil Over Temperature P0299 Turbocharger/Supercharger "A" Underboost Condition P029A Cylinder 1 - Fuel Trim at Max Limit P029B Cylinder 1 - Fuel Trim at Min Limit P029C Cylinder 1 - Injector Restricted P029D Cylinder 2 - Fuel Trim at Max Limit	P0288	Cylinder 10 Injector Circuit Low
P0291 Cylinder 11 Injector Circuit Low P0292 Cylinder 11 Injector Circuit High P0293 Cylinder 11 Contribution/Balance P0294 Cylinder 12 Injector Circuit Low P0295 Cylinder 12 Injector Circuit High P0296 Cylinder 12 Contribution/Balance P0297 Vehicle Overspeed Condition P0298 Engine Oil Over Temperature P0299 Turbocharger/Supercharger "A" Underboost Condition P029A Cylinder 1 - Fuel Trim at Max Limit P029B Cylinder 1 - Fuel Trim at Min Limit P029C Cylinder 1 - Injector Restricted P029D Cylinder 2 - Fuel Trim at Max Limit	P0289	Cylinder 10 Injector Circuit High
P0292 Cylinder 11 Injector Circuit High P0293 Cylinder 11 Contribution/Balance P0294 Cylinder 12 Injector Circuit Low P0295 Cylinder 12 Injector Circuit High P0296 Cylinder 12 Contribution/Balance P0297 Vehicle Overspeed Condition P0298 Engine Oil Over Temperature P0299 Turbocharger/Supercharger "A" Underboost Condition P029A Cylinder 1 - Fuel Trim at Max Limit P029B Cylinder 1 - Fuel Trim at Min Limit P029C Cylinder 1 - Injector Restricted P029D Cylinder 2 - Fuel Trim at Max Limit	P0290	Cylinder 10 Contribution/Balance
P0293 Cylinder 11 Contribution/Balance P0294 Cylinder 12 Injector Circuit Low P0295 Cylinder 12 Injector Circuit High P0296 Cylinder 12 Contribution/Balance P0297 Vehicle Overspeed Condition P0298 Engine Oil Over Temperature P0299 Turbocharger/Supercharger "A" Underboost Condition P029A Cylinder 1 - Fuel Trim at Max Limit P029B Cylinder 1 - Fuel Trim at Min Limit P029C Cylinder 1 - Injector Restricted P029D Cylinder 2 - Fuel Trim at Max Limit	P0291	Cylinder 11 Injector Circuit Low
P0294 Cylinder 12 Injector Circuit Low P0295 Cylinder 12 Injector Circuit High P0296 Cylinder 12 Contribution/Balance P0297 Vehicle Overspeed Condition P0298 Engine Oil Over Temperature P0299 Turbocharger/Supercharger "A" Underboost Condition P029A Cylinder 1 - Fuel Trim at Max Limit P029B Cylinder 1 - Fuel Trim at Min Limit P029C Cylinder 1 - Injector Restricted P029D Cylinder 2 - Fuel Trim at Max Limit	P0292	Cylinder 11 Injector Circuit High
P0295 Cylinder 12 Injector Circuit High P0296 Cylinder 12 Contribution/Balance P0297 Vehicle Overspeed Condition P0298 Engine Oil Over Temperature P0299 Turbocharger/Supercharger "A" Underboost Condition P029A Cylinder 1 - Fuel Trim at Max Limit P029B Cylinder 1 - Fuel Trim at Min Limit P029C Cylinder 1 - Injector Restricted P029D Cylinder 1 - Injector Leaking P029E Cylinder 2 - Fuel Trim at Max Limit	P0293	Cylinder 11 Contribution/Balance
P0296 Cylinder 12 Contribution/Balance P0297 Vehicle Overspeed Condition P0298 Engine Oil Over Temperature P0299 Turbocharger/Supercharger "A" Underboost Condition P029A Cylinder 1 - Fuel Trim at Max Limit P029B Cylinder 1 - Fuel Trim at Min Limit P029C Cylinder 1 - Injector Restricted P029D Cylinder 1 - Injector Leaking P029E Cylinder 2 - Fuel Trim at Max Limit	P0294	Cylinder 12 Injector Circuit Low
P0297 Vehicle Overspeed Condition P0298 Engine Oil Over Temperature P0299 Turbocharger/Supercharger "A" Underboost Condition P029A Cylinder 1 - Fuel Trim at Max Limit P029B Cylinder 1 - Fuel Trim at Min Limit P029C Cylinder 1 - Injector Restricted P029D Cylinder 1 - Injector Leaking P029E Cylinder 2 - Fuel Trim at Max Limit	P0295	Cylinder 12 Injector Circuit High
P0298 Engine Oil Over Temperature P0299 Turbocharger/Supercharger "A" Underboost Condition P029A Cylinder 1 - Fuel Trim at Max Limit P029B Cylinder 1 - Fuel Trim at Min Limit P029C Cylinder 1 - Injector Restricted P029D Cylinder 1 - Injector Leaking P029E Cylinder 2 - Fuel Trim at Max Limit	P0296	Cylinder 12 Contribution/Balance
P0299 Turbocharger/Supercharger "A" Underboost Condition P029A Cylinder 1 - Fuel Trim at Max Limit P029B Cylinder 1 - Fuel Trim at Min Limit P029C Cylinder 1 - Injector Restricted P029D Cylinder 1 - Injector Leaking P029E Cylinder 2 - Fuel Trim at Max Limit	P0297	Vehicle Overspeed Condition
P029A Cylinder 1 - Fuel Trim at Max Limit P029B Cylinder 1 - Fuel Trim at Min Limit P029C Cylinder 1 - Injector Restricted P029D Cylinder 1 - Injector Leaking P029E Cylinder 2 - Fuel Trim at Max Limit	P0298	Engine Oil Over Temperature
P029B Cylinder 1 - Fuel Trim at Min Limit P029C Cylinder 1 - Injector Restricted P029D Cylinder 1 - Injector Leaking P029E Cylinder 2 - Fuel Trim at Max Limit	P0299	Turbocharger/Supercharger "A" Underboost Condition
P029C Cylinder 1 - Injector Restricted  P029D Cylinder 1 - Injector Leaking  P029E Cylinder 2 - Fuel Trim at Max Limit	P029A	Cylinder 1 - Fuel Trim at Max Limit
P029D Cylinder 1 - Injector Leaking P029E Cylinder 2 - Fuel Trim at Max Limit	P029B	Cylinder 1 - Fuel Trim at Min Limit
P029E Cylinder 2 - Fuel Trim at Max Limit	P029C	Cylinder 1 - Injector Restricted
	P029D	Cylinder 1 - Injector Leaking
P029F Cylinder 2 - Fuel Trim at Min Limit	P029E	Cylinder 2 - Fuel Trim at Max Limit
	P029F	Cylinder 2 - Fuel Trim at Min Limit

	<del>-</del>
P02A0	Cylinder 2 - Injector Restricted
P02A1	Cylinder 2 - Injector Leaking
P02A2	Cylinder 3 - Fuel Trim at Max Limit
P02A3	Cylinder 3 - Fuel Trim at Min Limit
P02A4	Cylinder 3 - Injector Restricted
P02A5	Cylinder 3 - Injector Leaking
P02A6	Cylinder 4 - Fuel Trim at Max Limit
P02A7	Cylinder 4 - Fuel Trim at Min Limit
P02A8	Cylinder 4 - Injector Restricted
P02A9	Cylinder 4 - Injector Leaking
P02AA	Cylinder 5 - Fuel Trim at Max Limit
P02AB	Cylinder 5 - Fuel Trim at Min Limit
P02AC	Cylinder 5 - Injector Restricted
P02AD	Cylinder 5 - Injector Leaking
P02AE	Cylinder 6 - Fuel Trim at Max Limit
P02AF	Cylinder 6 - Fuel Trim at Min Limit
P02B0	Cylinder 6 - Injector Restricted
P02B1	Cylinder 6 - Injector Leaking
P02B2	Cylinder 7 - Fuel Trim at Max Limit
P02B3	Cylinder 7 - Fuel Trim at Min Limit
P02B4	Cylinder 7 - Injector Restricted
P02B5	Cylinder 7 - Injector Leaking
P02B6	Cylinder 8 - Fuel Trim at Max Limit
P02B7	Cylinder 8 - Fuel Trim at Min Limit
P02B8	Cylinder 8 - Injector Restricted
P02B9	Cylinder 8 - Injector Leaking
P02BA	Cylinder 9 - Fuel Trim at Max Limit
P02BB	Cylinder 9 - Fuel Trim at Min Limit
P02BC	Cylinder 9 - Injector Restricted
P02BD	Cylinder 9 - Injector Leaking
P02BE	Cylinder 10 - Fuel Trim at Max Limit
P02BF	Cylinder 10 - Fuel Trim at Min Limit
P02C0	Cylinder 10 - Injector Restricted
P02C1	Cylinder 10 - Injector Leaking
P02C2	Cylinder 11 - Fuel Trim at Max Limit
P02C3	Cylinder 11 - Fuel Trim at Min Limit
P02C4	Cylinder 11 - Injector Restricted
P02C5	Cylinder 11 - Injector Leaking

P02C6	Cylinder 12 - Fuel Trim at Max Limit
P02C7	Cylinder 12 - Fuel Trim at Min Limit
P02C8	Cylinder 12 - Injector Restricted
P02C9	Cylinder 12 - Injector Leaking
P02CA	Turbocharger/Supercharger "B" Overboost Condition
P02CB	Turbocharger/Supercharger "B" Underboost Condition
P02CC	Cylinder 1 Fuel Injector Offset Learning At Min Limit
P02CD	Cylinder 1 Fuel Injector Offset Learning At Max Limit
P02CE	Cylinder 2 Fuel Injector Offset Learning At Min Limit
P02CF	Cylinder 2 Fuel Injector Offset Learning At Max Limit
P02D0	Cylinder 3 Fuel Injector Offset Learning At Min Limit
P02D1	Cylinder 3 Fuel Injector Offset Learning At Max Limit
P02D2	Cylinder 4 Fuel Injector Offset Learning At Min Limit
P02D3	Cylinder 4 Fuel Injector Offset Learning At Max Limit
P02D4	Cylinder 5 Fuel Injector Offset Learning At Min Limit
P02D5	Cylinder 5 Fuel Injector Offset Learning At Max Limit
P02D6	Cylinder 6 Fuel Injector Offset Learning At Min Limit
P02D7	Cylinder 6 Fuel Injector Offset Learning At Max Limit
P02D8	Cylinder 7 Fuel Injector Offset Learning At Min Limit
P02D9	Cylinder 7 Fuel Injector Offset Learning At Max Limit
P02DA	Cylinder 8 Fuel Injector Offset Learning At Min Limit
P02DB	Cylinder 8 Fuel Injector Offset Learning At Max Limit
P02DC	Cylinder 9 Fuel Injector Offset Learning At Min Limit
P02DD	Cylinder 9 Fuel Injector Offset Learning At Max Limit
P02DE	Cylinder 10 Fuel Injector Offset Learning At Min Limit
P02DF	Cylinder 10 Fuel Injector Offset Learning At Max Limit
P02E0	Diesel Intake Air Flow Control Circuit/Open
P02E1	Diesel Intake Air Flow Control Performance
P02E2	Diesel Intake Air Flow Control Circuit Low
P02E3	Diesel Intake Air Flow Control Circuit High
P02E4	Diesel Intake Air Flow Control Stuck Open
P02E5	Diesel Intake Air Flow Control Stuck Closed
P02E6	Diesel Intake Air Flow Position Sensor Circuit
P02E7	Diesel Intake Air Flow Position Sensor Circuit Range/Performance
P02E8	Diesel Intake Air Flow Position Sensor Circuit Low
P02E9	Diesel Intake Air Flow Position Sensor Circuit High
P02EA	Diesel Intake Air Flow Position Sensor Circuit Intermittent/Erratic
P02EB	Diesel Intake Air Flow Control Motor Current Range/Performance

P02EC P02ED	Diesel Intake Air Flow Control System - High Air Flow Detected
P02ED	
	Diesel Intake Air Flow Control System - Low Air Flow Detected
P02EE	Cylinder 1 Injector Circuit Range/Performance
P02EF	Cylinder 2 Injector Circuit Range/Performance
P02F0	Cylinder 3 Injector Circuit Range/Performance
P02F1	Cylinder 4 Injector Circuit Range/Performance
P02F2	Cylinder 5 Injector Circuit Range/Performance
P02F3	Cylinder 6 Injector Circuit Range/Performance
P02F4	Cylinder 7 Injector Circuit Range/Performance
P02F5	Cylinder 8 Injector Circuit Range/Performance
P02F6	Cylinder 9 Injector Circuit Range/Performance
P02F7	Cylinder 10 Injector Circuit Range/Performance
P02F8	Cylinder 11 Injector Circuit Range/Performance
P02F9	Cylinder 12 Injector Circuit Range/Performance
P02FA	Diesel Intake Air Flow Position Sensor Minimum/Maximum Stop Performance
P0300	Random/Multiple Cylinder Misfire Detected
P0301	Cylinder 1 Misfire Detected
P0302	Cylinder 2 Misfire Detected
P0303	Cylinder 3 Misfire Detected
P0304	Cylinder 4 Misfire Detected
P0305	Cylinder 5 Misfire Detected
P0306	Cylinder 6 Misfire Detected
P0307	Cylinder 7 Misfire Detected
P0308	Cylinder 8 Misfire Detected
P0309	Cylinder 9 Misfire Detected
P0310	Cylinder 10 Misfire Detected
P0311	Cylinder 11 Misfire Detected
P0312	Cylinder 12 Misfire Detected
P0313	Misfire Detected With Low Fuel
P0314	Single Cylinder Misfire (Cylinder not Specified)
P0315	Crankshaft Position System Variation Not Learned
D0346	Engine Misfire Detected on Startup (First 1000
P0316	Revolutions)
P0317	Rough Road Hardware Not Present
P0318	Rough Road Sensor "A" Signal Circuit
P0319	Rough Road Sensor "B" Signal Circuit
P0320	Ignition/Distributor Engine Speed Input Circuit
P0321	Ignition/Distributor Engine Speed Input Circuit Range/Performance

P0322 Ignition/Distributor Engine Speed Input Circuit No Signal P0323 Ignition/Distributor Engine Speed Input Circuit Intermittent P0324 Knock Control System Error P0325 Knock Sensor 1 Circuit Bank 1 or Single Sensor P0326 Knock Sensor 1 Circuit Range/Performance Bank 1 or Single Sensor P0327 Knock Sensor 1 Circuit Low Bank 1 or Single Sensor Single Sensor P0310 Cylinder 10 Misfire Detected P0311 Cylinder 11 Misfire Detected P0312 Cylinder 12 Misfire Detected P0313 Cylinder 12 Misfire Detected P0314 Single Cylinder Misfire (Cylinder not Specified) P0315 Crankshaft Position System Variation Not Learned P0316 Engine Misfire Detected on Startup (First 1000 Revolutions) P0317 Rough Road Hardware Not Present P0318 Rough Road Sensor "A" Signal Circuit P0319 Rough Road Sensor "B" Signal Circuit P0320 Ignition/Distributor Engine Speed Input Circuit Range/Performance P0321 Ignition/Distributor Engine Speed Input Circuit No Signal Ignition/Distributor Engine Speed Input Circuit No Signal Ignition/Distributor Engine Speed Input Circuit Intermittent P0324 Knock Sensor 1 Circuit Bank 1 or Single Sensor P0325 Knock Sensor 1 Circuit Bank 1 or Single Sensor P0326 Knock Sensor 1 Circuit Low Bank 1 or Single Sensor P0327 Knock Sensor 1 Circuit High Bank 1 or Single Sensor P0328 Knock Sensor 1 Circuit High Bank 1 or Single Sensor P0329 Knock Sensor 1 Circuit High Bank 1 or Single Sensor P0320 Knock Sensor 3 Circuit High Bank 1 or Single Sensor P0321 Knock Sensor 3 Circuit High Bank 1 P0322 Knock Sensor 3 Circuit High Bank 1 P0323 Knock Sensor 3 Circuit High Bank 1 P0324 Knock Sensor 3 Circuit High Bank 1 P0335 Knock Sensor 3 Circuit High Bank 1 P0336 Knock Sensor 2 Circuit High Bank 2 P0331 Knock Sensor 2 Circuit High Bank 2 P0333 Knock Sensor 2 Circuit Intermittent Bank 2 P0334 Knock Sensor 2 Circuit Intermittent Bank 2 P0335 Crankshaft Position Sensor "A" Circuit		
P0324 Knock Control System Error P0325 Knock Sensor 1 Circuit Bank 1 or Single Sensor P0326 Knock Sensor 1 Circuit Range/Performance Bank 1 or Single Sensor P0327 Knock Sensor 1 Circuit Low Bank 1 or Single Sensor Single Sensor P0310 Cylinder 10 Misfire Detected P0311 Cylinder 11 Misfire Detected P0312 Cylinder 12 Misfire Detected P0313 Misfire Detected With Low Fuel P0314 Single Cylinder Misfire (Cylinder not Specified) P0315 Crankshaft Position System Variation Not Learned Engine Misfire Detected on Startup (First 1000 Revolutions) P0316 Rough Road Hardware Not Present P0318 Rough Road Sensor "A" Signal Circuit P0319 Rough Road Sensor "B" Signal Circuit P0320 Ignition/Distributor Engine Speed Input Circuit Range/Performance P0321 Ignition/Distributor Engine Speed Input Circuit No Signal P0322 Ignition/Distributor Engine Speed Input Circuit No Signal P0323 Ignition/Distributor Engine Speed Input Circuit Intermittent P0324 Knock Control System Error P0325 Knock Sensor 1 Circuit Bank 1 or Single Sensor P0326 Knock Sensor 1 Circuit Range/Performance Bank 1 or Single Sensor P0327 Knock Sensor 1 Circuit Range/Performance Bank 1 or Single Sensor P0328 Knock Sensor 1 Circuit Range/Performance Bank 1 or Single Sensor P0329 Knock Sensor 1 Circuit Range/Performance Bank 1 P0320 Knock Sensor 3 Circuit Range/Performance Bank 1 P0321 Knock Sensor 3 Circuit Range/Performance Bank 1 P0322 Knock Sensor 3 Circuit Range/Performance Bank 1 P0323 Knock Sensor 3 Circuit Range/Performance Bank 1 P0324 Knock Sensor 3 Circuit Range/Performance Bank 1 P0325 Knock Sensor 3 Circuit Range/Performance Bank 1 P0326 Knock Sensor 3 Circuit Range/Performance Bank 1 P0327 Knock Sensor 3 Circuit Range/Performance Bank 1 P0328 Knock Sensor 3 Circuit Range/Performance Bank 1 P0329 Knock Sensor 3 Circuit Range/Performance Bank 1 P0320 Knock Sensor 3 Circuit Range/Performance Bank 1 P0321 Knock Sensor 3 Circuit Range/Performance Bank 2 P0332 Knock Sensor 3 Circuit Range/Performance Bank 2 P0333 Knock Sensor 2 Circuit High Bank 2	P0322	Ignition/Distributor Engine Speed Input Circuit No Signal
P0325 Knock Sensor 1 Circuit Bank 1 or Single Sensor P0326 Knock Sensor 1 Circuit Range/Performance Bank 1 or Single Sensor P0327 Knock Sensor 1 Circuit Low Bank 1 or Single Sensor Single Sensor P0310 Cylinder 10 Misfire Detected P0311 Cylinder 11 Misfire Detected P0312 Cylinder 12 Misfire Detected P0313 Misfire Detected With Low Fuel P0314 Single Cylinder Misfire (Cylinder not Specified) P0315 Crankshaft Position System Variation Not Learned Engine Misfire Detected on Startup (First 1000 Revolutions) P0316 Rough Road Hardware Not Present P0318 Rough Road Sensor "A" Signal Circuit P0319 Rough Road Sensor "B" Signal Circuit P0320 Ignition/Distributor Engine Speed Input Circuit Range/Performance P0321 Ignition/Distributor Engine Speed Input Circuit No Signal P0322 Ignition/Distributor Engine Speed Input Circuit Intermittent P0323 Ignition/Distributor Engine Speed Input Circuit Intermittent P0324 Knock Control System Error P0325 Knock Sensor 1 Circuit Bank 1 or Single Sensor P0326 Knock Sensor 1 Circuit Low Bank 1 or Single Sensor P0327 Knock Sensor 1 Circuit Low Bank 1 or Single Sensor P0328 Knock Sensor 1 Circuit High Bank 1 or Single Sensor P0329 Knock Sensor 3 Circuit Bank 1 P032B Knock Sensor 3 Circuit Bank 1 P032C Knock Sensor 3 Circuit Bank 1 P032B Knock Sensor 3 Circuit Bank 1 P032C Knock Sensor 3 Circuit Bank 1 P033C Knock Sensor 3 Circuit Bank 2 P0331 Knock Sensor 2 Circuit Bank 2 P0332 Knock Sensor 2 Circuit Low Bank 2 P0333 Knock Sensor 2 Circuit Low Bank 2 P0334 Knock Sensor 2 Circuit Low Bank 2 P0333 Knock Sensor 2 Circuit Low Bank 2 P0334 Knock Sensor 2 Circuit Low Bank 2	P0323	Ignition/Distributor Engine Speed Input Circuit Intermittent
P0326 Knock Sensor 1 Circuit Range/Performance Bank 1 or Single Sensor P0327 Knock Sensor 1 Circuit Low Bank 1 or Single Sensor Single Sensor P0310 Cylinder 10 Misfire Detected P0311 Cylinder 11 Misfire Detected P0312 Cylinder 12 Misfire Detected P0313 Misfire Detected With Low Fuel P0314 Single Cylinder Misfire (Cylinder not Specified) P0315 Crankshaft Position System Variation Not Learned P0316 Engine Misfire Detected on Startup (First 1000 Revolutions) P0317 Rough Road Hardware Not Present P0318 Rough Road Sensor "A" Signal Circuit P0319 Rough Road Sensor "B" Signal Circuit P0320 Ignition/Distributor Engine Speed Input Circuit Range/Performance P0322 Ignition/Distributor Engine Speed Input Circuit No Signal P0323 Ignition/Distributor Engine Speed Input Circuit Intermittent P0324 Knock Control System Error P0325 Knock Sensor 1 Circuit Bank 1 or Single Sensor P0326 Knock Sensor 1 Circuit Hange/Performance Bank 1 or Single Sensor P0327 Knock Sensor 1 Circuit Hange/Performance Bank 1 or Single Sensor P0328 Knock Sensor 1 Circuit High Bank 1 or Single Sensor P0329 Knock Sensor 1 Circuit High Bank 1 or Single Sensor P0320 Knock Sensor 3 Circuit Bank 1 P0320 Knock Sensor 3 Circuit High Bank 1 P0321 Knock Sensor 3 Circuit High Bank 1 P0322 Knock Sensor 3 Circuit High Bank 2 P0333 Knock Sensor 3 Circuit High Bank 2 P0331 Knock Sensor 2 Circuit High Bank 2 P0332 Knock Sensor 2 Circuit High Bank 2 P0333 Knock Sensor 2 Circuit High Bank 2 P0334 Knock Sensor 2 Circuit High Bank 2	P0324	Knock Control System Error
P0327 Knock Sensor 1 Circuit Low Bank 1 or Single Sensor Single Sensor P0310 Cylinder 10 Misfire Detected P0311 Cylinder 11 Misfire Detected P0312 Cylinder 12 Misfire Detected P0313 Misfire Detected With Low Fuel P0314 Single Cylinder Misfire (Cylinder not Specified) P0315 Crankshaft Position System Variation Not Learned P0316 Engine Misfire Detected on Startup (First 1000 Revolutions) P0317 Rough Road Hardware Not Present P0318 Rough Road Sensor "A" Signal Circuit P0319 Rough Road Sensor "B" Signal Circuit P0320 Ignition/Distributor Engine Speed Input Circuit Range/Performance P0321 Ignition/Distributor Engine Speed Input Circuit No Signal P0323 Ignition/Distributor Engine Speed Input Circuit No Signal P0324 Knock Control System Error P0325 Knock Sensor 1 Circuit Bank 1 or Single Sensor P0326 Knock Sensor 1 Circuit Range/Performance Bank 1 or Single Sensor P0327 Knock Sensor 1 Circuit High Bank 1 or Single Sensor P0328 Knock Sensor 1 Circuit High Bank 1 or Single Sensor P0329 Knock Sensor 3 Circuit Range/Performance Bank 1 P0320 Knock Sensor 3 Circuit Range/Performance Bank 1 P0321 Knock Sensor 3 Circuit Range/Performance Bank 1 P0322 Knock Sensor 3 Circuit Range/Performance Bank 1 P0323 Knock Sensor 3 Circuit Range/Performance Bank 1 P0324 Knock Sensor 3 Circuit Range/Performance Bank 1 P0325 Knock Sensor 3 Circuit Range/Performance Bank 1 P0326 Knock Sensor 3 Circuit Range/Performance Bank 1 P0327 Knock Sensor 3 Circuit Range/Performance Bank 1 P0328 Knock Sensor 3 Circuit Range/Performance Bank 1 P0329 Knock Sensor 3 Circuit Range/Performance Bank 1 P0320 Knock Sensor 3 Circuit Range/Performance Bank 1 P0321 Knock Sensor 3 Circuit Range/Performance Bank 2 P0332 Knock Sensor 2 Circuit Range/Performance Bank 2 P0333 Knock Sensor 2 Circuit Range/Performance Bank 2 P0334 Knock Sensor 2 Circuit Range/Performance Bank 2	P0325	Knock Sensor 1 Circuit Bank 1 or Single Sensor
P0310 Cylinder 10 Misfire Detected P0311 Cylinder 11 Misfire Detected P0312 Cylinder 12 Misfire Detected P0313 Misfire Detected With Low Fuel P0314 Single Cylinder Misfire (Cylinder not Specified) P0315 Crankshaft Position System Variation Not Learned P0316 Engine Misfire Detected on Startup (First 1000 Revolutions) P0317 Rough Road Hardware Not Present P0318 Rough Road Hardware Not Present P0319 Rough Road Sensor "A" Signal Circuit P0319 Rough Road Sensor "B" Signal Circuit P0320 Ignition/Distributor Engine Speed Input Circuit Range/Performance P0321 Ignition/Distributor Engine Speed Input Circuit No Signal P0323 Ignition/Distributor Engine Speed Input Circuit Intermittent P0324 Knock Control System Error P0325 Knock Sensor 1 Circuit Bank 1 or Single Sensor P0326 Knock Sensor 1 Circuit Range/Performance Bank 1 or Single Sensor P0327 Knock Sensor 1 Circuit Low Bank 1 or Single Sensor P0328 Knock Sensor 1 Circuit High Bank 1 or Single Sensor P0329 Knock Sensor 1 Circuit High Bank 1 or Single Sensor P0320 Knock Sensor 3 Circuit Bank 1 P0321 Knock Sensor 3 Circuit High Bank 1 P0322 Knock Sensor 3 Circuit Bank 1 P0323 Knock Sensor 3 Circuit Bank 2 P0331 Knock Sensor 2 Circuit Bank 2 P0332 Knock Sensor 2 Circuit Bank 2 P0333 Knock Sensor 2 Circuit Bank 2 P0334 Knock Sensor 2 Circuit High Bank 2	P0326	Knock Sensor 1 Circuit Range/Performance Bank 1 or Single Sensor
P0311 Cylinder 11 Misfire Detected P0312 Cylinder 12 Misfire Detected P0313 Misfire Detected With Low Fuel P0314 Single Cylinder Misfire (Cylinder not Specified) P0315 Crankshaft Position System Variation Not Learned Engine Misfire Detected on Startup (First 1000 Revolutions) P0316 Rough Road Hardware Not Present P0317 Rough Road Hardware Not Present P0318 Rough Road Sensor "A" Signal Circuit P0319 Rough Road Sensor "B" Signal Circuit P0320 Ignition/Distributor Engine Speed Input Circuit Range/Performance P0321 Ignition/Distributor Engine Speed Input Circuit No Signal P0322 Ignition/Distributor Engine Speed Input Circuit Intermittent P0323 Ignition/Distributor Engine Speed Input Circuit Intermittent P0324 Knock Control System Error P0325 Knock Sensor 1 Circuit Bank 1 or Single Sensor P0326 Knock Sensor 1 Circuit Low Bank 1 or Single Sensor P0327 Knock Sensor 1 Circuit Low Bank 1 or Single Sensor P0328 Knock Sensor 1 Circuit High Bank 1 or Single Sensor P0329 Knock Sensor 3 Circuit Bank 1 P0329 Knock Sensor 3 Circuit Bank 1 P0320 Knock Sensor 3 Circuit Bank 1 P0321 Rnock Sensor 3 Circuit Range/Performance Bank 1 P0322 Knock Sensor 3 Circuit Range/Performance Bank 1 P0323 Knock Sensor 3 Circuit Bank 1 P0324 Knock Sensor 3 Circuit Bank 1 P0325 Knock Sensor 3 Circuit Bank 1 P0326 Knock Sensor 3 Circuit Bank 1 P0327 Knock Sensor 3 Circuit Bank 1 P0328 Knock Sensor 3 Circuit Bank 1 P0329 Knock Sensor 3 Circuit Bank 1 P0320 Knock Sensor 3 Circuit Bank 1 P0330 Knock Sensor 3 Circuit Bank 2 P0331 Knock Sensor 2 Circuit Bank 2 P0332 Knock Sensor 2 Circuit Bank 2 P0333 Knock Sensor 2 Circuit Intermittent Bank 2 P0334 Knock Sensor 2 Circuit Intermittent Bank 2	P0327	Knock Sensor 1 Circuit Low Bank 1 or Single Sensor Single Sensor
P0312 Cylinder 12 Misfire Detected P0313 Misfire Detected With Low Fuel P0314 Single Cylinder Misfire (Cylinder not Specified) P0315 Crankshaft Position System Variation Not Learned P0316 Engine Misfire Detected on Startup (First 1000 Revolutions) P0317 Rough Road Hardware Not Present P0318 Rough Road Sensor "A" Signal Circuit P0319 Rough Road Sensor "B" Signal Circuit P0320 Ignition/Distributor Engine Speed Input Circuit Range/Performance P0321 Ignition/Distributor Engine Speed Input Circuit No Signal P0322 Ignition/Distributor Engine Speed Input Circuit No Signal P0323 Ignition/Distributor Engine Speed Input Circuit Intermittent P0324 Knock Control System Error P0325 Knock Sensor 1 Circuit Bank 1 or Single Sensor P0326 Knock Sensor 1 Circuit Range/Performance Bank 1 or Single Sensor P0327 Knock Sensor 1 Circuit Low Bank 1 or Single Sensor P0328 Knock Sensor 1 Circuit Intermittent Bank 1 or Single Sensor P0329 Knock Sensor 1 Circuit Intermittent Bank 1 or Single Sensor P0320 Knock Sensor 3 Circuit Bank 1 P0320 Knock Sensor 3 Circuit Range/Performance Bank 1 P0321 Knock Sensor 3 Circuit Bank 1 P0322 Knock Sensor 3 Circuit Bank 1 P0323 Knock Sensor 3 Circuit Range/Performance Bank 1 P0324 Knock Sensor 3 Circuit Range/Performance Bank 1 P0325 Knock Sensor 3 Circuit Range/Performance Bank 1 P0326 Knock Sensor 3 Circuit Range/Performance Bank 1 P0327 Knock Sensor 3 Circuit Range/Performance Bank 1 P0328 Knock Sensor 3 Circuit Range/Performance Bank 1 P0320 Knock Sensor 3 Circuit Range/Performance Bank 1 P0330 Knock Sensor 3 Circuit Range/Performance Bank 2 P0331 Knock Sensor 2 Circuit Range/Performance Bank 2 P0333 Knock Sensor 2 Circuit High Bank 2 P0334 Knock Sensor 2 Circuit High Bank 2	P0310	Cylinder 10 Misfire Detected
P0313 Misfire Detected With Low Fuel P0314 Single Cylinder Misfire (Cylinder not Specified) P0315 Crankshaft Position System Variation Not Learned P0316 Engine Misfire Detected on Startup (First 1000 Revolutions) P0317 Rough Road Hardware Not Present P0318 Rough Road Sensor "A" Signal Circuit P0319 Rough Road Sensor "B" Signal Circuit P0320 Ignition/Distributor Engine Speed Input Circuit Range/Performance P0321 Ignition/Distributor Engine Speed Input Circuit No Signal P0323 Ignition/Distributor Engine Speed Input Circuit No Signal P0324 Knock Control System Error P0325 Knock Sensor 1 Circuit Bank 1 or Single Sensor P0326 Knock Sensor 1 Circuit Range/Performance Bank 1 or Single Sensor P0327 Knock Sensor 1 Circuit Low Bank 1 or Single Sensor P0328 Knock Sensor 1 Circuit High Bank 1 or Single Sensor P0329 Knock Sensor 3 Circuit Bank 1 P0320 Knock Sensor 3 Circuit Bank 1 P0321 Rock Sensor 3 Circuit Bank 1 P0322 Knock Sensor 3 Circuit Bank 1 P0323 Rock Sensor 3 Circuit Bank 1 P0324 Knock Sensor 3 Circuit Bank 1 P0325 Rock Sensor 3 Circuit Bank 1 P0326 Rock Sensor 3 Circuit Bank 1 P0327 Rock Sensor 3 Circuit Bank 1 P0328 Rock Sensor 3 Circuit Bank 1 P0329 Knock Sensor 3 Circuit Bank 1 P0320 Knock Sensor 3 Circuit Bank 1 P0321 Rock Sensor 3 Circuit Bank 1 P0322 Rock Sensor 3 Circuit Range/Performance Bank 1 P0325 Rock Sensor 3 Circuit Range/Performance Bank 1 P0326 Rock Sensor 3 Circuit Range/Performance Bank 1 P0327 Rock Sensor 3 Circuit Range/Performance Bank 1 P0328 Rock Sensor 3 Circuit Range/Performance Bank 1 P0329 Rock Sensor 3 Circuit Range/Performance Bank 2 P0331 Rock Sensor 2 Circuit Bank 2 P0332 Rock Sensor 2 Circuit Bank 2 P0333 Rock Sensor 2 Circuit High Bank 2 P0334 Rock Sensor 2 Circuit High Bank 2	P0311	Cylinder 11 Misfire Detected
P0314 Single Cylinder Misfire (Cylinder not Specified) P0315 Crankshaft Position System Variation Not Learned Engine Misfire Detected on Startup (First 1000 Revolutions) P0317 Rough Road Hardware Not Present P0318 Rough Road Sensor "A" Signal Circuit P0319 Rough Road Sensor "B" Signal Circuit P0320 Ignition/Distributor Engine Speed Input Circuit Range/Performance P0321 Ignition/Distributor Engine Speed Input Circuit No Signal P0323 Ignition/Distributor Engine Speed Input Circuit No Signal P0324 Knock Control System Error P0325 Knock Sensor 1 Circuit Range/Performance Bank 1 or Single Sensor P0326 Knock Sensor 1 Circuit Range/Performance Bank 1 or Single Sensor P0327 Knock Sensor 1 Circuit Low Bank 1 or Single Sensor Single Sensor P0328 Knock Sensor 1 Circuit High Bank 1 or Single Sensor P0329 Knock Sensor 3 Circuit Bank 1 P0320 Knock Sensor 3 Circuit Bank 1 P0321 Rock Sensor 3 Circuit Bank 1 P0322 Knock Sensor 3 Circuit Bank 1 P0323 Knock Sensor 3 Circuit Bank 1 P0324 Knock Sensor 3 Circuit Bank 1 P0325 Knock Sensor 3 Circuit Bank 1 P0326 Knock Sensor 3 Circuit Range/Performance Bank 1 P0327 Rock Sensor 3 Circuit Bank 1 P0328 Knock Sensor 3 Circuit Bank 1 P0329 Knock Sensor 3 Circuit Range/Performance Bank 1 P0320 Knock Sensor 3 Circuit Range/Performance Bank 1 P0321 Knock Sensor 3 Circuit Range/Performance Bank 1 P0322 Knock Sensor 3 Circuit Range/Performance Bank 1 P0332 Knock Sensor 3 Circuit Range/Performance Bank 2 P0333 Knock Sensor 2 Circuit Range/Performance Bank 2 P0334 Knock Sensor 2 Circuit Low Bank 2 P0334 Knock Sensor 2 Circuit High Bank 2 P0334 Knock Sensor 2 Circuit High Bank 2	P0312	Cylinder 12 Misfire Detected
P0315 Crankshaft Position System Variation Not Learned  Engine Misfire Detected on Startup (First 1000 Revolutions)  P0317 Rough Road Hardware Not Present  P0318 Rough Road Sensor "A" Signal Circuit  P0319 Rough Road Sensor "B" Signal Circuit  P0320 Ignition/Distributor Engine Speed Input Circuit Range/Performance  P0321 Ignition/Distributor Engine Speed Input Circuit Range/Performance  P0322 Ignition/Distributor Engine Speed Input Circuit No Signal  P0323 Ignition/Distributor Engine Speed Input Circuit Intermittent  P0324 Knock Control System Error  P0325 Knock Sensor 1 Circuit Bank 1 or Single Sensor  P0326 Knock Sensor 1 Circuit Range/Performance Bank 1 or Single Sensor  P0327 Knock Sensor 1 Circuit Low Bank 1 or Single Sensor Single Sensor  P0328 Knock Sensor 1 Circuit High Bank 1 or Single Sensor  P0329 Knock Sensor 1 Circuit Intermittent Bank 1 or Single Sensor  P0329 Knock Sensor 3 Circuit Bank 1  P032B Knock Sensor 3 Circuit Range/Performance Bank 1  P032C Knock Sensor 3 Circuit Range/Performance Bank 1  P032D Knock Sensor 3 Circuit High Bank 1  P032E Knock Sensor 3 Circuit High Bank 1  P033D Knock Sensor 3 Circuit High Bank 1  P0331 Knock Sensor 2 Circuit Bank 2  P0331 Knock Sensor 2 Circuit Range/Performance Bank 2  P0332 Knock Sensor 2 Circuit High Bank 2  P0333 Knock Sensor 2 Circuit High Bank 2  P0334 Knock Sensor 2 Circuit High Bank 2  P0334 Knock Sensor 2 Circuit High Bank 2	P0313	Misfire Detected With Low Fuel
P0316 Engine Misfire Detected on Startup (First 1000 Revolutions)  P0317 Rough Road Hardware Not Present  P0318 Rough Road Sensor "A" Signal Circuit  P0319 Rough Road Sensor "B" Signal Circuit  P0320 Ignition/Distributor Engine Speed Input Circuit Range/Performance  P0321 Ignition/Distributor Engine Speed Input Circuit No Signal  P0322 Ignition/Distributor Engine Speed Input Circuit No Signal  P0323 Ignition/Distributor Engine Speed Input Circuit Intermittent  P0324 Knock Control System Error  P0325 Knock Sensor 1 Circuit Bank 1 or Single Sensor  P0326 Knock Sensor 1 Circuit Range/Performance Bank 1 or Single Sensor  P0327 Knock Sensor 1 Circuit Low Bank 1 or Single Sensor Single Sensor  P0328 Knock Sensor 1 Circuit High Bank 1 or Single Sensor  P0329 Knock Sensor 1 Circuit Intermittent Bank 1 or Single Sensor  P0320 Knock Sensor 3 Circuit Bank 1  P0321 Food Sensor 3 Circuit Range/Performance Bank 1  P0322 Knock Sensor 3 Circuit Bank 1  P0323 Knock Sensor 3 Circuit Bank 1  P0324 Knock Sensor 3 Circuit Bank 1  P0325 Knock Sensor 3 Circuit Bank 1  P0326 Knock Sensor 3 Circuit Bank 1  P0327 Food Sensor 3 Circuit Bank 1  P0328 Knock Sensor 3 Circuit Bank 1  P0329 Knock Sensor 3 Circuit High Bank 1  P0320 Knock Sensor 3 Circuit High Bank 1  P0331 Knock Sensor 2 Circuit Bank 2  P0331 Knock Sensor 2 Circuit Bank 2  P0333 Knock Sensor 2 Circuit High Bank 2  P0334 Knock Sensor 2 Circuit High Bank 2  P0334 Knock Sensor 2 Circuit Intermittent Bank 2	P0314	Single Cylinder Misfire (Cylinder not Specified)
P0316 Revolutions)  P0317 Rough Road Hardware Not Present  P0318 Rough Road Sensor "A" Signal Circuit  P0319 Rough Road Sensor "B" Signal Circuit  P0320 Ignition/Distributor Engine Speed Input Circuit Range/Performance  P0321 Ignition/Distributor Engine Speed Input Circuit No Signal  P0322 Ignition/Distributor Engine Speed Input Circuit No Signal  P0323 Ignition/Distributor Engine Speed Input Circuit Intermittent  P0324 Knock Control System Error  P0325 Knock Sensor 1 Circuit Bank 1 or Single Sensor  P0326 Knock Sensor 1 Circuit Range/Performance Bank 1 or Single Sensor  P0327 Knock Sensor 1 Circuit Low Bank 1 or Single Sensor Single Sensor  P0328 Knock Sensor 1 Circuit High Bank 1 or Single Sensor  P0329 Knock Sensor 1 Circuit Intermittent Bank 1 or Single Sensor  P0320 Knock Sensor 3 Circuit Bank 1  P0321 Knock Sensor 3 Circuit Bank 1  P0322 Knock Sensor 3 Circuit Bank 1  P0323 Knock Sensor 3 Circuit Low Bank 1  P0324 Knock Sensor 3 Circuit Bank 1  P0325 Knock Sensor 3 Circuit Bank 1  P0326 Knock Sensor 3 Circuit Bank 1  P0327 Knock Sensor 3 Circuit Bank 1  P0328 Knock Sensor 3 Circuit Bank 1  P0329 Knock Sensor 3 Circuit Range/Performance Bank 1  P0320 Knock Sensor 3 Circuit Range/Performance Bank 1  P0331 Knock Sensor 2 Circuit Bank 2  P0333 Knock Sensor 2 Circuit Range/Performance Bank 2  P0334 Knock Sensor 2 Circuit High Bank 2  P0334 Knock Sensor 2 Circuit Intermittent Bank 2	P0315	Crankshaft Position System Variation Not Learned
P0318 Rough Road Sensor "A" Signal Circuit P0319 Rough Road Sensor "B" Signal Circuit P0320 Ignition/Distributor Engine Speed Input Circuit Range/Performance P0321 Ignition/Distributor Engine Speed Input Circuit Range/Performance P0322 Ignition/Distributor Engine Speed Input Circuit No Signal P0323 Ignition/Distributor Engine Speed Input Circuit No Signal P0324 Knock Control System Error P0325 Knock Sensor 1 Circuit Bank 1 or Single Sensor P0326 Knock Sensor 1 Circuit Range/Performance Bank 1 or Single Sensor P0327 Knock Sensor 1 Circuit Low Bank 1 or Single Sensor Single Sensor P0328 Knock Sensor 1 Circuit High Bank 1 or Single Sensor P0329 Knock Sensor 1 Circuit Intermittent Bank 1 or Single Sensor P0320 Knock Sensor 3 Circuit Bank 1 P0320 Knock Sensor 3 Circuit Range/Performance Bank 1 P0320 Knock Sensor 3 Circuit Low Bank 1 P0320 Knock Sensor 3 Circuit Low Bank 1 P0321 Knock Sensor 3 Circuit Low Bank 1 P0322 Knock Sensor 3 Circuit Bank 1 P0323 Knock Sensor 3 Circuit High Bank 1 P0330 Knock Sensor 3 Circuit Intermittent Bank 1 P0331 Knock Sensor 2 Circuit Bank 2 P0333 Knock Sensor 2 Circuit High Bank 2 P0334 Knock Sensor 2 Circuit High Bank 2 P0334 Knock Sensor 2 Circuit High Bank 2	P0316	' `
P0319 Rough Road Sensor "B" Signal Circuit  P0320 Ignition/Distributor Engine Speed Input Circuit Range/Performance  P0321 Ignition/Distributor Engine Speed Input Circuit Range/Performance  P0322 Ignition/Distributor Engine Speed Input Circuit No Signal  P0323 Ignition/Distributor Engine Speed Input Circuit Intermittent  P0324 Knock Control System Error  P0325 Knock Sensor 1 Circuit Bank 1 or Single Sensor  P0326 Knock Sensor 1 Circuit Range/Performance Bank 1 or Single Sensor  P0327 Knock Sensor 1 Circuit Low Bank 1 or Single Sensor Single Sensor  P0328 Knock Sensor 1 Circuit High Bank 1 or Single Sensor  P0329 Knock Sensor 1 Circuit Intermittent Bank 1 or Single Sensor  P0320 Knock Sensor 3 Circuit Bank 1  P0320 Knock Sensor 3 Circuit Range/Performance Bank 1  P0321 Knock Sensor 3 Circuit Low Bank 1  P0322 Knock Sensor 3 Circuit High Bank 1  P0323 Knock Sensor 3 Circuit High Bank 1  P0330 Knock Sensor 3 Circuit Intermittent Bank 1  P0331 Knock Sensor 2 Circuit Range/Performance Bank 2  P0333 Knock Sensor 2 Circuit High Bank 2  P0334 Knock Sensor 2 Circuit High Bank 2  P0334 Knock Sensor 2 Circuit High Bank 2  P0334 Knock Sensor 2 Circuit Intermittent Bank 2	P0317	Rough Road Hardware Not Present
P0320 Ignition/Distributor Engine Speed Input Circuit P0321 Ignition/Distributor Engine Speed Input Circuit Range/Performance P0322 Ignition/Distributor Engine Speed Input Circuit No Signal P0323 Ignition/Distributor Engine Speed Input Circuit Intermittent P0324 Knock Control System Error P0325 Knock Sensor 1 Circuit Bank 1 or Single Sensor P0326 Knock Sensor 1 Circuit Range/Performance Bank 1 or Single Sensor P0327 Knock Sensor 1 Circuit Low Bank 1 or Single Sensor Single Sensor P0328 Knock Sensor 1 Circuit High Bank 1 or Single Sensor P0329 Knock Sensor 1 Circuit Intermittent Bank 1 or Single Sensor P0320 Knock Sensor 3 Circuit Bank 1 P0320 Knock Sensor 3 Circuit Range/Performance Bank 1 P0321 Knock Sensor 3 Circuit Range/Performance Bank 1 P0322 Knock Sensor 3 Circuit High Bank 1 P0323 Knock Sensor 3 Circuit High Bank 1 P0334 Knock Sensor 2 Circuit Range/Performance Bank 2 P0335 Knock Sensor 2 Circuit Range/Performance Bank 2 P0336 Knock Sensor 2 Circuit Low Bank 2 P0337 Knock Sensor 2 Circuit Low Bank 2 P0338 Knock Sensor 2 Circuit Low Bank 2 P0339 Knock Sensor 2 Circuit Low Bank 2 P0330 Knock Sensor 2 Circuit Low Bank 2 P0331 Knock Sensor 2 Circuit Low Bank 2 P0333 Knock Sensor 2 Circuit High Bank 2 P0334 Knock Sensor 2 Circuit High Bank 2	P0318	Rough Road Sensor "A" Signal Circuit
P0321 Ignition/Distributor Engine Speed Input Circuit Range/Performance P0322 Ignition/Distributor Engine Speed Input Circuit No Signal P0323 Ignition/Distributor Engine Speed Input Circuit Intermittent P0324 Knock Control System Error P0325 Knock Sensor 1 Circuit Bank 1 or Single Sensor P0326 Knock Sensor 1 Circuit Range/Performance Bank 1 or Single Sensor P0327 Knock Sensor 1 Circuit Low Bank 1 or Single Sensor Single Sensor P0328 Knock Sensor 1 Circuit High Bank 1 or Single Sensor P0329 Knock Sensor 1 Circuit Intermittent Bank 1 or Single Sensor P0320 Knock Sensor 3 Circuit Bank 1 P0320 Knock Sensor 3 Circuit Bank 1 P0321 Knock Sensor 3 Circuit Range/Performance Bank 1 P0322 Knock Sensor 3 Circuit Low Bank 1 P0323 Knock Sensor 3 Circuit High Bank 1 P0324 Knock Sensor 3 Circuit High Bank 1 P0325 Knock Sensor 3 Circuit High Bank 1 P0336 Knock Sensor 2 Circuit Bank 2 P0331 Knock Sensor 2 Circuit Range/Performance Bank 2 P0332 Knock Sensor 2 Circuit Low Bank 2 P0333 Knock Sensor 2 Circuit Low Bank 2 P0334 Knock Sensor 2 Circuit High Bank 2 P0334 Knock Sensor 2 Circuit High Bank 2 P0334 Knock Sensor 2 Circuit High Bank 2	P0319	Rough Road Sensor "B" Signal Circuit
P0322 Ignition/Distributor Engine Speed Input Circuit No Signal P0323 Ignition/Distributor Engine Speed Input Circuit Intermittent P0324 Knock Control System Error P0325 Knock Sensor 1 Circuit Bank 1 or Single Sensor P0326 Knock Sensor 1 Circuit Range/Performance Bank 1 or Single Sensor P0327 Knock Sensor 1 Circuit Low Bank 1 or Single Sensor Single Sensor P0328 Knock Sensor 1 Circuit High Bank 1 or Single Sensor P0329 Knock Sensor 1 Circuit Intermittent Bank 1 or Single Sensor P0320 Knock Sensor 3 Circuit Bank 1 P0320 Knock Sensor 3 Circuit Range/Performance Bank 1 P0320 Knock Sensor 3 Circuit Low Bank 1 P0320 Knock Sensor 3 Circuit High Bank 1 P0321 Knock Sensor 3 Circuit Intermittent Bank 1 P0322 Knock Sensor 3 Circuit High Bank 1 P0333 Knock Sensor 2 Circuit Bank 2 P0331 Knock Sensor 2 Circuit Low Bank 2 P0333 Knock Sensor 2 Circuit High Bank 2 P0334 Knock Sensor 2 Circuit High Bank 2 P0335 Knock Sensor 2 Circuit High Bank 2 P0336 Knock Sensor 2 Circuit High Bank 2 P0337 Knock Sensor 2 Circuit High Bank 2 P0338 Knock Sensor 2 Circuit High Bank 2	P0320	Ignition/Distributor Engine Speed Input Circuit
P0323 Ignition/Distributor Engine Speed Input Circuit Intermittent P0324 Knock Control System Error P0325 Knock Sensor 1 Circuit Bank 1 or Single Sensor P0326 Knock Sensor 1 Circuit Range/Performance Bank 1 or Single Sensor P0327 Knock Sensor 1 Circuit Low Bank 1 or Single Sensor Single Sensor P0328 Knock Sensor 1 Circuit High Bank 1 or Single Sensor P0329 Knock Sensor 1 Circuit Intermittent Bank 1 or Single Sensor P0320 Knock Sensor 3 Circuit Bank 1 P0321 Knock Sensor 3 Circuit Bank 1 P0322 Knock Sensor 3 Circuit Range/Performance Bank 1 P0322 Knock Sensor 3 Circuit Low Bank 1 P0323 Knock Sensor 3 Circuit Intermittent Bank 1 P0325 Knock Sensor 3 Circuit Intermittent Bank 1 P0336 Knock Sensor 2 Circuit Bank 2 P0337 Knock Sensor 2 Circuit Range/Performance Bank 2 P0338 Knock Sensor 2 Circuit Low Bank 2 P0339 Knock Sensor 2 Circuit Low Bank 2 P0330 Knock Sensor 2 Circuit Low Bank 2 P0331 Knock Sensor 2 Circuit High Bank 2 P0333 Knock Sensor 2 Circuit High Bank 2 P0334 Knock Sensor 2 Circuit Intermittent Bank 2	P0321	Ignition/Distributor Engine Speed Input Circuit Range/Performance
P0324 Knock Control System Error P0325 Knock Sensor 1 Circuit Bank 1 or Single Sensor P0326 Knock Sensor 1 Circuit Range/Performance Bank 1 or Single Sensor P0327 Knock Sensor 1 Circuit Low Bank 1 or Single Sensor Single Sensor P0328 Knock Sensor 1 Circuit High Bank 1 or Single Sensor P0329 Knock Sensor 1 Circuit Intermittent Bank 1 or Single Sensor P0320 Knock Sensor 3 Circuit Bank 1 P0321 Knock Sensor 3 Circuit Range/Performance Bank 1 P0322 Knock Sensor 3 Circuit Low Bank 1 P0323 Knock Sensor 3 Circuit High Bank 1 P0324 Knock Sensor 3 Circuit High Bank 1 P0325 Knock Sensor 3 Circuit Intermittent Bank 1 P0326 Knock Sensor 3 Circuit Range/Performance Bank 2 P0330 Knock Sensor 2 Circuit Range/Performance Bank 2 P0331 Knock Sensor 2 Circuit Low Bank 2 P0333 Knock Sensor 2 Circuit High Bank 2 P0334 Knock Sensor 2 Circuit High Bank 2 P0334 Knock Sensor 2 Circuit High Bank 2	P0322	Ignition/Distributor Engine Speed Input Circuit No Signal
P0325 Knock Sensor 1 Circuit Bank 1 or Single Sensor P0326 Knock Sensor 1 Circuit Range/Performance Bank 1 or Single Sensor P0327 Knock Sensor 1 Circuit Low Bank 1 or Single Sensor Single Sensor P0328 Knock Sensor 1 Circuit High Bank 1 or Single Sensor P0329 Knock Sensor 1 Circuit Intermittent Bank 1 or Single Sensor P0320 Knock Sensor 3 Circuit Bank 1 P0321 Knock Sensor 3 Circuit Range/Performance Bank 1 P0322 Knock Sensor 3 Circuit Low Bank 1 P0323 Knock Sensor 3 Circuit High Bank 1 P0324 Knock Sensor 3 Circuit High Bank 1 P0325 Knock Sensor 3 Circuit Intermittent Bank 1 P0336 Knock Sensor 2 Circuit Range/Performance Bank 2 P0331 Knock Sensor 2 Circuit Range/Performance Bank 2 P0332 Knock Sensor 2 Circuit Low Bank 2 P0333 Knock Sensor 2 Circuit High Bank 2 P0334 Knock Sensor 2 Circuit High Bank 2	P0323	Ignition/Distributor Engine Speed Input Circuit Intermittent
P0326 Knock Sensor 1 Circuit Range/Performance Bank 1 or Single Sensor P0327 Knock Sensor 1 Circuit Low Bank 1 or Single Sensor Single Sensor P0328 Knock Sensor 1 Circuit High Bank 1 or Single Sensor P0329 Knock Sensor 1 Circuit Intermittent Bank 1 or Single Sensor P032A Knock Sensor 3 Circuit Bank 1 P032B Knock Sensor 3 Circuit Range/Performance Bank 1 P032C Knock Sensor 3 Circuit Low Bank 1 P032D Knock Sensor 3 Circuit High Bank 1 P032E Knock Sensor 3 Circuit Intermittent Bank 1 P0330 Knock Sensor 2 Circuit Bank 2 P0331 Knock Sensor 2 Circuit Range/Performance Bank 2 P0332 Knock Sensor 2 Circuit Low Bank 2 P0333 Knock Sensor 2 Circuit High Bank 2 P0334 Knock Sensor 2 Circuit High Bank 2 P0334 Knock Sensor 2 Circuit High Bank 2	P0324	Knock Control System Error
P0327 Knock Sensor 1 Circuit Low Bank 1 or Single Sensor Single Sensor P0328 Knock Sensor 1 Circuit High Bank 1 or Single Sensor P0329 Knock Sensor 1 Circuit Intermittent Bank 1 or Single Sensor P032A Knock Sensor 3 Circuit Bank 1 P032B Knock Sensor 3 Circuit Range/Performance Bank 1 P032C Knock Sensor 3 Circuit Low Bank 1 P032D Knock Sensor 3 Circuit High Bank 1 P032E Knock Sensor 3 Circuit Intermittent Bank 1 P0330 Knock Sensor 2 Circuit Bank 2 P0331 Knock Sensor 2 Circuit Range/Performance Bank 2 P0332 Knock Sensor 2 Circuit Low Bank 2 P0333 Knock Sensor 2 Circuit High Bank 2 P0334 Knock Sensor 2 Circuit High Bank 2 P0334 Knock Sensor 2 Circuit High Bank 2	P0325	Knock Sensor 1 Circuit Bank 1 or Single Sensor
P0328 Knock Sensor 1 Circuit High Bank 1 or Single Sensor P0329 Knock Sensor 1 Circuit Intermittent Bank 1 or Single Sensor P032A Knock Sensor 3 Circuit Bank 1 P032B Knock Sensor 3 Circuit Range/Performance Bank 1 P032C Knock Sensor 3 Circuit Low Bank 1 P032D Knock Sensor 3 Circuit High Bank 1 P032E Knock Sensor 3 Circuit Intermittent Bank 1 P0330 Knock Sensor 2 Circuit Bank 2 P0331 Knock Sensor 2 Circuit Range/Performance Bank 2 P0332 Knock Sensor 2 Circuit Low Bank 2 P0333 Knock Sensor 2 Circuit High Bank 2 P0334 Knock Sensor 2 Circuit High Bank 2 P0334 Knock Sensor 2 Circuit High Bank 2	P0326	Knock Sensor 1 Circuit Range/Performance Bank 1 or Single Sensor
P0329 Knock Sensor 1 Circuit Intermittent Bank 1 or Single Sensor P032A Knock Sensor 3 Circuit Bank 1 P032B Knock Sensor 3 Circuit Range/Performance Bank 1 P032C Knock Sensor 3 Circuit Low Bank 1 P032D Knock Sensor 3 Circuit High Bank 1 P032E Knock Sensor 3 Circuit Intermittent Bank 1 P0330 Knock Sensor 2 Circuit Bank 2 P0331 Knock Sensor 2 Circuit Range/Performance Bank 2 P0332 Knock Sensor 2 Circuit Low Bank 2 P0333 Knock Sensor 2 Circuit High Bank 2 P0334 Knock Sensor 2 Circuit High Bank 2 P0334 Knock Sensor 2 Circuit Intermittent Bank 2	P0327	Knock Sensor 1 Circuit Low Bank 1 or Single Sensor Single Sensor
P032A Knock Sensor 3 Circuit Bank 1 P032B Knock Sensor 3 Circuit Range/Performance Bank 1 P032C Knock Sensor 3 Circuit Low Bank 1 P032D Knock Sensor 3 Circuit High Bank 1 P032E Knock Sensor 3 Circuit Intermittent Bank 1 P0330 Knock Sensor 2 Circuit Bank 2 P0331 Knock Sensor 2 Circuit Range/Performance Bank 2 P0332 Knock Sensor 2 Circuit Low Bank 2 P0333 Knock Sensor 2 Circuit High Bank 2 P0334 Knock Sensor 2 Circuit High Bank 2 P0334 Knock Sensor 2 Circuit Intermittent Bank 2	P0328	Knock Sensor 1 Circuit High Bank 1 or Single Sensor
P032B Knock Sensor 3 Circuit Range/Performance Bank 1 P032C Knock Sensor 3 Circuit Low Bank 1 P032D Knock Sensor 3 Circuit High Bank 1 P032E Knock Sensor 3 Circuit Intermittent Bank 1 P0330 Knock Sensor 2 Circuit Bank 2 P0331 Knock Sensor 2 Circuit Range/Performance Bank 2 P0332 Knock Sensor 2 Circuit Low Bank 2 P0333 Knock Sensor 2 Circuit High Bank 2 P0334 Knock Sensor 2 Circuit Intermittent Bank 2	P0329	Knock Sensor 1 Circuit Intermittent Bank 1 or Single Sensor
P032C Knock Sensor 3 Circuit Low Bank 1  P032D Knock Sensor 3 Circuit High Bank 1  P032E Knock Sensor 3 Circuit Intermittent Bank 1  P0330 Knock Sensor 2 Circuit Bank 2  P0331 Knock Sensor 2 Circuit Range/Performance Bank 2  P0332 Knock Sensor 2 Circuit Low Bank 2  P0333 Knock Sensor 2 Circuit High Bank 2  P0334 Knock Sensor 2 Circuit Intermittent Bank 2	P032A	Knock Sensor 3 Circuit Bank 1
P032D Knock Sensor 3 Circuit High Bank 1 P032E Knock Sensor 3 Circuit Intermittent Bank 1 P0330 Knock Sensor 2 Circuit Bank 2 P0331 Knock Sensor 2 Circuit Range/Performance Bank 2 P0332 Knock Sensor 2 Circuit Low Bank 2 P0333 Knock Sensor 2 Circuit High Bank 2 P0334 Knock Sensor 2 Circuit Intermittent Bank 2	P032B	Knock Sensor 3 Circuit Range/Performance Bank 1
P032E Knock Sensor 3 Circuit Intermittent Bank 1 P0330 Knock Sensor 2 Circuit Bank 2 P0331 Knock Sensor 2 Circuit Range/Performance Bank 2 P0332 Knock Sensor 2 Circuit Low Bank 2 P0333 Knock Sensor 2 Circuit High Bank 2 P0334 Knock Sensor 2 Circuit Intermittent Bank 2	P032C	Knock Sensor 3 Circuit Low Bank 1
P0330 Knock Sensor 2 Circuit Bank 2 P0331 Knock Sensor 2 Circuit Range/Performance Bank 2 P0332 Knock Sensor 2 Circuit Low Bank 2 P0333 Knock Sensor 2 Circuit High Bank 2 P0334 Knock Sensor 2 Circuit Intermittent Bank 2	P032D	Knock Sensor 3 Circuit High Bank 1
P0331 Knock Sensor 2 Circuit Range/Performance Bank 2 P0332 Knock Sensor 2 Circuit Low Bank 2 P0333 Knock Sensor 2 Circuit High Bank 2 P0334 Knock Sensor 2 Circuit Intermittent Bank 2	P032E	Knock Sensor 3 Circuit Intermittent Bank 1
P0332 Knock Sensor 2 Circuit Low Bank 2 P0333 Knock Sensor 2 Circuit High Bank 2 P0334 Knock Sensor 2 Circuit Intermittent Bank 2	P0330	Knock Sensor 2 Circuit Bank 2
P0333 Knock Sensor 2 Circuit High Bank 2 P0334 Knock Sensor 2 Circuit Intermittent Bank 2	P0331	Knock Sensor 2 Circuit Range/Performance Bank 2
P0334 Knock Sensor 2 Circuit Intermittent Bank 2	P0332	Knock Sensor 2 Circuit Low Bank 2
	P0333	Knock Sensor 2 Circuit High Bank 2
P0335 Crankshaft Position Sensor "A" Circuit	P0334	Knock Sensor 2 Circuit Intermittent Bank 2
	P0335	Crankshaft Position Sensor "A" Circuit

P0336	Crankshaft Position Sensor "A" Circuit Range/Performance
P0337	Crankshaft Position Sensor "A" Circuit Low
P0338	Crankshaft Position Sensor "A" Circuit High
P0339	Crankshaft Position Sensor "A" Circuit Intermittent
P033A	Knock Sensor 4 Circuit Bank 2
P033B	Knock Sensor 4 Circuit Range/Performance Bank 2
P033C	Knock Sensor 4 Circuit Low Bank 2
P033D	Knock Sensor 4 Circuit High Bank 2
P033E	Knock Sensor 4 Circuit Intermittent Bank 2
P0340	Camshaft Position Sensor "A" Circuit Bank 1 or Single Sensor
P0341	Camshaft Position Sensor "A" Circuit Range/Performance Bank1 or Single Sensor
P0342	Camshaft Position Sensor "A" Circuit Low Bank 1 or Single Sensor
P0343	Camshaft Position Sensor "A" Circuit High Bank 1 or Single Sensor
P0344	Camshaft Position Sensor "A" Circuit Intermittent Bank 1 or Single Sensor
P0345	Camshaft Position Sensor "A" Circuit Bank 2
P0346	Camshaft Position Sensor "A" Circuit Range/Performance Bank 2
P0347	Camshaft Position Sensor "A" Circuit Low Bank 2
P0348	Camshaft Position Sensor "A" Circuit High Bank 2
P0349	Camshaft Position Sensor "A" Circuit Intermittent Bank 2
P0350	Ignition Coil Primary/Secondary Circuit
P0351	Ignition Coil "A" Primary/Secondary Circuit
P0352	Ignition Coil "B" Primary/Secondary Circuit
P0353	Ignition Coil "C" Primary/Secondary Circuit
P0354	Ignition Coil "D" Primary/Secondary Circuit
P0355	Ignition Coil "E" Primary/Secondary Circuit
P0356	Ignition Coil "F" Primary/Secondary Circuit
P0357	Ignition Coil "G" Primary/Secondary Circuit
P0358	Ignition Coil "H" Primary/Secondary Circuit
P0359	Ignition Coil "I" Primary/Secondary Circuit
P0360	Ignition Coil "J" Primary/Secondary Circuit
P0361	Ignition Coil "K" Primary/Secondary Circuit
P0362	Ignition Coil "L" Primary/Secondary Circuit
P0363	Misfire Detected - Fueling Disabled
P0365	Camshaft Position Sensor "B" Circuit Bank 1
P0366	Camshaft Position Sensor "B" Circuit Range/Performance Bank 1
P0367	Camshaft Position Sensor "B" Circuit Low Bank 1
P0368	Camshaft Position Sensor "B" Circuit High Bank 1
P0369	Camshaft Position Sensor "B" Circuit Intermittent Bank 1

P0370	Timing Reference High Resolution Signal "A"
P0371	Timing Reference High Resolution Signal "A" Too Many Pulses
P0372	Timing Reference High Resolution Signal "A" Too Few Pulses
P0373	Timing Reference High Resolution Signal "A" Intermittent/Erratic Pulses
P0374	Timing Reference High Resolution Signal "A" No Pulses
P0375	Timing Reference High Resolution Signal "B"
P0376	Timing Reference High Resolution Signal "B" Too Many Pulses
P0377	Timing Reference High Resolution Signal "B" Too Few Pulses
P0378	Timing Reference High Resolution Signal "B" Intermittent/Erratic Pulses
P0379	Timing Reference High Resolution Signal "B" No Pulses
P037D	Glow Plug Sense Circuit
P037E	Glow Plug Sense Circuit Low
P037F	Glow Plug Sense Circuit High
P0380	Glow Plug/Heater Circuit "A"
P0381	Glow Plug/Heater Indicator Circuit
P0382	Glow Plug/Heater Circuit "B"
P0383	Glow Plug Control Module Control Circuit Low
P0384	Glow Plug Control Module Control Circuit High
P0385	Crankshaft Position Sensor "B" Circuit
P0386	Crankshaft Position Sensor "B" Circuit Range/Performance
P0387	Crankshaft Position Sensor "B" Circuit Low
P0388	Crankshaft Position Sensor "B" Circuit High
P0389	Crankshaft Position Sensor "B" Circuit Intermittent
P0390	Camshaft Position Sensor "B" Circuit Bank 2
P0391	Camshaft Position Sensor "B" Circuit Range/Performance Bank 2
P0392	Camshaft Position Sensor "B" Circuit Low Bank 2
P0393	Camshaft Position Sensor "B" Circuit High Bank 2
P0394	Camshaft Position Sensor "B" Circuit Intermittent Bank 2
P0400	Exhaust Gas Recirculation "A" Flow
P0401	Exhaust Gas Recirculation "A" Flow Insufficient Detected
P0402	Exhaust Gas Recirculation "A" Flow Excessive Detected
P0403	Exhaust Gas Recirculation "A" Control Circuit
P0404	Exhaust Gas Recirculation "A" Control Circuit Range/Performance
P0405	Exhaust Gas Recirculation Sensor "A" Circuit Low
P0406	Exhaust Gas Recirculation Sensor "A" Circuit High
P0407	Exhaust Gas Recirculation Sensor "B" Circuit Low
P0408	Exhaust Gas Recirculation Sensor "B" Circuit High
P0409	Exhaust Gas Recirculation Sensor "A" Circuit

P040B Exhaust Gas Recirculation Temperature Sensor "A" Circuit Range/Performance P040C Exhaust Gas Recirculation Temperature Sensor "A" Circuit Range/Performance P040C Exhaust Gas Recirculation Temperature Sensor "A" Circuit Low P040D Exhaust Gas Recirculation Temperature Sensor "A" Circuit High P040E Exhaust Gas Recirculation Temperature Sensor "A" Circuit Intermittent/Erratic P040F Exhaust Gas Recirculation Temperature Sensor "A" Circuit Intermittent/Erratic P0410 Secondary Air Injection System P0411 Secondary Air Injection System Incorrect Flow Detected P0412 Secondary Air Injection System Switching Valve "A" Circuit Open P0413 Secondary Air Injection System Switching Valve "A" Circuit Open P0414 Secondary Air Injection System Switching Valve "B" Circuit Shorted P0415 Secondary Air Injection System Switching Valve "B" Circuit Shorted P0416 Secondary Air Injection System Switching Valve "B" Circuit Open P0417 Secondary Air Injection System Switching Valve "B" Circuit Shorted P0418 Secondary Air Injection System Switching Valve "B" Circuit Shorted P0419 Secondary Air Injection System Control "B" Circuit P0410 Secondary Air Injection System Control "B" Circuit P0411 Exhaust Gas Recirculation Temperature Sensor "B" Circuit Low P0412 Exhaust Gas Recirculation Temperature Sensor "B" Circuit Low P0413 Exhaust Gas Recirculation Temperature Sensor "B" Circuit High P0414 Exhaust Gas Recirculation Temperature Sensor "B" Circuit High P0415 Secondary Air Injection System Switching Valve "A" Circuit High P0416 Secondary Air Injection System Switching Valve "A" Circuit High P0417 Secondary Air Injection System Switching Valve "A" Circuit High P0418 Exhaust Gas Recirculation Temperature Sensor "B" Circuit High P0419 Exhaust Gas Recirculation Temperature Sensor "B" Circuit High P0410 Exhaust Gas Recirculation Temperature Sensor "B" Circuit High P0421 Warm Up Catalyst Efficiency Below Threshold Bank 1 P0422 Main Catalyst Efficiency Below Threshold Bank 1 P0423 Heated Catalyst Efficiency Below Threshold Bank 1 P0424 Heated Cat		
P040C Exhaust Gas Recirculation Temperature Sensor "A" Circuit Low P040D Exhaust Gas Recirculation Temperature Sensor "A" Circuit High P040E Exhaust Gas Recirculation Temperature Sensor "A" Circuit Intermittent/Erratic P040F Exhaust Gas Recirculation Temperature Sensor "A" Circuit Intermittent/Erratic P0410 Secondary Air Injection System P0411 Secondary Air Injection System Moreret Flow Detected P0412 Secondary Air Injection System Switching Valve "A" Circuit P0413 Secondary Air Injection System Switching Valve "A" Circuit Open P0414 Secondary Air Injection System Switching Valve "A" Circuit Shorted P0415 Secondary Air Injection System Switching Valve "B" Circuit P0416 Secondary Air Injection System Switching Valve "B" Circuit Open P0417 Secondary Air Injection System Switching Valve "B" Circuit Shorted P0418 Secondary Air Injection System Control "A" Circuit P0419 Secondary Air Injection System Control "B" Circuit P0419 Secondary Air Injection System Control "B" Circuit P0410 Exhaust Gas Recirculation Temperature Sensor "B" Circuit Range/Performance P0410 Exhaust Gas Recirculation Temperature Sensor "B" Circuit Low P0410 Exhaust Gas Recirculation Temperature Sensor "B" Circuit High P0411 Exhaust Gas Recirculation Temperature Sensor "B" Circuit Intermittent/Erratic P0412 Exhaust Gas Recirculation Temperature Sensor "B" Circuit Low P0413 Secondary Air Injection System Switching Valve "A" Circuit Intermittent/Erratic P0416 Secondary Air Injection System Switching Valve "A" Circuit High P0417 Secondary Air Injection System Switching Valve "A" Circuit Intermittent/Erratic P0418 Sexual Gas Recirculation Temperature Sensor "B" Circuit Intermittent/Erratic P0419 Secondary Air Injection System Switching Valve "A" Circuit Bank 1 P0420 Catalyst System Efficiency Below Threshold Bank 1 P0421 Warm Up Catalyst Efficiency Below Threshold Bank 1 P0422 Main Catalyst Efficiency Below Threshold Bank 1 P0423 Heated Catalyst Temperature Sensor Circuit Range/Performance Bank 1 Sensor 1 P0426 Catalyst Temperature Sensor Circuit Bank	P040A	Exhaust Gas Recirculation Temperature Sensor "A" Circuit
P040D Exhaust Gas Recirculation Temperature Sensor "A" Circuit High P040E Exhaust Gas Recirculation Temperature Sensor "A" Circuit Intermittent/Erratic P040F Exhaust Gas Recirculation Temperature Sensor "A" Circuit Intermittent/Erratic P0410 Secondary Air Injection System P0411 Secondary Air Injection System Incorrect Flow Detected P0412 Secondary Air Injection System Switching Valve "A" Circuit P0413 Secondary Air Injection System Switching Valve "A" Circuit Open P0414 Secondary Air Injection System Switching Valve "A" Circuit Shorted P0415 Secondary Air Injection System Switching Valve "B" Circuit P0416 Secondary Air Injection System Switching Valve "B" Circuit Shorted P0417 Secondary Air Injection System Switching Valve "B" Circuit Shorted P0418 Secondary Air Injection System Switching Valve "B" Circuit Shorted P0419 Secondary Air Injection System Control "A" Circuit P0419 Secondary Air Injection System Control "B" Circuit P0419 Secondary Air Injection System Control "B" Circuit P0410 Exhaust Gas Recirculation Temperature Sensor "B" Circuit Range/Performance P0410 Exhaust Gas Recirculation Temperature Sensor "B" Circuit Low P0410 Exhaust Gas Recirculation Temperature Sensor "B" Circuit High P041E Exhaust Gas Recirculation Temperature Sensor "B" Circuit Intermittent/Erratic P041F Secondary Air Injection System Switching Valve "A" Circuit Low P0420 Catalyst System Efficiency Below Threshold Bank 1 P0421 Warm Up Catalyst Efficiency Below Threshold Bank 1 P0422 Main Catalyst Efficiency Below Threshold Bank 1 P0423 Heated Catalyst Efficiency Below Threshold Bank 1 P0424 Heated Catalyst Efficiency Below Threshold Bank 1 P0425 Catalyst Temperature Sensor Circuit Range/Performance Bank 1 Sensor 1 P0426 Catalyst Temperature Sensor Circuit Bank 1 P0427 Catalyst Temperature Sensor Circuit Bank 1 P0428 Catalyst Temperature Sensor Circuit Bank 1 P0429 Catalyst Heater Control Circuit Bank 1 P0420 Catalyst Temperature Sensor Circuit Bank 1 P0421 Secondary Heater Control Circuit Bank 1 P0422 Catalyst Temperature Sensor Circ	P040B	Exhaust Gas Recirculation Temperature Sensor "A" Circuit Range/Performance
P040E Exhaust Gas Recirculation Temperature Sensor "A" Circuit Intermittent/Erratic P040F Exhaust Gas Recirculation Temperature Sensor "A" Circuit Intermittent/Erratic P0410 Secondary Air Injection System P0411 Secondary Air Injection System Incorrect Flow Detected P0412 Secondary Air Injection System Switching Valve "A" Circuit P0413 Secondary Air Injection System Switching Valve "A" Circuit Open P0414 Secondary Air Injection System Switching Valve "A" Circuit Shorted P0415 Secondary Air Injection System Switching Valve "B" Circuit Open P0416 Secondary Air Injection System Switching Valve "B" Circuit Open P0417 Secondary Air Injection System Switching Valve "B" Circuit Open P0417 Secondary Air Injection System Switching Valve "B" Circuit Shorted P0418 Secondary Air Injection System Control "A" Circuit P0419 Secondary Air Injection System Control "A" Circuit P0410 Secondary Air Injection System Control "B" Circuit P0411 Exhaust Gas Recirculation Temperature Sensor "B" Circuit Range/Performance P041C Exhaust Gas Recirculation Temperature Sensor "B" Circuit Low P0410 Exhaust Gas Recirculation Temperature Sensor "B" Circuit Low P0411 Exhaust Gas Recirculation Temperature Sensor "B" Circuit Intermittent/Erratic P041F Secondary Air Injection System Switching Valve "A" Circuit Low P0420 Catalyst System Efficiency Below Threshold Bank 1 P0421 Warm Up Catalyst Efficiency Below Threshold Bank 1 P0422 Main Catalyst Efficiency Below Threshold Bank 1 P0423 Heated Catalyst Efficiency Below Threshold Bank 1 P0424 Heated Catalyst Efficiency Below Threshold Bank 1 P0425 Catalyst Temperature Sensor Circuit Range/Performance Bank 1 Sensor 1 P0426 Catalyst Temperature Sensor Circuit Range/Performance Bank 1 Sensor 1 P0427 Catalyst Temperature Sensor Circuit Range/Performance Bank 1 Sensor 1 P0428 Catalyst Temperature Sensor Circuit Bank 1 Sensor 2 P0429 Catalyst Temperature Sensor Circuit Range/Performance Bank 1 Sensor 2 P0420 Catalyst Temperature Sensor Circuit Range/Performance Bank 1 Sensor 2 P0421 Catalyst Temperature Sensor	P040C	Exhaust Gas Recirculation Temperature Sensor "A" Circuit Low
P040F Exhaust Gas Recirculation Temperature Sensor "A"/"B" Correlation P0410 Secondary Air Injection System P0411 Secondary Air Injection System Incorrect Flow Detected P0412 Secondary Air Injection System Switching Valve "A" Circuit Open P0413 Secondary Air Injection System Switching Valve "A" Circuit Open P0414 Secondary Air Injection System Switching Valve "A" Circuit Shorted P0415 Secondary Air Injection System Switching Valve "B" Circuit Open P0416 Secondary Air Injection System Switching Valve "B" Circuit Open P0417 Secondary Air Injection System Switching Valve "B" Circuit Open P0418 Secondary Air Injection System Switching Valve "B" Circuit Shorted P0419 Secondary Air Injection System Control "A" Circuit P0419 Secondary Air Injection System Control "B" Circuit P0410 Secondary Air Injection System Control "B" Circuit P0411 Exhaust Gas Recirculation Temperature Sensor "B" Circuit Range/Performance P0410 Exhaust Gas Recirculation Temperature Sensor "B" Circuit Low P0410 Exhaust Gas Recirculation Temperature Sensor "B" Circuit High P0411 Exhaust Gas Recirculation Temperature Sensor "B" Circuit Intermittent/Erratic P0415 Secondary Air Injection System Switching Valve "A" Circuit Low P0410 Catalyst System Efficiency Below Threshold Bank 1 P0421 Warm Up Catalyst Efficiency Below Threshold Bank 1 P0422 Main Catalyst Efficiency Below Threshold Bank 1 P0423 Heated Catalyst Efficiency Below Threshold Bank 1 P0424 Heated Catalyst Efficiency Below Threshold Bank 1 P0425 Catalyst Temperature Sensor Circuit Bank 1 Sensor 1 P0426 Catalyst Temperature Sensor Circuit Bank 1 Sensor 1 P0427 Catalyst Temperature Sensor Circuit Bank 1 Sensor 1 P0428 Catalyst Temperature Sensor Circuit Range/Performance Bank 1 Sensor 1 P0429 Catalyst Temperature Sensor Circuit Bank 1 Sensor 2 P0420 Catalyst Temperature Sensor Circuit Bank 1 Sensor 2 P0421 Catalyst Temperature Sensor Circuit Bank 1 Sensor 2 P0422 Catalyst Temperature Sensor Circuit Bank 1 Sensor 2 P0422 Catalyst Temperature Sensor Circuit Bank 1 Sensor 2 P0425 Exhaust Gas Reci	P040D	Exhaust Gas Recirculation Temperature Sensor "A" Circuit High
P0410 Secondary Air Injection System P0411 Secondary Air Injection System Incorrect Flow Detected P0412 Secondary Air Injection System Switching Valve "A" Circuit P0413 Secondary Air Injection System Switching Valve "A" Circuit Open P0414 Secondary Air Injection System Switching Valve "A" Circuit Shorted P0415 Secondary Air Injection System Switching Valve "B" Circuit Shorted P0416 Secondary Air Injection System Switching Valve "B" Circuit Open P0417 Secondary Air Injection System Switching Valve "B" Circuit Open P0418 Secondary Air Injection System Switching Valve "B" Circuit Shorted P0418 Secondary Air Injection System Control "A" Circuit P0419 Secondary Air Injection System Control "B" Circuit P0410 Secondary Air Injection System Control "B" Circuit P0411 Exhaust Gas Recirculation Temperature Sensor "B" Circuit Range/Performance P0410 Exhaust Gas Recirculation Temperature Sensor "B" Circuit High P0411 Exhaust Gas Recirculation Temperature Sensor "B" Circuit High P0412 Exhaust Gas Recirculation Temperature Sensor "B" Circuit Intermittent/Erratic P0415 Secondary Air Injection System Switching Valve "A" Circuit Low P0416 Exhaust Gas Recirculation Temperature Sensor "B" Circuit Intermittent/Erratic P0417 Secondary Air Injection System Switching Valve "A" Circuit Low P0418 Exhaust Gas Recirculation Temperature Sensor "B" Circuit Low P0420 Catalyst System Efficiency Below Threshold Bank 1 P0421 Warm Up Catalyst Efficiency Below Threshold Bank 1 P0422 Main Catalyst Efficiency Below Threshold Bank 1 P0423 Heated Catalyst Efficiency Below Threshold Bank 1 P0424 Heated Catalyst Temperature Sensor Circuit Bank 1 Sensor 1 P0426 Catalyst Temperature Sensor Circuit Bank 1 Sensor 1 P0427 Catalyst Temperature Sensor Circuit Bank 1 Sensor 1 P0428 Catalyst Temperature Sensor Circuit Bank 1 Sensor 2 P0429 Catalyst Temperature Sensor Circuit Bank 1 Sensor 2 P0420 Catalyst Temperature Sensor Circuit Bank 1 Sensor 2 P0421 Catalyst Temperature Sensor Circuit Bank 1 Sensor 2 P0422 Catalyst Temperature Sensor Circuit High Bank 1 Sen	P040E	Exhaust Gas Recirculation Temperature Sensor "A" Circuit Intermittent/Erratic
P0411 Secondary Air Injection System Incorrect Flow Detected P0412 Secondary Air Injection System Switching Valve "A" Circuit P0413 Secondary Air Injection System Switching Valve "A" Circuit Open P0414 Secondary Air Injection System Switching Valve "A" Circuit Shorted P0415 Secondary Air Injection System Switching Valve "B" Circuit P0416 Secondary Air Injection System Switching Valve "B" Circuit Open P0417 Secondary Air Injection System Switching Valve "B" Circuit Shorted P0418 Secondary Air Injection System Switching Valve "B" Circuit Shorted P0419 Secondary Air Injection System Control "A" Circuit P0419 Secondary Air Injection System Control "B" Circuit P0410 Secondary Air Injection System Control "B" Circuit P0411 Exhaust Gas Recirculation Temperature Sensor "B" Circuit Range/Performance P0410 Exhaust Gas Recirculation Temperature Sensor "B" Circuit Low P0410 Exhaust Gas Recirculation Temperature Sensor "B" Circuit Low P0410 Exhaust Gas Recirculation Temperature Sensor "B" Circuit Low P0410 Exhaust Gas Recirculation Temperature Sensor "B" Circuit Intermittent/Erratic P0417 Secondary Air Injection System Switching Valve "A" Circuit Low P0420 Catalyst System Efficiency Below Threshold Bank 1 P0421 Warm Up Catalyst Efficiency Below Threshold Bank 1 P0422 Main Catalyst Efficiency Below Threshold Bank 1 P0423 Heated Catalyst Efficiency Below Threshold Bank 1 P0424 Heated Catalyst Temperature Sensor Circuit Bank 1 Sensor 1 P0425 Catalyst Temperature Sensor Circuit Bank 1 Sensor 1 P0426 Catalyst Temperature Sensor Circuit Bank 1 Sensor 1 P0427 Catalyst Temperature Sensor Circuit Bank 1 Sensor 1 P0428 Catalyst Temperature Sensor Circuit Bank 1 Sensor 2 P0429 Catalyst Temperature Sensor Circuit Bank 1 Sensor 2 P0420 Catalyst Temperature Sensor Circuit Bank 1 Sensor 2 P0421 Catalyst Temperature Sensor Circuit Bank 1 Sensor 2 P0422 Catalyst Temperature Sensor Circuit Bank 1 Sensor 2 P0422 Catalyst Temperature Sensor Circuit High Bank 1 Sensor 2 P0422 Catalyst Temperature Sensor Circuit High Bank 1 Sensor 2 P0422 Exhaus	P040F	Exhaust Gas Recirculation Temperature Sensor "A"/"B" Correlation
P0412 Secondary Air Injection System Switching Valve "A" Circuit P0413 Secondary Air Injection System Switching Valve "A" Circuit Open P0414 Secondary Air Injection System Switching Valve "A" Circuit Shorted P0415 Secondary Air Injection System Switching Valve "B" Circuit P0416 Secondary Air Injection System Switching Valve "B" Circuit Open P0417 Secondary Air Injection System Switching Valve "B" Circuit Shorted P0418 Secondary Air Injection System Control "A" Circuit P0419 Secondary Air Injection System Control "A" Circuit P0410 Secondary Air Injection System Control "B" Circuit P0411 Exhaust Gas Recirculation Temperature Sensor "B" Circuit P0412 Exhaust Gas Recirculation Temperature Sensor "B" Circuit Range/Performance P0416 Exhaust Gas Recirculation Temperature Sensor "B" Circuit Low P0410 Exhaust Gas Recirculation Temperature Sensor "B" Circuit High P041E Exhaust Gas Recirculation Temperature Sensor "B" Circuit Intermittent/Erratic P041F Secondary Air Injection System Switching Valve "A" Circuit Low P0420 Catalyst System Efficiency Below Threshold Bank 1 P0421 Warm Up Catalyst Efficiency Below Threshold Bank 1 P0422 Main Catalyst Efficiency Below Threshold Bank 1 P0423 Heated Catalyst Efficiency Below Threshold Bank 1 P0424 Heated Catalyst Efficiency Below Threshold Bank 1 P0425 Catalyst Temperature Sensor Circuit Bank 1 Sensor 1 P0426 Catalyst Temperature Sensor Circuit Bank 1 Sensor 1 P0427 Catalyst Temperature Sensor Circuit Bank 1 Sensor 1 P0428 Catalyst Temperature Sensor Circuit Bank 1 Sensor 1 P0429 Catalyst Temperature Sensor Circuit Bank 1 Sensor 2 P0420 Catalyst Temperature Sensor Circuit Bank 1 Sensor 2 P0421 Catalyst Temperature Sensor Circuit Bank 1 Sensor 2 P0422 Catalyst Temperature Sensor Circuit Bank 1 Sensor 2 P0423 Catalyst Temperature Sensor Circuit High Bank 1 Sensor 2 P0424 Catalyst Temperature Sensor Circuit Bank 1 Sensor 2 P0425 Catalyst Temperature Sensor Circuit High Bank 1 Sensor 2 P0426 Catalyst Temperature Sensor Circuit High Bank 1 Sensor 2 P0427 Catalyst Temperature Sensor Cir	P0410	Secondary Air Injection System
P0413 Secondary Air Injection System Switching Valve "A" Circuit Open P0414 Secondary Air Injection System Switching Valve "A" Circuit Shorted P0415 Secondary Air Injection System Switching Valve "B" Circuit P0416 Secondary Air Injection System Switching Valve "B" Circuit Open P0417 Secondary Air Injection System Switching Valve "B" Circuit Shorted P0418 Secondary Air Injection System Control "A" Circuit P0419 Secondary Air Injection System Control "B" Circuit P0410 Exhaust Gas Recirculation Temperature Sensor "B" Circuit P0411 Exhaust Gas Recirculation Temperature Sensor "B" Circuit Range/Performance P0411 Exhaust Gas Recirculation Temperature Sensor "B" Circuit Low P0410 Exhaust Gas Recirculation Temperature Sensor "B" Circuit High P0411 Exhaust Gas Recirculation Temperature Sensor "B" Circuit Intermittent/Erratic P0415 Secondary Air Injection System Switching Valve "A" Circuit Low P0416 Exhaust Gas Recirculation Temperature Sensor "B" Circuit Intermittent/Erratic P0417 Secondary Air Injection System Switching Valve "A" Circuit Low P0420 Catalyst System Efficiency Below Threshold Bank 1 P0421 Warm Up Catalyst Efficiency Below Threshold Bank 1 P0422 Main Catalyst Efficiency Below Threshold Bank 1 P0423 Heated Catalyst Efficiency Below Threshold Bank 1 P0424 Heated Catalyst Efficiency Below Threshold Bank 1 P0425 Catalyst Temperature Sensor Circuit Bank 1 Sensor 1 P0426 Catalyst Temperature Sensor Circuit Range/Performance Bank 1 Sensor 1 P0427 Catalyst Temperature Sensor Circuit Bank 1 Sensor 1 P0428 Catalyst Temperature Sensor Circuit Bank 1 Sensor 1 P0429 Catalyst Temperature Sensor Circuit Bank 1 Sensor 2 P0420 Catalyst Temperature Sensor Circuit Bank 1 Sensor 2 P0421 Catalyst Temperature Sensor Circuit Bank 1 Sensor 2 P0422 Catalyst Temperature Sensor Circuit Bank 1 Sensor 2 P0423 Exhaust Gas Recirculation "A" Control Stuck Open	P0411	Secondary Air Injection System Incorrect Flow Detected
P0414 Secondary Air Injection System Switching Valve "A" Circuit Shorted P0415 Secondary Air Injection System Switching Valve "B" Circuit P0416 Secondary Air Injection System Switching Valve "B" Circuit Open P0417 Secondary Air Injection System Switching Valve "B" Circuit Shorted P0418 Secondary Air Injection System Control "A" Circuit P0419 Secondary Air Injection System Control "B" Circuit P0410 Secondary Air Injection System Control "B" Circuit P0411 Exhaust Gas Recirculation Temperature Sensor "B" Circuit Range/Performance P0410 Exhaust Gas Recirculation Temperature Sensor "B" Circuit Low P04110 Exhaust Gas Recirculation Temperature Sensor "B" Circuit High P04111 Exhaust Gas Recirculation Temperature Sensor "B" Circuit Intermittent/Erratic P04112 Exhaust Gas Recirculation Temperature Sensor "B" Circuit Intermittent/Erratic P04115 Secondary Air Injection System Switching Valve "A" Circuit Low P0420 Catalyst System Efficiency Below Threshold Bank 1 P0421 Warm Up Catalyst Efficiency Below Threshold Bank 1 P0422 Main Catalyst Efficiency Below Threshold Bank 1 P0423 Heated Catalyst Efficiency Below Threshold Bank 1 P0424 Heated Catalyst Temperature Below Threshold Bank 1 P0425 Catalyst Temperature Sensor Circuit Range/Performance Bank 1 Sensor 1 P0426 Catalyst Temperature Sensor Circuit Bank 1 Sensor 1 P0427 Catalyst Temperature Sensor Circuit Bank 1 Sensor 1 P0428 Catalyst Temperature Sensor Circuit Bank 1 Sensor 1 P0429 Catalyst Temperature Sensor Circuit Bank 1 Sensor 2 P0420 Catalyst Temperature Sensor Circuit Bank 1 Sensor 2 P0421 Catalyst Temperature Sensor Circuit Bank 1 Sensor 2 P0422 Catalyst Temperature Sensor Circuit Bank 1 Sensor 2 P0423 Exhaust Gas Recirculation "A" Control Stuck Open	P0412	Secondary Air Injection System Switching Valve "A" Circuit
P0415 Secondary Air Injection System Switching Valve "B" Circuit P0416 Secondary Air Injection System Switching Valve "B" Circuit Open P0417 Secondary Air Injection System Switching Valve "B" Circuit Shorted P0418 Secondary Air Injection System Control "A" Circuit P0419 Secondary Air Injection System Control "B" Circuit P0419 Secondary Air Injection System Control "B" Circuit P0410 Exhaust Gas Recirculation Temperature Sensor "B" Circuit Range/Performance P0411 Exhaust Gas Recirculation Temperature Sensor "B" Circuit Range/Performance P0412 Exhaust Gas Recirculation Temperature Sensor "B" Circuit Low P0413 Exhaust Gas Recirculation Temperature Sensor "B" Circuit High P0414 Exhaust Gas Recirculation Temperature Sensor "B" Circuit High P0415 Exhaust Gas Recirculation Temperature Sensor "B" Circuit Intermittent/Erratic P0416 Secondary Air Injection System Switching Valve "A" Circuit Low P0420 Catalyst System Efficiency Below Threshold Bank 1 P0421 Warm Up Catalyst Efficiency Below Threshold Bank 1 P0422 Main Catalyst Efficiency Below Threshold Bank 1 P0423 Heated Catalyst Efficiency Below Threshold Bank 1 P0424 Heated Catalyst Temperature Below Threshold Bank 1 P0425 Catalyst Temperature Sensor Circuit Bank 1 Sensor 1 P0426 Catalyst Temperature Sensor Circuit Bank 1 Sensor 1 P0427 Catalyst Temperature Sensor Circuit Bank 1 Sensor 1 P0428 Catalyst Temperature Sensor Circuit Bank 1 Sensor 1 P0429 Catalyst Temperature Sensor Circuit Bank 1 Sensor 2 P0429 Catalyst Temperature Sensor Circuit Bank 1 Sensor 2 P0420 Catalyst Temperature Sensor Circuit Bank 1 Sensor 2 P0421 Catalyst Temperature Sensor Circuit Bank 1 Sensor 2 P0422 Catalyst Temperature Sensor Circuit Bank 1 Sensor 2 P0423 Catalyst Temperature Sensor Circuit High Bank 1 Sensor 2 P0424 Catalyst Temperature Sensor Circuit High Bank 1 Sensor 2 P0425 Catalyst Temperature Sensor Circuit High Bank 1 Sensor 2 P0426 Catalyst Temperature Sensor Circuit High Bank 1 Sensor 2 P0427 Catalyst Temperature Sensor Circuit High Bank 1 Sensor 2 P0428 Exhaust Gas Recirculation	P0413	Secondary Air Injection System Switching Valve "A" Circuit Open
P0416 Secondary Air Injection System Switching Valve "B" Circuit Open P0417 Secondary Air Injection System Switching Valve "B" Circuit Shorted P0418 Secondary Air Injection System Control "A" Circuit P0419 Secondary Air Injection System Control "B" Circuit P0419 Secondary Air Injection System Control "B" Circuit P041A Exhaust Gas Recirculation Temperature Sensor "B" Circuit P041B Exhaust Gas Recirculation Temperature Sensor "B" Circuit Range/Performance P041C Exhaust Gas Recirculation Temperature Sensor "B" Circuit Low P041D Exhaust Gas Recirculation Temperature Sensor "B" Circuit High P041E Exhaust Gas Recirculation Temperature Sensor "B" Circuit Intermittent/Erratic P041F Secondary Air Injection System Switching Valve "A" Circuit Low P0420 Catalyst System Efficiency Below Threshold Bank 1 P0421 Warm Up Catalyst Efficiency Below Threshold Bank 1 P0422 Main Catalyst Efficiency Below Threshold Bank 1 P0423 Heated Catalyst Efficiency Below Threshold Bank 1 P0424 Heated Catalyst Temperature Below Threshold Bank 1 P0425 Catalyst Temperature Sensor Circuit Bank 1 Sensor 1 P0426 Catalyst Temperature Sensor Circuit Range/Performance Bank 1 Sensor 1 P0427 Catalyst Temperature Sensor Circuit Low Bank 1 Sensor 1 P0428 Catalyst Temperature Sensor Circuit Bank 1 Sensor 1 P0429 Catalyst Temperature Sensor Circuit Bank 1 Sensor 2 P0429 Catalyst Temperature Sensor Circuit Bank 1 Sensor 2 P0420 Catalyst Temperature Sensor Circuit Bank 1 Sensor 2 P0421 Catalyst Temperature Sensor Circuit Bank 1 Sensor 2 P0422 Catalyst Temperature Sensor Circuit Bank 1 Sensor 2 P0423 Catalyst Temperature Sensor Circuit Low Bank 1 Sensor 2 P0424 Catalyst Temperature Sensor Circuit Bank 1 Sensor 2 P0425 Catalyst Temperature Sensor Circuit Bank 1 Sensor 2 P0426 Catalyst Temperature Sensor Circuit High Bank 1 Sensor 2 P0427 Catalyst Temperature Sensor Circuit High Bank 1 Sensor 2 P0428 Catalyst Temperature Sensor Circuit High Bank 1 Sensor 2 P0429 Catalyst Temperature Sensor Circuit High Bank 1 Sensor 2	P0414	Secondary Air Injection System Switching Valve "A" Circuit Shorted
P0417 Secondary Air Injection System Switching Valve "B" Circuit Shorted P0418 Secondary Air Injection System Control "A" Circuit P0419 Secondary Air Injection System Control "B" Circuit P041A Exhaust Gas Recirculation Temperature Sensor "B" Circuit Range/Performance P041B Exhaust Gas Recirculation Temperature Sensor "B" Circuit Range/Performance P041C Exhaust Gas Recirculation Temperature Sensor "B" Circuit Low P041D Exhaust Gas Recirculation Temperature Sensor "B" Circuit High P041E Exhaust Gas Recirculation Temperature Sensor "B" Circuit Intermittent/Erratic P041F Secondary Air Injection System Switching Valve "A" Circuit Low P0420 Catalyst System Efficiency Below Threshold Bank 1 P0421 Warm Up Catalyst Efficiency Below Threshold Bank 1 P0422 Main Catalyst Efficiency Below Threshold Bank 1 P0423 Heated Catalyst Efficiency Below Threshold Bank 1 P0424 Heated Catalyst Efficiency Below Threshold Bank 1 P0425 Catalyst Temperature Sensor Circuit Bank 1 Sensor 1 P0426 Catalyst Temperature Sensor Circuit Range/Performance Bank 1 Sensor 1 P0427 Catalyst Temperature Sensor Circuit High Bank 1 Sensor 1 P0428 Catalyst Temperature Sensor Circuit Bank 1 P0429 Catalyst Temperature Sensor Circuit Bank 1 P0420 Catalyst Temperature Sensor Circuit Bank 1 P0421 Catalyst Temperature Sensor Circuit Bank 1 P0422 Catalyst Temperature Sensor Circuit Bank 1 P0423 Catalyst Temperature Sensor Circuit Bank 1 P0424 Catalyst Temperature Sensor Circuit Bank 1 P0425 Catalyst Temperature Sensor Circuit Bank 1 P0426 Catalyst Temperature Sensor Circuit Bank 1 P0427 Catalyst Temperature Sensor Circuit Bank 1 P0428 Catalyst Temperature Sensor Circuit Bank 1 P0429 Catalyst Temperature Sensor Circuit Bank 1 P0420 Catalyst Temperature Sensor Circuit Bank 1 P0421 Catalyst Temperature Sensor Circuit Bank 1 P0422 Catalyst Temperature Sensor Circuit Bank 1 P0423 Catalyst Temperature Sensor Circuit Bank 1 P0424 Catalyst Temperature Sensor Circuit Bank 1 P0425 Catalyst Temperature Sensor Circuit Bank 1 P0446 Catalyst Temperature Sensor Circuit Bank 1 P0	P0415	Secondary Air Injection System Switching Valve "B" Circuit
P0418 Secondary Air Injection System Control "A" Circuit P0419 Secondary Air Injection System Control "B" Circuit P041A Exhaust Gas Recirculation Temperature Sensor "B" Circuit Range/Performance P041B Exhaust Gas Recirculation Temperature Sensor "B" Circuit Range/Performance P041C Exhaust Gas Recirculation Temperature Sensor "B" Circuit Low P041D Exhaust Gas Recirculation Temperature Sensor "B" Circuit High P041E Exhaust Gas Recirculation Temperature Sensor "B" Circuit Intermittent/Erratic P041F Secondary Air Injection System Switching Valve "A" Circuit Low P0420 Catalyst System Efficiency Below Threshold Bank 1 P0421 Warm Up Catalyst Efficiency Below Threshold Bank 1 P0422 Main Catalyst Efficiency Below Threshold Bank 1 P0423 Heated Catalyst Efficiency Below Threshold Bank 1 P0424 Heated Catalyst Temperature Below Threshold Bank 1 P0425 Catalyst Temperature Sensor Circuit Bank 1 Sensor 1 P0426 Catalyst Temperature Sensor Circuit Range/Performance Bank 1 Sensor 1 P0427 Catalyst Temperature Sensor Circuit Low Bank 1 Sensor 1 P0428 Catalyst Temperature Sensor Circuit High Bank 1 Sensor 1 P0429 Catalyst Temperature Sensor Circuit Bank 1 P0420 Catalyst Temperature Sensor Circuit Bank 1 P0421 Catalyst Temperature Sensor Circuit Bank 1 P0422 Catalyst Temperature Sensor Circuit Bank 1 P0423 Catalyst Temperature Sensor Circuit Bank 1 P0424 Catalyst Temperature Sensor Circuit Bank 1 P0425 Catalyst Temperature Sensor Circuit Bank 1 P0426 Catalyst Temperature Sensor Circuit Bank 1 P0427 Catalyst Temperature Sensor Circuit Bank 1 P0428 Catalyst Temperature Sensor Circuit Bank 1 P0429 Catalyst Temperature Sensor Circuit Bank 1 P0420 Catalyst Temperature Sensor Circuit Bank 1 P0421 Catalyst Temperature Sensor Circuit Bank 1 P0422 Catalyst Temperature Sensor Circuit Bank 1 P0423 Catalyst Temperature Sensor Circuit Bank 1 P0444 Catalyst Temperature Sensor Circuit Bank 1 P0445 Catalyst Temperature Sensor Circuit Bank 1 P0446 Catalyst Temperature Sensor Circuit Bank 1 P0447 Catalyst Temperature Sensor Circuit Bank 1 P0448 Cataly	P0416	Secondary Air Injection System Switching Valve "B" Circuit Open
P0419 Secondary Air Injection System Control "B" Circuit P041A Exhaust Gas Recirculation Temperature Sensor "B" Circuit Range/Performance P041B Exhaust Gas Recirculation Temperature Sensor "B" Circuit Range/Performance P041C Exhaust Gas Recirculation Temperature Sensor "B" Circuit Low P041D Exhaust Gas Recirculation Temperature Sensor "B" Circuit High P041E Exhaust Gas Recirculation Temperature Sensor "B" Circuit Intermittent/Erratic P041F Secondary Air Injection System Switching Valve "A" Circuit Low P0420 Catalyst System Efficiency Below Threshold Bank 1 P0421 Warm Up Catalyst Efficiency Below Threshold Bank 1 P0422 Main Catalyst Efficiency Below Threshold Bank 1 P0423 Heated Catalyst Efficiency Below Threshold Bank 1 P0424 Heated Catalyst Temperature Below Threshold Bank 1 P0425 Catalyst Temperature Sensor Circuit Bank 1 Sensor 1 P0426 Catalyst Temperature Sensor Circuit Low Bank 1 Sensor 1 P0427 Catalyst Temperature Sensor Circuit Low Bank 1 Sensor 1 P0428 Catalyst Temperature Sensor Circuit High Bank 1 Sensor 1 P0429 Catalyst Temperature Sensor Circuit Bank 1 P042A Catalyst Temperature Sensor Circuit Bank 1 Sensor 2 P042B Catalyst Temperature Sensor Circuit Range/Performance Bank 1 Sensor 2 P042C Catalyst Temperature Sensor Circuit Range/Performance Bank 1 Sensor 2 P042C Catalyst Temperature Sensor Circuit Low Bank 1 Sensor 2 P042C Catalyst Temperature Sensor Circuit High Bank 1 Sensor 2 P042C Catalyst Temperature Sensor Circuit High Bank 1 Sensor 2 P042C Catalyst Temperature Sensor Circuit High Bank 1 Sensor 2 P042C Catalyst Temperature Sensor Circuit High Bank 1 Sensor 2 P042D Catalyst Temperature Sensor Circuit High Bank 1 Sensor 2 P042D Catalyst Temperature Sensor Circuit High Bank 1 Sensor 2 P042E Exhaust Gas Recirculation "A" Control Stuck Open	P0417	Secondary Air Injection System Switching Valve "B" Circuit Shorted
P041A Exhaust Gas Recirculation Temperature Sensor "B" Circuit P041B Exhaust Gas Recirculation Temperature Sensor "B" Circuit Range/Performance P041C Exhaust Gas Recirculation Temperature Sensor "B" Circuit Low P041D Exhaust Gas Recirculation Temperature Sensor "B" Circuit High P041E Exhaust Gas Recirculation Temperature Sensor "B" Circuit Intermittent/Erratic P041F Secondary Air Injection System Switching Valve "A" Circuit Low P0420 Catalyst System Efficiency Below Threshold Bank 1 P0421 Warm Up Catalyst Efficiency Below Threshold Bank 1 P0422 Main Catalyst Efficiency Below Threshold Bank 1 P0423 Heated Catalyst Efficiency Below Threshold Bank 1 P0424 Heated Catalyst Temperature Below Threshold Bank 1 P0425 Catalyst Temperature Sensor Circuit Bank 1 Sensor 1 P0426 Catalyst Temperature Sensor Circuit Range/Performance Bank 1 Sensor 1 P0427 Catalyst Temperature Sensor Circuit High Bank 1 Sensor 1 P0428 Catalyst Temperature Sensor Circuit Bank 1 P0429 Catalyst Temperature Sensor Circuit Bank 1 P042A Catalyst Temperature Sensor Circuit Bank 1 Sensor 2 P042B Catalyst Temperature Sensor Circuit Range/Performance Bank 1 Sensor 2 P042C Catalyst Temperature Sensor Circuit Range/Performance Bank 1 Sensor 2 P042C Catalyst Temperature Sensor Circuit Range/Performance Bank 1 Sensor 2 P042C Catalyst Temperature Sensor Circuit Range/Performance Bank 1 Sensor 2 P042D Catalyst Temperature Sensor Circuit High Bank 1 Sensor 2 P042B Exhaust Gas Recirculation "A" Control Stuck Open	P0418	Secondary Air Injection System Control "A" Circuit
P041B Exhaust Gas Recirculation Temperature Sensor "B" Circuit Range/Performance P041C Exhaust Gas Recirculation Temperature Sensor "B" Circuit Low P041D Exhaust Gas Recirculation Temperature Sensor "B" Circuit High P041E Exhaust Gas Recirculation Temperature Sensor "B" Circuit High P041E Exhaust Gas Recirculation Temperature Sensor "B" Circuit Intermittent/Erratic P041F Secondary Air Injection System Switching Valve "A" Circuit Low P0420 Catalyst System Efficiency Below Threshold Bank 1 P0421 Warm Up Catalyst Efficiency Below Threshold Bank 1 P0422 Main Catalyst Efficiency Below Threshold Bank 1 P0423 Heated Catalyst Efficiency Below Threshold Bank 1 P0424 Heated Catalyst Temperature Below Threshold Bank 1 P0425 Catalyst Temperature Sensor Circuit Bank 1 Sensor 1 P0426 Catalyst Temperature Sensor Circuit Range/Performance Bank 1 Sensor 1 P0427 Catalyst Temperature Sensor Circuit High Bank 1 Sensor 1 P0428 Catalyst Temperature Sensor Circuit Bank 1 P0429 Catalyst Temperature Sensor Circuit Bank 1 P042A Catalyst Temperature Sensor Circuit Range/Performance Bank 1 Sensor 2 P042B Catalyst Temperature Sensor Circuit Range/Performance Bank 1 Sensor 2 P042C Catalyst Temperature Sensor Circuit Low Bank 1 Sensor 2 P042D Catalyst Temperature Sensor Circuit High Bank 1 Sensor 2 P042D Catalyst Temperature Sensor Circuit High Bank 1 Sensor 2 P042D Catalyst Temperature Sensor Circuit High Bank 1 Sensor 2 P042D Catalyst Temperature Sensor Circuit High Bank 1 Sensor 2 P042E Exhaust Gas Recirculation "A" Control Stuck Open	P0419	Secondary Air Injection System Control "B" Circuit
P041C Exhaust Gas Recirculation Temperature Sensor "B" Circuit Low P041D Exhaust Gas Recirculation Temperature Sensor "B" Circuit High P041E Exhaust Gas Recirculation Temperature Sensor "B" Circuit Intermittent/Erratic P041F Secondary Air Injection System Switching Valve "A" Circuit Low P0420 Catalyst System Efficiency Below Threshold Bank 1 P0421 Warm Up Catalyst Efficiency Below Threshold Bank 1 P0422 Main Catalyst Efficiency Below Threshold Bank 1 P0423 Heated Catalyst Efficiency Below Threshold Bank 1 P0424 Heated Catalyst Temperature Below Threshold Bank 1 P0425 Catalyst Temperature Sensor Circuit Bank 1 Sensor 1 P0426 Catalyst Temperature Sensor Circuit Range/Performance Bank 1 Sensor 1 P0427 Catalyst Temperature Sensor Circuit Low Bank 1 Sensor 1 P0428 Catalyst Temperature Sensor Circuit High Bank 1 Sensor 1 P0429 Catalyst Heater Control Circuit Bank 1 P042A Catalyst Temperature Sensor Circuit Bank 1 Sensor 2 P042B Catalyst Temperature Sensor Circuit Low Bank 1 Sensor 2 P042C Catalyst Temperature Sensor Circuit High Bank 1 Sensor 2 P042C Catalyst Temperature Sensor Circuit High Bank 1 Sensor 2 P042D Catalyst Temperature Sensor Circuit High Bank 1 Sensor 2 P042E Exhaust Gas Recirculation "A" Control Stuck Open	P041A	Exhaust Gas Recirculation Temperature Sensor "B" Circuit
P041D Exhaust Gas Recirculation Temperature Sensor "B" Circuit High P041E Exhaust Gas Recirculation Temperature Sensor "B" Circuit Intermittent/Erratic P041F Secondary Air Injection System Switching Valve "A" Circuit Low P0420 Catalyst System Efficiency Below Threshold Bank 1 P0421 Warm Up Catalyst Efficiency Below Threshold Bank 1 P0422 Main Catalyst Efficiency Below Threshold Bank 1 P0423 Heated Catalyst Efficiency Below Threshold Bank 1 P0424 Heated Catalyst Temperature Below Threshold Bank 1 P0425 Catalyst Temperature Sensor Circuit Bank 1 Sensor 1 P0426 Catalyst Temperature Sensor Circuit Range/Performance Bank 1 Sensor 1 P0427 Catalyst Temperature Sensor Circuit High Bank 1 Sensor 1 P0428 Catalyst Temperature Sensor Circuit High Bank 1 Sensor 1 P0429 Catalyst Heater Control Circuit Bank 1 P042A Catalyst Temperature Sensor Circuit Range/Performance Bank 1 Sensor 2 P042B Catalyst Temperature Sensor Circuit Range/Performance Bank 1 Sensor 2 P042C Catalyst Temperature Sensor Circuit Range/Performance Bank 1 Sensor 2 P042C Catalyst Temperature Sensor Circuit Low Bank 1 Sensor 2 P042C Catalyst Temperature Sensor Circuit Low Bank 1 Sensor 2 P042D Catalyst Temperature Sensor Circuit High Bank 1 Sensor 2 P042E Exhaust Gas Recirculation "A" Control Stuck Open	P041B	Exhaust Gas Recirculation Temperature Sensor "B" Circuit Range/Performance
P041E Exhaust Gas Recirculation Temperature Sensor "B" Circuit Intermittent/Erratic P041F Secondary Air Injection System Switching Valve "A" Circuit Low P0420 Catalyst System Efficiency Below Threshold Bank 1 P0421 Warm Up Catalyst Efficiency Below Threshold Bank 1 P0422 Main Catalyst Efficiency Below Threshold Bank 1 P0423 Heated Catalyst Efficiency Below Threshold Bank 1 P0424 Heated Catalyst Temperature Below Threshold Bank 1 P0425 Catalyst Temperature Sensor Circuit Bank 1 Sensor 1 P0426 Catalyst Temperature Sensor Circuit Range/Performance Bank 1 Sensor 1 P0427 Catalyst Temperature Sensor Circuit Low Bank 1 Sensor 1 P0428 Catalyst Temperature Sensor Circuit High Bank 1 Sensor 1 P0429 Catalyst Heater Control Circuit Bank 1 P042A Catalyst Temperature Sensor Circuit Range/Performance Bank 1 Sensor 2 P042B Catalyst Temperature Sensor Circuit Range/Performance Bank 1 Sensor 2 P042C Catalyst Temperature Sensor Circuit Low Bank 1 Sensor 2 P042D Catalyst Temperature Sensor Circuit High Bank 1 Sensor 2 P042C Exhaust Gas Recirculation "A" Control Stuck Open	P041C	Exhaust Gas Recirculation Temperature Sensor "B" Circuit Low
P041F Secondary Air Injection System Switching Valve "A" Circuit Low P0420 Catalyst System Efficiency Below Threshold Bank 1 P0421 Warm Up Catalyst Efficiency Below Threshold Bank 1 P0422 Main Catalyst Efficiency Below Threshold Bank 1 P0423 Heated Catalyst Efficiency Below Threshold Bank 1 P0424 Heated Catalyst Temperature Below Threshold Bank 1 P0425 Catalyst Temperature Sensor Circuit Bank 1 Sensor 1 P0426 Catalyst Temperature Sensor Circuit Range/Performance Bank 1 Sensor 1 P0427 Catalyst Temperature Sensor Circuit Low Bank 1 Sensor 1 P0428 Catalyst Temperature Sensor Circuit High Bank 1 Sensor 1 P0429 Catalyst Heater Control Circuit Bank 1 P042A Catalyst Temperature Sensor Circuit Range/Performance Bank 1 Sensor 2 P042B Catalyst Temperature Sensor Circuit Range/Performance Bank 1 Sensor 2 P042C Catalyst Temperature Sensor Circuit Low Bank 1 Sensor 2 P042D Catalyst Temperature Sensor Circuit High Bank 1 Sensor 2 P042C Exhaust Gas Recirculation "A" Control Stuck Open	P041D	Exhaust Gas Recirculation Temperature Sensor "B" Circuit High
P0420 Catalyst System Efficiency Below Threshold Bank 1 P0421 Warm Up Catalyst Efficiency Below Threshold Bank 1 P0422 Main Catalyst Efficiency Below Threshold Bank 1 P0423 Heated Catalyst Efficiency Below Threshold Bank 1 P0424 Heated Catalyst Temperature Below Threshold Bank 1 P0425 Catalyst Temperature Sensor Circuit Bank 1 Sensor 1 P0426 Catalyst Temperature Sensor Circuit Range/Performance Bank 1 Sensor 1 P0427 Catalyst Temperature Sensor Circuit Low Bank 1 Sensor 1 P0428 Catalyst Temperature Sensor Circuit High Bank 1 Sensor 1 P0429 Catalyst Heater Control Circuit Bank 1 P042A Catalyst Temperature Sensor Circuit Bank 1 Sensor 2 P042B Catalyst Temperature Sensor Circuit Range/Performance Bank 1 Sensor 2 P042C Catalyst Temperature Sensor Circuit Low Bank 1 Sensor 2 P042D Catalyst Temperature Sensor Circuit High Bank 1 Sensor 2 P042E Exhaust Gas Recirculation "A" Control Stuck Open	P041E	Exhaust Gas Recirculation Temperature Sensor "B" Circuit Intermittent/Erratic
P0421 Warm Up Catalyst Efficiency Below Threshold Bank 1 P0422 Main Catalyst Efficiency Below Threshold Bank 1 P0423 Heated Catalyst Efficiency Below Threshold Bank 1 P0424 Heated Catalyst Temperature Below Threshold Bank 1 P0425 Catalyst Temperature Sensor Circuit Bank 1 Sensor 1 P0426 Catalyst Temperature Sensor Circuit Range/Performance Bank 1 Sensor 1 P0427 Catalyst Temperature Sensor Circuit Low Bank 1 Sensor 1 P0428 Catalyst Temperature Sensor Circuit High Bank 1 Sensor 1 P0429 Catalyst Heater Control Circuit Bank 1 P042A Catalyst Temperature Sensor Circuit Range/Performance Bank 1 Sensor 2 P042B Catalyst Temperature Sensor Circuit Range/Performance Bank 1 Sensor 2 P042C Catalyst Temperature Sensor Circuit Low Bank 1 Sensor 2 P042D Catalyst Temperature Sensor Circuit High Bank 1 Sensor 2 P042E Exhaust Gas Recirculation "A" Control Stuck Open	P041F	Secondary Air Injection System Switching Valve "A" Circuit Low
P0422 Main Catalyst Efficiency Below Threshold Bank 1 P0423 Heated Catalyst Efficiency Below Threshold Bank 1 P0424 Heated Catalyst Temperature Below Threshold Bank 1 P0425 Catalyst Temperature Sensor Circuit Bank 1 Sensor 1 P0426 Catalyst Temperature Sensor Circuit Range/Performance Bank 1 Sensor 1 P0427 Catalyst Temperature Sensor Circuit Low Bank 1 Sensor 1 P0428 Catalyst Temperature Sensor Circuit High Bank 1 Sensor 1 P0429 Catalyst Heater Control Circuit Bank 1 P042A Catalyst Temperature Sensor Circuit Bank 1 Sensor 2 P042B Catalyst Temperature Sensor Circuit Range/Performance Bank 1 Sensor 2 P042C Catalyst Temperature Sensor Circuit Low Bank 1 Sensor 2 P042D Catalyst Temperature Sensor Circuit High Bank 1 Sensor 2 P042E Exhaust Gas Recirculation "A" Control Stuck Open	P0420	Catalyst System Efficiency Below Threshold Bank 1
P0423 Heated Catalyst Efficiency Below Threshold Bank 1 P0424 Heated Catalyst Temperature Below Threshold Bank 1 P0425 Catalyst Temperature Sensor Circuit Bank 1 Sensor 1 P0426 Catalyst Temperature Sensor Circuit Range/Performance Bank 1 Sensor 1 P0427 Catalyst Temperature Sensor Circuit Low Bank 1 Sensor 1 P0428 Catalyst Temperature Sensor Circuit High Bank 1 Sensor 1 P0429 Catalyst Heater Control Circuit Bank 1 P042A Catalyst Temperature Sensor Circuit Bank 1 Sensor 2 P042B Catalyst Temperature Sensor Circuit Range/Performance Bank 1 Sensor 2 P042C Catalyst Temperature Sensor Circuit Low Bank 1 Sensor 2 P042D Catalyst Temperature Sensor Circuit High Bank 1 Sensor 2 P042E Exhaust Gas Recirculation "A" Control Stuck Open	P0421	Warm Up Catalyst Efficiency Below Threshold Bank 1
P0424 Heated Catalyst Temperature Below Threshold Bank 1 P0425 Catalyst Temperature Sensor Circuit Bank 1 Sensor 1 P0426 Catalyst Temperature Sensor Circuit Range/Performance Bank 1 Sensor 1 P0427 Catalyst Temperature Sensor Circuit Low Bank 1 Sensor 1 P0428 Catalyst Temperature Sensor Circuit High Bank 1 Sensor 1 P0429 Catalyst Heater Control Circuit Bank 1 P042A Catalyst Temperature Sensor Circuit Bank 1 Sensor 2 P042B Catalyst Temperature Sensor Circuit Range/Performance Bank 1 Sensor 2 P042C Catalyst Temperature Sensor Circuit Low Bank 1 Sensor 2 P042D Catalyst Temperature Sensor Circuit High Bank 1 Sensor 2 P042E Exhaust Gas Recirculation "A" Control Stuck Open	P0422	Main Catalyst Efficiency Below Threshold Bank 1
P0425 Catalyst Temperature Sensor Circuit Bank 1 Sensor 1 P0426 Catalyst Temperature Sensor Circuit Range/Performance Bank 1 Sensor 1 P0427 Catalyst Temperature Sensor Circuit Low Bank 1 Sensor 1 P0428 Catalyst Temperature Sensor Circuit High Bank 1 Sensor 1 P0429 Catalyst Heater Control Circuit Bank 1 P042A Catalyst Temperature Sensor Circuit Bank 1 Sensor 2 P042B Catalyst Temperature Sensor Circuit Range/Performance Bank 1 Sensor 2 P042C Catalyst Temperature Sensor Circuit Low Bank 1 Sensor 2 P042D Catalyst Temperature Sensor Circuit High Bank 1 Sensor 2 P042E Exhaust Gas Recirculation "A" Control Stuck Open	P0423	Heated Catalyst Efficiency Below Threshold Bank 1
P0426 Catalyst Temperature Sensor Circuit Range/Performance Bank 1 Sensor 1 P0427 Catalyst Temperature Sensor Circuit Low Bank 1 Sensor 1 P0428 Catalyst Temperature Sensor Circuit High Bank 1 Sensor 1 P0429 Catalyst Heater Control Circuit Bank 1 P042A Catalyst Temperature Sensor Circuit Bank 1 Sensor 2 P042B Catalyst Temperature Sensor Circuit Range/Performance Bank 1 Sensor 2 P042C Catalyst Temperature Sensor Circuit Low Bank 1 Sensor 2 P042D Catalyst Temperature Sensor Circuit High Bank 1 Sensor 2 P042E Exhaust Gas Recirculation "A" Control Stuck Open	P0424	Heated Catalyst Temperature Below Threshold Bank 1
P0427 Catalyst Temperature Sensor Circuit Low Bank 1 Sensor 1 P0428 Catalyst Temperature Sensor Circuit High Bank 1 Sensor 1 P0429 Catalyst Heater Control Circuit Bank 1 P042A Catalyst Temperature Sensor Circuit Bank 1 Sensor 2 P042B Catalyst Temperature Sensor Circuit Range/Performance Bank 1 Sensor 2 P042C Catalyst Temperature Sensor Circuit Low Bank 1 Sensor 2 P042D Catalyst Temperature Sensor Circuit High Bank 1 Sensor 2 P042E Exhaust Gas Recirculation "A" Control Stuck Open	P0425	Catalyst Temperature Sensor Circuit Bank 1 Sensor 1
P0428 Catalyst Temperature Sensor Circuit High Bank 1 Sensor 1 P0429 Catalyst Heater Control Circuit Bank 1 P042A Catalyst Temperature Sensor Circuit Bank 1 Sensor 2 P042B Catalyst Temperature Sensor Circuit Range/Performance Bank 1 Sensor 2 P042C Catalyst Temperature Sensor Circuit Low Bank 1 Sensor 2 P042D Catalyst Temperature Sensor Circuit High Bank 1 Sensor 2 P042E Exhaust Gas Recirculation "A" Control Stuck Open	P0426	Catalyst Temperature Sensor Circuit Range/Performance Bank 1 Sensor 1
P0429 Catalyst Heater Control Circuit Bank 1 P042A Catalyst Temperature Sensor Circuit Bank 1 Sensor 2 P042B Catalyst Temperature Sensor Circuit Range/Performance Bank 1 Sensor 2 P042C Catalyst Temperature Sensor Circuit Low Bank 1 Sensor 2 P042D Catalyst Temperature Sensor Circuit High Bank 1 Sensor 2 P042E Exhaust Gas Recirculation "A" Control Stuck Open	P0427	Catalyst Temperature Sensor Circuit Low Bank 1 Sensor 1
P042A Catalyst Temperature Sensor Circuit Bank 1 Sensor 2 P042B Catalyst Temperature Sensor Circuit Range/Performance Bank 1 Sensor 2 P042C Catalyst Temperature Sensor Circuit Low Bank 1 Sensor 2 P042D Catalyst Temperature Sensor Circuit High Bank 1 Sensor 2 P042E Exhaust Gas Recirculation "A" Control Stuck Open	P0428	Catalyst Temperature Sensor Circuit High Bank 1 Sensor 1
P042B Catalyst Temperature Sensor Circuit Range/Performance Bank 1 Sensor 2 P042C Catalyst Temperature Sensor Circuit Low Bank 1 Sensor 2 P042D Catalyst Temperature Sensor Circuit High Bank 1 Sensor 2 P042E Exhaust Gas Recirculation "A" Control Stuck Open	P0429	Catalyst Heater Control Circuit Bank 1
P042C Catalyst Temperature Sensor Circuit Low Bank 1 Sensor 2  P042D Catalyst Temperature Sensor Circuit High Bank 1 Sensor 2  P042E Exhaust Gas Recirculation "A" Control Stuck Open	P042A	Catalyst Temperature Sensor Circuit Bank 1 Sensor 2
P042D Catalyst Temperature Sensor Circuit High Bank 1 Sensor 2 P042E Exhaust Gas Recirculation "A" Control Stuck Open	P042B	Catalyst Temperature Sensor Circuit Range/Performance Bank 1 Sensor 2
P042E Exhaust Gas Recirculation "A" Control Stuck Open	P042C	Catalyst Temperature Sensor Circuit Low Bank 1 Sensor 2
'	P042D	Catalyst Temperature Sensor Circuit High Bank 1 Sensor 2
P042F Exhaust Gas Recirculation "A" Control Stuck Closed	P042E	Exhaust Gas Recirculation "A" Control Stuck Open
	P042F	Exhaust Gas Recirculation "A" Control Stuck Closed

P0430	Catalyst System Efficiency Below Threshold Bank 2
P0431	Warm Up Catalyst Efficiency Below Threshold Bank 2
P0432	Main Catalyst Efficiency Below Threshold Bank 2
P0433	Heated Catalyst Efficiency Below Threshold Bank 2
P0434	Heated Catalyst Temperature Below Threshold Bank 2
P0435	Catalyst Temperature Sensor Circuit Bank 2 Sensor 1
P0436	Catalyst Temperature Sensor Circuit Range/Performance Bank 2 Sensor 1
P0437	Catalyst Temperature Sensor Circuit Low Bank 2 Sensor 1
P0438	Catalyst Temperature Sensor Circuit High Bank 2 Sensor 1
P0439	Catalyst Heater Control Circuit Bank 2
P043A	Catalyst Temperature Sensor Circuit Bank 2 Sensor 2
P043B	Catalyst Temperature Sensor Circuit Range/Performance Bank 2 Sensor 2
P043C	Catalyst Temperature Sensor Circuit Low Bank 2 Sensor 2
P043D	Catalyst Temperature Sensor Circuit High Bank 2 Sensor 2
P043E	Evaporative Emission System Leak Detection Reference Orifice Low Flow
P043F	Evaporative Emission System Leak Detection Reference Orifice High Flow
P0440	Evaporative Emission System
P0441	Evaporative Emission System Incorrect Purge Flow
P0442	Evaporative Emission System Leak Detected (small leak)
P0443	Evaporative Emission System Purge Control Valve Circuit
P0444	Evaporative Emission System Purge Control Valve Circuit Open
P0445	Evaporative Emission System Purge Control Valve Circuit Shorted
P0446	Evaporative Emission System Vent Control Circuit
P0447	Evaporative Emission System Vent Control Circuit Open
P0448	Evaporative Emission System Vent Control Circuit Shorted
P0449	Evaporative Emission System Vent Valve/Solenoid Circuit
P044A	Exhaust Gas Recirculation Sensor "C" Circuit
P044B	Exhaust Gas Recirculation Sensor "C" Circuit Range/Performance
P044C	Exhaust Gas Recirculation Sensor "C" Circuit Low
P044D	Exhaust Gas Recirculation Sensor "C" Circuit High
P044E	Exhaust Gas Recirculation Sensor "C" Circuit Intermittent/Erratic
P044F	Secondary Air Injection System Switching Valve "A" Circuit High
P0450	Evaporative Emission System Pressure Sensor/Switch
P0451	Evaporative Emission System Pressure Sensor/Switch Range/Performance
P0452	Evaporative Emission System Pressure Sensor/Switch Low
P0453	Evaporative Emission System Pressure Sensor/Switch High
P0454	Evaporative Emission System Pressure Sensor/Switch Intermittent
P0455	Evaporative Emission System Leak Detected (large leak)

P0457 E P0458 E P0459 E	Evaporative Emission System Leak Detected (very small leak)  Evaporative Emission System Leak Detected (fuel cap loose/off)  Evaporative Emission System Purge Control Valve Circuit Low
P0458 E	` ` ` ` ` ` ` ` ` ` ` ` ` ` ` ` ` ` ` `
P0459 E	Evaporative Emission System Purge Control Valve Circuit Low
	, ,
P045A E	Evaporative Emission System Purge Control Valve Circuit High
	Exhaust Gas Recirculation "B" Control Circuit
P045B E	Exhaust Gas Recirculation "B" Control Circuit Range/Performance
P045C E	Exhaust Gas Recirculation "B" Control Circuit Low
P045D E	Exhaust Gas Recirculation "B" Control Circuit High
P045E E	Exhaust Gas Recirculation "B" Control Stuck Open
P045F E	Exhaust Gas Recirculation "B" Control Stuck Closed
P0460 F	Fuel Level Sensor "A" Circuit
P0461 F	Fuel Level Sensor "A" Circuit Range/Performance
P0462 F	Fuel Level Sensor "A" Circuit Low
P0463 F	Fuel Level Sensor "A" Circuit High
P0464 F	Fuel Level Sensor "A" Circuit Intermittent
P0465 E	EVAP Purge Flow Sensor Circuit
P0466 E	EVAP Purge Flow Sensor Circuit Range/Performance
P0467 E	EVAP Purge Flow Sensor Circuit Low
P0468 E	EVAP Purge Flow Sensor Circuit High
P0469 E	EVAP Purge Flow Sensor Circuit Intermittent
P046A (	Catalyst Temperature Sensor 1/2 Correlation Bank 1
P046B (	Catalyst Temperature Sensor 1/2 Correlation Bank 2
P046C E	Exhaust Gas Recirculation Sensor "A" Circuit Range/Performance
P046D E	Exhaust Gas Recirculation Sensor "A" Circuit Intermittent/Erratic
P046E E	Exhaust Gas Recirculation Sensor "B" Circuit Range/Performance
P046F E	Exhaust Gas Recirculation Sensor "B" Circuit Intermittent/Erratic
P0470 E	Exhaust Pressure Sensor "A" Circuit
P0471 E	Exhaust Pressure Sensor "A" Circuit Range/Performance
P0472 E	Exhaust Pressure Sensor "A" Circuit Low
P0473 E	Exhaust Pressure Sensor "A" Circuit High
P0474 E	Exhaust Pressure Sensor "A" Circuit Intermittent/Erratic
P0475 E	Exhaust Pressure Control Valve "A"
P0476 E	Exhaust Pressure Control Valve "A" Range/Performance
P0477 E	Exhaust Pressure Control Valve "A" Low
P0478 E	Exhaust Pressure Control Valve "A" High
P0479 E	Exhaust Pressure Control Valve "A" Intermittent
P047A E	Exhaust Pressure Sensor "B" Circuit
P047B E	Exhaust Pressure Sensor "B" Circuit Range/Performance

P047C	Exhaust Pressure Sensor "B" Circuit Low
P047D	Exhaust Pressure Sensor "B" Circuit High
P047E	Exhaust Pressure Sensor "B" Circuit Intermittent/Erratic
P047F	Exhaust Pressure Control Valve "A" Stuck Open
P0480	Fan 1 Control Circuit
P0481	Fan 2 Control Circuit
P0482	Fan 3 Control Circuit
P0483	Fan Rationality Check
P0484	Fan Circuit Over Current
P0485	Fan Power/Ground Circuit
P0486	Exhaust Gas Recirculation Sensor "B" Circuit
P0487	Exhaust Gas Recirculation Throttle Control Circuit "A" /Open
P0488	Exhaust Gas Recirculation Throttle Control Circuit "A" Range/Performance
P0489	Exhaust Gas Recirculation "A" Control Circuit Low
P048A	Exhaust Pressure Control Valve "A" Stuck Closed
P048B	Exhaust Pressure Control Valve Position Sensor/Switch Circuit
D049C	Exhaust Pressure Control Valve Position Sensor/Switch Circuit
P048C	Range/Performance
P048D	Exhaust Pressure Control Valve Position Sensor/Switch Circuit Low
P048E	Exhaust Pressure Control Valve Position Sensor/Switch Circuit High
P048F	Exhaust Pressure Control Valve Position Sensor/Switch Circuit Intermittent/Erratic
P0490	Exhaust Gas Recirculation "A" Control Circuit High
P0491	Secondary Air Injection System Insufficient Flow Bank 1
P0492	Secondary Air Injection System Insufficient Flow Bank 2
P0493	Fan Overspeed
P0494	Fan Speed Low
P0495	Fan Speed High
P0496	Evaporative Emission System High Purge Flow
P0497	Evaporative Emission System Low Purge Flow
P0498	Evaporative Emission System Vent Valve Control Circuit Low
P0499	Evaporative Emission System Vent Valve Control Circuit High
P049A	Exhaust Gas Recirculation "B" Flow
P049B	Exhaust Gas Recirculation "B" Flow Insufficient Detected
P049C	Exhaust Gas Recirculation "B" Flow Excessive Detected
P049D	Exhaust Gas Recirculation "A" Control Position Exceeded Learning Limit
P049E	Exhaust Gas Recirculation "B" Control Position Exceeded Learning Limit
P049F	Exhaust Pressure Control Valve "B"
P04A0	Exhaust Pressure Control Valve "B" Range/Performance

P04A1	Exhaust Pressure Control Valve "B" Low
P04A2	Exhaust Pressure Control Valve "B" High
P04A3	Exhaust Pressure Control Valve " B" Intermittent
P04A4	Exhaust Pressure Control Valve "B" Stuck Open
P04A5	Exhaust Pressure Control Valve "B" Stuck Closed
P04A6	Exhaust Pressure Control Valve "B" Position Sensor/Switch Circuit
P04A7	Exhaust Pressure Control Valve "B" Position Sensor/Switch Circuit Range/Performance
P04A8	Exhaust Pressure Control Valve "B" Position Sensor/Switch Circuit Low
P04A9	Exhaust Pressure Control Valve "B" Position Sensor/Switch Circuit High
P04AA	Exhaust Pressure Control Valve "B" Position Sensor/Switch Circuit Intermittent/Erratic
P0500	Vehicle Speed Sensor "A"
P0501	Vehicle Speed Sensor "A" Range/Performance
P0502	Vehicle Speed Sensor "A" Circuit Low
P0503	Vehicle Speed Sensor "A" Intermittent/Erratic/High
P0504	Brake Switch "A"/"B" Correlation
P0505	Idle Air Control System
P0506	Idle Air Control System RPM Lower Than Expected
P0507	Idle Air Control System RPM Higher Than Expected
P0508	Idle Air Control System Circuit Low
P0509	Idle Air Control System Circuit High
P050A	Cold Start Idle Air Control System Performance
P050B	Cold Start Ignition Timing Performance
P050C	Cold Start Engine Coolant Temperature Performance
P050D	Cold Start Rough Idle
P050E	Cold Start Engine Exhaust Temperature Too Low
P050F	Brake Assist Vacuum Too Low
P0510	Closed Throttle Position Switch
P0511	Idle Air Control Circuit
P0512	Starter Request Circuit
P0513	Incorrect Immobilizer Key
P0514	Battery Temperature Sensor Circuit Range/Performance
P0515	Battery Temperature Sensor Circuit
P0516	Battery Temperature Sensor Circuit Low
P0517	Battery Temperature Sensor Circuit High
P0518	Idle Air Control Circuit Intermittent
P0519	Idle Air Control System Performance

P051A	Crankcase Pressure Sensor Circuit
P051B	Crankcase Pressure Sensor Circuit Range/Performance
P051C	Crankcase Pressure Sensor Circuit Low
P051D	Crankcase Pressure Sensor Circuit High
P051E	Crankcase Pressure Sensor Circuit Intermittent/Erratic
P051F	Positive Crankcase Ventilation Filter Restriction
P0520	Engine Oil Pressure Sensor/Switch Circuit
P0521	Engine Oil Pressure Sensor/Switch Range/Performance
P0522	Engine Oil Pressure Sensor/Switch Low
P0523	Engine Oil Pressure Sensor/Switch High
P0524	Engine Oil Pressure Too Low
P0525	Cruise Control Servo Control Circuit Range/Performance
P0526	Fan Speed Sensor Circuit
P0527	Fan Speed Sensor Circuit Range/Performance
P0528	Fan Speed Sensor Circuit No Signal
P0529	Fan Speed Sensor Circuit Intermittent
P052A	Cold Start "A" Camshaft Position Timing Over-Advanced Bank 1
P052B	Cold Start "A" Camshaft Position Timing Over-Retarded Bank 1
P052C	Cold Start "A" Camshaft Position Timing Over-Advanced Bank 2
P052D	Cold Start "A" Camshaft Position Timing Over-Retarded Bank 2
P052E	Positive Crankcase Ventilation Regulator Valve Performance
P0530	A/C Refrigerant Pressure Sensor "A" Circuit
P0531	A/C Refrigerant Pressure Sensor "A" Circuit Range/Performance
P0532	A/C Refrigerant Pressure Sensor "A" Circuit Low
P0533	A/C Refrigerant Pressure Sensor "A" Circuit High
P0534	A/C Refrigerant Charge Loss
P0535	A/C Evaporator Temperature Sensor Circuit
P0536	A/C Evaporator Temperature Sensor Circuit Range/Performance
P0537	A/C Evaporator Temperature Sensor Circuit Low
P0538	A/C Evaporator Temperature Sensor Circuit High
P0539	A/C Evaporator Temperature Sensor Circuit Intermittent
P053A	Positive Crankcase Ventilation Heater Control Circuit /Open
P053B	Positive Crankcase Ventilation Heater Control Circuit Low
P053C	Positive Crankcase Ventilation Heater Control Circuit High
P0540	Intake Air Heater "A" Circuit
P0541	Intake Air Heater "A" Circuit Low
P0542	Intake Air Heater "A" Circuit High
P0543	Intake Air Heater "A" Circuit Open

P0544	Exhaust Gas Temperature Sensor Circuit Bank 1 Sensor 1
P0545	Exhaust Gas Temperature Sensor Circuit Low Bank 1 Sensor 1
P0546	Exhaust Gas Temperature Sensor Circuit High Bank 1 Sensor 1
P0547	Exhaust Gas Temperature Sensor Circuit Bank 2 Sensor 1
P0548	Exhaust Gas Temperature Sensor Circuit Low Bank 2 Sensor 1
P0549	Exhaust Gas Temperature Sensor Circuit High Bank 2 Sensor 1
P054A	Cold Start "B" Camshaft Position Timing Over-Advanced Bank 1
P054B	Cold Start "B" Camshaft Position Timing Over-Retarded Bank 1
P054C	Cold Start "B" Camshaft Position Timing Over-Advanced Bank 2
P054D	Cold Start "B" Camshaft Position Timing Over-Retarded Bank 2
P0550	Power Steering Pressure Sensor/Switch Circuit
P0551	Power Steering Pressure Sensor/Switch Circuit Range/Performance
P0552	Power Steering Pressure Sensor/Switch Circuit Low
P0553	Power Steering Pressure Sensor/Switch Circuit High
P0554	Power Steering Pressure Sensor/Switch Circuit Intermittent
P0555	Brake Booster Pressure Sensor Circuit
P0556	Brake Booster Pressure Sensor Circuit Range/Performance
P0557	Brake Booster Pressure Sensor Circuit Low
P0558	Brake Booster Pressure Sensor Circuit High
P0559	Brake Booster Pressure Sensor Circuit Intermittent
P0560	System Voltage
P0561	System Voltage Unstable
P0562	System Voltage Low
P0563	System Voltage High
P0564	Cruise Control Multi-Function Input "A" Circuit
P0565	Cruise Control "On" Signal
P0566	Cruise Control "Off" Signal
P0567	Cruise Control "Resume" Signal
P0568	Cruise Control "Set" Signal
P0569	Cruise Control "Coast" Signal
P056A	Cruise Control "Increase Distance" Signal
P056B	Cruise Control "Decrease Distance" Signal
P0570	Cruise Control "Accelerate" Signal
P0571	Brake Switch "A" Circuit
P0572	Brake Switch "A" Circuit Low
P0573	Brake Switch "A" Circuit High
P0574	Cruise Control System - Vehicle Speed Too High
P0575	Cruise Control Input Circuit

P0576	Cruise Control Input Circuit Low
P0577	Cruise Control Input Circuit High
P0578	Cruise Control Multi-Function Input "A" Circuit Stuck
P0579	Cruise Control Multi-Function Input "A" Circuit Range/Performance
P0580	Cruise Control Multi-Function Input "A" Circuit Low
P0581	Cruise Control Multi-Function Input "A" Circuit High
P0582	Cruise Control Vacuum Control Circuit/Open
P0583	Cruise Control Vacuum Control Circuit Low
P0584	Cruise Control Vacuum Control Circuit High
P0585	Cruise Control Multi-Function Input "A"/"B" Correlation
P0586	Cruise Control Vent Control Circuit/Open
P0587	Cruise Control Vent Control Circuit Low
P0588	Cruise Control Vent Control Circuit High
P0589	Cruise Control Multi-Function Input "B" Circuit
P0590	Cruise Control Multi-Function Input "B" Circuit Stuck
P0591	Cruise Control Multi-Function Input "B" Circuit Range/Performance
P0592	Cruise Control Multi-Function Input "B" Circuit Low
P0593	Cruise Control Multi-Function Input "B" Circuit High
P0594	Cruise Control Servo Control Circuit/Open
P0595	Cruise Control Servo Control Circuit Low
P0596	Cruise Control Servo Control Circuit High
P0597	Thermostat Heater Control Circuit/Open
P0598	Thermostat Heater Control Circuit Low
P0599	Thermostat Heater Control Circuit High
P0600	Serial Communication Link
P0601	Internal Control Module Memory Check Sum Error
P0602	Control Module Programming Error
P0603	Internal Control Module Keep Alive Memory (KAM) Error
P0604	Internal Control Module Random Access Memory (RAM) Error
P0605	Internal Control Module Read Only Memory (ROM) Error
P0606	Control Module Processor
P0607	Control Module Performance
P0608	Control Module VSS Output "A"
P0609	Control Module VSS Output "B"
P060A	Internal Control Module Monitoring Processor Performance
P060B	Internal Control Module A/D Processing Performance
P060C	Internal Control Module Main Processor Performance
P060D	Internal Control Module Accelerator Pedal Position Performance

P060E	Internal Control Module Throttle Position Performance
P060F	Internal Control Module Coolant Temperature Performance
P0610	Control Module Vehicle Options Error
P0611	Fuel Injector Control Module Performance
P0612	Fuel Injector Control Module Relay Control
P0613	TCM Processor
P0614	ECM/TCM Incompatible
P0615	Starter Relay Circuit
P0616	Starter Relay Circuit Low
P0617	Starter Relay Circuit High
P0618	Alternative Fuel Control Module KAM Error
P0619	Alternative Fuel Control Module RAM/ROM Error
P061A	Internal Control Module Torque Performance
P061B	Internal Control Module Torque Calculation Performance
P061C	Internal Control Module Engine RPM Performance
P061D	Internal Control Module Engine Air Mass Performance
P061E	Internal Control Module Brake Signal Performance
P061F	Internal Control Module Throttle Actuator Controller Performance
P0620	Generator Control Circuit
P0621	Generator Lamp/L Terminal Circuit
P0622	Generator Field/F Terminal Circuit
P0623	Generator Lamp Control Circuit
P0624	Fuel Cap Lamp Control Circuit
P0625	Generator Field/F Terminal Circuit Low
P0626	Generator Field/F Terminal Circuit High
P0627	Fuel Pump "A" Control Circuit/Open
P0628	Fuel Pump "A" Control Circuit Low
P0629	Fuel Pump "A" Control Circuit High
P062A	Fuel Pump "A" Control Circuit Range/Performance
P062B	Internal Control Module Fuel Injector Control Performance
P062C	Internal Control Module Vehicle Speed Performance
P062D	Fuel Injector Driver Circuit Performance Bank 1
P062E	Fuel Injector Driver Circuit Performance Bank 2
P062F	Internal Control Module EEPROM Error
P0630	VIN Not Programmed or Incompatible - ECM/PCM
P0631	VIN Not Programmed or Incompatible - TCM
P0631 P0632	VIN Not Programmed or Incompatible - TCM  Odometer Not Programmed - ECM/PCM

P0634	PCM/ECM/TCM Internal Temperature "A" Too High
P0635	Power Steering Control Circuit
P0636	Power Steering Control Circuit Low
P0637	Power Steering Control Circuit High
P0638	Throttle Actuator Control Range/Performance Bank 1
P0639	Throttle Actuator Control Range/Performance Bank 2
P063A	Generator Voltage Sense Circuit
P063B	Generator Voltage Sense Circuit Range/Performance
P063C	Generator Voltage Sense Circuit Low
P063D	Generator Voltage Sense Circuit High
P063E	Auto Configuration Throttle Input Not Present
P063F	Auto Configuration Engine Coolant Temperature Input Not Present
P0640	Intake Air Heater Control Circuit
P0641	Sensor Reference Voltage "A" Circuit/Open
P0642	Sensor Reference Voltage "A" Circuit Low
P0643	Sensor Reference Voltage "A" Circuit High
P0644	Driver Display Serial Communication Circuit
P0645	A/C Clutch Relay Control Circuit
P0646	A/C Clutch Relay Control Circuit Low
P0647	A/C Clutch Relay Control Circuit High
P0648	Immobilizer Lamp Control Circuit
P0649	Speed Control Lamp Control Circuit
P064A	Fuel Pump Control Module
P064B	PTO Control Module
P064C	Glow Plug Control Module
P064D	Internal Control Module O2 Sensor Processor Performance Bank 1
P064E	Internal Control Module O2 Sensor Processor Performance Bank 2
P064F	Unauthorized Software/Calibration Detected
P0650	Malfunction Indicator Lamp (MIL) Control Circuit
P0651	Sensor Reference Voltage "B" Circuit/Open
P0652	Sensor Reference Voltage "B" Circuit Low
P0653	Sensor Reference Voltage "B" Circuit High
P0654	Engine RPM Output Circuit
P0655	Engine Hot Lamp Output Control Circuit
P0656	Fuel Level Output Circuit
P0657	Actuator Supply Voltage "A" Circuit/Open
P0658	Actuator Supply Voltage "A" Circuit Low
P0659	Actuator Supply Voltage "A" Circuit High

P065A	Generator System Performance
P065B	Generator Control Circuit Range/Performance
P065C	Generator Mechanical Performance
P065D	Reductant System Malfunction Lamp Control Circuit
P065E	Intake Manifold Tuning Valve Performance Bank 1
P065F	Intake Manifold Tuning Valve Performance Bank 2
P0660	Intake Manifold Tuning Valve Control Circuit/Open Bank 1
P0661	Intake Manifold Tuning Valve Control Circuit Low Bank 1
P0662	Intake Manifold Tuning Valve Control Circuit High Bank 1
P0663	Intake Manifold Tuning Valve Control Circuit/Open Bank 2
P0664	Intake Manifold Tuning Valve Control Circuit Low Bank 2
P0665	Intake Manifold Tuning Valve Control Circuit High Bank 2
P0666	PCM/ECM/TCM Internal Temperature Sensor "A" Circuit
P0667	PCM/ECM/TCM Internal Temperature Sensor "A" Range/Performance
P0668	PCM/ECM/TCM Internal Temperature Sensor "A" Circuit Low
P0669	PCM/ECM/TCM Internal Temperature Sensor "A" Circuit High
P066A	Cylinder 1 Glow Plug Control Circuit Low
P066B	Cylinder 1 Glow Plug Control Circuit High
P066C	Cylinder 2 Glow Plug Control Circuit Low
P066D	Cylinder 2 Glow Plug Control Circuit High
P066E	Cylinder 3 Glow Plug Control Circuit Low
P066F	Cylinder 3 Glow Plug Control Circuit High
P0670	Glow Plug Control Module Control Circuit/Open
P0671	Cylinder 1 Glow Plug Circuit/Open
P0672	Cylinder 2 Glow Plug Circuit/Open
P0673	Cylinder 3 Glow Plug Circuit/Open
P0674	Cylinder 4 Glow Plug Circuit/Open
P0675	Cylinder 5 Glow Plug Circuit/Open
P0676	Cylinder 6 Glow Plug Circuit/Open
P0677	Cylinder 7 Glow Plug Circuit/Open
P0678	Cylinder 8 Glow Plug Circuit/Open
P0679	Cylinder 9 Glow Plug Circuit/Open
P067A	Cylinder 4 Glow Plug Control Circuit Low
P067B	Cylinder 4 Glow Plug Control Circuit High
P067C	Cylinder 5 Glow Plug Control Circuit Low
P067D	Cylinder 5 Glow Plug Control Circuit High
P067E	Cylinder 6 Glow Plug Control Circuit Low
P067F	Cylinder 6 Glow Plug Control Circuit High

P0680	Cylinder 10 Glow Plug Circuit/Open
P0681	Cylinder 11 Glow Plug Circuit/Open
P0682	Cylinder 12 Glow Plug Circuit/Open
P0683	Glow Plug Control Module to PCM Communication Circuit
P0684	Glow Plug Control Module to PCM Communication Circuit Range/Performance
P0685	ECM/PCM Power Relay Control Circuit/Open
P0686	ECM/PCM Power Relay Control Circuit Low
P0687	ECM/PCM Power Relay Control Circuit High
P0688	ECM/PCM Power Relay Sense Circuit/Open
P0689	ECM/PCM Power Relay Sense Circuit Low
P068A	ECM/PCM Power Relay De-Energized Performance - Too Early
P068B	ECM/PCM Power Relay De-Energized Performance - Too Late
P068C	Cylinder 7 Glow Plug Control Circuit Low
P068D	Cylinder 7 Glow Plug Control Circuit High
P068E	Cylinder 8 Glow Plug Control Circuit Low
P068F	Cylinder 8 Glow Plug Control Circuit High
P0690	ECM/PCM Power Relay Sense Circuit High
P0691	Fan 1 Control Circuit Low
P0692	Fan 1 Control Circuit High
P0693	Fan 2 Control Circuit Low
P0694	Fan 2 Control Circuit High
P0695	Fan 3 Control Circuit Low
P0696	Fan 3 Control Circuit High
P0697	Sensor Reference Voltage "C" Circuit/Open
P0698	Sensor Reference Voltage "C" Circuit Low
P0699	Sensor Reference Voltage "C" Circuit High
P069A	Cylinder 9 Glow Plug Control Circuit Low
P069B	Cylinder 9 Glow Plug Control Circuit High
P069C	Cylinder 10 Glow Plug Control Circuit Low
P069D	Cylinder 10 Glow Plug Control Circuit High
P069E	Fuel Pump Control Module Requested MIL Illumination
P069F	Throttle Actuator Control Lamp Control Circuit
P06A0	Variable A/C Compressor Control Circuit
P06A1	Variable A/C Compressor Control Circuit Low
P06A2	Variable A/C Compressor Control Circuit High
P06A3	Sensor Reference Voltage "D" Circuit/Open
P06A4	Sensor Reference Voltage "D" Circuit Low
P06A5	Sensor Reference Voltage "D" Circuit High

P06A6	Sensor Reference Voltage "A" Circuit Range/Performance
P06A7	Sensor Reference Voltage "B" Circuit Range/Performance
P06A8	Sensor Reference Voltage "C" Circuit Range/Performance
P06A9	Sensor Reference Voltage "D" Circuit Range/Performance
P06AA	PCM/ECM/TCM Internal Temperature "B" Too High
P06AB	PCM/ECM/TCM Internal Temperature Sensor "B" Circuit
P06AC	PCM/ECM/TCM Internal Temperature Sensor "B" Range/Performance
P06AD	PCM/ECM/TCM Internal Temperature Sensor "B" Circuit Low
P06AE	PCM/ECM/TCM Internal Temperature Sensor "B" Circuit High
P06AF	Torque Management System - Forced Engine Shutdown
P06B0	Sensor Power Supply "A" Circuit/Open
P06B1	Sensor Power Supply "A" Circuit Low
P06B2	Sensor Power Supply "A" Circuit High
P06B3	Sensor Power Supply "B" Circuit/Open
P06B4	Sensor Power Supply "B" Circuit Low
P06B5	Sensor Power Supply "B" Circuit High
P06B6	Internal Control Module Knock Sensor Processor 1 Performance
P06B7	Internal Control Module Knock Sensor Processor 2 Performance
P06B8	Internal Control Module Non-Volatile Random Access Memory (NVRAM) Error
P06B9	Cylinder 1 Glow Plug Circuit Range/Performance
P06BA	Cylinder 2 Glow Plug Circuit Range/Performance
P06BB	Cylinder 3 Glow Plug Circuit Range/Performance
P06BC	Cylinder 4 Glow Plug Circuit Range/Performance
P06BD	Cylinder 5 Glow Plug Circuit Range/Performance
P06BE	Cylinder 6 Glow Plug Circuit Range/Performance
P06BF	Cylinder 7 Glow Plug Circuit Range/Performance
P06C0	Cylinder 8 Glow Plug Circuit Range/Performance
P06C1	Cylinder 9 Glow Plug Circuit Range/Performance
P06C2	Cylinder 10 Glow Plug Circuit Range/Performance
P06C3	Cylinder 11 Glow Plug Circuit Range/Performance
P06C4	Cylinder 12 Glow Plug Circuit Range/Performance
P06C5	Cylinder 1 Glow Plug Incorrect
P06C6	Cylinder 2 Glow Plug Incorrect
P06C7	Cylinder 3 Glow Plug Incorrect
P06C8	Cylinder 4 Glow Plug Incorrect
P06C9	Cylinder 5 Glow Plug Incorrect
P06CA	Cylinder 6 Glow Plug Incorrect
P06CB	Cylinder 7 Glow Plug Incorrect

P06CC	Cylinder 8 Glow Plug Incorrect
P06CD	Cylinder 9 Glow Plug Incorrect
P06CE	Cylinder 10 Glow Plug Incorrect
P06CF	Cylinder 11 Glow Plug Incorrect
P06D0	Cylinder 12 Glow Plug Incorrect
P06D1	Internal Control Module Ignition Coil Control Performance
P0700	Transmission Control System (MIL Request)
P0701	Transmission Control System Range/Performance
P0702	Transmission Control System Electrical
P0703	Brake Switch "B" Circuit
P0704	Clutch Switch Input Circuit
P0705	Transmission Range Sensor "A" Circuit (PRNDL Input)
P0706	Transmission Range Sensor "A" Circuit Range/Performance
P0707	Transmission Range Sensor "A" Circuit Low
P0708	Transmission Range Sensor "A" Circuit High
P0709	Transmission Range Sensor "A" Circuit Intermittent
P070A	Transmission Fluid Level Sensor Circuit
P070B	Transmission Fluid Level Sensor Circuit Range/Performance
P070C	Transmission Fluid Level Sensor Circuit Low
P070D	Transmission Fluid Level Sensor Circuit High
P070E	Transmission Fluid Level Sensor Circuit intermittent/Erratic
P070F	Transmission Fluid Level Too Low
P0710	Transmission Fluid Temperature Sensor "A" Circuit
P0711	Transmission Fluid Temperature Sensor "A" Circuit Range/Performance
P0712	Transmission Fluid Temperature Sensor "A" Circuit Low
P0713	Transmission Fluid Temperature Sensor "A" Circuit High
P0714	Transmission Fluid Temperature Sensor "A" Circuit Intermittent
P0715	Input/Turbine Speed Sensor "A" Circuit
P0716	Input/Turbine Speed Sensor "A" Circuit Range/Performance
P0717	Input/Turbine Speed Sensor "A" Circuit No Signal
P0718	Input/Turbine Speed Sensor "A" Circuit Intermittent
P0719	Brake Switch "B" Circuit Low
P071A	Transmission Mode Switch "A" Circuit
P071B	Transmission Mode Switch "A" Circuit Low
P071C	Transmission Mode Switch "A" Circuit High
P071D	Transmission Mode Switch "B" Circuit
P071E	Transmission Mode Switch "B" Circuit Low
P071F	Transmission Mode Switch "B" Circuit High

P0720	Output Speed Sensor Circuit
P0721	Output Speed Sensor Circuit Range/Performance
P0722	Output Speed Sensor Circuit No Signal
P0723	Output Speed Sensor Circuit Intermittent
P0724	Brake Switch "B" Circuit High
P0725	Engine Speed Input Circuit
P0726	Engine Speed Input Circuit Range/Performance
P0727	Engine Speed Input Circuit No Signal
P0728	Engine Speed Input Circuit Intermittent
P0729	Gear 6 Incorrect Ratio
P072A	Stuck in Neutral
P072B	Stuck In Reverse
P072C	Stuck in Gear 1
P072D	Stuck in Gear 2
P072E	Stuck in Gear 3
P072F	Stuck in Gear 4
P0730	Incorrect Gear Ratio
P0731	Gear 1 Incorrect Ratio
P0732	Gear 2 Incorrect Ratio
P0733	Gear 3 Incorrect Ratio
P0734	Gear 4 Incorrect Ratio
P0735	Gear 5 Incorrect Ratio
P0736	Reverse Incorrect Ratio
P0737	TCM Engine Speed Output Circuit
P0738	TCM Engine Speed Output Circuit Low
P0739	TCM Engine Speed Output Circuit High
P073A	Stuck in Gear 5
P073B	Stuck in Gear 6
P073C	Stuck in Gear 7
P073D	Unable to Engage Neutral
P073E	Unable to Engage Reverse
P073F	Unable to Engage Gear 1
P0740	Torque Converter Clutch Circuit/Open
P0741	Torque Converter Clutch Circuit Performance/Stuck Off
P0742	Torque Converter Clutch Circuit Stuck On
P0743	Torque Converter Clutch Circuit Electrical
P0744	Torque Converter Clutch Circuit Intermittent
P0745	Pressure Control Solenoid "A"

P0746 Pressure Control Solenoid "A" Performance/Stuck Off P0747 Pressure Control Solenoid "A" Stuck On P0748 Pressure Control Solenoid "A" Electrical P0749 Pressure Control Solenoid "A" Intermittent P0744 Unable To Engage Gear 2 P074B Unable To Engage Gear 3 P074C Unable To Engage Gear 4 P074D Unable To Engage Gear 4 P074D Unable To Engage Gear 6 P074F Unable To Engage Gear 6 P074F Unable To Engage Gear 7 P0750 Shift Solenoid "A" Performance/Stuck Off P0751 Shift Solenoid "A" Performance/Stuck Off P0752 Shift Solenoid "A" Petromance/Stuck Off P0753 Shift Solenoid "A" Intermittent P0754 Shift Solenoid "A" Intermittent P0755 Shift Solenoid "B" Performance/Stuck Off P0757 Shift Solenoid "B" Petromance/Stuck Off P0757 Shift Solenoid "B" Intermittent P0758 Shift Solenoid "B" Intermittent P0759 Shift Solenoid "B" Intermittent P0750 Shift Solenoid "G" Petromance/Stuck Off P0757 Shift Solenoid "G" Petromance/Stuck Off P0758 Shift Solenoid "G" Petromance/Stuck Off P0759 Shift Solenoid "G" Petromance/Stuck Off P0750 Shift Solenoid "G" Intermittent P0755 Shift Solenoid "G" Petromance/Stuck Off P0750 Shift Solenoid "G" Intermittent P0751 Shift Solenoid "G" Stuck On P0752 Shift Solenoid "G" Intermittent P0753 Shift Solenoid "G" Intermittent P0754 Shift Solenoid "C" Petromance/Stuck Off P0755 Shift Solenoid "C" Petromance/Stuck Off P0760 Shift Solenoid "C" Intermittent P0761 Shift Solenoid "C" Petromance/Stuck Off P0762 Shift Solenoid "C" Intermittent P0763 Shift Solenoid "C" Intermittent P0766 Shift Solenoid "D" Petromance/Stuck Off P0767 Shift Solenoid "D" Intermittent P0768 Shift Solenoid "D" Intermittent		
P0748 Pressure Control Solenoid "A" Electrical P0749 Pressure Control Solenoid "A" Intermittent P074A Unable To Engage Gear 2 P074B Unable To Engage Gear 3 P074C Unable To Engage Gear 4 P074D Unable To Engage Gear 5 P074E Unable To Engage Gear 6 P074F Unable To Engage Gear 6 P074F Unable To Engage Gear 6 P074F Unable To Engage Gear 7 P0750 Shift Solenoid "A" P0751 Shift Solenoid "A" Performance/Stuck Off P0752 Shift Solenoid "A" Electrical P0753 Shift Solenoid "A" Intermittent P0755 Shift Solenoid "A" Intermittent P0755 Shift Solenoid "B" Performance/Stuck Off P0756 Shift Solenoid "B" Electrical P0757 Shift Solenoid "B" Intermittent P0758 Shift Solenoid "B" Intermittent P0759 Shift Solenoid "B" Stuck On P0759 Shift Solenoid "B" Stuck On P0750 Shift Solenoid "B" Stuck On P0750 Shift Solenoid "G" Performance/Stuck Off P0750 Shift Solenoid "G" Intermittent P0750 Shift Solenoid "G" Intermittent P0750 Shift Solenoid "G" Performance/Stuck Off P0750 Shift Solenoid "G" Intermittent P0751 Shift Solenoid "G" Stuck On P0752 Shift Solenoid "G" Electrical P0754 Shift Solenoid "G" Electrical P0755 Shift Solenoid "G" Electrical P0756 Shift Solenoid "G" Electrical P0757 Shift Solenoid "G" Electrical P0758 Shift Solenoid "G" Electrical P0759 Shift Solenoid "G" Electrical P0760 Shift Solenoid "C" Intermittent P0756 Shift Solenoid "C" Electrical P0761 Shift Solenoid "C" Intermittent P0762 Shift Solenoid "C" Intermittent P0763 Shift Solenoid "C" Intermittent P0764 Shift Solenoid "D" Performance/Stuck Off P0765 Shift Solenoid "D" Intermittent P0766 Shift Solenoid "D" Stuck On P0768 Shift Solenoid "D" Intermittent P0768 Shift Solenoid "D" Intermittent P0769 Shift Solenoid "D" Intermittent P0769 Shift Solenoid "D" Intermittent P0760 Shift Solenoid "D" Intermittent P0760 Shift Solenoid "D" Intermittent	P0746	Pressure Control Solenoid "A" Performance/Stuck Off
P0749 Pressure Control Solenoid "A" Intermittent P074A Unable To Engage Gear 2 P074B Unable To Engage Gear 3 P074C Unable To Engage Gear 4 P074D Unable To Engage Gear 4 P074D Unable To Engage Gear 6 P074F Unable To Engage Gear 6 P074F Unable To Engage Gear 6 P074F Unable To Engage Gear 7 P0750 Shift Solenoid "A" Performance/Stuck Off P0751 Shift Solenoid "A" Performance/Stuck Off P0752 Shift Solenoid "A" Electrical P0753 Shift Solenoid "A" Electrical P0754 Shift Solenoid "B" Electrical P0755 Shift Solenoid "B" Performance/Stuck Off P0756 Shift Solenoid "B" Electrical P0757 Shift Solenoid "B" Electrical P0758 Shift Solenoid "B" Electrical P0759 Shift Solenoid "B" Intermittent P0759 Shift Solenoid "G" Performance/Stuck Off P0759 Shift Solenoid "G" Performance/Stuck Off P0750 Shift Solenoid "G" Performance/Stuck Off P0750 Shift Solenoid "G" Electrical P0750 Shift Solenoid "G" Electrical P0751 Shift Solenoid "G" Electrical P0752 Shift Solenoid "G" Electrical P0754 Shift Solenoid "G" Electrical P0755 Shift Solenoid "G" Electrical P0756 Shift Solenoid "G" Electrical P0757 Transmission Fluid Level Too High P0760 Shift Solenoid "C" Performance/Stuck Off P0761 Shift Solenoid "C" Electrical P0762 Shift Solenoid "C" Electrical P0763 Shift Solenoid "C" Electrical P0764 Shift Solenoid "C" Electrical P0765 Shift Solenoid "C" Electrical P0766 Shift Solenoid "C" Electrical P0767 Shift Solenoid "C" Electrical P0768 Shift Solenoid "D" Performance/Stuck Off P0768 Shift Solenoid "D" Performance/Stuck Off P0768 Shift Solenoid "D" Electrical P0769 Shift Solenoid "D" Electrical P0769 Shift Solenoid "D" Electrical	P0747	Pressure Control Solenoid "A" Stuck On
P074A Unable To Engage Gear 2 P074B Unable To Engage Gear 3 P074C Unable To Engage Gear 4 P074D Unable To Engage Gear 5 P074E Unable To Engage Gear 6 P074F Unable To Engage Gear 6 P074F Unable To Engage Gear 7 P0750 Shift Solenoid "A" P0751 Shift Solenoid "A" Performance/Stuck Off P0752 Shift Solenoid "A" Electrical P0753 Shift Solenoid "A" Electrical P0754 Shift Solenoid "A" Electrical P0755 Shift Solenoid "B" Performance/Stuck Off P0755 Shift Solenoid "B" Performance/Stuck Off P0757 Shift Solenoid "B" Performance/Stuck Off P0758 Shift Solenoid "B" Electrical P0759 Shift Solenoid "B" Intermittent P0759 Shift Solenoid "B" Intermittent P0750 Shift Solenoid "B" Intermittent P0750 Shift Solenoid "G" Performance/Stuck Off P0750 Shift Solenoid "G" Performance/Stuck Off P0750 Shift Solenoid "G" Performance/Stuck Off P0750 Shift Solenoid "G" Electrical P0755 Transmission Fluid Level Too High P0760 Shift Solenoid "C" Performance/Stuck Off P0761 Shift Solenoid "C" Stuck On P0763 Shift Solenoid "C" Electrical P0764 Shift Solenoid "C" Electrical P0765 Shift Solenoid "C" Electrical P0766 Shift Solenoid "C" Electrical P0767 Shift Solenoid "C" Electrical P0768 Shift Solenoid "C" Electrical P0769 Shift Solenoid "C" Electrical P0766 Shift Solenoid "C" Electrical P0767 Shift Solenoid "C" Electrical P0768 Shift Solenoid "D" Performance/Stuck Off P0768 Shift Solenoid "D" Electrical P0769 Shift Solenoid "D" Electrical P0769 Shift Solenoid "D" Electrical	P0748	Pressure Control Solenoid "A" Electrical
P074B Unable To Engage Gear 3 P074C Unable To Engage Gear 4 P074D Unable To Engage Gear 5 P074E Unable To Engage Gear 6 P074F Unable To Engage Gear 7 P0750 Shift Solenoid "A" P0751 Shift Solenoid "A" Performance/Stuck Off P0752 Shift Solenoid "A" Electrical P0753 Shift Solenoid "A" Electrical P0754 Shift Solenoid "A" Intermittent P0755 Shift Solenoid "B" Performance/Stuck Off P0756 Shift Solenoid "B" Electrical P0757 Shift Solenoid "B" Electrical P0758 Shift Solenoid "B" Electrical P0759 Shift Solenoid "B" Stuck On P0758 Shift Solenoid "B" Intermittent P0750 Shift Solenoid "B" Ferformance/Stuck Off P0750 Shift Solenoid "G" Performance/Stuck Off P0750 Shift Solenoid "G" Electrical P0750 Shift Solenoid "G" Electrical P0751 Shift Solenoid "G" Electrical P0752 Shift Solenoid "G" Electrical P0753 Shift Solenoid "G" Electrical P0754 Shift Solenoid "G" Intermittent P0755 Shift Solenoid "G" Electrical P0756 Shift Solenoid "G" Electrical P0757 Transmission Fluid Level Too High P0758 Shift Solenoid "C" Electrical P0760 Shift Solenoid "C" Electrical P0761 Shift Solenoid "C" Electrical P0763 Shift Solenoid "C" Electrical P0764 Shift Solenoid "D" Performance/Stuck Off P0767 Shift Solenoid "D" Performance/Stuck Off P0768 Shift Solenoid "D" Stuck On P0769 Shift Solenoid "D" Electrical P0760 Shift Solenoid "D" Electrical	P0749	Pressure Control Solenoid "A" Intermittent
P074C Unable To Engage Gear 4 P074D Unable To Engage Gear 5 P074E Unable To Engage Gear 6 P074F Unable To Engage Gear 7 P0750 Shift Solenoid "A" P0751 Shift Solenoid "A" Performance/Stuck Off P0752 Shift Solenoid "A" Electrical P0753 Shift Solenoid "A" Electrical P0754 Shift Solenoid "B" Electrical P0755 Shift Solenoid "B" Performance/Stuck Off P0755 Shift Solenoid "B" Electrical P0756 Shift Solenoid "B" Performance/Stuck Off P0757 Shift Solenoid "B" Electrical P0758 Shift Solenoid "B" Electrical P0759 Shift Solenoid "B" Electrical P0759 Shift Solenoid "G" Electrical P0750 Shift Solenoid "G" Electrical P0751 Shift Solenoid "G" Electrical P0752 Shift Solenoid "G" Electrical P0753 Shift Solenoid "G" Electrical P0754 Shift Solenoid "G" Electrical P0755 Shift Solenoid "G" Electrical P0756 Shift Solenoid "G" Electrical P0757 Shift Solenoid "G" Electrical P0758 Shift Solenoid "G" Electrical P0759 Shift Solenoid "G" Electrical P0750 Shift Solenoid "G" Electrical P0751 Shift Solenoid "G" Electrical P0752 Shift Solenoid "G" Electrical P0754 Shift Solenoid "C" Electrical P0765 Shift Solenoid "C" Electrical P0760 Shift Solenoid "C" Electrical P0761 Shift Solenoid "C" Electrical P0763 Shift Solenoid "C" Electrical P0764 Shift Solenoid "C" Intermittent P0765 Shift Solenoid "C" Electrical P0766 Shift Solenoid "D" Performance/Stuck Off P0767 Shift Solenoid "D" Performance/Stuck Off P0768 Shift Solenoid "D" Performance/Stuck Off P0769 Shift Solenoid "D" Electrical P0760 Shift Solenoid "D" Electrical	P074A	Unable To Engage Gear 2
P074D Unable To Engage Gear 5 P074E Unable To Engage Gear 6 P074F Unable To Engage Gear 7 P0750 Shift Solenoid "A" Performance/Stuck Off P0751 Shift Solenoid "A" Performance/Stuck Off P0752 Shift Solenoid "A" Stuck On P0753 Shift Solenoid "A" Electrical P0754 Shift Solenoid "B" Performance/Stuck Off P0755 Shift Solenoid "B" Performance/Stuck Off P0756 Shift Solenoid "B" Performance/Stuck Off P0757 Shift Solenoid "B" Performance/Stuck Off P0758 Shift Solenoid "B" Electrical P0759 Shift Solenoid "B" Intermittent P075A Shift Solenoid "G" Performance/Stuck Off P075B Shift Solenoid "G" Performance/Stuck Off P075C Shift Solenoid "G" Electrical P075B Shift Solenoid "G" Electrical P075C Shift Solenoid "G" Electrical P075C Shift Solenoid "G" Intermittent P075F Transmission Fluid Level Too High P0760 Shift Solenoid "C" Performance/Stuck Off P0761 Shift Solenoid "C" Electrical P0762 Shift Solenoid "C" Electrical P0763 Shift Solenoid "C" Electrical P0764 Shift Solenoid "C" Electrical P0765 Shift Solenoid "C" Electrical P0766 Shift Solenoid "C" Electrical P0767 Shift Solenoid "C" Intermittent P0768 Shift Solenoid "C" Intermittent P0769 Shift Solenoid "D" Electrical P0760 Shift Solenoid "D" Electrical	P074B	Unable To Engage Gear 3
P074E Unable To Engage Gear 6 P074F Unable To Engage Gear 7 P0750 Shift Solenoid "A" Performance/Stuck Off P0751 Shift Solenoid "A" Stuck On P0752 Shift Solenoid "A" Electrical P0753 Shift Solenoid "A" Intermittent P0755 Shift Solenoid "B" Performance/Stuck Off P0756 Shift Solenoid "B" Performance/Stuck Off P0757 Shift Solenoid "B" Performance/Stuck Off P0758 Shift Solenoid "B" Electrical P0759 Shift Solenoid "B" Intermittent P0750 Shift Solenoid "B" Electrical P0750 Shift Solenoid "G" Electrical P0751 Shift Solenoid "G" Electrical P0752 Shift Solenoid "G" Performance/Stuck Off P0753 Shift Solenoid "G" Performance/Stuck Off P0754 Shift Solenoid "G" Electrical P0755 Shift Solenoid "G" Electrical P0756 Shift Solenoid "G" Electrical P0757 Transmission Fluid Level Too High P0760 Shift Solenoid "C" Performance/Stuck Off P0761 Shift Solenoid "C" Performance/Stuck Off P0762 Shift Solenoid "C" Electrical P0764 Shift Solenoid "C" Electrical P0765 Shift Solenoid "C" Electrical P0766 Shift Solenoid "C" Electrical P0767 Shift Solenoid "C" Electrical P0768 Shift Solenoid "C" Electrical P0769 Shift Solenoid "D" Electrical P0760 Shift Solenoid "D" Electrical	P074C	Unable To Engage Gear 4
P074F Unable To Engage Gear 7 P0750 Shift Solenoid "A" P0751 Shift Solenoid "A" Performance/Stuck Off P0752 Shift Solenoid "A" Stuck On P0753 Shift Solenoid "A" Electrical P0754 Shift Solenoid "A" Intermittent P0755 Shift Solenoid "B" P0756 Shift Solenoid "B" Performance/Stuck Off P0757 Shift Solenoid "B" Stuck On P0758 Shift Solenoid "B" Electrical P0759 Shift Solenoid "B" Intermittent P0750 Shift Solenoid "B" Flectrical P0751 Shift Solenoid "B" Flectrical P0752 Shift Solenoid "G" Performance/Stuck Off P0753 Shift Solenoid "G" Performance/Stuck Off P0754 Shift Solenoid "G" Performance/Stuck Off P0755 Shift Solenoid "G" Performance/Stuck Off P0756 Shift Solenoid "G" Stuck On P0757 Transmission Fluid Level Too High P0758 Transmission Fluid Level Too High P0760 Shift Solenoid "C" Performance/Stuck Off P0761 Shift Solenoid "C" Stuck On P0762 Shift Solenoid "C" Stuck On P0763 Shift Solenoid "C" Stuck On P0764 Shift Solenoid "C" Electrical P0765 Shift Solenoid "C" Electrical P0766 Shift Solenoid "C" Intermittent P0767 Shift Solenoid "C" Intermittent P0768 Shift Solenoid "D" Performance/Stuck Off P0769 Shift Solenoid "D" Stuck On P0768 Shift Solenoid "D" Stuck On P0768 Shift Solenoid "D" Stuck On P0769 Shift Solenoid "D" Intermittent P0769 Shift Solenoid "D" Intermittent P0769 Shift Solenoid "D" Intermittent	P074D	Unable To Engage Gear 5
P0750 Shift Solenoid "A" P0751 Shift Solenoid "A" Performance/Stuck Off P0752 Shift Solenoid "A" Stuck On P0753 Shift Solenoid "A" Electrical P0754 Shift Solenoid "A" Intermittent P0755 Shift Solenoid "B" P0756 Shift Solenoid "B" Performance/Stuck Off P0757 Shift Solenoid "B" Stuck On P0758 Shift Solenoid "B" Electrical P0759 Shift Solenoid "B" Intermittent P0750 Shift Solenoid "B" Electrical P0751 Shift Solenoid "B" Stuck On P0752 Shift Solenoid "B" Intermittent P0753 Shift Solenoid "G" Performance/Stuck Off P0750 Shift Solenoid "G" Performance/Stuck Off P0751 Shift Solenoid "G" Performance/Stuck Off P0752 Shift Solenoid "G" Stuck On P0755 Shift Solenoid "G" Electrical P0755 Shift Solenoid "G" Intermittent P0756 Shift Solenoid "G" Intermittent P0757 Transmission Fluid Level Too High P0760 Shift Solenoid "C" Performance/Stuck Off P0761 Shift Solenoid "C" Stuck On P0762 Shift Solenoid "C" Stuck On P0763 Shift Solenoid "C" Electrical P0764 Shift Solenoid "C" Electrical P0765 Shift Solenoid "C" Intermittent P0766 Shift Solenoid "C" Intermittent P0767 Shift Solenoid "D" Performance/Stuck Off P0768 Shift Solenoid "D" Stuck On P0768 Shift Solenoid "D" Stuck On P0768 Shift Solenoid "D" Electrical P0769 Shift Solenoid "D" Intermittent P0769 Shift Solenoid "D" Intermittent	P074E	Unable To Engage Gear 6
P0751 Shift Solenoid "A" Performance/Stuck Off P0752 Shift Solenoid "A" Stuck On P0753 Shift Solenoid "A" Electrical P0754 Shift Solenoid "A" Intermittent P0755 Shift Solenoid "B" P0756 Shift Solenoid "B" Performance/Stuck Off P0757 Shift Solenoid "B" Stuck On P0758 Shift Solenoid "B" Electrical P0759 Shift Solenoid "B" Intermittent P0750 Shift Solenoid "B" Intermittent P0751 Shift Solenoid "G" P0752 Shift Solenoid "G" Performance/Stuck Off P0753 Shift Solenoid "G" Performance/Stuck Off P0754 Shift Solenoid "G" Performance/Stuck Off P0755 Shift Solenoid "G" Electrical P0756 Shift Solenoid "G" Intermittent P0757 Transmission Fluid Level Too High P0760 Shift Solenoid "C" Performance/Stuck Off P0761 Shift Solenoid "C" Performance/Stuck Off P0762 Shift Solenoid "C" Stuck On P0763 Shift Solenoid "C" Electrical P0764 Shift Solenoid "C" Intermittent P0765 Shift Solenoid "C" Intermittent P0766 Shift Solenoid "D" Performance/Stuck Off P0767 Shift Solenoid "D" Performance/Stuck Off P0768 Shift Solenoid "D" Performance/Stuck Off P0769 Shift Solenoid "D" Stuck On P0768 Shift Solenoid "D" Electrical P0769 Shift Solenoid "D" Intermittent P0760 Shift Solenoid "D" Electrical P0761 Shift Solenoid "D" Intermittent P0762 Shift Solenoid "D" Intermittent	P074F	Unable To Engage Gear 7
P0752 Shift Solenoid "A" Stuck On P0753 Shift Solenoid "A" Electrical P0754 Shift Solenoid "A" Intermittent P0755 Shift Solenoid "B" P0756 Shift Solenoid "B" Performance/Stuck Off P0757 Shift Solenoid "B" Stuck On P0758 Shift Solenoid "B" Electrical P0759 Shift Solenoid "B" Intermittent P075A Shift Solenoid "G" P075B Shift Solenoid "G" P075B Shift Solenoid "G" Performance/Stuck Off P075C Shift Solenoid "G" Stuck On P075D Shift Solenoid "G" Electrical P075E Shift Solenoid "G" Intermittent P075F Transmission Fluid Level Too High P0760 Shift Solenoid "C" P0761 Shift Solenoid "C" Performance/Stuck Off P0762 Shift Solenoid "C" Stuck On P0763 Shift Solenoid "C" Electrical P0764 Shift Solenoid "C" Intermittent P0765 Shift Solenoid "C" Intermittent P0766 Shift Solenoid "C" Intermittent P0767 Shift Solenoid "D" Performance/Stuck Off P0768 Shift Solenoid "D" Performance/Stuck Off P0769 Shift Solenoid "D" Stuck On P0768 Shift Solenoid "D" Stuck On P0768 Shift Solenoid "D" Electrical P0769 Shift Solenoid "D" Electrical P0769 Shift Solenoid "D" Intermittent P0760 Shift Solenoid "D" Electrical P0761 Shift Solenoid "D" Intermittent P0762 Shift Solenoid "D" Intermittent P0763 Shift Solenoid "D" Intermittent	P0750	Shift Solenoid "A"
P0753 Shift Solenoid "A" Electrical P0754 Shift Solenoid "A" Intermittent P0755 Shift Solenoid "B" P0756 Shift Solenoid "B" Performance/Stuck Off P0757 Shift Solenoid "B" Stuck On P0758 Shift Solenoid "B" Electrical P0759 Shift Solenoid "B" Intermittent P075A Shift Solenoid "B" Intermittent P075A Shift Solenoid "G" P075B Shift Solenoid "G" Performance/Stuck Off P075C Shift Solenoid "G" Electrical P075D Shift Solenoid "G" Stuck On P075D Shift Solenoid "G" Intermittent P075F Transmission Fluid Level Too High P076C Shift Solenoid "C" P0761 Shift Solenoid "C" Performance/Stuck Off P0762 Shift Solenoid "C" Performance/Stuck Off P0763 Shift Solenoid "C" Electrical P0764 Shift Solenoid "C" Electrical P0765 Shift Solenoid "C" Intermittent P0766 Shift Solenoid "C" Intermittent P0767 Shift Solenoid "D" Performance/Stuck Off P0768 Shift Solenoid "D" Performance/Stuck Off P0769 Shift Solenoid "D" Electrical P0769 Shift Solenoid "D" Electrical P0769 Shift Solenoid "D" Intermittent	P0751	Shift Solenoid "A" Performance/Stuck Off
P0754 Shift Solenoid "A" Intermittent P0755 Shift Solenoid "B" P0756 Shift Solenoid "B" Performance/Stuck Off P0757 Shift Solenoid "B" Stuck On P0758 Shift Solenoid "B" Electrical P0759 Shift Solenoid "B" Intermittent P075A Shift Solenoid "G" P075B Shift Solenoid "G" Performance/Stuck Off P075C Shift Solenoid "G" Stuck On P075D Shift Solenoid "G" Electrical P075E Shift Solenoid "G" Intermittent P075F Transmission Fluid Level Too High P0760 Shift Solenoid "C" P0761 Shift Solenoid "C" Performance/Stuck Off P0762 Shift Solenoid "C" Electrical P0763 Shift Solenoid "C" Electrical P0764 Shift Solenoid "C" Intermittent P0765 Shift Solenoid "C" Electrical P0766 Shift Solenoid "C" Intermittent P0767 Shift Solenoid "D" Performance/Stuck Off P0768 Shift Solenoid "D" Stuck On P0769 Shift Solenoid "D" Stuck On P0769 Shift Solenoid "D" Electrical P0769 Shift Solenoid "D" Electrical P0769 Shift Solenoid "D" Intermittent	P0752	Shift Solenoid "A" Stuck On
P0755 Shift Solenoid "B" P0756 Shift Solenoid "B" Performance/Stuck Off P0757 Shift Solenoid "B" Stuck On P0758 Shift Solenoid "B" Electrical P0759 Shift Solenoid "B" Intermittent P075A Shift Solenoid "G" P075B Shift Solenoid "G" P075B Shift Solenoid "G" Performance/Stuck Off P075C Shift Solenoid "G" Stuck On P075D Shift Solenoid "G" Electrical P075E Shift Solenoid "G" Intermittent P075F Transmission Fluid Level Too High P0760 Shift Solenoid "C" P0761 Shift Solenoid "C" Performance/Stuck Off P0762 Shift Solenoid "C" Stuck On P0763 Shift Solenoid "C" Stuck On P0764 Shift Solenoid "C" Intermittent P0765 Shift Solenoid "C" Intermittent P0766 Shift Solenoid "D" P0767 Shift Solenoid "D" Stuck On P0768 Shift Solenoid "D" Stuck On P0769 Shift Solenoid "D" Stuck On P0769 Shift Solenoid "D" Intermittent P0769 Shift Solenoid "D" Electrical P0769 Shift Solenoid "D" Intermittent P0769 Shift Solenoid "D" Intermittent P0760 Shift Solenoid "D" Intermittent P0761 Shift Solenoid "D" Intermittent P0762 Shift Solenoid "D" Intermittent P0763 Shift Solenoid "D" Intermittent P0764 Shift Solenoid "D" Intermittent P0765 Shift Solenoid "D" Intermittent P0766 Shift Solenoid "D" Intermittent	P0753	Shift Solenoid "A" Electrical
P0756 Shift Solenoid "B" Performance/Stuck Off P0757 Shift Solenoid "B" Stuck On P0758 Shift Solenoid "B" Electrical P0759 Shift Solenoid "B" Intermittent P075A Shift Solenoid "G" P075B Shift Solenoid "G" Performance/Stuck Off P075C Shift Solenoid "G" Stuck On P075D Shift Solenoid "G" Electrical P075E Shift Solenoid "G" Intermittent P075F Transmission Fluid Level Too High P0760 Shift Solenoid "C" P0761 Shift Solenoid "C" Performance/Stuck Off P0762 Shift Solenoid "C" Stuck On P0763 Shift Solenoid "C" Electrical P0764 Shift Solenoid "C" Intermittent P0765 Shift Solenoid "C" Intermittent P0766 Shift Solenoid "D" Performance/Stuck Off P0767 Shift Solenoid "D" Stuck On P0768 Shift Solenoid "D" Stuck On P0768 Shift Solenoid "D" Stuck On P0769 Shift Solenoid "D" Electrical P0769 Shift Solenoid "D" Electrical P0769 Shift Solenoid "D" Intermittent P0760 Shift Solenoid "D" Electrical P0761 Shift Solenoid "D" Electrical P0762 Shift Solenoid "D" Intermittent	P0754	Shift Solenoid "A" Intermittent
P0757 Shift Solenoid "B" Stuck On P0758 Shift Solenoid "B" Electrical P0759 Shift Solenoid "B" Intermittent P075A Shift Solenoid "G" P075B Shift Solenoid "G" P075B Shift Solenoid "G" Performance/Stuck Off P075C Shift Solenoid "G" Stuck On P075D Shift Solenoid "G" Electrical P075E Shift Solenoid "G" Intermittent P075F Transmission Fluid Level Too High P0760 Shift Solenoid "C" P0761 Shift Solenoid "C" Performance/Stuck Off P0762 Shift Solenoid "C" Stuck On P0763 Shift Solenoid "C" Electrical P0764 Shift Solenoid "C" Intermittent P0765 Shift Solenoid "C" Intermittent P0766 Shift Solenoid "D" Performance/Stuck Off P0767 Shift Solenoid "D" Stuck On P0768 Shift Solenoid "D" Stuck On P0768 Shift Solenoid "D" Electrical P0769 Shift Solenoid "D" Intermittent P0760 Shift Solenoid "D" Electrical P0761 Shift Solenoid "D" Intermittent P0762 Shift Solenoid "D" Intermittent	P0755	Shift Solenoid "B"
P0758 Shift Solenoid "B" Electrical P0759 Shift Solenoid "B" Intermittent P075A Shift Solenoid "G" P075B Shift Solenoid "G" Performance/Stuck Off P075C Shift Solenoid "G" Stuck On P075D Shift Solenoid "G" Electrical P075E Shift Solenoid "G" Intermittent P075F Transmission Fluid Level Too High P0760 Shift Solenoid "C" P0761 Shift Solenoid "C" Performance/Stuck Off P0762 Shift Solenoid "C" Stuck On P0763 Shift Solenoid "C" Electrical P0764 Shift Solenoid "C" Intermittent P0765 Shift Solenoid "C" Intermittent P0766 Shift Solenoid "D" Performance/Stuck Off P0767 Shift Solenoid "D" Performance/Stuck Off P0768 Shift Solenoid "D" Electrical P0768 Shift Solenoid "D" Electrical P0769 Shift Solenoid "D" Intermittent P0760 Shift Solenoid "D" Electrical P0761 Shift Solenoid "D" Electrical P0762 Shift Solenoid "D" Intermittent P0763 Shift Solenoid "D" Intermittent P0764 Shift Solenoid "D" Intermittent	P0756	Shift Solenoid "B" Performance/Stuck Off
P0759 Shift Solenoid "B" Intermittent P075A Shift Solenoid "G" P075B Shift Solenoid "G" Performance/Stuck Off P075C Shift Solenoid "G" Stuck On P075D Shift Solenoid "G" Electrical P075E Shift Solenoid "G" Intermittent P075F Transmission Fluid Level Too High P0760 Shift Solenoid "C" P0761 Shift Solenoid "C" Performance/Stuck Off P0762 Shift Solenoid "C" Stuck On P0763 Shift Solenoid "C" Electrical P0764 Shift Solenoid "C" Intermittent P0765 Shift Solenoid "D" P0766 Shift Solenoid "D" Stuck On P0767 Shift Solenoid "D" Stuck On P0768 Shift Solenoid "D" Stuck On P0769 Shift Solenoid "D" Intermittent P0769 Shift Solenoid "D" Intermittent P0760 Shift Solenoid "D" Electrical	P0757	Shift Solenoid "B" Stuck On
P075A Shift Solenoid "G" P075B Shift Solenoid "G" Performance/Stuck Off P075C Shift Solenoid "G" Stuck On P075D Shift Solenoid "G" Electrical P075E Shift Solenoid "G" Intermittent P075F Transmission Fluid Level Too High P0760 Shift Solenoid "C" P0761 Shift Solenoid "C" Performance/Stuck Off P0762 Shift Solenoid "C" Stuck On P0763 Shift Solenoid "C" Electrical P0764 Shift Solenoid "C" Intermittent P0765 Shift Solenoid "D" P0766 Shift Solenoid "D" Stuck On P0767 Shift Solenoid "D" Stuck On P0768 Shift Solenoid "D" Stuck On P0769 Shift Solenoid "D" Electrical	P0758	Shift Solenoid "B" Electrical
P075B Shift Solenoid "G" Performance/Stuck Off P075C Shift Solenoid "G" Stuck On P075D Shift Solenoid "G" Electrical P075E Shift Solenoid "G" Intermittent P075F Transmission Fluid Level Too High P0760 Shift Solenoid "C" P0761 Shift Solenoid "C" Performance/Stuck Off P0762 Shift Solenoid "C" Stuck On P0763 Shift Solenoid "C" Electrical P0764 Shift Solenoid "C" Intermittent P0765 Shift Solenoid "D" P0766 Shift Solenoid "D" Performance/Stuck Off P0767 Shift Solenoid "D" Stuck On P0768 Shift Solenoid "D" Electrical P0769 Shift Solenoid "D" Intermittent	P0759	Shift Solenoid "B" Intermittent
P075C Shift Solenoid "G" Stuck On P075D Shift Solenoid "G" Electrical P075E Shift Solenoid "G" Intermittent P075F Transmission Fluid Level Too High P0760 Shift Solenoid "C" P0761 Shift Solenoid "C" Performance/Stuck Off P0762 Shift Solenoid "C" Stuck On P0763 Shift Solenoid "C" Electrical P0764 Shift Solenoid "C" Intermittent P0765 Shift Solenoid "D" P0766 Shift Solenoid "D" Performance/Stuck Off P0767 Shift Solenoid "D" Stuck On P0768 Shift Solenoid "D" Electrical P0769 Shift Solenoid "D" Intermittent	P075A	Shift Solenoid "G"
P075D Shift Solenoid "G" Electrical P075E Shift Solenoid "G" Intermittent  P075F Transmission Fluid Level Too High P0760 Shift Solenoid "C" P0761 Shift Solenoid "C" Performance/Stuck Off P0762 Shift Solenoid "C" Stuck On P0763 Shift Solenoid "C" Electrical P0764 Shift Solenoid "C" Intermittent P0765 Shift Solenoid "D" P0766 Shift Solenoid "D" Performance/Stuck Off P0767 Shift Solenoid "D" Stuck On P0768 Shift Solenoid "D" Electrical P0769 Shift Solenoid "D" Intermittent	P075B	Shift Solenoid "G" Performance/Stuck Off
P075E Shift Solenoid "G" Intermittent P075F Transmission Fluid Level Too High P0760 Shift Solenoid "C" P0761 Shift Solenoid "C" Performance/Stuck Off P0762 Shift Solenoid "C" Stuck On P0763 Shift Solenoid "C" Electrical P0764 Shift Solenoid "C" Intermittent P0765 Shift Solenoid "D" P0766 Shift Solenoid "D" Performance/Stuck Off P0767 Shift Solenoid "D" Stuck On P0768 Shift Solenoid "D" Electrical P0769 Shift Solenoid "D" Intermittent P0760 Shift Solenoid "D" Intermittent	P075C	Shift Solenoid "G" Stuck On
P075F Transmission Fluid Level Too High P0760 Shift Solenoid "C" P0761 Shift Solenoid "C" Performance/Stuck Off P0762 Shift Solenoid "C" Stuck On P0763 Shift Solenoid "C" Electrical P0764 Shift Solenoid "C" Intermittent P0765 Shift Solenoid "D" P0766 Shift Solenoid "D" Performance/Stuck Off P0767 Shift Solenoid "D" Stuck On P0768 Shift Solenoid "D" Electrical P0769 Shift Solenoid "D" Intermittent P0760 Shift Solenoid "D" Intermittent	P075D	Shift Solenoid "G" Electrical
P0760 Shift Solenoid "C" P0761 Shift Solenoid "C" Performance/Stuck Off P0762 Shift Solenoid "C" Stuck On P0763 Shift Solenoid "C" Electrical P0764 Shift Solenoid "C" Intermittent P0765 Shift Solenoid "D" P0766 Shift Solenoid "D" Performance/Stuck Off P0767 Shift Solenoid "D" Stuck On P0768 Shift Solenoid "D" Electrical P0769 Shift Solenoid "D" Intermittent P076A Shift Solenoid "D" Intermittent	P075E	Shift Solenoid "G" Intermittent
P0761 Shift Solenoid "C" Performance/Stuck Off P0762 Shift Solenoid "C" Stuck On P0763 Shift Solenoid "C" Electrical P0764 Shift Solenoid "C" Intermittent P0765 Shift Solenoid "D" P0766 Shift Solenoid "D" Performance/Stuck Off P0767 Shift Solenoid "D" Stuck On P0768 Shift Solenoid "D" Electrical P0769 Shift Solenoid "D" Intermittent P076A Shift Solenoid "D" Intermittent	P075F	Transmission Fluid Level Too High
P0762 Shift Solenoid "C" Stuck On P0763 Shift Solenoid "C" Electrical P0764 Shift Solenoid "C" Intermittent P0765 Shift Solenoid "D" P0766 Shift Solenoid "D" Performance/Stuck Off P0767 Shift Solenoid "D" Stuck On P0768 Shift Solenoid "D" Electrical P0769 Shift Solenoid "D" Intermittent P076A Shift Solenoid "D" Intermittent	P0760	Shift Solenoid "C"
P0763 Shift Solenoid "C" Electrical P0764 Shift Solenoid "C" Intermittent P0765 Shift Solenoid "D" P0766 Shift Solenoid "D" Performance/Stuck Off P0767 Shift Solenoid "D" Stuck On P0768 Shift Solenoid "D" Electrical P0769 Shift Solenoid "D" Intermittent P076A Shift Solenoid "H"	P0761	Shift Solenoid "C" Performance/Stuck Off
P0764 Shift Solenoid "C" Intermittent P0765 Shift Solenoid "D" P0766 Shift Solenoid "D" Performance/Stuck Off P0767 Shift Solenoid "D" Stuck On P0768 Shift Solenoid "D" Electrical P0769 Shift Solenoid "D" Intermittent P076A Shift Solenoid "H"	P0762	Shift Solenoid "C" Stuck On
P0765 Shift Solenoid "D" P0766 Shift Solenoid "D" Performance/Stuck Off P0767 Shift Solenoid "D" Stuck On P0768 Shift Solenoid "D" Electrical P0769 Shift Solenoid "D" Intermittent P076A Shift Solenoid "H"	P0763	Shift Solenoid "C" Electrical
P0766 Shift Solenoid "D" Performance/Stuck Off P0767 Shift Solenoid "D" Stuck On P0768 Shift Solenoid "D" Electrical P0769 Shift Solenoid "D" Intermittent P076A Shift Solenoid "H"	P0764	Shift Solenoid "C" Intermittent
P0767 Shift Solenoid "D" Stuck On P0768 Shift Solenoid "D" Electrical P0769 Shift Solenoid "D" Intermittent P076A Shift Solenoid "H"	P0765	Shift Solenoid "D"
P0768 Shift Solenoid "D" Electrical P0769 Shift Solenoid "D" Intermittent P076A Shift Solenoid "H"	P0766	Shift Solenoid "D" Performance/Stuck Off
P0769 Shift Solenoid "D" Intermittent P076A Shift Solenoid "H"	P0767	Shift Solenoid "D" Stuck On
P076A Shift Solenoid "H"	P0768	Shift Solenoid "D" Electrical
	P0769	Shift Solenoid "D" Intermittent
P076B Shift Solenoid "H" Performance/Stuck Off	P076A	Shift Solenoid "H"
	P076B	Shift Solenoid "H" Performance/Stuck Off

P076C	Shift Solenoid "H" Stuck On
P076D	Shift Solenoid "H" Electrical
P076E	Shift Solenoid "H" Intermittent
P076F	Gear 7 Incorrect Ratio
P0770	Shift Solenoid "E"
P0771	Shift Solenoid "E" Performance/Stuck Off
P0772	Shift Solenoid "E" Stuck On
P0773	Shift Solenoid "E" Electrical
P0774	Shift Solenoid "E" Intermittent
P0775	Pressure Control Solenoid "B"
P0776	Pressure Control Solenoid "B" Performance/Stuck Off
P0777	Pressure Control Solenoid "B" Stuck On
P0778	Pressure Control Solenoid "B" Electrical
P0779	Pressure Control Solenoid "B" Intermittent
P077A	Output Speed Sensor Circuit - Loss of Direction Signal
P077B	Output Speed Sensor Circuit - Direction Error
P0780	Shift Error
P0781	1-2 Shift
P0782	2-3 Shift
P0783	3-4 Shift
P0784	4-5 Shift
P0785	Shift Timing Solenoid "A"
P0786	Shift Timing Solenoid "A" Range/Performance
P0787	Shift Timing Solenoid "A" Low
P0788	Shift Timing Solenoid "A" High
P0789	Shift Timing Solenoid "A" Intermittent
P078A	Shift Timing Solenoid "B"
P078B	Shift Timing Solenoid "B" Range/Performance
P078C	Shift Timing Solenoid "B" Low
P078D	Shift Timing Solenoid "B" High
P078E	Shift Timing Solenoid "B" Intermittent
P0790	Normal/Performance Switch Circuit
P0791	Intermediate Shaft Speed Sensor "A" Circuit
P0792	Intermediate Shaft Speed Sensor "A" Circuit Range/Performance
P0793	Intermediate Shaft Speed Sensor "A" Circuit No Signal
P0794	Intermediate Shaft Speed Sensor "A" Circuit Intermittent
P0795	Pressure Control Solenoid "C"
P0796	Pressure Control Solenoid "C" Performance/Stuck Off

	T
P0797	Pressure Control Solenoid "C" Stuck On
P0798	Pressure Control Solenoid "C" Electrical
P0799	Pressure Control Solenoid "C" Intermittent
P079A	Transmission Friction Element "A" Slip Detected
P079B	Transmission Friction Element "B" Slip Detected
P079C	Transmission Friction Element "C" Slip Detected
P079D	Transmission Friction Element "D" Slip Detected
P079E	Transmission Friction Element "E" Slip Detected
P079F	Transmission Friction Element "F" Slip Detected
P07A0	Transmission Friction Element "G" Slip Detected
P07A1	Transmission Friction Element "H" Slip Detected
P07A2	Transmission Friction Element "A" Performance/Stuck Off
P07A3	Transmission Friction Element "A" Stuck On
P07A4	Transmission Friction Element "B" Performance/Stuck Off
P07A5	Transmission Friction Element "B" Stuck On
P07A6	Transmission Friction Element "C" Performance/Stuck Off
P07A7	Transmission Friction Element "C" Stuck On
P07A8	Transmission Friction Element "D" Performance/Stuck Off
P07A9	Transmission Friction Element "D" Stuck On
P07AA	Transmission Friction Element "E" Performance/Stuck Off
P07AB	Transmission Friction Element "E" Stuck On
P07AC	Transmission Friction Element "F" Performance/Stuck Off
P07AD	Transmission Friction Element "F" Stuck On
P07AE	Transmission Friction Element "G" Performance/Stuck Off
P07AF	Transmission Friction Element "G" Stuck On
P07B0	Transmission Friction Element "H" Performance/Stuck Off
P07B1	Transmission Friction Element "H" Stuck On
P07B2	Transmission Park Position Sensor/Switch "A" Circuit/Open
P07B3	Transmission Park Position Sensor/Switch "A" Circuit Low
P07B4	Transmission Park Position Sensor/Switch "A" Circuit High
P07B5	Transmission Park Position Sensor/Switch "A" Circuit Performance/Low
P07B6	Transmission Park Position Sensor/Switch "A" Circuit Performance High
P07B7	Transmission Park Position Sensor/Switch "A" Circuit Intermittent/Erratic
P07B8	Transmission Park Position Sensor/Switch "B" Circuit/Open
P07B9	Transmission Park Position Sensor/Switch "B" Circuit Low
P07BA	Transmission Park Position Sensor/Switch "B" Circuit High
P07BB	Transmission Park Position Sensor/Switch "B" Circuit Performance/Low
P07BC	Transmission Park Position Sensor/Switch "B" Circuit Performance High

P07BD Transmission Park Position Sensor/Switch "B" Circuit Intermittent/Erratic P07BE Transmission Park Position Sensor/Switch "A"/"B" Correlation P0800 Transfer Case Control System (MIL Request) P0801 Reverse Inhibit Control Circuit P0802 Transmission Control System MIL Request Circuit/Open P0803 Upshift/Skip Shift Solenoid Control Circuit P0804 Upshift/Skip Shift Lamp Control Circuit P0805 Clutch Position Sensor Circuit P0806 Clutch Position Sensor Circuit Low P0807 Clutch Position Sensor Circuit High P0809 Clutch Position Sensor Circuit Intermittent	
P0800 Transfer Case Control System (MIL Request)  P0801 Reverse Inhibit Control Circuit  P0802 Transmission Control System MIL Request Circuit/Open  P0803 Upshift/Skip Shift Solenoid Control Circuit  P0804 Upshift/Skip Shift Lamp Control Circuit  P0805 Clutch Position Sensor Circuit  P0806 Clutch Position Sensor Circuit Range/Performance  P0807 Clutch Position Sensor Circuit Low  P0808 Clutch Position Sensor Circuit High  P0809 Clutch Position Sensor Circuit Intermittent	
P0801 Reverse Inhibit Control Circuit  P0802 Transmission Control System MIL Request Circuit/Open  P0803 Upshift/Skip Shift Solenoid Control Circuit  P0804 Upshift/Skip Shift Lamp Control Circuit  P0805 Clutch Position Sensor Circuit  P0806 Clutch Position Sensor Circuit Range/Performance  P0807 Clutch Position Sensor Circuit Low  P0808 Clutch Position Sensor Circuit High  P0809 Clutch Position Sensor Circuit Intermittent	
P0802 Transmission Control System MIL Request Circuit/Open P0803 Upshift/Skip Shift Solenoid Control Circuit P0804 Upshift/Skip Shift Lamp Control Circuit P0805 Clutch Position Sensor Circuit P0806 Clutch Position Sensor Circuit Range/Performance P0807 Clutch Position Sensor Circuit Low P0808 Clutch Position Sensor Circuit High P0809 Clutch Position Sensor Circuit Intermittent	
P0803 Upshift/Skip Shift Solenoid Control Circuit P0804 Upshift/Skip Shift Lamp Control Circuit P0805 Clutch Position Sensor Circuit P0806 Clutch Position Sensor Circuit Range/Performance P0807 Clutch Position Sensor Circuit Low P0808 Clutch Position Sensor Circuit High P0809 Clutch Position Sensor Circuit Intermittent	
P0804 Upshift/Skip Shift Lamp Control Circuit P0805 Clutch Position Sensor Circuit P0806 Clutch Position Sensor Circuit Range/Performance P0807 Clutch Position Sensor Circuit Low P0808 Clutch Position Sensor Circuit High P0809 Clutch Position Sensor Circuit Intermittent	
P0805 Clutch Position Sensor Circuit  P0806 Clutch Position Sensor Circuit Range/Performance  P0807 Clutch Position Sensor Circuit Low  P0808 Clutch Position Sensor Circuit High  P0809 Clutch Position Sensor Circuit Intermittent	
P0806 Clutch Position Sensor Circuit Range/Performance P0807 Clutch Position Sensor Circuit Low P0808 Clutch Position Sensor Circuit High P0809 Clutch Position Sensor Circuit Intermittent	
P0807 Clutch Position Sensor Circuit Low P0808 Clutch Position Sensor Circuit High P0809 Clutch Position Sensor Circuit Intermittent	
P0808 Clutch Position Sensor Circuit High P0809 Clutch Position Sensor Circuit Intermittent	
P0809 Clutch Position Sensor Circuit Intermittent	
P080A Clutch Position Not Learned	
P080B Upshift/Skip Shift Solenoid Control Circuit Range/Performance	
P080C Upshift/Skip Shift Solenoid Control Circuit Low	
P080D Upshift/Skip Shift Solenoid Control Circuit High	
P0810 Clutch Position Control Error	
P0811 Excessive Clutch "A" Slippage	
P0812 Reverse Input Circuit	
P0813 Reverse Output Circuit	
P0814 Transmission Range Display Circuit	
P0815 Upshift Switch Circuit	
P0816 Downshift Switch Circuit	
P0817 Starter Disable Circuit/Open	
P0818 Driveline Disconnect Switch Input Circuit	
P0819 Up and Down Shift Switch to Transmission Range Correlation	
P081A Starter Disable Circuit Low	
P081B Starter Disable Circuit High	
P081C Park Input Circuit	
P081D Neutral Input Circuit	
P081E Excessive Clutch "B" Slippage	
P0820 Gear Lever X-Y Position Sensor Circuit	
P0821 Gear Lever X Position Circuit	
P0822 Gear Lever Y Position Circuit	
P0823 Gear Lever X Position Circuit Intermittent	
P0824 Gear Lever Y Position Circuit Intermittent	
P0825 Gear Lever Push-Pull Switch (Shift Anticipate)	
P0826 Up and Down Shift Switch Circuit	

P0827	Up and Down Shift Switch Circuit Low
P0828	Up and Down Shift Switch Circuit High
P0829	5-6 Shift
P082A	Gear Lever X Position Circuit Range/Performance
P082B	Gear Lever X Position Circuit Low
P082C	Gear Lever X Position Circuit High
P082D	Gear Lever Y Position Circuit Range/Performance
P082E	Gear Lever Y Position Circuit Low
P082F	Gear Lever Y Position Circuit High
P0830	Clutch Pedal Switch "A" Circuit
P0831	Clutch Pedal Switch "A" Circuit Low
P0832	Clutch Pedal Switch "A" Circuit High
P0833	Clutch Pedal Switch "B" Circuit
P0834	Clutch Pedal Switch "B" Circuit Low
P0835	Clutch Pedal Switch "B" Circuit High
P0836	Four Wheel Drive (4WD) Switch Circuit
P0837	Four Wheel Drive (4WD) Switch Circuit Range/Performance
P0838	Four Wheel Drive (4WD) Switch Circuit Low
P0839	Four Wheel Drive (4WD) Switch Circuit High
P083A	Transmission Fluid Pressure Sensor/Switch "G" Circuit
P083B	Transmission Fluid Pressure Sensor/Switch "G" Circuit Range/Performance
P083C	Transmission Fluid Pressure Sensor/Switch "G" Circuit Low
P083D	Transmission Fluid Pressure Sensor/Switch "G" Circuit High
P083E	Transmission Fluid Pressure Sensor/Switch "G" Circuit Intermittent
P083F	Clutch Pedal Switch "A"/"B" Correlation
P0840	Transmission Fluid Pressure Sensor/Switch "A" Circuit
P0841	Transmission Fluid Pressure Sensor/Switch "A" Circuit Range/Performance
P0842	Transmission Fluid Pressure Sensor/Switch "A" Circuit Low
P0843	Transmission Fluid Pressure Sensor/Switch "A" Circuit High
P0844	Transmission Fluid Pressure Sensor/Switch "A" Circuit Intermittent
P0845	Transmission Fluid Pressure Sensor/Switch "B" Circuit
P0846	Transmission Fluid Pressure Sensor/Switch "B" Circuit Range/Performance
P0847	Transmission Fluid Pressure Sensor/Switch "B" Circuit Low
P0848	Transmission Fluid Pressure Sensor/Switch "B" Circuit High
P0849	Transmission Fluid Pressure Sensor/Switch "B" Circuit Intermittent
P084A	Transmission Fluid Pressure Sensor/Switch "H" Circuit
P084B	Transmission Fluid Pressure Sensor/Switch "H" Circuit Range/Performance
P084C	Transmission Fluid Pressure Sensor/Switch "H" Circuit Low

P084D Transmission Fluid Pressure Sensor/Switch "H" Circuit High P084E Transmission Fluid Pressure Sensor/Switch "H" Circuit Intermittent P084F Park/Neutral Switch Output Circuit P0850 Park/Neutral Switch Input Circuit Low P0851 Park/Neutral Switch Input Circuit Low P0852 Park/Neutral Switch Input Circuit High P0853 Drive Switch Input Circuit High P0854 Drive Switch Input Circuit Low P0855 Drive Switch Input Circuit High P0856 Traction Control Input Signal P0857 Traction Control Input Signal Range/Performance P0858 Traction Control Input Signal Low P0859 Traction Control Input Signal High P085A Gear Shift Control Module "B" Communication Circuit Low P085C Gear Shift Control Module "B" Communication Circuit High P085D Gear Shift Control Module "B" Communication Circuit High P085D Gear Shift Control Module "B" Communication Circuit High P085D Gear Shift Control Module "B" Performance P085E Gear Shift Control Module "B" Performance P0860 Gear Shift Control Module "B" Performance	
P084F Park/Neutral Switch Output Circuit P0850 Park/Neutral Switch Input Circuit P0851 Park/Neutral Switch Input Circuit Low P0852 Park/Neutral Switch Input Circuit High P0853 Drive Switch Input Circuit Low P0854 Drive Switch Input Circuit Low P0855 Drive Switch Input Circuit High P0856 Traction Control Input Signal P0857 Traction Control Input Signal Range/Performance P0858 Traction Control Input Signal Low P0859 Traction Control Input Signal High P085A Gear Shift Control Module "B" Communication Circuit Low P085C Gear Shift Control Module "B" Communication Circuit High P085D Gear Shift Control Module "B" Communication Circuit High P085D Gear Shift Control Module "B" Performance P085E Gear Shift Control Module "B" Performance	
P0850 Park/Neutral Switch Input Circuit P0851 Park/Neutral Switch Input Circuit Low P0852 Park/Neutral Switch Input Circuit High P0853 Drive Switch Input Circuit P0854 Drive Switch Input Circuit Low P0855 Drive Switch Input Circuit High P0856 Traction Control Input Signal P0857 Traction Control Input Signal Range/Performance P0858 Traction Control Input Signal Low P0859 Traction Control Input Signal High P085A Gear Shift Control Module "B" Communication Circuit P085B Gear Shift Control Module "B" Communication Circuit Low P085C Gear Shift Control Module "B" Communication Circuit High P085D Gear Shift Control Module "B" Performance P085E Gear Shift Control Module "B" Performance	
P0851 Park/Neutral Switch Input Circuit Low P0852 Park/Neutral Switch Input Circuit High P0853 Drive Switch Input Circuit Low P0854 Drive Switch Input Circuit Low P0855 Drive Switch Input Circuit High P0856 Traction Control Input Signal P0857 Traction Control Input Signal Range/Performance P0858 Traction Control Input Signal Low P0859 Traction Control Input Signal High P085A Gear Shift Control Module "B" Communication Circuit Low P085B Gear Shift Control Module "B" Communication Circuit Low P085C Gear Shift Control Module "B" Communication Circuit High P085D Gear Shift Control Module "A" Performance P085E Gear Shift Control Module "B" Performance	
P0852 Park/Neutral Switch Input Circuit High P0853 Drive Switch Input Circuit P0854 Drive Switch Input Circuit Low P0855 Drive Switch Input Circuit High P0856 Traction Control Input Signal P0857 Traction Control Input Signal Range/Performance P0858 Traction Control Input Signal Low P0859 Traction Control Input Signal High P085A Gear Shift Control Module "B" Communication Circuit P085B Gear Shift Control Module "B" Communication Circuit Low P085C Gear Shift Control Module "B" Communication Circuit High P085D Gear Shift Control Module "A" Performance P085E Gear Shift Control Module "B" Performance	
P0853 Drive Switch Input Circuit P0854 Drive Switch Input Circuit Low P0855 Drive Switch Input Circuit High P0856 Traction Control Input Signal P0857 Traction Control Input Signal Range/Performance P0858 Traction Control Input Signal Low P0859 Traction Control Input Signal High P085A Gear Shift Control Module "B" Communication Circuit P085B Gear Shift Control Module "B" Communication Circuit Low P085C Gear Shift Control Module "B" Communication Circuit High P085D Gear Shift Control Module "A" Performance P085E Gear Shift Control Module "B" Performance	
P0854 Drive Switch Input Circuit Low P0855 Drive Switch Input Circuit High P0856 Traction Control Input Signal P0857 Traction Control Input Signal Range/Performance P0858 Traction Control Input Signal Low P0859 Traction Control Input Signal High P085A Gear Shift Control Module "B" Communication Circuit P085B Gear Shift Control Module "B" Communication Circuit Low P085C Gear Shift Control Module "B" Communication Circuit High P085D Gear Shift Control Module "A" Performance P085E Gear Shift Control Module "B" Performance	
P0855 Drive Switch Input Circuit High P0856 Traction Control Input Signal P0857 Traction Control Input Signal Range/Performance P0858 Traction Control Input Signal Low P0859 Traction Control Input Signal High P085A Gear Shift Control Module "B" Communication Circuit P085B Gear Shift Control Module "B" Communication Circuit Low P085C Gear Shift Control Module "B" Communication Circuit High P085D Gear Shift Control Module "A" Performance P085E Gear Shift Control Module "B" Performance	
P0856 Traction Control Input Signal P0857 Traction Control Input Signal Range/Performance P0858 Traction Control Input Signal Low P0859 Traction Control Input Signal High P085A Gear Shift Control Module "B" Communication Circuit P085B Gear Shift Control Module "B" Communication Circuit Low P085C Gear Shift Control Module "B" Communication Circuit High P085D Gear Shift Control Module "A" Performance P085E Gear Shift Control Module "B" Performance	
P0857 Traction Control Input Signal Range/Performance P0858 Traction Control Input Signal Low P0859 Traction Control Input Signal High P085A Gear Shift Control Module "B" Communication Circuit P085B Gear Shift Control Module "B" Communication Circuit Low P085C Gear Shift Control Module "B" Communication Circuit High P085D Gear Shift Control Module "A" Performance P085E Gear Shift Control Module "B" Performance	
P0858 Traction Control Input Signal Low P0859 Traction Control Input Signal High P085A Gear Shift Control Module "B" Communication Circuit P085B Gear Shift Control Module "B" Communication Circuit Low P085C Gear Shift Control Module "B" Communication Circuit High P085D Gear Shift Control Module "A" Performance P085E Gear Shift Control Module "B" Performance	
P0859 Traction Control Input Signal High P085A Gear Shift Control Module "B" Communication Circuit P085B Gear Shift Control Module "B" Communication Circuit Low P085C Gear Shift Control Module "B" Communication Circuit High P085D Gear Shift Control Module "A" Performance P085E Gear Shift Control Module "B" Performance	
P085A Gear Shift Control Module "B" Communication Circuit P085B Gear Shift Control Module "B" Communication Circuit Low P085C Gear Shift Control Module "B" Communication Circuit High P085D Gear Shift Control Module "A" Performance P085E Gear Shift Control Module "B" Performance	
P085B Gear Shift Control Module "B" Communication Circuit Low P085C Gear Shift Control Module "B" Communication Circuit High P085D Gear Shift Control Module "A" Performance P085E Gear Shift Control Module "B" Performance	
P085C Gear Shift Control Module "B" Communication Circuit High P085D Gear Shift Control Module "A" Performance P085E Gear Shift Control Module "B" Performance	
P085D Gear Shift Control Module "A" Performance P085E Gear Shift Control Module "B" Performance	
P085E Gear Shift Control Module "B" Performance	
P0860 Gear Shift Control Module "A" Communication Circuit	
P0861 Gear Shift Control Module "A" Communication Circuit Low	
P0862 Gear Shift Control Module "A" Communication Circuit High	
P0863 TCM Communication Circuit	
P0864 TCM Communication Circuit Range/Performance	
P0865 TCM Communication Circuit Low	
P0866 TCM Communication Circuit High	
P0867 Transmission Fluid Pressure	
P0868 Transmission Fluid Pressure Low	
P0869 Transmission Fluid Pressure High	
P0870 Transmission Fluid Pressure Sensor/Switch "C" Circuit	
P0871 Transmission Fluid Pressure Sensor/Switch "C" Circuit Range/Performance	
P0872 Transmission Fluid Pressure Sensor/Switch "C" Circuit Low	
P0873 Transmission Fluid Pressure Sensor/Switch "C" Circuit High	
P0874 Transmission Fluid Pressure Sensor/Switch "C" Circuit Intermittent	
P0875 Transmission Fluid Pressure Sensor/Switch "D" Circuit	
P0876 Transmission Fluid Pressure Sensor/Switch "D" Circuit Range/Performance	
P0877 Transmission Fluid Pressure Sensor/Switch "D" Circuit Low	
P0878 Transmission Fluid Pressure Sensor/Switch "D" Circuit High	
P0879 Transmission Fluid Pressure Sensor/Switch "D" Circuit Intermittent	

P0880	TCM Power Input Signal
P0881	TCM Power Input Signal Range/Performance
P0882	TCM Power Input Signal Low
P0883	TCM Power Input Signal High
P0884	TCM Power Input Signal Intermittent
P0885	TCM Power Relay Control Circuit/Open
P0886	TCM Power Relay Control Circuit Low
P0887	TCM Power Relay Control Circuit High
P0888	TCM Power Relay Sense Circuit
P0889	TCM Power Relay Sense Circuit Range/Performance
P088A	Transmission Fluid Filter Deteriorated
P088B	Transmission Fluid Filter Very Deteriorated
P0890	TCM Power Relay Sense Circuit Low
P0891	TCM Power Relay Sense Circuit High
P0892	TCM Power Relay Sense Circuit Intermittent
P0893	Multiple Gears Engaged
P0894	Transmission Component Slipping
P0895	Shift Time Too Short
P0896	Shift Time Too Long
P0897	Transmission Fluid Deteriorated
P0898	Transmission Control System MIL Request Circuit Low
P0899	Transmission Control System MIL Request Circuit High
P0900	Clutch Actuator Circuit/Open
P0901	Clutch Actuator Circuit Range/Performance
P0902	Clutch Actuator Circuit Low
P0903	Clutch Actuator Circuit High
P0904	Gate Select Position Circuit
P0905	Gate Select Position Circuit Range/Performance
P0906	Gate Select Position Circuit Low
P0907	Gate Select Position Circuit High
P0908	Gate Select Position Circuit Intermittent
P0909	Gate Select Control Error
P0910	Gate Select Actuator Circuit/Open
P0911	Gate Select Actuator Circuit Range/Performance
P0912	Gate Select Actuator Circuit Low
P0913	Gate Select Actuator Circuit High
P0914	Gear Shift Position Circuit
P0915	Gear Shift Position Circuit Range/Performance

P0916	Gear Shift Position Circuit Low
P0917	Gear Shift Position Circuit High
P0918	Gear Shift Position Circuit Intermittent
P0919	Gear Shift Position Control Error
P0920	Gear Shift Forward Actuator Circuit/Open
P0921	Gear Shift Forward Actuator Circuit Range/Performance
P0922	Gear Shift Forward Actuator Circuit Low
P0923	Gear Shift Forward Actuator Circuit High
P0924	Gear Shift Reverse Actuator Circuit/Open
P0925	Gear Shift Reverse Actuator Circuit Range/Performance
P0926	Gear Shift Reverse Actuator Circuit Low
P0927	Gear Shift Reverse Actuator Circuit High
P0928	Gear Shift Lock Solenoid/Actuator Control Circuit "A"/Open
P0929	Gear Shift Lock Solenoid/Actuator Control Circuit "A" Range/Performance
P092A	Gear Shift Lock Solenoid/Actuator Control Circuit "B"/Open
P092B	Gear Shift Lock Solenoid/Actuator Control Circuit "B" Range/Performance
P092C	Gear Shift Lock Solenoid/Actuator Control Circuit "B" Low
P092D	Gear Shift Lock Solenoid/Actuator Control Circuit "B" High
P0930	Gear Shift Lock Solenoid/Actuator Control Circuit "A" Low
P0931	Gear Shift Lock Solenoid/Actuator Control Circuit "A" High
P0932	Hydraulic Pressure Sensor Circuit
P0933	Hydraulic Pressure Sensor Range/Performance
P0934	Hydraulic Pressure Sensor Circuit Low
P0935	Hydraulic Pressure Sensor Circuit High
P0936	Hydraulic Pressure Sensor Circuit Intermittent
P0937	Hydraulic Oil Temperature Sensor Circuit
P0938	Hydraulic Oil Temperature Sensor Range/Performance
P0939	Hydraulic Oil Temperature Sensor Circuit Low
P0940	Hydraulic Oil Temperature Sensor Circuit High
P0941	Hydraulic Oil Temperature Sensor Circuit Intermittent
P0942	Hydraulic Pressure Unit
P0943	Hydraulic Pressure Unit Cycling Period Too Short
P0944	Hydraulic Pressure Unit Loss of Pressure
P0945	Hydraulic Pump Relay Circuit/Open
P0946	Hydraulic Pump Relay Circuit Range/Performance
P0947	Hydraulic Pump Relay Circuit Low
P0948	Hydraulic Pump Relay Circuit High
P0949	Auto Shift Manual Adaptive Learning Not Complete

P0950	Auto Shift Manual Control Circuit
P0951	Auto Shift Manual Control Circuit Range/Performance
P0952	Auto Shift Manual Control Circuit Low
P0953	Auto Shift Manual Control Circuit High
P0954	Auto Shift Manual Control Circuit Intermittent
P0955	Auto Shift Manual Mode Circuit
P0956	Auto Shift Manual Mode Circuit Range/Performance
P0957	Auto Shift Manual Mode Circuit Low
P0958	Auto Shift Manual Mode Circuit High
P0959	Auto Shift Manual Mode Circuit Intermittent
P0960	Pressure Control Solenoid "A" Control Circuit/Open
P0961	Pressure Control Solenoid "A" Control Circuit Range/Performance
P0962	Pressure Control Solenoid "A" Control Circuit Low
P0963	Pressure Control Solenoid "A" Control Circuit High
P0964	Pressure Control Solenoid "B" Control Circuit/Open
P0965	Pressure Control Solenoid "B" Control Circuit Range/Performance
P0966	Pressure Control Solenoid "B" Control Circuit Low
P0967	Pressure Control Solenoid "B" Control Circuit High
P0968	Pressure Control Solenoid "C" Control Circuit/Open
P0969	Pressure Control Solenoid "C" Control Circuit Range/Performance
P0970	Pressure Control Solenoid "C" Control Circuit Low
P0971	Pressure Control Solenoid "C" Control Circuit High
P0972	Shift Solenoid "A" Control Circuit Range/Performance
P0973	Shift Solenoid "A" Control Circuit Low
P0974	Shift Solenoid "A" Control Circuit High
P0975	Shift Solenoid "B" Control Circuit Range/Performance
P0976	Shift Solenoid "B" Control Circuit Low
P0977	Shift Solenoid "B" Control Circuit High
P0978	Shift Solenoid "C" Control Circuit Range/Performance
P0979	Shift Solenoid "C" Control Circuit Low
P0980	Shift Solenoid "C" Control Circuit High
P0981	Shift Solenoid "D" Control Circuit Range/Performance
P0982	Shift Solenoid "D" Control Circuit Low
P0983	Shift Solenoid "D" Control Circuit High
P0984	Shift Solenoid "E" Control Circuit Range/Performance
P0985	Shift Solenoid "E" Control Circuit Low
P0986	Shift Solenoid "E" Control Circuit High
P0987	Transmission Fluid Pressure Sensor/Switch "E" Circuit

P0988	Transmission Fluid Pressure Sensor/Switch "E" Circuit Range/Performance
P0989	Transmission Fluid Pressure Sensor/Switch "E" Circuit Low
P0990	Transmission Fluid Pressure Sensor/Switch "E" Circuit High
P0991	Transmission Fluid Pressure Sensor/Switch "E" Circuit Intermittent
P0992	Transmission Fluid Pressure Sensor/Switch "F" Circuit
P0993	Transmission Fluid Pressure Sensor/Switch "F" Circuit Range/Performance
P0994	Transmission Fluid Pressure Sensor/Switch "F" Circuit Low
P0995	Transmission Fluid Pressure Sensor/Switch "F" Circuit High
P0996	Transmission Fluid Pressure Sensor/Switch "F" Circuit Intermittent
P0997	Shift Solenoid "F" Control Circuit Range/Performance
P0998	Shift Solenoid "F" Control Circuit Low
P0999	Shift Solenoid "F" Control Circuit High
P099A	Shift Solenoid "G" Control Circuit Range/Performance
P099B	Shift Solenoid "G" Control Circuit Low
P099C	Shift Solenoid "G" Control Circuit High
P099D	Shift Solenoid "H" Control Circuit Range/Performance
P099E	Shift Solenoid "H" Control Circuit Low
P099F	Shift Solenoid "H" Control Circuit High
P0A00	Motor Electronics Coolant Temperature Sensor Circuit
P0A01	Motor Electronics Coolant Temperature Sensor Circuit Range/Performance
P0A02	Motor Electronics Coolant Temperature Sensor Circuit Low
P0A03	Motor Electronics Coolant Temperature Sensor Circuit High
P0A04	Motor Electronics Coolant Temperature Sensor Circuit Intermittent
P0A05	Motor Electronics Coolant Pump "A" Control Circuit/Open
P0A06	Motor Electronics Coolant Pump "A" Control Circuit Low
P0A07	Motor Electronics Coolant Pump "A" Control Circuit High
P0A08	DC/DC Converter Status Circuit
P0A09	DC/DC Converter Status Circuit Low
P0A0A	High Voltage System Interlock Circuit
P0A0B	High Voltage System Interlock Circuit Performance
P0A0C	High Voltage System Interlock Circuit Low
P0A0D	High Voltage System Interlock Circuit High
P0A0E	High Voltage System Interlock Circuit Intermittent
P0A0F	Engine Failed to Start
P0A10	DC/DC Converter Status Circuit High
P0A11	DC/DC Converter Enable Circuit/Open
P0A12	DC/DC Converter Enable Circuit Low
P0A13	DC/DC Converter Enable Circuit High

P0A14	Engine Mount "A" Control Circuit/Open
P0A15	Engine Mount "A" Control Circuit Low
P0A16	Engine Mount "A" Control Circuit High
P0A17	Motor Torque Sensor Circuit
P0A18	Motor Torque Sensor Circuit Range/Performance
P0A19	Motor Torque Sensor Circuit Low
P0A1A	Generator Control Module
P0A1B	Drive Motor "A" Control Module
P0A1C	Drive Motor "B" Control Module
P0A1D	Hybrid Powertrain Control Module
P0A1E	Starter/Generator Control Module
P0A1F	Battery Energy Control Module
P0A20	Motor Torque Sensor Circuit High
P0A21	Motor Torque Sensor Circuit Intermittent
P0A22	Generator Torque Sensor Circuit
P0A23	Generator Torque Sensor Circuit Range/Performance
P0A24	Generator Torque Sensor Circuit Low
P0A25	Generator Torque Sensor Circuit High
P0A26	Generator Torque Sensor Circuit Intermittent
P0A27	Hybrid Battery Power Off Circuit
P0A28	Hybrid Battery Power Off Circuit Low
P0A29	Hybrid Battery Power Off Circuit High
P0A2A	Drive Motor "A" Temperature Sensor Circuit
P0A2B	Drive Motor "A" Temperature Sensor Circuit Range/Performance
P0A2C	Drive Motor "A" Temperature Sensor Circuit Low
P0A2D	Drive Motor "A" Temperature Sensor Circuit High
P0A2E	Drive Motor "A" Temperature Sensor Circuit Intermittent
P0A2F	Drive Motor "A" Over Temperature
P0A30	Drive Motor "B" Temperature Sensor Circuit
P0A31	Drive Motor "B" Temperature Sensor Circuit Range/Performance
P0A32	Drive Motor "B" Temperature Sensor Circuit Low
P0A33	Drive Motor "B" Temperature Sensor Circuit High
P0A34	Drive Motor "B" Temperature Sensor Circuit Intermittent
P0A35	Drive Motor "B" Over Temperature
P0A36	Generator Temperature Sensor Circuit
P0A37	Generator Temperature Sensor Circuit Range/Performance
P0A38	Generator Temperature Sensor Circuit Low
P0A39	Generator Temperature Sensor Circuit High

P0A3A	Generator Temperature Sensor Circuit Intermittent
P0A3B	Generator Over Temperature
P0A3C	Drive Motor "A" Inverter Over Temperature
P0A3D	Drive Motor "B" Inverter Over Temperature
P0A3E	Generator Inverter Over Temperature
P0A3F	Drive Motor "A" Position Sensor Circuit
P0A40	Drive Motor "A" Position Sensor Circuit Range/Performance
P0A41	Drive Motor "A" Position Sensor Circuit Low
P0A42	Drive Motor "A" Position Sensor Circuit High
P0A43	Drive Motor "A" Position Sensor Circuit Intermittent
P0A44	Drive Motor "A" Position Sensor Circuit Overspeed
P0A45	Drive Motor "B" Position Sensor Circuit
P0A46	Drive Motor "B" Position Sensor Circuit Range/Performance
P0A47	Drive Motor "B" Position Sensor Circuit Low
P0A48	Drive Motor "B" Position Sensor Circuit High
P0A49	Drive Motor "B" Position Sensor Circuit Intermittent
P0A4A	Drive Motor "B" Position Sensor Circuit Overspeed
P0A4B	Generator Position Sensor Circuit
P0A4C	Generator Position Sensor Circuit Range/Performance
P0A4D	Generator Position Sensor Circuit Low
P0A4E	Generator Position Sensor Circuit High
P0A4F	Generator Position Sensor Circuit Intermittent
P0A50	Generator Position Sensor Circuit Overspeed
P0A51	Drive Motor "A" Current Sensor Circuit
P0A52	Drive Motor "A" Current Sensor Circuit Range/Performance
P0A53	Drive Motor "A" Current Sensor Circuit Low
P0A54	Drive Motor "A" Current Sensor Circuit High
P0A55	Drive Motor "B" Current Sensor Circuit
P0A56	Drive Motor "B" Current Sensor Circuit Range/Performance
P0A57	Drive Motor "B" Current Sensor Circuit Low
P0A58	Drive Motor "B" Current Sensor Circuit High
P0A59	Generator Current Sensor Circuit
P0A5A	Generator Current Sensor Circuit Range/Performance
P0A5B	Generator Current Sensor Circuit Low
P0A5C	Generator Current Sensor Circuit High
P0A5D	Drive Motor "A" Phase U Current
P0A5E	Drive Motor "A" Phase U Current Low
P0A5F	Drive Motor "A" Phase U Current High

P0A61	Orive Motor "A" Phase V Current Orive Motor "A" Phase V Current Low Orive Motor "A" Phase V Current High Orive Motor "A" Phase W Current
P0A62 D	Drive Motor "A" Phase V Current High
P0A63 D	5
	Drive Motor "A" Phase W Current
P0A64 D	
	Drive Motor "A" Phase W Current Low
P0A65 D	Orive Motor "A" Phase W Current High
P0A66 D	Drive Motor "B" Phase U Current
P0A67 D	Drive Motor "B" Phase U Current Low
P0A68 D	Drive Motor "B" Phase U Current High
P0A69 D	Orive Motor "B" Phase V Current
P0A6A D	Orive Motor "B" Phase V Current Low
P0A6B D	Orive Motor "B" Phase V Current High
P0A6C D	Drive Motor "B" Phase W Current
P0A6D D	Orive Motor "B" Phase W Current Low
P0A6E D	Orive Motor "B" Phase W Current High
P0A6F G	Generator Phase U Current
P0A70 G	Generator Phase U Current Low
P0A71 G	Generator Phase U Current High
P0A72 G	Generator Phase V Current
P0A73 G	Generator Phase V Current Low
P0A74 G	Generator Phase V Current High
P0A75 G	Generator Phase W Current
P0A76 G	Generator Phase W Current Low
P0A77 G	Generator Phase W Current High
P0A78 D	Orive Motor "A" Inverter Performance
P0A79 D	Orive Motor "B" Inverter Performance
P0A7A G	Generator Inverter Performance
P0A7B B	Battery Energy Control Module Requested MIL Illumination
P0A7C N	Motor Electronics Over Temperature
P0A7D H	Hybrid Battery Pack State of Charge Low
P0A7E H	Hybrid -Battery Pack Over Temperature
P0A7F F	Hybrid Battery Pack Deterioration
P0A80 R	Replace Hybrid Battery Pack
P0A81 F	Hybrid Battery Pack Cooling Fan 1 Control Circuit/Open
P0A82 H	Hybrid Battery Pack Cooling Fan 1 Performance/Stuck Off
P0A83 H	Hybrid Battery Pack Cooling Fan 1 Stuck On
P0A84 H	Hybrid Battery Pack Cooling Fan 1 Control Circuit Low
P0A85 H	Hybrid Battery Pack Cooling Fan 1 Control Circuit High

P0A86	14 Volt Power Module Current Sensor Circuit
P0A87	14 Volt Power Module Current Sensor Circuit Range/Performance
P0A88	14 Volt Power Module Current Sensor Circuit Low
P0A89	14 Volt Power Module Current Sensor Circuit High
P0A8A	14 Volt Power Module Current Sensor Circuit Intermittent
P0A8B	14 Volt Power Module System Voltage
P0A8C	14 Volt Power Module System Voltage Unstable
P0A8D	14 Volt Power Module System Voltage Low
P0A8E	14 Volt Power Module System Voltage High
P0A8F	14 Volt Power Module System Performance
P0A90	Drive Motor "A" Performance
P0A91	Drive Motor "B" Performance
P0A92	Hybrid Generator Performance
P0A93	Inverter "A" Cooling System Performance
P0A94	DC/DC Converter Performance
P0A95	High Voltage Fuse
P0A96	Hybrid Battery Pack Cooling Fan 2 Control Circuit/Open
P0A97	Hybrid Battery Pack Cooling Fan 2 Performance/Stuck Off
P0A98	Hybrid Battery Pack Cooling Fan 2 Stuck On
P0A99	Hybrid Battery Pack Cooling Fan 2 Control Circuit Low
P0A9A	Hybrid Battery Pack Cooling Fan 2 Control Circuit High
P0A9B	Hybrid Battery Temperature Sensor "A" Circuit
P0A9C	Hybrid Battery Temperature Sensor "A" Range/Performance
P0A9D	Hybrid Battery Temperature Sensor "A" Circuit Low
P0A9E	Hybrid Battery Temperature Sensor "A" Circuit High
P0A9F	Hybrid Battery Temperature Sensor "A" Circuit Intermittent/Erratic
P0AA0	Hybrid Battery Positive Contactor Circuit
P0AA1	Hybrid Battery Positive Contactor Circuit Stuck Closed
P0AA2	Hybrid Battery Positive Contactor Circuit Stuck Open
P0AA3	Hybrid Battery Negative Contactor Circuit
P0AA4	Hybrid Battery Negative Contactor Circuit Stuck Closed
P0AA5	Hybrid Battery Negative Contactor Circuit Stuck Open
P0AA6	Hybrid Battery Voltage System Isolation Fault
P0AA7	Hybrid Battery Voltage Isolation Sensor Circuit
P0AA8	Hybrid Battery Voltage Isolation Sensor Circuit Range/Performance
P0AA9	Hybrid Battery Voltage Isolation Sensor Circuit Low
P0AAA	Hybrid Battery Voltage Isolation Sensor Circuit High
P0AAB	Hybrid Battery Voltage Isolation Sensor Circuit Intermittent/Erratic

POAAC Hybrid Battery Pack Air Temperature Sensor "A" Circuit Range/Performance POAAE Hybrid Battery Pack Air Temperature Sensor "A" Circuit Low POAAE Hybrid Battery Pack Air Temperature Sensor "A" Circuit Low POAAE Hybrid Battery Pack Air Temperature Sensor "A" Circuit High POABO Hybrid Battery Pack Air Temperature Sensor "A" Circuit Intermittent/Erratic POAB1 Hybrid Battery Pack Air Temperature Sensor "B" Circuit Range/Performance POAB2 Hybrid Battery Pack Air Temperature Sensor "B" Circuit Range/Performance POAB3 Hybrid Battery Pack Air Temperature Sensor "B" Circuit Low POAB3 Hybrid Battery Pack Air Temperature Sensor "B" Circuit Low POAB4 Hybrid Battery Pack Air Temperature Sensor "B" Circuit High POAB5 Hybrid Battery Pack Air Temperature Sensor "B" Circuit Intermittent/Erratic POAB6 Engine Mount "B" Control Circuit High POAB5 Engine Mount "B" Control Circuit High POAB8 Engine Mount "B" Control Circuit High POAB8 Hybrid Battery Pack Voltage Sense "A" Circuit Range/Performance POABA Hybrid Battery Pack Voltage Sense "A" Circuit Range/Performance POABA Hybrid Battery Pack Voltage Sense "A" Circuit Low POABB Hybrid Battery Pack Voltage Sense "A" Circuit Low POABB Hybrid Battery Pack Voltage Sense "A" Circuit Intermittent/Erratic POABB Hybrid Battery Pack Voltage Sense "A" Circuit Intermittent/Erratic POABB Hybrid Battery Pack Voltage Sense "A" Circuit Range/Performance POABC Hybrid Battery Pack Current Sensor "A" Circuit Range/Performance POAC1 Hybrid Battery Pack Current Sensor "A" Circuit Range/Performance POAC2 Hybrid Battery Pack Current Sensor "A" Circuit Intermittent/Erratic POAC3 Hybrid Battery Pack Current Sensor "A" Circuit Intermittent/Erratic POAC3 Hybrid Battery Pack Current Sensor "A" Circuit Intermittent/Erratic POAC4 Hybrid Battery Temperature Sensor "B" Circuit Intermittent/Erratic POAC6 Hybrid Battery Temperature Sensor "B" Circuit High POAC6 Hybrid Battery Temperature Sensor "B" Circuit High POAC6 Hybrid Battery Temperature Sensor "B" Circuit High POAC6 Hybrid Battery Temperature Sensor "C" C		
POAAE Hybrid Battery Pack Air Temperature Sensor "A" Circuit Low POAAF Hybrid Battery Pack Air Temperature Sensor "A" Circuit High POABO Hybrid Battery Pack Air Temperature Sensor "A" Circuit Intermittent/Erratic POAB1 Hybrid Battery Pack Air Temperature Sensor "B" Circuit POAB2 Hybrid Battery Pack Air Temperature Sensor "B" Circuit Range/Performance POAB3 Hybrid Battery Pack Air Temperature Sensor "B" Circuit Range/Performance POAB4 Hybrid Battery Pack Air Temperature Sensor "B" Circuit High POAB5 Hybrid Battery Pack Air Temperature Sensor "B" Circuit High POAB6 Engine Mount "B" Control Circuit/Open POAB7 Engine Mount "B" Control Circuit Low POAB8 Engine Mount "B" Control Circuit High POAB9 Hybrid Battery Pack Voltage Sense "A" Circuit Range/Performance POABA Hybrid Battery Pack Voltage Sense "A" Circuit Range/Performance POABA Hybrid Battery Pack Voltage Sense "A" Circuit Low POABB Hybrid Battery Pack Voltage Sense "A" Circuit Low POABB Hybrid Battery Pack Voltage Sense "A" Circuit High POABB Hybrid Battery Pack Voltage Sense "A" Circuit High POABB Hybrid Battery Pack Voltage Sense "A" Circuit Intermittent/Erratic POABC Hybrid Battery Pack Current Sensor "A" Circuit Range/Performance POAC1 Hybrid Battery Pack Current Sensor "A" Circuit Range/Performance POAC1 Hybrid Battery Pack Current Sensor "A" Circuit Range/Performance POAC2 Hybrid Battery Pack Current Sensor "A" Circuit Intermittent/Erratic POAC3 Hybrid Battery Pack Current Sensor "A" Circuit High POAC3 Hybrid Battery Pack Current Sensor "A" Circuit Intermittent/Erratic POAC4 Hybrid Battery Temperature Sensor "B" Circuit Low POAC5 Hybrid Battery Temperature Sensor "B" Circuit Low POAC6 Hybrid Battery Temperature Sensor "B" Circuit High POAC6 Hybrid Battery Temperature Sensor "B" Circuit Low POAC7 Hybrid Battery Temperature Sensor "B" Circuit Low POAC8 Hybrid Battery Temperature Sensor "B" Circuit Low POAC9 Hybrid Battery Temperature Sensor "C" Circuit Low POACB Hybrid Battery Temperature Sensor "C" Circuit High POACE Hybrid Battery Temperature Sensor "C"	P0AAC	Hybrid Battery Pack Air Temperature Sensor "A" Circuit
POAAF Hybrid Battery Pack Air Temperature Sensor "A" Circuit High POABO Hybrid Battery Pack Air Temperature Sensor "A" Circuit Intermittent/Erratic POAB1 Hybrid Battery Pack Air Temperature Sensor "B" Circuit POAB2 Hybrid Battery Pack Air Temperature Sensor "B" Circuit Range/Performance POAB3 Hybrid Battery Pack Air Temperature Sensor "B" Circuit High POAB5 Hybrid Battery Pack Air Temperature Sensor "B" Circuit High POAB5 Hybrid Battery Pack Air Temperature Sensor "B" Circuit High POAB5 Hybrid Battery Pack Air Temperature Sensor "B" Circuit Intermittent/Erratic POAB6 Engine Mount "B" Control Circuit/Open POAB7 Engine Mount "B" Control Circuit Low POAB8 Engine Mount "B" Control Circuit High POAB9 Hybrid System Performance POABA Hybrid Battery Pack Voltage Sense "A" Circuit POABB Hybrid Battery Pack Voltage Sense "A" Circuit Range/Performance POABC Hybrid Battery Pack Voltage Sense "A" Circuit Low POABD Hybrid Battery Pack Voltage Sense "A" Circuit High POABE Hybrid Battery Pack Voltage Sense "A" Circuit High POABE Hybrid Battery Pack Current Sensor "A" Circuit Intermittent/Erratic POABF Hybrid Battery Pack Current Sensor "A" Circuit Intermittent/Erratic POAC0 Hybrid Battery Pack Current Sensor "A" Circuit Low POAC2 Hybrid Battery Pack Current Sensor "A" Circuit Low POAC2 Hybrid Battery Pack Current Sensor "A" Circuit Low POAC3 Hybrid Battery Pack Current Sensor "A" Circuit Intermittent/Erratic POAC4 Hybrid Battery Pack Current Sensor "A" Circuit High POAC5 Hybrid Battery Temperature Sensor "B" Circuit Intermittent/Erratic POAC6 Hybrid Battery Temperature Sensor "B" Circuit High POAC8 Hybrid Battery Temperature Sensor "B" Circuit Low POAC8 Hybrid Battery Temperature Sensor "C" Circuit Low POACB Hybrid Battery Temperature Sensor "C" Circuit High POACE Hybrid Battery Temperature Sensor "C" Circuit High POACE Hybrid Battery Temperature Sensor "C" Circ	P0AAD	Hybrid Battery Pack Air Temperature Sensor "A" Circuit Range/Performance
POABO Hybrid Battery Pack Air Temperature Sensor "A" Circuit Intermittent/Erratic POAB1 Hybrid Battery Pack Air Temperature Sensor "B" Circuit POAB2 Hybrid Battery Pack Air Temperature Sensor "B" Circuit Range/Performance POAB3 Hybrid Battery Pack Air Temperature Sensor "B" Circuit Low POAB4 Hybrid Battery Pack Air Temperature Sensor "B" Circuit High POAB5 Hybrid Battery Pack Air Temperature Sensor "B" Circuit High POAB6 Engine Mount "B" Control Circuit/Open POAB7 Engine Mount "B" Control Circuit Low POAB8 Engine Mount "B" Control Circuit High POAB9 Hybrid System Performance POAB0 Hybrid Battery Pack Voltage Sense "A" Circuit POABB Hybrid Battery Pack Voltage Sense "A" Circuit Low POABB Hybrid Battery Pack Voltage Sense "A" Circuit Low POABB Hybrid Battery Pack Voltage Sense "A" Circuit Low POABB Hybrid Battery Pack Voltage Sense "A" Circuit Low POABB Hybrid Battery Pack Voltage Sense "A" Circuit Intermittent/Erratic POABC Hybrid Battery Pack Voltage Sense "A" Circuit Intermittent/Erratic POABF Hybrid Battery Pack Current Sensor "A" Circuit Intermittent/Erratic POAC0 Hybrid Battery Pack Current Sensor "A" Circuit Low POAC1 Hybrid Battery Pack Current Sensor "A" Circuit Low POAC2 Hybrid Battery Pack Current Sensor "A" Circuit Low POAC3 Hybrid Battery Pack Current Sensor "A" Circuit High POAC3 Hybrid Battery Pack Current Sensor "B" Circuit High POAC4 Hybrid Battery Pack Current Sensor "B" Circuit High POAC5 Hybrid Battery Pack Current Sensor "B" Circuit Hybrid Powertrain Control Module Requested MIL Illumination POAC6 Hybrid Battery Temperature Sensor "B" Circuit Low POAC8 Hybrid Battery Temperature Sensor "B" Circuit High POAC9 Hybrid Battery Temperature Sensor "B" Circuit High POAC9 Hybrid Battery Temperature Sensor "B" Circuit Intermittent/Erratic POACA Hybrid Battery Temperature Sensor "B" Circuit Intermittent/Erratic POACA Hybrid Battery Temperature Sensor "C" Circuit Intermittent/Erratic POACA Hybrid Battery Temperature Sensor "C" Circuit Intermittent/Erratic POACB Hybrid Battery Temperature Sensor "C" Circ	P0AAE	Hybrid Battery Pack Air Temperature Sensor "A" Circuit Low
POAB1 Hybrid Battery Pack Air Temperature Sensor "B" Circuit POAB2 Hybrid Battery Pack Air Temperature Sensor "B" Circuit Range/Performance POAB3 Hybrid Battery Pack Air Temperature Sensor "B" Circuit Low POAB4 Hybrid Battery Pack Air Temperature Sensor "B" Circuit High POAB5 Hybrid Battery Pack Air Temperature Sensor "B" Circuit Intermittent/Erratic POAB6 Engine Mount "B" Control Circuit/Open POAB7 Engine Mount "B" Control Circuit/Open POAB8 Engine Mount "B" Control Circuit High POAB9 Hybrid System Performance POABA Hybrid Battery Pack Voltage Sense "A" Circuit POABA Hybrid Battery Pack Voltage Sense "A" Circuit Range/Performance POABA Hybrid Battery Pack Voltage Sense "A" Circuit Low POABB Hybrid Battery Pack Voltage Sense "A" Circuit High POABB Hybrid Battery Pack Voltage Sense "A" Circuit High POABB Hybrid Battery Pack Voltage Sense "A" Circuit High POABB Hybrid Battery Pack Voltage Sense "A" Circuit High POABE Hybrid Battery Pack Current Sensor "A" Circuit Intermittent/Erratic POABF Hybrid Battery Pack Current Sensor "A" Circuit Range/Performance POAC1 Hybrid Battery Pack Current Sensor "A" Circuit Low POAC2 Hybrid Battery Pack Current Sensor "A" Circuit High POAC3 Hybrid Battery Pack Current Sensor "A" Circuit High POAC4 Hybrid Battery Pack Current Sensor "A" Circuit Intermittent/Erratic POAC4 Hybrid Battery Pack Current Sensor "A" Circuit Intermittent/Erratic POAC5 Hybrid Battery Temperature Sensor "B" Circuit Intermittent/Erratic POAC6 Hybrid Battery Temperature Sensor "B" Circuit Low POAC8 Hybrid Battery Temperature Sensor "B" Circuit Low POAC9 Hybrid Battery Temperature Sensor "B" Circuit Intermittent/Erratic POAC6 Hybrid Battery Temperature Sensor "B" Circuit Intermittent/Erratic POAC7 Hybrid Battery Temperature Sensor "B" Circuit Intermittent/Erratic POAC8 Hybrid Battery Temperature Sensor "C" Circuit Intermittent/Erratic POAC9 Hybrid Battery Temperature Sensor "C" Circuit High POAC9 Hybrid Battery Temperature Sensor "C" Circuit High POAC9 Hybrid Battery Temperature Sensor "C" Circuit High POAC9 Hyb	P0AAF	Hybrid Battery Pack Air Temperature Sensor "A" Circuit High
POAB2 Hybrid Battery Pack Air Temperature Sensor "B" Circuit Range/Performance POAB3 Hybrid Battery Pack Air Temperature Sensor "B" Circuit Low POAB4 Hybrid Battery Pack Air Temperature Sensor "B" Circuit High POAB5 Hybrid Battery Pack Air Temperature Sensor "B" Circuit Intermittent/Erratic POAB6 Engine Mount "B" Control Circuit/Open POAB7 Engine Mount "B" Control Circuit Low POAB8 Engine Mount "B" Control Circuit High POAB9 Hybrid System Performance POABA Hybrid Battery Pack Voltage Sense "A" Circuit Range/Performance POABA Hybrid Battery Pack Voltage Sense "A" Circuit Range/Performance POABC Hybrid Battery Pack Voltage Sense "A" Circuit High POABB Hybrid Battery Pack Voltage Sense "A" Circuit High POABB Hybrid Battery Pack Voltage Sense "A" Circuit Intermittent/Erratic POABC Hybrid Battery Pack Voltage Sense "A" Circuit Intermittent/Erratic POABF Hybrid Battery Pack Current Sensor "A" Circuit Intermittent/Erratic POAC0 Hybrid Battery Pack Current Sensor "A" Circuit Range/Performance POAC1 Hybrid Battery Pack Current Sensor "A" Circuit High POAC2 Hybrid Battery Pack Current Sensor "A" Circuit High POAC3 Hybrid Battery Pack Current Sensor "B" Circuit Intermittent/Erratic POAC4 Hybrid Battery Pack Current Sensor "B" Circuit Intermittent/Erratic POAC4 Hybrid Battery Pack Current Sensor "B" Circuit Intermittent/Erratic POAC5 Hybrid Battery Temperature Sensor "B" Circuit Intermittent/Erratic POAC6 Hybrid Battery Temperature Sensor "B" Circuit Low POAC9 Hybrid Battery Temperature Sensor "B" Circuit High POAC9 Hybrid Battery Temperature Sensor "B" Circuit Intermittent/Erratic POAC6 Hybrid Battery Temperature Sensor "B" Circuit Intermittent/Erratic POAC6 Hybrid Battery Temperature Sensor "B" Circuit Intermittent/Erratic POAC7 Hybrid Battery Temperature Sensor "B" Circuit Intermittent/Erratic POAC8 Hybrid Battery Temperature Sensor "C" Circuit Intermittent/Erratic POAC9 Hybrid Battery Temperature Sensor "C" Circuit Intermittent/Erratic POAC6 Hybrid Battery Temperature Sensor "C" Circuit Intermittent/Erratic POAC6 Hybri	P0AB0	Hybrid Battery Pack Air Temperature Sensor "A" Circuit Intermittent/Erratic
POAB3 Hybrid Battery Pack Air Temperature Sensor "B" Circuit Low POAB4 Hybrid Battery Pack Air Temperature Sensor "B" Circuit High POAB5 Hybrid Battery Pack Air Temperature Sensor "B" Circuit Intermittent/Erratic POAB6 Engine Mount "B" Control Circuit/Open POAB7 Engine Mount "B" Control Circuit Low POAB8 Engine Mount "B" Control Circuit High POAB9 Hybrid System Performance POABA Hybrid Battery Pack Voltage Sense "A" Circuit POABB Hybrid Battery Pack Voltage Sense "A" Circuit Range/Performance POABC Hybrid Battery Pack Voltage Sense "A" Circuit High POABB Hybrid Battery Pack Voltage Sense "A" Circuit High POABB Hybrid Battery Pack Voltage Sense "A" Circuit High POABE Hybrid Battery Pack Voltage Sense "A" Circuit High POABE Hybrid Battery Pack Current Sensor "A" Circuit Intermittent/Erratic POABF Hybrid Battery Pack Current Sensor "A" Circuit Range/Performance POAC1 Hybrid Battery Pack Current Sensor "A" Circuit Low POAC2 Hybrid Battery Pack Current Sensor "A" Circuit High POAC3 Hybrid Battery Pack Current Sensor "A" Circuit High POAC3 Hybrid Battery Pack Current Sensor "A" Circuit High POAC4 Hybrid Battery Pack Current Sensor "A" Circuit Intermittent/Erratic POAC4 Hybrid Battery Temperature Sensor "B" Circuit Intermittent/Erratic POAC5 Hybrid Battery Temperature Sensor "B" Circuit Low POAC6 Hybrid Battery Temperature Sensor "B" Circuit Low POAC7 Hybrid Battery Temperature Sensor "B" Circuit High POAC8 Hybrid Battery Temperature Sensor "B" Circuit High POAC9 Hybrid Battery Temperature Sensor "B" Circuit High POAC9 Hybrid Battery Temperature Sensor "B" Circuit High POAC9 Hybrid Battery Temperature Sensor "C" Circuit Low POACC Hybrid Battery Temperature Sensor "C" Circuit High POACE Hybrid Battery Temperature Sensor "C" Circuit Intermittent/Erratic POACF Hybrid Battery Pack Cooling Fan 3 Control	P0AB1	Hybrid Battery Pack Air Temperature Sensor "B" Circuit
P0AB4 Hybrid Battery Pack Air Temperature Sensor "B" Circuit High P0AB5 Hybrid Battery Pack Air Temperature Sensor "B" Circuit Intermittent/Erratic P0AB6 Engine Mount "B" Control Circuit/Open P0AB7 Engine Mount "B" Control Circuit Low P0AB8 Engine Mount "B" Control Circuit High P0AB9 Hybrid System Performance P0ABA Hybrid Battery Pack Voltage Sense "A" Circuit Range/Performance P0ABA Hybrid Battery Pack Voltage Sense "A" Circuit Range/Performance P0ABC Hybrid Battery Pack Voltage Sense "A" Circuit Low P0ABD Hybrid Battery Pack Voltage Sense "A" Circuit High P0ABE Hybrid Battery Pack Voltage Sense "A" Circuit High P0ABB Hybrid Battery Pack Voltage Sense "A" Circuit Intermittent/Erratic P0ABF Hybrid Battery Pack Current Sensor "A" Circuit Intermittent/Erratic P0AC0 Hybrid Battery Pack Current Sensor "A" Circuit Range/Performance P0AC1 Hybrid Battery Pack Current Sensor "A" Circuit Low P0AC2 Hybrid Battery Pack Current Sensor "A" Circuit High P0AC3 Hybrid Battery Pack Current Sensor "A" Circuit Intermittent/Erratic P0AC4 Hybrid Battery Pack Current Sensor "B" Circuit Intermittent/Erratic P0AC5 Hybrid Battery Temperature Sensor "B" Circuit P0AC6 Hybrid Battery Temperature Sensor "B" Circuit Low P0AC6 Hybrid Battery Temperature Sensor "B" Circuit Low P0AC7 Hybrid Battery Temperature Sensor "B" Circuit High P0AC8 Hybrid Battery Temperature Sensor "B" Circuit High P0AC9 Hybrid Battery Temperature Sensor "B" Circuit High P0AC9 Hybrid Battery Temperature Sensor "B" Circuit High P0ACB Hybrid Battery Temperature Sensor "C" Circuit High P0ACC Hybrid Battery Temperature Sensor "C" Circuit Low P0ACC Hybrid Battery Temperature Sensor "C" Cir	P0AB2	Hybrid Battery Pack Air Temperature Sensor "B" Circuit Range/Performance
POABS Hybrid Battery Pack Air Temperature Sensor "B" Circuit Intermittent/Erratic POAB6 Engine Mount "B" Control Circuit/Open POAB7 Engine Mount "B" Control Circuit Low POAB8 Engine Mount "B" Control Circuit Low POAB8 Engine Mount "B" Control Circuit High POAB9 Hybrid System Performance POABA Hybrid Battery Pack Voltage Sense "A" Circuit Range/Performance POABA Hybrid Battery Pack Voltage Sense "A" Circuit Range/Performance POABC Hybrid Battery Pack Voltage Sense "A" Circuit Low POABD Hybrid Battery Pack Voltage Sense "A" Circuit High POABE Hybrid Battery Pack Voltage Sense "A" Circuit Intermittent/Erratic POABF Hybrid Battery Pack Current Sensor "A" Circuit Intermittent/Erratic POAC0 Hybrid Battery Pack Current Sensor "A" Circuit Range/Performance POAC1 Hybrid Battery Pack Current Sensor "A" Circuit Low POAC2 Hybrid Battery Pack Current Sensor "A" Circuit Intermittent/Erratic POAC3 Hybrid Battery Pack Current Sensor "A" Circuit Intermittent/Erratic POAC4 Hybrid Powertrain Control Module Requested MIL Illumination POAC5 Hybrid Battery Temperature Sensor "B" Circuit POAC6 Hybrid Battery Temperature Sensor "B" Circuit Low POAC7 Hybrid Battery Temperature Sensor "B" Circuit Low POAC8 Hybrid Battery Temperature Sensor "B" Circuit Intermittent/Erratic POACA Hybrid Battery Temperature Sensor "B" Circuit Intermittent/Erratic POACA Hybrid Battery Temperature Sensor "B" Circuit Intermittent/Erratic POACB Hybrid Battery Temperature Sensor "C" Circuit Intermittent/Erratic POACC Hybrid Battery Temperature Sensor "C" Circuit Intermittent/Erratic POACE Hybrid Battery Temperature Sensor "C" Circuit Intermittent/Erratic POACE Hybrid Battery Temperature Sensor "C" Circuit Intermittent/Erratic POACF Hybrid Battery Pack Cooling Fan 3 Control Circuit/Open POADO Hybrid Battery Pack Cooling Fan 3 Performance/Stuck Off	P0AB3	Hybrid Battery Pack Air Temperature Sensor "B" Circuit Low
POAB6 Engine Mount "B" Control Circuit/Open POAB7 Engine Mount "B" Control Circuit Low POAB8 Engine Mount "B" Control Circuit Low POAB8 Engine Mount "B" Control Circuit High POAB9 Hybrid System Performance POABA Hybrid Battery Pack Voltage Sense "A" Circuit POABB Hybrid Battery Pack Voltage Sense "A" Circuit Range/Performance POABC Hybrid Battery Pack Voltage Sense "A" Circuit Low POABD Hybrid Battery Pack Voltage Sense "A" Circuit High POABE Hybrid Battery Pack Voltage Sense "A" Circuit Intermittent/Erratic POABF Hybrid Battery Pack Current Sensor "A" Circuit Intermittent/Erratic POAC0 Hybrid Battery Pack Current Sensor "A" Circuit Range/Performance POAC1 Hybrid Battery Pack Current Sensor "A" Circuit Low POAC2 Hybrid Battery Pack Current Sensor "A" Circuit Intermittent/Erratic POAC3 Hybrid Battery Pack Current Sensor "A" Circuit Intermittent/Erratic POAC4 Hybrid Battery Pack Current Sensor "B" Circuit Intermittent/Erratic POAC5 Hybrid Battery Temperature Sensor "B" Circuit POAC6 Hybrid Battery Temperature Sensor "B" Circuit Low POAC7 Hybrid Battery Temperature Sensor "B" Circuit Low POAC8 Hybrid Battery Temperature Sensor "B" Circuit Low POAC8 Hybrid Battery Temperature Sensor "B" Circuit Intermittent/Erratic POACA Hybrid Battery Temperature Sensor "B" Circuit Intermittent/Erratic POACB Hybrid Battery Temperature Sensor "B" Circuit Intermittent/Erratic POACB Hybrid Battery Temperature Sensor "C" Circuit POACB Hybrid Battery Temperature Sensor "C" Circuit Intermittent/Erratic POACC Hybrid Battery Temperature Sensor "C" Circuit Low POACB Hybrid Battery Temperature Sensor "C" Circuit Low POACB Hybrid Battery Temperature Sensor "C" Circuit Low POACB Hybrid Battery Temperature Sensor "C" Circuit Intermittent/Erratic POACC Hybrid Battery Temperature Sensor "C" Circuit Intermittent/Erratic POACE Hybrid Battery Temperature Sensor "C" Circuit Intermittent/Erratic POACF Hybrid Battery Pack Cooling Fan 3 Control Circuit/Open POADO Hybrid Battery Pack Cooling Fan 3 Performance/Stuck Off	P0AB4	Hybrid Battery Pack Air Temperature Sensor "B" Circuit High
POAB7 Engine Mount "B" Control Circuit Low POAB8 Engine Mount "B" Control Circuit High POAB9 Hybrid System Performance POABA Hybrid Battery Pack Voltage Sense "A" Circuit POABB Hybrid Battery Pack Voltage Sense "A" Circuit Range/Performance POABC Hybrid Battery Pack Voltage Sense "A" Circuit Low POABD Hybrid Battery Pack Voltage Sense "A" Circuit High POABE Hybrid Battery Pack Voltage Sense "A" Circuit High POABE Hybrid Battery Pack Voltage Sense "A" Circuit Intermittent/Erratic POABF Hybrid Battery Pack Current Sensor "A" Circuit Intermittent/Erratic POAC0 Hybrid Battery Pack Current Sensor "A" Circuit Range/Performance POAC1 Hybrid Battery Pack Current Sensor "A" Circuit Low POAC2 Hybrid Battery Pack Current Sensor "A" Circuit High POAC3 Hybrid Battery Pack Current Sensor "A" Circuit Intermittent/Erratic POAC4 Hybrid Battery Pack Current Sensor "A" Circuit Intermittent/Erratic POAC5 Hybrid Battery Temperature Sensor "B" Circuit Intermittent/Erratic POAC6 Hybrid Battery Temperature Sensor "B" Circuit Low POAC7 Hybrid Battery Temperature Sensor "B" Circuit Low POAC8 Hybrid Battery Temperature Sensor "B" Circuit Low POAC8 Hybrid Battery Temperature Sensor "B" Circuit Lintermittent/Erratic POACA Hybrid Battery Temperature Sensor "B" Circuit Low POACB Hybrid Battery Temperature Sensor "C" Circuit POACA Hybrid Battery Temperature Sensor "C" Circuit Intermittent/Erratic POACC Hybrid Battery Temperature Sensor "C" Circuit Low POACB Hybrid Battery Temperature Sensor "C" Circuit Low POACC Hybrid Battery Temperature Sensor "C" Circuit Low POACC Hybrid Battery Temperature Sensor "C" Circuit High POACE Hybrid Battery Temperature Sensor "C" Circuit High	P0AB5	Hybrid Battery Pack Air Temperature Sensor "B" Circuit Intermittent/Erratic
POAB8 Engine Mount "B" Control Circuit High POAB9 Hybrid System Performance POABA Hybrid Battery Pack Voltage Sense "A" Circuit POABB Hybrid Battery Pack Voltage Sense "A" Circuit Range/Performance POABC Hybrid Battery Pack Voltage Sense "A" Circuit Low POABD Hybrid Battery Pack Voltage Sense "A" Circuit High POABE Hybrid Battery Pack Voltage Sense "A" Circuit High POABE Hybrid Battery Pack Voltage Sense "A" Circuit Intermittent/Erratic POABF Hybrid Battery Pack Current Sensor "A" Circuit Range/Performance POAC0 Hybrid Battery Pack Current Sensor "A" Circuit Range/Performance POAC1 Hybrid Battery Pack Current Sensor "A" Circuit Low POAC2 Hybrid Battery Pack Current Sensor "A" Circuit High POAC3 Hybrid Battery Pack Current Sensor "A" Circuit Intermittent/Erratic POAC4 Hybrid Powertrain Control Module Requested MIL Illumination POAC5 Hybrid Battery Temperature Sensor "B" Circuit POAC6 Hybrid Battery Temperature Sensor "B" Circuit Low POAC7 Hybrid Battery Temperature Sensor "B" Circuit Low POAC8 Hybrid Battery Temperature Sensor "B" Circuit High POAC9 Hybrid Battery Temperature Sensor "B" Circuit Low POAC8 Hybrid Battery Temperature Sensor "B" Circuit Low POACB Hybrid Battery Temperature Sensor "C" Circuit POACA Hybrid Battery Temperature Sensor "C" Circuit Intermittent/Erratic POACA Hybrid Battery Temperature Sensor "C" Circuit Low POACB Hybrid Battery Temperature Sensor "C" Circuit Low POACC Hybrid Battery Temperature Sensor "C" Circuit Low POACC Hybrid Battery Temperature Sensor "C" Circuit Low POACC Hybrid Battery Temperature Sensor "C" Circuit High POACE Hybrid Battery Temperature Sensor "C" Circuit High	P0AB6	Engine Mount "B" Control Circuit/Open
POAB9 Hybrid System Performance POABA Hybrid Battery Pack Voltage Sense "A" Circuit POABB Hybrid Battery Pack Voltage Sense "A" Circuit Range/Performance POABC Hybrid Battery Pack Voltage Sense "A" Circuit Low POABD Hybrid Battery Pack Voltage Sense "A" Circuit High POABE Hybrid Battery Pack Voltage Sense "A" Circuit Intermittent/Erratic POABF Hybrid Battery Pack Current Sensor "A" Circuit Range/Performance POAC0 Hybrid Battery Pack Current Sensor "A" Circuit Range/Performance POAC1 Hybrid Battery Pack Current Sensor "A" Circuit Low POAC2 Hybrid Battery Pack Current Sensor "A" Circuit High POAC3 Hybrid Battery Pack Current Sensor "A" Circuit Intermittent/Erratic POAC4 Hybrid Battery Pack Current Sensor "A" Circuit Intermittent/Erratic POAC5 Hybrid Battery Temperature Sensor "B" Circuit POAC6 Hybrid Battery Temperature Sensor "B" Circuit Low POAC7 Hybrid Battery Temperature Sensor "B" Circuit Low POAC8 Hybrid Battery Temperature Sensor "B" Circuit High POAC9 Hybrid Battery Temperature Sensor "B" Circuit Intermittent/Erratic POACA Hybrid Battery Temperature Sensor "B" Circuit Intermittent/Erratic POACA Hybrid Battery Temperature Sensor "C" Circuit Intermittent/Erratic POACA Hybrid Battery Temperature Sensor "C" Circuit Intermittent/Erratic POACB Hybrid Battery Temperature Sensor "C" Circuit Low POACB Hybrid Battery Temperature Sensor "C" Circuit Low POACC Hybrid Battery Temperature Sensor "C" Circuit Intermittent/Erratic POACF Hybrid Battery Temperature Sensor "C" Circuit Intermittent/Erratic POACF Hybrid Battery Pack Cooling Fan 3 Control Circuit/Open POADD Hybrid Battery Pack Cooling Fan 3 Performance/Stuck Off	P0AB7	Engine Mount "B" Control Circuit Low
POABA Hybrid Battery Pack Voltage Sense "A" Circuit POABB Hybrid Battery Pack Voltage Sense "A" Circuit Range/Performance POABC Hybrid Battery Pack Voltage Sense "A" Circuit Low POABD Hybrid Battery Pack Voltage Sense "A" Circuit High POABE Hybrid Battery Pack Voltage Sense "A" Circuit Intermittent/Erratic POABF Hybrid Battery Pack Current Sensor "A" Circuit Range/Performance POAC0 Hybrid Battery Pack Current Sensor "A" Circuit Range/Performance POAC1 Hybrid Battery Pack Current Sensor "A" Circuit Low POAC2 Hybrid Battery Pack Current Sensor "A" Circuit High POAC3 Hybrid Battery Pack Current Sensor "A" Circuit Intermittent/Erratic POAC4 Hybrid Powertrain Control Module Requested MIL Illumination POAC5 Hybrid Battery Temperature Sensor "B" Circuit POAC6 Hybrid Battery Temperature Sensor "B" Circuit Low POAC7 Hybrid Battery Temperature Sensor "B" Circuit Low POAC8 Hybrid Battery Temperature Sensor "B" Circuit Low POAC9 Hybrid Battery Temperature Sensor "B" Circuit Intermittent/Erratic POACA Hybrid Battery Temperature Sensor "B" Circuit Intermittent/Erratic POACA Hybrid Battery Temperature Sensor "C" Circuit Intermittent/Erratic POACA Hybrid Battery Temperature Sensor "C" Circuit Intermittent/Erratic POACB Hybrid Battery Temperature Sensor "C" Circuit Low POACB Hybrid Battery Temperature Sensor "C" Circuit Low POACB Hybrid Battery Temperature Sensor "C" Circuit Low POACC Hybrid Battery Temperature Sensor "C" Circuit Intermittent/Erratic POACF Hybrid Battery Temperature Sensor "C" Circuit Intermittent/Erratic POACF Hybrid Battery Temperature Sensor "C" Circuit Intermittent/Erratic POACF Hybrid Battery Pack Cooling Fan 3 Control Circuit/Open POADD Hybrid Battery Pack Cooling Fan 3 Performance/Stuck Off	P0AB8	Engine Mount "B" Control Circuit High
POABB Hybrid Battery Pack Voltage Sense "A" Circuit Range/Performance POABC Hybrid Battery Pack Voltage Sense "A" Circuit Low POABD Hybrid Battery Pack Voltage Sense "A" Circuit High POABE Hybrid Battery Pack Voltage Sense "A" Circuit Intermittent/Erratic POABF Hybrid Battery Pack Current Sensor "A" Circuit Range/Performance POACO Hybrid Battery Pack Current Sensor "A" Circuit Range/Performance POAC1 Hybrid Battery Pack Current Sensor "A" Circuit Low POAC2 Hybrid Battery Pack Current Sensor "A" Circuit High POAC3 Hybrid Battery Pack Current Sensor "A" Circuit Intermittent/Erratic POAC4 Hybrid Powertrain Control Module Requested MIL Illumination POAC5 Hybrid Battery Temperature Sensor "B" Circuit POAC6 Hybrid Battery Temperature Sensor "B" Range/Performance POAC7 Hybrid Battery Temperature Sensor "B" Circuit Low POAC8 Hybrid Battery Temperature Sensor "B" Circuit High POAC9 Hybrid Battery Temperature Sensor "B" Circuit Intermittent/Erratic POACA Hybrid Battery Temperature Sensor "B" Circuit Intermittent/Erratic POACA Hybrid Battery Temperature Sensor "C" Circuit Intermittent/Erratic POACA Hybrid Battery Temperature Sensor "C" Circuit Low POACB Hybrid Battery Temperature Sensor "C" Circuit Low POACB Hybrid Battery Temperature Sensor "C" Circuit Low POACC Hybrid Battery Temperature Sensor "C" Circuit Intermittent/Erratic POACE Hybrid Battery Temperature Sensor "C" Circuit Intermittent/Erratic POACE Hybrid Battery Temperature Sensor "C" Circuit Intermittent/Erratic POACE Hybrid Battery Temperature Sensor "C" Circuit Intermittent/Erratic POACF Hybrid Battery Pack Cooling Fan 3 Control Circuit/Open POADO Hybrid Battery Pack Cooling Fan 3 Performance/Stuck Off	P0AB9	Hybrid System Performance
POABC Hybrid Battery Pack Voltage Sense "A" Circuit Low POABD Hybrid Battery Pack Voltage Sense "A" Circuit High POABE Hybrid Battery Pack Voltage Sense "A" Circuit Intermittent/Erratic POABF Hybrid Battery Pack Current Sensor "A" Circuit Range/Performance POAC0 Hybrid Battery Pack Current Sensor "A" Circuit Range/Performance POAC1 Hybrid Battery Pack Current Sensor "A" Circuit Low POAC2 Hybrid Battery Pack Current Sensor "A" Circuit High POAC3 Hybrid Battery Pack Current Sensor "A" Circuit Intermittent/Erratic POAC4 Hybrid Powertrain Control Module Requested MIL Illumination POAC5 Hybrid Battery Temperature Sensor "B" Circuit POAC6 Hybrid Battery Temperature Sensor "B" Range/Performance POAC7 Hybrid Battery Temperature Sensor "B" Circuit Low POAC8 Hybrid Battery Temperature Sensor "B" Circuit High POAC9 Hybrid Battery Temperature Sensor "B" Circuit Intermittent/Erratic POACA Hybrid Battery Temperature Sensor "C" Circuit Low POACB Hybrid Battery Temperature Sensor "C" Circuit Low POACB Hybrid Battery Temperature Sensor "C" Circuit Low POACC Hybrid Battery Temperature Sensor "C" Circuit High POACE Hybrid Battery Temperature Sensor "C" Circuit High POACE Hybrid Battery Temperature Sensor "C" Circuit High POACE Hybrid Battery Temperature Sensor "C" Circuit Intermittent/Erratic POACF Hybrid Battery Temperature Sensor "C" Circuit Intermittent/Erratic POACF Hybrid Battery Pack Cooling Fan 3 Control Circuit/Open POADO Hybrid Battery Pack Cooling Fan 3 Performance/Stuck Off	P0ABA	Hybrid Battery Pack Voltage Sense "A" Circuit
POABD Hybrid Battery Pack Voltage Sense "A" Circuit High POABE Hybrid Battery Pack Voltage Sense "A" Circuit Intermittent/Erratic POABF Hybrid Battery Pack Current Sensor "A" Circuit POACO Hybrid Battery Pack Current Sensor "A" Circuit Range/Performance POAC1 Hybrid Battery Pack Current Sensor "A" Circuit Low POAC2 Hybrid Battery Pack Current Sensor "A" Circuit High POAC3 Hybrid Battery Pack Current Sensor "A" Circuit Intermittent/Erratic POAC4 Hybrid Powertrain Control Module Requested MIL Illumination POAC5 Hybrid Battery Temperature Sensor "B" Circuit POAC6 Hybrid Battery Temperature Sensor "B" Circuit Low POAC7 Hybrid Battery Temperature Sensor "B" Circuit Low POAC8 Hybrid Battery Temperature Sensor "B" Circuit High POAC9 Hybrid Battery Temperature Sensor "B" Circuit Intermittent/Erratic POACA Hybrid Battery Temperature Sensor "C" Circuit Intermittent/Erratic POACA Hybrid Battery Temperature Sensor "C" Circuit POACA Hybrid Battery Temperature Sensor "C" Circuit Intermittent/Erratic POACB Hybrid Battery Temperature Sensor "C" Circuit Low POACB Hybrid Battery Temperature Sensor "C" Circuit Low POACC Hybrid Battery Temperature Sensor "C" Circuit Low POACC Hybrid Battery Temperature Sensor "C" Circuit High POACE Hybrid Battery Temperature Sensor "C" Circuit Intermittent/Erratic POACF Hybrid Battery Temperature Sensor "C" Circuit Intermittent/Erratic POACF Hybrid Battery Pack Cooling Fan 3 Control Circuit/Open POADO Hybrid Battery Pack Cooling Fan 3 Performance/Stuck Off	P0ABB	Hybrid Battery Pack Voltage Sense "A" Circuit Range/Performance
POABE Hybrid Battery Pack Voltage Sense "A" Circuit Intermittent/Erratic  POABF Hybrid Battery Pack Current Sensor "A" Circuit  POACO Hybrid Battery Pack Current Sensor "A" Circuit Range/Performance  POAC1 Hybrid Battery Pack Current Sensor "A" Circuit Low  POAC2 Hybrid Battery Pack Current Sensor "A" Circuit High  POAC3 Hybrid Battery Pack Current Sensor "A" Circuit Intermittent/Erratic  POAC4 Hybrid Powertrain Control Module Requested MIL Illumination  POAC5 Hybrid Battery Temperature Sensor "B" Circuit  POAC6 Hybrid Battery Temperature Sensor "B" Circuit Low  POAC7 Hybrid Battery Temperature Sensor "B" Circuit Low  POAC8 Hybrid Battery Temperature Sensor "B" Circuit High  POAC9 Hybrid Battery Temperature Sensor "B" Circuit Intermittent/Erratic  POACA Hybrid Battery Temperature Sensor "C" Circuit Intermittent/Erratic  POACB Hybrid Battery Temperature Sensor "C" Circuit Low  POACB Hybrid Battery Temperature Sensor "C" Circuit Low  POACC Hybrid Battery Temperature Sensor "C" Circuit Low  POACC Hybrid Battery Temperature Sensor "C" Circuit Low  POACC Hybrid Battery Temperature Sensor "C" Circuit High  POACE Hybrid Battery Temperature Sensor "C" Circuit Intermittent/Erratic  POACF Hybrid Battery Temperature Sensor "C" Circuit Intermittent/Erratic  POACF Hybrid Battery Temperature Sensor "C" Circuit Intermittent/Erratic  POACF Hybrid Battery Pack Cooling Fan 3 Control Circuit/Open  POADD Hybrid Battery Pack Cooling Fan 3 Performance/Stuck Off	P0ABC	Hybrid Battery Pack Voltage Sense "A" Circuit Low
POABF Hybrid Battery Pack Current Sensor "A" Circuit  POAC0 Hybrid Battery Pack Current Sensor "A" Circuit Range/Performance  POAC1 Hybrid Battery Pack Current Sensor "A" Circuit Low  POAC2 Hybrid Battery Pack Current Sensor "A" Circuit High  POAC3 Hybrid Battery Pack Current Sensor "A" Circuit Intermittent/Erratic  POAC4 Hybrid Powertrain Control Module Requested MIL Illumination  POAC5 Hybrid Battery Temperature Sensor "B" Circuit  POAC6 Hybrid Battery Temperature Sensor "B" Circuit Low  POAC7 Hybrid Battery Temperature Sensor "B" Circuit High  POAC8 Hybrid Battery Temperature Sensor "B" Circuit Intermittent/Erratic  POAC9 Hybrid Battery Temperature Sensor "B" Circuit Intermittent/Erratic  POACA Hybrid Battery Temperature Sensor "C" Circuit  POACB Hybrid Battery Temperature Sensor "C" Circuit Low  POACB Hybrid Battery Temperature Sensor "C" Circuit Low  POACC Hybrid Battery Temperature Sensor "C" Circuit Low  POACD Hybrid Battery Temperature Sensor "C" Circuit Low  POACC Hybrid Battery Temperature Sensor "C" Circuit High  POACE Hybrid Battery Temperature Sensor "C" Circuit High  POACE Hybrid Battery Temperature Sensor "C" Circuit Intermittent/Erratic  POACF Hybrid Battery Pack Cooling Fan 3 Control Circuit/Open  POAD0 Hybrid Battery Pack Cooling Fan 3 Performance/Stuck Off	P0ABD	Hybrid Battery Pack Voltage Sense "A" Circuit High
POACO Hybrid Battery Pack Current Sensor "A" Circuit Range/Performance POAC1 Hybrid Battery Pack Current Sensor "A" Circuit Low POAC2 Hybrid Battery Pack Current Sensor "A" Circuit High POAC3 Hybrid Battery Pack Current Sensor "A" Circuit Intermittent/Erratic POAC4 Hybrid Powertrain Control Module Requested MIL Illumination POAC5 Hybrid Battery Temperature Sensor "B" Circuit POAC6 Hybrid Battery Temperature Sensor "B" Circuit Low POAC7 Hybrid Battery Temperature Sensor "B" Circuit Low POAC8 Hybrid Battery Temperature Sensor "B" Circuit High POAC9 Hybrid Battery Temperature Sensor "B" Circuit Intermittent/Erratic POACA Hybrid Battery Temperature Sensor "C" Circuit POACB Hybrid Battery Temperature Sensor "C" Circuit Low POACB Hybrid Battery Temperature Sensor "C" Circuit Low POACC Hybrid Battery Temperature Sensor "C" Circuit Low POACD Hybrid Battery Temperature Sensor "C" Circuit High POACC Hybrid Battery Temperature Sensor "C" Circuit High POACE Hybrid Battery Temperature Sensor "C" Circuit High POACE Hybrid Battery Temperature Sensor "C" Circuit Intermittent/Erratic POACF Hybrid Battery Pack Cooling Fan 3 Control Circuit/Open POAD0 Hybrid Battery Pack Cooling Fan 3 Performance/Stuck Off	P0ABE	Hybrid Battery Pack Voltage Sense "A" Circuit Intermittent/Erratic
POAC1 Hybrid Battery Pack Current Sensor "A" Circuit Low POAC2 Hybrid Battery Pack Current Sensor "A" Circuit High POAC3 Hybrid Battery Pack Current Sensor "A" Circuit Intermittent/Erratic POAC4 Hybrid Powertrain Control Module Requested MIL Illumination POAC5 Hybrid Battery Temperature Sensor "B" Circuit POAC6 Hybrid Battery Temperature Sensor "B" Circuit Low POAC7 Hybrid Battery Temperature Sensor "B" Circuit Low POAC8 Hybrid Battery Temperature Sensor "B" Circuit High POAC9 Hybrid Battery Temperature Sensor "B" Circuit Intermittent/Erratic POACA Hybrid Battery Temperature Sensor "C" Circuit POACB Hybrid Battery Temperature Sensor "C" Circuit Low POACB Hybrid Battery Temperature Sensor "C" Circuit Low POACC Hybrid Battery Temperature Sensor "C" Circuit Low POACD Hybrid Battery Temperature Sensor "C" Circuit High POACE Hybrid Battery Temperature Sensor "C" Circuit High POACE Hybrid Battery Temperature Sensor "C" Circuit Intermittent/Erratic POACF Hybrid Battery Pack Cooling Fan 3 Control Circuit/Open POAD0 Hybrid Battery Pack Cooling Fan 3 Performance/Stuck Off	P0ABF	Hybrid Battery Pack Current Sensor "A" Circuit
POAC2 Hybrid Battery Pack Current Sensor "A" Circuit High POAC3 Hybrid Battery Pack Current Sensor "A" Circuit Intermittent/Erratic POAC4 Hybrid Powertrain Control Module Requested MIL Illumination POAC5 Hybrid Battery Temperature Sensor "B" Circuit POAC6 Hybrid Battery Temperature Sensor "B" Range/Performance POAC7 Hybrid Battery Temperature Sensor "B" Circuit Low POAC8 Hybrid Battery Temperature Sensor "B" Circuit High POAC9 Hybrid Battery Temperature Sensor "B" Circuit Intermittent/Erratic POACA Hybrid Battery Temperature Sensor "C" Circuit POACB Hybrid Battery Temperature Sensor "C" Circuit Low POACB Hybrid Battery Temperature Sensor "C" Circuit Low POACC Hybrid Battery Temperature Sensor "C" Circuit High POACC Hybrid Battery Temperature Sensor "C" Circuit High POACE Hybrid Battery Temperature Sensor "C" Circuit Intermittent/Erratic POACF Hybrid Battery Temperature Sensor "C" Circuit Intermittent/Erratic POACF Hybrid Battery Pack Cooling Fan 3 Control Circuit/Open POAD0 Hybrid Battery Pack Cooling Fan 3 Performance/Stuck Off	P0AC0	Hybrid Battery Pack Current Sensor "A" Circuit Range/Performance
POAC3 Hybrid Battery Pack Current Sensor "A" Circuit Intermittent/Erratic  POAC4 Hybrid Powertrain Control Module Requested MIL Illumination  POAC5 Hybrid Battery Temperature Sensor "B" Circuit  POAC6 Hybrid Battery Temperature Sensor "B" Range/Performance  POAC7 Hybrid Battery Temperature Sensor "B" Circuit Low  POAC8 Hybrid Battery Temperature Sensor "B" Circuit High  POAC9 Hybrid Battery Temperature Sensor "B" Circuit Intermittent/Erratic  POACA Hybrid Battery Temperature Sensor "C" Circuit  POACB Hybrid Battery Temperature Sensor "C" Range/Performance  POACC Hybrid Battery Temperature Sensor "C" Circuit Low  POACD Hybrid Battery Temperature Sensor "C" Circuit High  POACE Hybrid Battery Temperature Sensor "C" Circuit Intermittent/Erratic  POACF Hybrid Battery Temperature Sensor "C" Circuit Intermittent/Erratic  POACF Hybrid Battery Pack Cooling Fan 3 Control Circuit/Open  POAD0 Hybrid Battery Pack Cooling Fan 3 Performance/Stuck Off	P0AC1	Hybrid Battery Pack Current Sensor "A" Circuit Low
POAC4 Hybrid Powertrain Control Module Requested MIL Illumination  POAC5 Hybrid Battery Temperature Sensor "B" Circuit  POAC6 Hybrid Battery Temperature Sensor "B" Range/Performance  POAC7 Hybrid Battery Temperature Sensor "B" Circuit Low  POAC8 Hybrid Battery Temperature Sensor "B" Circuit High  POAC9 Hybrid Battery Temperature Sensor "B" Circuit Intermittent/Erratic  POACA Hybrid Battery Temperature Sensor "C" Circuit  POACB Hybrid Battery Temperature Sensor "C" Range/Performance  POACC Hybrid Battery Temperature Sensor "C" Circuit Low  POACD Hybrid Battery Temperature Sensor "C" Circuit High  POACE Hybrid Battery Temperature Sensor "C" Circuit Intermittent/Erratic  POACF Hybrid Battery Temperature Sensor "C" Circuit Intermittent/Erratic  POACF Hybrid Battery Pack Cooling Fan 3 Control Circuit/Open  POAD0 Hybrid Battery Pack Cooling Fan 3 Performance/Stuck Off	P0AC2	Hybrid Battery Pack Current Sensor "A" Circuit High
POAC5 Hybrid Battery Temperature Sensor "B" Circuit POAC6 Hybrid Battery Temperature Sensor "B" Range/Performance POAC7 Hybrid Battery Temperature Sensor "B" Circuit Low POAC8 Hybrid Battery Temperature Sensor "B" Circuit High POAC9 Hybrid Battery Temperature Sensor "B" Circuit Intermittent/Erratic POACA Hybrid Battery Temperature Sensor "C" Circuit POACB Hybrid Battery Temperature Sensor "C" Range/Performance POACC Hybrid Battery Temperature Sensor "C" Circuit Low POACD Hybrid Battery Temperature Sensor "C" Circuit High POACE Hybrid Battery Temperature Sensor "C" Circuit Intermittent/Erratic POACF Hybrid Battery Pack Cooling Fan 3 Control Circuit/Open POAD0 Hybrid Battery Pack Cooling Fan 3 Performance/Stuck Off	P0AC3	Hybrid Battery Pack Current Sensor "A" Circuit Intermittent/Erratic
POAC6 Hybrid Battery Temperature Sensor "B" Range/Performance POAC7 Hybrid Battery Temperature Sensor "B" Circuit Low POAC8 Hybrid Battery Temperature Sensor "B" Circuit High POAC9 Hybrid Battery Temperature Sensor "B" Circuit Intermittent/Erratic POACA Hybrid Battery Temperature Sensor "C" Circuit POACB Hybrid Battery Temperature Sensor "C" Range/Performance POACC Hybrid Battery Temperature Sensor "C" Circuit Low POACD Hybrid Battery Temperature Sensor "C" Circuit High POACE Hybrid Battery Temperature Sensor "C" Circuit Intermittent/Erratic POACF Hybrid Battery Pack Cooling Fan 3 Control Circuit/Open POAD0 Hybrid Battery Pack Cooling Fan 3 Performance/Stuck Off	P0AC4	Hybrid Powertrain Control Module Requested MIL Illumination
POAC7 Hybrid Battery Temperature Sensor "B" Circuit Low POAC8 Hybrid Battery Temperature Sensor "B" Circuit High POAC9 Hybrid Battery Temperature Sensor "B" Circuit Intermittent/Erratic POACA Hybrid Battery Temperature Sensor "C" Circuit POACB Hybrid Battery Temperature Sensor "C" Range/Performance POACC Hybrid Battery Temperature Sensor "C" Circuit Low POACD Hybrid Battery Temperature Sensor "C" Circuit High POACE Hybrid Battery Temperature Sensor "C" Circuit Intermittent/Erratic POACF Hybrid Battery Pack Cooling Fan 3 Control Circuit/Open POAD0 Hybrid Battery Pack Cooling Fan 3 Performance/Stuck Off	P0AC5	Hybrid Battery Temperature Sensor "B" Circuit
POAC8 Hybrid Battery Temperature Sensor "B" Circuit High POAC9 Hybrid Battery Temperature Sensor "B" Circuit Intermittent/Erratic POACA Hybrid Battery Temperature Sensor "C" Circuit POACB Hybrid Battery Temperature Sensor "C" Range/Performance POACC Hybrid Battery Temperature Sensor "C" Circuit Low POACD Hybrid Battery Temperature Sensor "C" Circuit High POACE Hybrid Battery Temperature Sensor "C" Circuit Intermittent/Erratic POACF Hybrid Battery Pack Cooling Fan 3 Control Circuit/Open POAD0 Hybrid Battery Pack Cooling Fan 3 Performance/Stuck Off	P0AC6	Hybrid Battery Temperature Sensor "B" Range/Performance
POAC9 Hybrid Battery Temperature Sensor "B" Circuit Intermittent/Erratic  POACA Hybrid Battery Temperature Sensor "C" Circuit  POACB Hybrid Battery Temperature Sensor "C" Range/Performance  POACC Hybrid Battery Temperature Sensor "C" Circuit Low  POACD Hybrid Battery Temperature Sensor "C" Circuit High  POACE Hybrid Battery Temperature Sensor "C" Circuit Intermittent/Erratic  POACF Hybrid Battery Pack Cooling Fan 3 Control Circuit/Open  POAD0 Hybrid Battery Pack Cooling Fan 3 Performance/Stuck Off	P0AC7	Hybrid Battery Temperature Sensor "B" Circuit Low
POACA Hybrid Battery Temperature Sensor "C" Circuit  POACB Hybrid Battery Temperature Sensor "C" Range/Performance  POACC Hybrid Battery Temperature Sensor "C" Circuit Low  POACD Hybrid Battery Temperature Sensor "C" Circuit High  POACE Hybrid Battery Temperature Sensor "C" Circuit Intermittent/Erratic  POACF Hybrid Battery Pack Cooling Fan 3 Control Circuit/Open  POADO Hybrid Battery Pack Cooling Fan 3 Performance/Stuck Off	P0AC8	Hybrid Battery Temperature Sensor "B" Circuit High
POACB Hybrid Battery Temperature Sensor "C" Range/Performance POACC Hybrid Battery Temperature Sensor "C" Circuit Low POACD Hybrid Battery Temperature Sensor "C" Circuit High POACE Hybrid Battery Temperature Sensor "C" Circuit Intermittent/Erratic POACF Hybrid Battery Pack Cooling Fan 3 Control Circuit/Open POADO Hybrid Battery Pack Cooling Fan 3 Performance/Stuck Off	P0AC9	Hybrid Battery Temperature Sensor "B" Circuit Intermittent/Erratic
POACC Hybrid Battery Temperature Sensor "C" Circuit Low POACD Hybrid Battery Temperature Sensor "C" Circuit High POACE Hybrid Battery Temperature Sensor "C" Circuit Intermittent/Erratic POACF Hybrid Battery Pack Cooling Fan 3 Control Circuit/Open POADO Hybrid Battery Pack Cooling Fan 3 Performance/Stuck Off	P0ACA	Hybrid Battery Temperature Sensor "C" Circuit
P0ACD Hybrid Battery Temperature Sensor "C" Circuit High P0ACE Hybrid Battery Temperature Sensor "C" Circuit Intermittent/Erratic P0ACF Hybrid Battery Pack Cooling Fan 3 Control Circuit/Open P0AD0 Hybrid Battery Pack Cooling Fan 3 Performance/Stuck Off	P0ACB	Hybrid Battery Temperature Sensor "C" Range/Performance
POACE Hybrid Battery Temperature Sensor "C" Circuit Intermittent/Erratic  POACF Hybrid Battery Pack Cooling Fan 3 Control Circuit/Open  POAD0 Hybrid Battery Pack Cooling Fan 3 Performance/Stuck Off	P0ACC	Hybrid Battery Temperature Sensor "C" Circuit Low
P0ACF Hybrid Battery Pack Cooling Fan 3 Control Circuit/Open P0AD0 Hybrid Battery Pack Cooling Fan 3 Performance/Stuck Off	P0ACD	Hybrid Battery Temperature Sensor "C" Circuit High
P0AD0 Hybrid Battery Pack Cooling Fan 3 Performance/Stuck Off	P0ACE	Hybrid Battery Temperature Sensor "C" Circuit Intermittent/Erratic
	P0ACF	Hybrid Battery Pack Cooling Fan 3 Control Circuit/Open
P0AD1 Hybrid Battery Pack Cooling Fan 3 Stuck On	P0AD0	Hybrid Battery Pack Cooling Fan 3 Performance/Stuck Off
	P0AD1	Hybrid Battery Pack Cooling Fan 3 Stuck On

P0AD2	Hybrid Battery Pack Cooling Fan 3 Control Circuit Low
P0AD3	Hybrid Battery Pack Cooling Fan 3 Control Circuit High
P0AD4	Hybrid Battery Pack Air Flow System Insufficient Air Flow
P0AD5	Hybrid Battery Pack Air Flow Valve "A" Control Circuit/Open
P0AD6	Hybrid Battery Pack Air Flow Valve "A" Control Circuit Range/Performance
P0AD7	Hybrid Battery Pack Air Flow Valve "A" Control Circuit Low
P0AD8	Hybrid Battery Pack Air Flow Valve "A" Control Circuit High
P0AD9	Hybrid Battery Positive Contactor Control Circuit/Open
P0ADA	Hybrid Battery Positive Contactor Control Circuit Range/Performance
P0ADB	Hybrid Battery Positive Contactor Control Circuit Low
P0ADC	Hybrid Battery Positive Contactor Control Circuit High
P0ADD	Hybrid Battery Negative Contactor Control Circuit/Open
P0ADE	Hybrid Battery Negative Contactor Control Circuit Range/Performance
P0ADF	Hybrid Battery Negative Contactor Control Circuit Low
P0AE0	Hybrid Battery Negative Contactor Control Circuit High
P0AE1	Hybrid Battery Precharge Contactor Circuit
P0AE2	Hybrid Battery Precharge Contactor Circuit Stuck Closed
P0AE3	Hybrid Battery Precharge Contactor Circuit Stuck Open
P0AE4	Hybrid Battery Precharge Contactor Control Circuit
P0AE5	Hybrid Battery Precharge Contactor Control Circuit Range/Performance
P0AE6	Hybrid Battery Precharge Contactor Control Circuit Low
P0AE7	Hybrid Battery Precharge Contactor Control Circuit High
P0AE8	Hybrid Battery Temperature Sensor "D" Circuit
P0AE9	Hybrid Battery Temperature Sensor "D" Range/Performance
P0AEA	Hybrid Battery Temperature Sensor "D" Circuit Low
P0AEB	Hybrid Battery Temperature Sensor "D" Circuit High
P0AEC	Hybrid Battery Temperature Sensor "D" Circuit Intermittent/Erratic
P0AED	Drive Motor Inverter Temperature Sensor "A" Circuit
P0AEE	Drive Motor Inverter Temperature Sensor "A" Circuit Range/Performance
P0AEF	Drive Motor Inverter Temperature Sensor "A" Circuit Low
P0AF0	Drive Motor Inverter Temperature Sensor "A" Circuit High
P0AF1	Drive Motor Inverter Temperature Sensor "A" Circuit Intermittent/Erratic
P0AF2	Drive Motor Inverter Temperature Sensor "B" Circuit
P0AF3	Drive Motor Inverter Temperature Sensor "B" Circuit Range/Performance
P0AF4	Drive Motor Inverter Temperature Sensor "B" Circuit Low
P0AF5	Drive Motor Inverter Temperature Sensor "B" Circuit High
P0AF6	Drive Motor Inverter Temperature Sensor "B" Circuit Intermittent/Erratic
P0AF7	14 Volt Power Module Internal Temperature Too High

POAF8 Hybrid Battery System Voltage Unstable POAF9 Hybrid Battery System Voltage Low POAFB Hybrid Battery System Voltage Low POAFB Hybrid Battery System Voltage High POAFC Hybrid Battery Pack Sensor Module POAFD Hybrid Battery Pack Temperature Too Low POAFE Hybrid Battery Pack Temperature Too Low POAFE Hybrid Battery System Voltage Too Low for Voltage Step Up Conversion POAFF System Voltage Too Low for Voltage Step Down Conversion POBO0 Auxiliary Transmission Fluid Pump Motor Phase U Current POBO1 Auxiliary Transmission Fluid Pump Motor Phase U Current Low POBO2 Auxiliary Transmission Fluid Pump Motor Phase U Current High POBO3 Auxiliary Transmission Fluid Pump Motor Phase V Current Low POBO4 Auxiliary Transmission Fluid Pump Motor Phase V Current Low POBO5 Auxiliary Transmission Fluid Pump Motor Phase V Current Low POBO6 Auxiliary Transmission Fluid Pump Motor Phase V Current High POBO6 Auxiliary Transmission Fluid Pump Motor Phase W Current How POBO8 Auxiliary Transmission Fluid Pump Motor Phase W Current High POBO8 Auxiliary Transmission Fluid Pump Motor Supply Voltage Circuit/Open POBO9 Auxiliary Transmission Fluid Pump Motor Supply Voltage Circuit Low POBO8 Auxiliary Transmission Fluid Pump Motor Supply Voltage Circuit High POBOC Auxiliary Transmission Fluid Pump Motor Supply Voltage Circuit High POBOC Auxiliary Transmission Fluid Pump Motor Supply Voltage Circuit High POBOC Auxiliary Transmission Fluid Pump Motor Control Module POBOB Hybrid Battery Pack Current Sensor "B" Circuit Range/Performance POBOD Hybrid Battery Pack Current Sensor "B" Circuit Range/Performance POBOF Hybrid Battery Pack Current Sensor "B" Circuit Range/Performance POB11 Hybrid Battery Pack Current Sensor "B" Circuit Range/Performance POB12 Hybrid Battery Pack Voltage Sense "B" Circuit Range/Performance POB13 Hybrid Battery Pack Voltage Sense "B" Circuit Range/Performance POB14 Hybrid Battery Pack Voltage Sense "B" Circuit Range/Performance POB15 Hybrid Battery Pack Voltage Sense "B" Circuit Range/Performance POB16 Hybrid Battery Pac		
POAFA Hybrid Battery System Voltage Low POAFB Hybrid Battery System Voltage High POAFC Hybrid Battery Pack Sensor Module POAFD Hybrid Battery Pack Temperature Too Low POAFE Hybrid Battery System Voltage Too Low for Voltage Step Up Conversion POAFF System Voltage Too Low for Voltage Step Down Conversion POAFF POBO0 Auxiliary Transmission Fluid Pump Motor Phase U Current POBO1 Auxiliary Transmission Fluid Pump Motor Phase U Current Low POBO2 Auxiliary Transmission Fluid Pump Motor Phase U Current High POBO3 Auxiliary Transmission Fluid Pump Motor Phase V Current POBO4 Auxiliary Transmission Fluid Pump Motor Phase V Current Low POBO5 Auxiliary Transmission Fluid Pump Motor Phase V Current High POBO6 Auxiliary Transmission Fluid Pump Motor Phase V Current High POBO6 Auxiliary Transmission Fluid Pump Motor Phase W Current POBO7 Auxiliary Transmission Fluid Pump Motor Phase W Current Low POBO8 Auxiliary Transmission Fluid Pump Motor Phase W Current High POBO9 Auxiliary Transmission Fluid Pump Motor Supply Voltage Circuit/Open POBO8 Auxiliary Transmission Fluid Pump Motor Supply Voltage Circuit/Open POBO9 Auxiliary Transmission Fluid Pump Motor Supply Voltage Circuit Low POBO8 Auxiliary Transmission Fluid Pump Motor Supply Voltage Circuit High POBOC Auxiliary Transmission Fluid Pump Motor Supply Voltage Circuit High POBOC Auxiliary Transmission Fluid Pump Motor Supply Voltage Circuit High POBOC Auxiliary Transmission Fluid Pump Motor Supply Voltage Circuit High POBOE Hybrid Battery Pack Current Sensor "B" Circuit POBOF Hybrid Battery Pack Current Sensor "B" Circuit Intermittent/Erratic POB11 Hybrid Battery Pack Current Sensor "B" Circuit Intermittent/Erratic POB13 Hybrid Battery Pack Voltage Sense "B" Circuit Intermittent/Erratic POB14 Hybrid Battery Pack Voltage Sense "B" Circuit High POB15 Hybrid Battery Pack Voltage Sense "B" Circuit Intermittent/Erratic POB16 Hybrid Battery Pack Voltage Sense "B" Circuit Intermittent/Erratic POB17 Hybrid Battery Pack Voltage Sense "B" Circuit Intermittent/Erratic POB18 Hybrid Batt	P0AF8	Hybrid Battery System Voltage
POAFB Hybrid Battery System Voltage High POAFC Hybrid Battery Pack Sensor Module POAFD Hybrid Battery Pack Temperature Too Low POAFE Hybrid Battery System Voltage Too Low for Voltage Step Up Conversion POAFF System Voltage Too Low for Voltage Step Down Conversion POBOO Auxiliary Transmission Fluid Pump Motor Phase U Current POBO1 Auxiliary Transmission Fluid Pump Motor Phase U Current Low POBO2 Auxiliary Transmission Fluid Pump Motor Phase U Current High POBO3 Auxiliary Transmission Fluid Pump Motor Phase V Current Low POBO4 Auxiliary Transmission Fluid Pump Motor Phase V Current Low POBO5 Auxiliary Transmission Fluid Pump Motor Phase V Current Low POBO6 Auxiliary Transmission Fluid Pump Motor Phase W Current High POBO6 Auxiliary Transmission Fluid Pump Motor Phase W Current Low POBO8 Auxiliary Transmission Fluid Pump Motor Phase W Current Low POBO8 Auxiliary Transmission Fluid Pump Motor Phase W Current High POBO9 Auxiliary Transmission Fluid Pump Motor Supply Voltage Circuit/Open POBOA Auxiliary Transmission Fluid Pump Motor Supply Voltage Circuit Low POBOB Auxiliary Transmission Fluid Pump Motor Supply Voltage Circuit Low POBOB Auxiliary Transmission Fluid Pump Motor Supply Voltage Circuit High POBOC Auxiliary Transmission Fluid Pump Motor Control Module POBOE Hybrid Battery Pack Current Sensor "B" Circuit POBOF Hybrid Battery Pack Current Sensor "B" Circuit Range/Performance POB10 Hybrid Battery Pack Current Sensor "B" Circuit Low POB11 Hybrid Battery Pack Current Sensor "B" Circuit Range/Performance POB14 Hybrid Battery Pack Current Sensor "B" Circuit Range/Performance POB15 Hybrid Battery Pack Current Sensor "B" Circuit Range/Performance POB16 Hybrid Battery Pack Current Sensor "B" Circuit Range/Performance POB17 Hybrid Battery Pack Voltage Sense "B" Circuit Range/Performance POB18 Hybrid Battery Pack Voltage Sense "B" Circuit Range/Performance POB19 Hybrid Battery Pack Voltage Sense "B" Circuit Low POB17 Hybrid Battery Pack Voltage Sense "B" Circuit Range/Performance POB18 Hybrid Battery Pack Voltage Sen	P0AF9	Hybrid Battery System Voltage Unstable
POAFC Hybrid Battery Pack Sensor Module POAFD Hybrid Battery Pack Temperature Too Low POAFE Hybrid Battery System Voltage Too Low for Voltage Step Up Conversion POAFF System Voltage Too Low for Voltage Step Down Conversion POBO0 Auxiliary Transmission Fluid Pump Motor Phase U Current POB01 Auxiliary Transmission Fluid Pump Motor Phase U Current Low POB02 Auxiliary Transmission Fluid Pump Motor Phase U Current High POB03 Auxiliary Transmission Fluid Pump Motor Phase V Current POB04 Auxiliary Transmission Fluid Pump Motor Phase V Current POB05 Auxiliary Transmission Fluid Pump Motor Phase V Current High POB06 Auxiliary Transmission Fluid Pump Motor Phase W Current POB07 Auxiliary Transmission Fluid Pump Motor Phase W Current Low POB08 Auxiliary Transmission Fluid Pump Motor Phase W Current Low POB09 Auxiliary Transmission Fluid Pump Motor Phase W Current Low POB09 Auxiliary Transmission Fluid Pump Motor Supply Voltage Circuit Low POB09 Auxiliary Transmission Fluid Pump Motor Supply Voltage Circuit Low POB08 Auxiliary Transmission Fluid Pump Motor Supply Voltage Circuit High POB0C Auxiliary Transmission Fluid Pump Motor Supply Voltage Circuit High POB0C Hybrid Battery Pack Current Sensor "B" Circuit POB0F Hybrid Battery Pack Current Sensor "B" Circuit Range/Performance POB10 Hybrid Battery Pack Current Sensor "B" Circuit Range/Performance POB11 Hybrid Battery Pack Current Sensor "B" Circuit High POB12 Hybrid Battery Pack Current Sensor "B" Circuit Range/Performance POB13 Hybrid Battery Pack Voltage Sense "B" Circuit Range/Performance POB14 Hybrid Battery Pack Voltage Sense "B" Circuit Range/Performance POB15 Hybrid Battery Pack Voltage Sense "B" Circuit Range/Performance POB16 Hybrid Battery Pack Voltage Sense "B" Circuit Range/Performance POB17 Hybrid Battery Pack Voltage Sense "B" Circuit Range/Performance POB18 Hybrid Battery Pack Voltage Sense "B" Circuit Range/Performance POB19 Hybrid Battery Pack Voltage Sense "B" Circuit Intermittent/Erratic POB19 Hybrid Battery Pack Voltage Sense "B" Circuit Low POB10 Hybr	P0AFA	Hybrid Battery System Voltage Low
POAFD Hybrid Battery Pack Temperature Too Low POAFE Hybrid Battery System Voltage Too Low for Voltage Step Up Conversion POAFF System Voltage Too Low for Voltage Step Down Conversion POBO0 Auxiliary Transmission Fluid Pump Motor Phase U Current POB01 Auxiliary Transmission Fluid Pump Motor Phase U Current Low POB02 Auxiliary Transmission Fluid Pump Motor Phase U Current High POB03 Auxiliary Transmission Fluid Pump Motor Phase V Current POB04 Auxiliary Transmission Fluid Pump Motor Phase V Current POB05 Auxiliary Transmission Fluid Pump Motor Phase V Current High POB06 Auxiliary Transmission Fluid Pump Motor Phase V Current POB07 Auxiliary Transmission Fluid Pump Motor Phase W Current POB08 Auxiliary Transmission Fluid Pump Motor Phase W Current High POB09 Auxiliary Transmission Fluid Pump Motor Phase W Current High POB09 Auxiliary Transmission Fluid Pump Motor Supply Voltage Circuit/Open POB0A Auxiliary Transmission Fluid Pump Motor Supply Voltage Circuit Low POB0B Auxiliary Transmission Fluid Pump Motor Supply Voltage Circuit High POB0C Auxiliary Transmission Fluid Pump Motor Supply Voltage Circuit High POB0C Hybrid Battery Pack Current Sensor "B" Circuit POB0F Hybrid Battery Pack Current Sensor "B" Circuit Range/Performance POB10 Hybrid Battery Pack Current Sensor "B" Circuit Range/Performance POB11 Hybrid Battery Pack Current Sensor "B" Circuit High POB12 Hybrid Battery Pack Current Sensor "B" Circuit Intermittent/Erratic POB13 Hybrid Battery Pack Current Sensor "B" Circuit Range/Performance POB14 Hybrid Battery Pack Current Sensor "B" Circuit Range/Performance POB15 Hybrid Battery Pack Voltage Sense "B" Circuit Range/Performance POB16 Hybrid Battery Pack Voltage Sense "B" Circuit Range/Performance POB17 Hybrid Battery Pack Voltage Sense "B" Circuit Range/Performance POB18 Hybrid Battery Pack Voltage Sense "B" Circuit Range/Performance POB19 Hybrid Battery Pack Voltage Sense "B" Circuit Range/Performance POB10 Hybrid Battery Pack Voltage Sense "B" Circuit Intermittent/Erratic POB10 Hybrid Battery Pack Voltag	P0AFB	Hybrid Battery System Voltage High
POAFE Hybrid Battery System Voltage Too Low for Voltage Step Up Conversion POAFF System Voltage Too Low for Voltage Step Down Conversion POBO0 Auxiliary Transmission Fluid Pump Motor Phase U Current POB01 Auxiliary Transmission Fluid Pump Motor Phase U Current Low POB02 Auxiliary Transmission Fluid Pump Motor Phase U Current High POB03 Auxiliary Transmission Fluid Pump Motor Phase V Current POB04 Auxiliary Transmission Fluid Pump Motor Phase V Current Low POB05 Auxiliary Transmission Fluid Pump Motor Phase V Current High POB06 Auxiliary Transmission Fluid Pump Motor Phase W Current High POB07 Auxiliary Transmission Fluid Pump Motor Phase W Current Low POB08 Auxiliary Transmission Fluid Pump Motor Phase W Current High POB09 Auxiliary Transmission Fluid Pump Motor Supply Voltage Circuit/Open POB0A Auxiliary Transmission Fluid Pump Motor Supply Voltage Circuit Low POB0B Auxiliary Transmission Fluid Pump Motor Supply Voltage Circuit High POB0C Auxiliary Transmission Fluid Pump Motor Supply Voltage Circuit High POB0C Auxiliary Transmission Fluid Pump Hydraulic Leakage POB0D Auxiliary Transmission Fluid Pump Motor Supply Voltage Circuit High POB0E Hybrid Battery Pack Current Sensor "B" Circuit POB0F Hybrid Battery Pack Current Sensor "B" Circuit Range/Performance POB10 Hybrid Battery Pack Current Sensor "B" Circuit Range/Performance POB11 Hybrid Battery Pack Current Sensor "B" Circuit Intermittent/Erratic POB13 Hybrid Battery Pack Current Sensor "B" Circuit Range/Performance POB14 Hybrid Battery Pack Voltage Sense "B" Circuit Low POB15 Hybrid Battery Pack Voltage Sense "B" Circuit Range/Performance POB16 Hybrid Battery Pack Voltage Sense "B" Circuit Low POB17 Hybrid Battery Pack Voltage Sense "B" Circuit Range/Performance POB18 Hybrid Battery Pack Voltage Sense "B" Circuit Intermittent/Erratic POB19 Hybrid Battery Pack Voltage Sense "B" Circuit Intermittent/Erratic POB19 Hybrid Battery Pack Voltage Sense "B" Circuit Range/Performance POB10 Hybrid Battery Pack Voltage Sense "B" Circuit Range/Performance POB10 Hybrid B	P0AFC	Hybrid Battery Pack Sensor Module
POAFF System Voltage Too Low for Voltage Step Down Conversion POB00 Auxiliary Transmission Fluid Pump Motor Phase U Current POB01 Auxiliary Transmission Fluid Pump Motor Phase U Current Low POB02 Auxiliary Transmission Fluid Pump Motor Phase U Current High POB03 Auxiliary Transmission Fluid Pump Motor Phase V Current Low POB04 Auxiliary Transmission Fluid Pump Motor Phase V Current Low POB05 Auxiliary Transmission Fluid Pump Motor Phase V Current High POB06 Auxiliary Transmission Fluid Pump Motor Phase W Current POB07 Auxiliary Transmission Fluid Pump Motor Phase W Current Low POB08 Auxiliary Transmission Fluid Pump Motor Phase W Current High POB09 Auxiliary Transmission Fluid Pump Motor Phase W Current High POB09 Auxiliary Transmission Fluid Pump Motor Supply Voltage Circuit/Open POB09 Auxiliary Transmission Fluid Pump Motor Supply Voltage Circuit Low POB09 Auxiliary Transmission Fluid Pump Motor Supply Voltage Circuit High POB00 Auxiliary Transmission Fluid Pump Motor Supply Voltage Circuit High POB01 Auxiliary Transmission Fluid Pump Motor Control Module POB02 Hybrid Battery Pack Current Sensor "B" Circuit POB03 Hybrid Battery Pack Current Sensor "B" Circuit Range/Performance POB10 Hybrid Battery Pack Current Sensor "B" Circuit High POB11 Hybrid Battery Pack Current Sensor "B" Circuit High POB12 Hybrid Battery Pack Current Sensor "B" Circuit Intermittent/Erratic POB13 Hybrid Battery Pack Voltage Sense "B" Circuit Range/Performance POB14 Hybrid Battery Pack Voltage Sense "B" Circuit Range/Performance POB15 Hybrid Battery Pack Voltage Sense "B" Circuit Intermittent/Erratic POB16 Hybrid Battery Pack Voltage Sense "B" Circuit High POB17 Hybrid Battery Pack Voltage Sense "B" Circuit Intermittent/Erratic POB18 Hybrid Battery Pack Voltage Sense "B" Circuit Intermittent/Erratic POB19 Hybrid Battery Pack Voltage Sense "B" Circuit Intermittent/Erratic POB19 Hybrid Battery Pack Voltage Sense "C" Circuit Range/Performance POB10 Hybrid Battery Pack Voltage Sense "C" Circuit Range/Performance POB10 Hybrid Battery Pack Vol	P0AFD	Hybrid Battery Pack Temperature Too Low
POB00 Auxiliary Transmission Fluid Pump Motor Phase U Current POB01 Auxiliary Transmission Fluid Pump Motor Phase U Current Low POB02 Auxiliary Transmission Fluid Pump Motor Phase U Current High POB03 Auxiliary Transmission Fluid Pump Motor Phase V Current POB04 Auxiliary Transmission Fluid Pump Motor Phase V Current Low POB05 Auxiliary Transmission Fluid Pump Motor Phase V Current High POB06 Auxiliary Transmission Fluid Pump Motor Phase W Current High POB07 Auxiliary Transmission Fluid Pump Motor Phase W Current Low POB08 Auxiliary Transmission Fluid Pump Motor Phase W Current High POB09 Auxiliary Transmission Fluid Pump Motor Supply Voltage Circuit/Open POB08 Auxiliary Transmission Fluid Pump Motor Supply Voltage Circuit Low POB09 Auxiliary Transmission Fluid Pump Motor Supply Voltage Circuit Low POB08 Auxiliary Transmission Fluid Pump Motor Supply Voltage Circuit High POB0C Auxiliary Transmission Fluid Pump Motor Supply Voltage Circuit High POB0C Auxiliary Transmission Fluid Pump Motor Control Module POB0E Hybrid Battery Pack Current Sensor "B" Circuit POB0F Hybrid Battery Pack Current Sensor "B" Circuit Range/Performance POB10 Hybrid Battery Pack Current Sensor "B" Circuit Low POB11 Hybrid Battery Pack Current Sensor "B" Circuit High POB12 Hybrid Battery Pack Current Sensor "B" Circuit Intermittent/Erratic POB13 Hybrid Battery Pack Voltage Sense "B" Circuit Range/Performance POB16 Hybrid Battery Pack Voltage Sense "B" Circuit Low POB17 Hybrid Battery Pack Voltage Sense "B" Circuit High POB18 Hybrid Battery Pack Voltage Sense "B" Circuit High POB19 Hybrid Battery Pack Voltage Sense "B" Circuit Intermittent/Erratic POB19 Hybrid Battery Pack Voltage Sense "C" Circuit Low POB11 Hybrid Battery Pack Voltage Sense "C" Circuit Intermittent/Erratic POB11 Hybrid Battery Pack Voltage Sense "C" Circuit Intermittent/Erratic POB13 Hybrid Battery Pack Voltage Sense "C" Circuit Intermittent/Erratic POB14 Hybrid Battery Pack Voltage Sense "C" Circuit Intermittent/Erratic POB15 Hybrid Battery Pack Voltage Sense "C" Circuit I	P0AFE	Hybrid Battery System Voltage Too Low for Voltage Step Up Conversion
POB01 Auxiliary Transmission Fluid Pump Motor Phase U Current Low POB02 Auxiliary Transmission Fluid Pump Motor Phase U Current High POB03 Auxiliary Transmission Fluid Pump Motor Phase V Current POB04 Auxiliary Transmission Fluid Pump Motor Phase V Current Low POB05 Auxiliary Transmission Fluid Pump Motor Phase V Current High POB06 Auxiliary Transmission Fluid Pump Motor Phase W Current POB07 Auxiliary Transmission Fluid Pump Motor Phase W Current Low POB08 Auxiliary Transmission Fluid Pump Motor Phase W Current High POB09 Auxiliary Transmission Fluid Pump Motor Supply Voltage Circuit/Open POB09 Auxiliary Transmission Fluid Pump Motor Supply Voltage Circuit Low POB09 Auxiliary Transmission Fluid Pump Motor Supply Voltage Circuit High POB00 Auxiliary Transmission Fluid Pump Motor Supply Voltage Circuit High POB01 Auxiliary Transmission Fluid Pump Motor Control Module POB02 Auxiliary Transmission Fluid Pump Motor Control Module POB03 Auxiliary Transmission Fluid Pump Motor Control Module POB04 Hybrid Battery Pack Current Sensor "B" Circuit POB05 Hybrid Battery Pack Current Sensor "B" Circuit Range/Performance POB10 Hybrid Battery Pack Current Sensor "B" Circuit Low POB11 Hybrid Battery Pack Current Sensor "B" Circuit Intermittent/Erratic POB13 Hybrid Battery Pack Current Sensor "B" Circuit Intermittent/Erratic POB14 Hybrid Battery Pack Voltage Sense "B" Circuit Range/Performance POB16 Hybrid Battery Pack Voltage Sense "B" Circuit Low POB17 Hybrid Battery Pack Voltage Sense "B" Circuit Intermittent/Erratic POB18 Hybrid Battery Pack Voltage Sense "B" Circuit Intermittent/Erratic POB19 Hybrid Battery Pack Voltage Sense "B" Circuit Intermittent/Erratic POB19 Hybrid Battery Pack Voltage Sense "B" Circuit Intermittent/Erratic POB19 Hybrid Battery Pack Voltage Sense "C" Circuit Intermittent/Erratic POB10 Hybrid Battery Pack Voltage Sense "C" Circuit Intermittent/Erratic POB11 Hybrid Battery Pack Voltage Sense "C" Circuit Intermittent/Erratic POB12 Hybrid Battery Pack Voltage Sense "C" Circuit Low POB13 Hybrid Battery Pa	P0AFF	System Voltage Too Low for Voltage Step Down Conversion
POB02 Auxiliary Transmission Fluid Pump Motor Phase U Current High POB03 Auxiliary Transmission Fluid Pump Motor Phase V Current POB04 Auxiliary Transmission Fluid Pump Motor Phase V Current Low POB05 Auxiliary Transmission Fluid Pump Motor Phase V Current High POB06 Auxiliary Transmission Fluid Pump Motor Phase W Current POB07 Auxiliary Transmission Fluid Pump Motor Phase W Current Low POB08 Auxiliary Transmission Fluid Pump Motor Phase W Current High POB09 Auxiliary Transmission Fluid Pump Motor Supply Voltage Circuit/Open POB04 Auxiliary Transmission Fluid Pump Motor Supply Voltage Circuit Low POB08 Auxiliary Transmission Fluid Pump Motor Supply Voltage Circuit High POB06 Auxiliary Transmission Fluid Pump Motor Supply Voltage Circuit High POB07 Auxiliary Transmission Fluid Pump Motor Supply Voltage Circuit High POB08 Auxiliary Transmission Fluid Pump Motor Control Module POB09 Auxiliary Transmission Fluid Pump Motor Control Module POB09 Hybrid Battery Pack Current Sensor "B" Circuit POB09 Hybrid Battery Pack Current Sensor "B" Circuit Range/Performance POB10 Hybrid Battery Pack Current Sensor "B" Circuit Low POB11 Hybrid Battery Pack Current Sensor "B" Circuit Intermittent/Erratic POB12 Hybrid Battery Pack Current Sensor "B" Circuit Intermittent/Erratic POB13 Hybrid Battery Pack Voltage Sense "B" Circuit Range/Performance POB14 Hybrid Battery Pack Voltage Sense "B" Circuit Low POB15 Hybrid Battery Pack Voltage Sense "B" Circuit Low POB16 Hybrid Battery Pack Voltage Sense "B" Circuit Intermittent/Erratic POB18 Hybrid Battery Pack Voltage Sense "B" Circuit Intermittent/Erratic POB19 Hybrid Battery Pack Voltage Sense "B" Circuit Intermittent/Erratic POB19 Hybrid Battery Pack Voltage Sense "B" Circuit Intermittent/Erratic POB19 Hybrid Battery Pack Voltage Sense "C" Circuit Intermittent/Erratic POB10 Hybrid Battery Pack Voltage Sense "C" Circuit Intermittent/Erratic POB11 Hybrid Battery Pack Voltage Sense "C" Circuit Intermittent/Erratic POB11 Hybrid Battery Pack Voltage Sense "C" Circuit Intermittent/Erratic POB	P0B00	Auxiliary Transmission Fluid Pump Motor Phase U Current
POB03 Auxiliary Transmission Fluid Pump Motor Phase V Current POB04 Auxiliary Transmission Fluid Pump Motor Phase V Current Low POB05 Auxiliary Transmission Fluid Pump Motor Phase V Current High POB06 Auxiliary Transmission Fluid Pump Motor Phase W Current POB07 Auxiliary Transmission Fluid Pump Motor Phase W Current Low POB08 Auxiliary Transmission Fluid Pump Motor Phase W Current High POB09 Auxiliary Transmission Fluid Pump Motor Supply Voltage Circuit/Open POB0A Auxiliary Transmission Fluid Pump Motor Supply Voltage Circuit Low POB0B Auxiliary Transmission Fluid Pump Motor Supply Voltage Circuit High POB0C Auxiliary Transmission Fluid Pump Motor Supply Voltage Circuit High POB0C Auxiliary Transmission Fluid Pump Motor Control Module POB0E Hybrid Battery Pack Current Sensor "B" Circuit POB0F Hybrid Battery Pack Current Sensor "B" Circuit Range/Performance POB10 Hybrid Battery Pack Current Sensor "B" Circuit Low POB11 Hybrid Battery Pack Current Sensor "B" Circuit High POB12 Hybrid Battery Pack Current Sensor "B" Circuit Intermittent/Erratic POB13 Hybrid Battery Pack Voltage Sense "B" Circuit Range/Performance POB14 Hybrid Battery Pack Voltage Sense "B" Circuit Range/Performance POB15 Hybrid Battery Pack Voltage Sense "B" Circuit Low POB17 Hybrid Battery Pack Voltage Sense "B" Circuit High POB18 Hybrid Battery Pack Voltage Sense "B" Circuit High POB19 Hybrid Battery Pack Voltage Sense "B" Circuit Range/Performance POB19 Hybrid Battery Pack Voltage Sense "B" Circuit Range/Performance POB19 Hybrid Battery Pack Voltage Sense "C" Circuit Range/Performance POB18 Hybrid Battery Pack Voltage Sense "C" Circuit Range/Performance POB18 Hybrid Battery Pack Voltage Sense "C" Circuit Range/Performance POB18 Hybrid Battery Pack Voltage Sense "C" Circuit Low POB17 Hybrid Battery Pack Voltage Sense "C" Circuit Low POB18 Hybrid Battery Pack Voltage Sense "C" Circuit High	P0B01	Auxiliary Transmission Fluid Pump Motor Phase U Current Low
POB04 Auxiliary Transmission Fluid Pump Motor Phase V Current Low POB05 Auxiliary Transmission Fluid Pump Motor Phase V Current High POB06 Auxiliary Transmission Fluid Pump Motor Phase W Current POB07 Auxiliary Transmission Fluid Pump Motor Phase W Current Low POB08 Auxiliary Transmission Fluid Pump Motor Phase W Current High POB09 Auxiliary Transmission Fluid Pump Motor Supply Voltage Circuit/Open POB0A Auxiliary Transmission Fluid Pump Motor Supply Voltage Circuit Low POB0B Auxiliary Transmission Fluid Pump Motor Supply Voltage Circuit High POB0C Auxiliary Transmission Fluid Pump Motor Supply Voltage Circuit High POB0C Auxiliary Transmission Fluid Pump Motor Control Module POB0E Hybrid Battery Pack Current Sensor "B" Circuit POB0F Hybrid Battery Pack Current Sensor "B" Circuit Range/Performance POB10 Hybrid Battery Pack Current Sensor "B" Circuit Low POB11 Hybrid Battery Pack Current Sensor "B" Circuit High POB12 Hybrid Battery Pack Current Sensor "B" Circuit Intermittent/Erratic POB13 Hybrid Battery Pack Voltage Sense "B" Circuit Range/Performance POB14 Hybrid Battery Pack Voltage Sense "B" Circuit Range/Performance POB15 Hybrid Battery Pack Voltage Sense "B" Circuit High POB16 Hybrid Battery Pack Voltage Sense "B" Circuit Low POB17 Hybrid Battery Pack Voltage Sense "B" Circuit Range/Performance POB18 Hybrid Battery Pack Voltage Sense "C" Circuit Range/Performance POB19 Hybrid Battery Pack Voltage Sense "C" Circuit Range/Performance POB18 Hybrid Battery Pack Voltage Sense "C" Circuit Range/Performance POB18 Hybrid Battery Pack Voltage Sense "C" Circuit Range/Performance POB18 Hybrid Battery Pack Voltage Sense "C" Circuit Range/Performance POB18 Hybrid Battery Pack Voltage Sense "C" Circuit Range/Performance	P0B02	Auxiliary Transmission Fluid Pump Motor Phase U Current High
P0B05 Auxiliary Transmission Fluid Pump Motor Phase V Current High P0B06 Auxiliary Transmission Fluid Pump Motor Phase W Current P0B07 Auxiliary Transmission Fluid Pump Motor Phase W Current Low P0B08 Auxiliary Transmission Fluid Pump Motor Phase W Current High P0B09 Auxiliary Transmission Fluid Pump Motor Supply Voltage Circuit/Open P0B0A Auxiliary Transmission Fluid Pump Motor Supply Voltage Circuit Low P0B0B Auxiliary Transmission Fluid Pump Motor Supply Voltage Circuit High P0B0C Auxiliary Transmission Fluid Pump Motor Supply Voltage Circuit High P0B0C Auxiliary Transmission Fluid Pump Hydraulic Leakage P0B0D Auxiliary Transmission Fluid Pump Motor Control Module P0B0E Hybrid Battery Pack Current Sensor "B" Circuit P0B0F Hybrid Battery Pack Current Sensor "B" Circuit Range/Performance P0B10 Hybrid Battery Pack Current Sensor "B" Circuit Low P0B11 Hybrid Battery Pack Current Sensor "B" Circuit Intermittent/Erratic P0B12 Hybrid Battery Pack Current Sensor "B" Circuit Intermittent/Erratic P0B13 Hybrid Battery Pack Voltage Sense "B" Circuit Range/Performance P0B14 Hybrid Battery Pack Voltage Sense "B" Circuit Range/Performance P0B15 Hybrid Battery Pack Voltage Sense "B" Circuit High P0B17 Hybrid Battery Pack Voltage Sense "B" Circuit High P0B18 Hybrid Battery Pack Voltage Sense "B" Circuit Intermittent/Erratic P0B19 Hybrid Battery Pack Voltage Sense "C" Circuit Intermittent/Erratic P0B10 Hybrid Battery Pack Voltage Sense "C" Circuit Intermittent/Erratic P0B11 Hybrid Battery Pack Voltage Sense "C" Circuit Range/Performance P0B12 Hybrid Battery Pack Voltage Sense "C" Circuit Range/Performance P0B13 Hybrid Battery Pack Voltage Sense "C" Circuit Range/Performance P0B14 Hybrid Battery Pack Voltage Sense "C" Circuit Range/Performance P0B15 Hybrid Battery Pack Voltage Sense "C" Circuit Range/Performance	P0B03	Auxiliary Transmission Fluid Pump Motor Phase V Current
P0B06 Auxiliary Transmission Fluid Pump Motor Phase W Current P0B07 Auxiliary Transmission Fluid Pump Motor Phase W Current Low P0B08 Auxiliary Transmission Fluid Pump Motor Phase W Current High P0B09 Auxiliary Transmission Fluid Pump Motor Supply Voltage Circuit/Open P0B0A Auxiliary Transmission Fluid Pump Motor Supply Voltage Circuit Low P0B0B Auxiliary Transmission Fluid Pump Motor Supply Voltage Circuit High P0B0C Auxiliary Transmission Fluid Pump Motor Supply Voltage Circuit High P0B0C Auxiliary Transmission Fluid Pump Hydraulic Leakage P0B0D Auxiliary Transmission Fluid Pump Motor Control Module P0B0E Hybrid Battery Pack Current Sensor "B" Circuit P0B0F Hybrid Battery Pack Current Sensor "B" Circuit Range/Performance P0B10 Hybrid Battery Pack Current Sensor "B" Circuit Low P0B11 Hybrid Battery Pack Current Sensor "B" Circuit High P0B12 Hybrid Battery Pack Current Sensor "B" Circuit Intermittent/Erratic P0B13 Hybrid Battery Pack Current Sensor "B" Circuit Range/Performance P0B14 Hybrid Battery Pack Voltage Sense "B" Circuit Range/Performance P0B15 Hybrid Battery Pack Voltage Sense "B" Circuit Low P0B17 Hybrid Battery Pack Voltage Sense "B" Circuit Low P0B18 Hybrid Battery Pack Voltage Sense "B" Circuit High P0B19 Hybrid Battery Pack Voltage Sense "B" Circuit Range/Performance P0B19 Hybrid Battery Pack Voltage Sense "C" Circuit Range/Performance P0B10 Hybrid Battery Pack Voltage Sense "C" Circuit Range/Performance P0B11 Hybrid Battery Pack Voltage Sense "C" Circuit Range/Performance P0B12 Hybrid Battery Pack Voltage Sense "C" Circuit Range/Performance P0B13 Hybrid Battery Pack Voltage Sense "C" Circuit Range/Performance P0B14 Hybrid Battery Pack Voltage Sense "C" Circuit Range/Performance P0B15 Hybrid Battery Pack Voltage Sense "C" Circuit Range/Performance	P0B04	Auxiliary Transmission Fluid Pump Motor Phase V Current Low
P0B07 Auxiliary Transmission Fluid Pump Motor Phase W Current Low P0B08 Auxiliary Transmission Fluid Pump Motor Phase W Current High P0B09 Auxiliary Transmission Fluid Pump Motor Supply Voltage Circuit/Open P0B0A Auxiliary Transmission Fluid Pump Motor Supply Voltage Circuit Low P0B0B Auxiliary Transmission Fluid Pump Motor Supply Voltage Circuit High P0B0C Auxiliary Transmission Fluid Pump Motor Supply Voltage Circuit High P0B0C Auxiliary Transmission Fluid Pump Hydraulic Leakage P0B0D Auxiliary Transmission Fluid Pump Motor Control Module P0B0E Hybrid Battery Pack Current Sensor "B" Circuit P0B0F Hybrid Battery Pack Current Sensor "B" Circuit Range/Performance P0B10 Hybrid Battery Pack Current Sensor "B" Circuit Low P0B11 Hybrid Battery Pack Current Sensor "B" Circuit High P0B12 Hybrid Battery Pack Current Sensor "B" Circuit Intermittent/Erratic P0B13 Hybrid Battery Pack Current Sensor "A"/"B" Correlation P0B14 Hybrid Battery Pack Voltage Sense "B" Circuit Range/Performance P0B15 Hybrid Battery Pack Voltage Sense "B" Circuit Low P0B17 Hybrid Battery Pack Voltage Sense "B" Circuit High P0B18 Hybrid Battery Pack Voltage Sense "B" Circuit Intermittent/Erratic P0B19 Hybrid Battery Pack Voltage Sense "C" Circuit Range/Performance P0B10 Hybrid Battery Pack Voltage Sense "C" Circuit Range/Performance P0B11 Hybrid Battery Pack Voltage Sense "C" Circuit Range/Performance P0B13 Hybrid Battery Pack Voltage Sense "C" Circuit Range/Performance	P0B05	Auxiliary Transmission Fluid Pump Motor Phase V Current High
POB08 Auxiliary Transmission Fluid Pump Motor Phase W Current High POB09 Auxiliary Transmission Fluid Pump Motor Supply Voltage Circuit/Open POB0A Auxiliary Transmission Fluid Pump Motor Supply Voltage Circuit Low POB0B Auxiliary Transmission Fluid Pump Motor Supply Voltage Circuit High POB0C Auxiliary Transmission Fluid Pump Motor Supply Voltage Circuit High POB0C Auxiliary Transmission Fluid Pump Hydraulic Leakage POB0D Auxiliary Transmission Fluid Pump Motor Control Module POB0E Hybrid Battery Pack Current Sensor "B" Circuit POB0F Hybrid Battery Pack Current Sensor "B" Circuit Range/Performance POB10 Hybrid Battery Pack Current Sensor "B" Circuit High POB11 Hybrid Battery Pack Current Sensor "B" Circuit Intermittent/Erratic POB13 Hybrid Battery Pack Current Sensor "A"/"B" Correlation POB14 Hybrid Battery Pack Voltage Sense "B" Circuit Range/Performance POB15 Hybrid Battery Pack Voltage Sense "B" Circuit Range/Performance POB16 Hybrid Battery Pack Voltage Sense "B" Circuit High POB17 Hybrid Battery Pack Voltage Sense "B" Circuit Intermittent/Erratic POB18 Hybrid Battery Pack Voltage Sense "B" Circuit Intermittent/Erratic POB19 Hybrid Battery Pack Voltage Sense "C" Circuit Range/Performance POB10 Hybrid Battery Pack Voltage Sense "C" Circuit Range/Performance POB11 Hybrid Battery Pack Voltage Sense "C" Circuit Range/Performance POB13 Hybrid Battery Pack Voltage Sense "C" Circuit Range/Performance POB14 Hybrid Battery Pack Voltage Sense "C" Circuit Range/Performance POB15 Hybrid Battery Pack Voltage Sense "C" Circuit Range/Performance POB16 Hybrid Battery Pack Voltage Sense "C" Circuit Range/Performance POB17 Hybrid Battery Pack Voltage Sense "C" Circuit Range/Performance POB18 Hybrid Battery Pack Voltage Sense "C" Circuit Low POB10 Hybrid Battery Pack Voltage Sense "C" Circuit Low POB11 Hybrid Battery Pack Voltage Sense "C" Circuit Low	P0B06	Auxiliary Transmission Fluid Pump Motor Phase W Current
P0B09 Auxiliary Transmission Fluid Pump Motor Supply Voltage Circuit/Open P0B0A Auxiliary Transmission Fluid Pump Motor Supply Voltage Circuit Low P0B0B Auxiliary Transmission Fluid Pump Motor Supply Voltage Circuit High P0B0C Auxiliary Transmission Fluid Pump Hydraulic Leakage P0B0D Auxiliary Transmission Fluid Pump Motor Control Module P0B0E Hybrid Battery Pack Current Sensor "B" Circuit P0B0F Hybrid Battery Pack Current Sensor "B" Circuit Range/Performance P0B10 Hybrid Battery Pack Current Sensor "B" Circuit Low P0B11 Hybrid Battery Pack Current Sensor "B" Circuit High P0B12 Hybrid Battery Pack Current Sensor "B" Circuit Intermittent/Erratic P0B13 Hybrid Battery Pack Current Sensor "A"/"B" Correlation P0B14 Hybrid Battery Pack Voltage Sense "B" Circuit P0B15 Hybrid Battery Pack Voltage Sense "B" Circuit Range/Performance P0B16 Hybrid Battery Pack Voltage Sense "B" Circuit Low P0B17 Hybrid Battery Pack Voltage Sense "B" Circuit High P0B18 Hybrid Battery Pack Voltage Sense "B" Circuit Intermittent/Erratic P0B19 Hybrid Battery Pack Voltage Sense "B" Circuit Range/Performance P0B1A Hybrid Battery Pack Voltage Sense "C" Circuit Range/Performance P0B1B Hybrid Battery Pack Voltage Sense "C" Circuit Range/Performance P0B1B Hybrid Battery Pack Voltage Sense "C" Circuit Range/Performance P0B1B Hybrid Battery Pack Voltage Sense "C" Circuit Low P0B1C Hybrid Battery Pack Voltage Sense "C" Circuit High	P0B07	Auxiliary Transmission Fluid Pump Motor Phase W Current Low
POBOA Auxiliary Transmission Fluid Pump Motor Supply Voltage Circuit Low POBOB Auxiliary Transmission Fluid Pump Motor Supply Voltage Circuit High POBOC Auxiliary Transmission Fluid Pump Hydraulic Leakage POBOD Auxiliary Transmission Fluid Pump Motor Control Module POBOE Hybrid Battery Pack Current Sensor "B" Circuit POBOF Hybrid Battery Pack Current Sensor "B" Circuit Range/Performance POB10 Hybrid Battery Pack Current Sensor "B" Circuit Low POB11 Hybrid Battery Pack Current Sensor "B" Circuit High POB12 Hybrid Battery Pack Current Sensor "B" Circuit Intermittent/Erratic POB13 Hybrid Battery Pack Current Sensor "A"/"B" Correlation POB14 Hybrid Battery Pack Voltage Sense "B" Circuit POB15 Hybrid Battery Pack Voltage Sense "B" Circuit Range/Performance POB16 Hybrid Battery Pack Voltage Sense "B" Circuit Low POB17 Hybrid Battery Pack Voltage Sense "B" Circuit High POB18 Hybrid Battery Pack Voltage Sense "B" Circuit Intermittent/Erratic POB19 Hybrid Battery Pack Voltage Sense "C" Circuit Range/Performance POB1A Hybrid Battery Pack Voltage Sense "C" Circuit Range/Performance POB1B Hybrid Battery Pack Voltage Sense "C" Circuit Range/Performance POB1B Hybrid Battery Pack Voltage Sense "C" Circuit Range/Performance POB1B Hybrid Battery Pack Voltage Sense "C" Circuit Range/Performance POB1B Hybrid Battery Pack Voltage Sense "C" Circuit Low POB1C Hybrid Battery Pack Voltage Sense "C" Circuit High	P0B08	Auxiliary Transmission Fluid Pump Motor Phase W Current High
P0B0B Auxiliary Transmission Fluid Pump Motor Supply Voltage Circuit High P0B0C Auxiliary Transmission Fluid Pump Hydraulic Leakage P0B0D Auxiliary Transmission Fluid Pump Motor Control Module P0B0E Hybrid Battery Pack Current Sensor "B" Circuit P0B0F Hybrid Battery Pack Current Sensor "B" Circuit Range/Performance P0B10 Hybrid Battery Pack Current Sensor "B" Circuit Low P0B11 Hybrid Battery Pack Current Sensor "B" Circuit High P0B12 Hybrid Battery Pack Current Sensor "B" Circuit Intermittent/Erratic P0B13 Hybrid Battery Pack Current Sensor "A"/"B" Correlation P0B14 Hybrid Battery Pack Voltage Sense "B" Circuit P0B15 Hybrid Battery Pack Voltage Sense "B" Circuit Range/Performance P0B16 Hybrid Battery Pack Voltage Sense "B" Circuit Low P0B17 Hybrid Battery Pack Voltage Sense "B" Circuit High P0B18 Hybrid Battery Pack Voltage Sense "B" Circuit Intermittent/Erratic P0B19 Hybrid Battery Pack Voltage Sense "C" Circuit Range/Performance P0B1B Hybrid Battery Pack Voltage Sense "C" Circuit Range/Performance P0B1B Hybrid Battery Pack Voltage Sense "C" Circuit Range/Performance P0B1B Hybrid Battery Pack Voltage Sense "C" Circuit Range/Performance P0B1B Hybrid Battery Pack Voltage Sense "C" Circuit Low P0B1C Hybrid Battery Pack Voltage Sense "C" Circuit High	P0B09	Auxiliary Transmission Fluid Pump Motor Supply Voltage Circuit/Open
P0B0C Auxiliary Transmission Fluid Pump Hydraulic Leakage P0B0D Auxiliary Transmission Fluid Pump Motor Control Module P0B0E Hybrid Battery Pack Current Sensor "B" Circuit Range/Performance P0B10 Hybrid Battery Pack Current Sensor "B" Circuit Low P0B11 Hybrid Battery Pack Current Sensor "B" Circuit High P0B12 Hybrid Battery Pack Current Sensor "B" Circuit Intermittent/Erratic P0B13 Hybrid Battery Pack Current Sensor "A"/"B" Correlation P0B14 Hybrid Battery Pack Voltage Sense "B" Circuit Range/Performance P0B15 Hybrid Battery Pack Voltage Sense "B" Circuit Range/Performance P0B16 Hybrid Battery Pack Voltage Sense "B" Circuit Low P0B17 Hybrid Battery Pack Voltage Sense "B" Circuit High P0B18 Hybrid Battery Pack Voltage Sense "B" Circuit Intermittent/Erratic P0B19 Hybrid Battery Pack Voltage Sense "C" Circuit Range/Performance P0B1B Hybrid Battery Pack Voltage Sense "C" Circuit Range/Performance P0B1B Hybrid Battery Pack Voltage Sense "C" Circuit Range/Performance	P0B0A	Auxiliary Transmission Fluid Pump Motor Supply Voltage Circuit Low
P0B0D Auxiliary Transmission Fluid Pump Motor Control Module  P0B0E Hybrid Battery Pack Current Sensor "B" Circuit  P0B0F Hybrid Battery Pack Current Sensor "B" Circuit Range/Performance  P0B10 Hybrid Battery Pack Current Sensor "B" Circuit Low  P0B11 Hybrid Battery Pack Current Sensor "B" Circuit High  P0B12 Hybrid Battery Pack Current Sensor "B" Circuit Intermittent/Erratic  P0B13 Hybrid Battery Pack Current Sensor "A"/"B" Correlation  P0B14 Hybrid Battery Pack Voltage Sense "B" Circuit Range/Performance  P0B15 Hybrid Battery Pack Voltage Sense "B" Circuit Low  P0B16 Hybrid Battery Pack Voltage Sense "B" Circuit High  P0B17 Hybrid Battery Pack Voltage Sense "B" Circuit Intermittent/Erratic  P0B18 Hybrid Battery Pack Voltage Sense "B" Circuit Intermittent/Erratic  P0B19 Hybrid Battery Pack Voltage Sense "C" Circuit Range/Performance  P0B1B Hybrid Battery Pack Voltage Sense "C" Circuit Range/Performance  P0B1B Hybrid Battery Pack Voltage Sense "C" Circuit Range/Performance  P0B1B Hybrid Battery Pack Voltage Sense "C" Circuit Low  P0B1C Hybrid Battery Pack Voltage Sense "C" Circuit High	P0B0B	Auxiliary Transmission Fluid Pump Motor Supply Voltage Circuit High
P0B0E Hybrid Battery Pack Current Sensor "B" Circuit P0B0F Hybrid Battery Pack Current Sensor "B" Circuit Range/Performance P0B10 Hybrid Battery Pack Current Sensor "B" Circuit Low P0B11 Hybrid Battery Pack Current Sensor "B" Circuit High P0B12 Hybrid Battery Pack Current Sensor "B" Circuit Intermittent/Erratic P0B13 Hybrid Battery Pack Current Sensor "A"/"B" Correlation P0B14 Hybrid Battery Pack Voltage Sense "B" Circuit P0B15 Hybrid Battery Pack Voltage Sense "B" Circuit Range/Performance P0B16 Hybrid Battery Pack Voltage Sense "B" Circuit Low P0B17 Hybrid Battery Pack Voltage Sense "B" Circuit High P0B18 Hybrid Battery Pack Voltage Sense "B" Circuit Intermittent/Erratic P0B19 Hybrid Battery Pack Voltage Sense "C" Circuit Range/Performance P0B1B Hybrid Battery Pack Voltage Sense "C" Circuit Range/Performance P0B1B Hybrid Battery Pack Voltage Sense "C" Circuit Range/Performance P0B1B Hybrid Battery Pack Voltage Sense "C" Circuit Low P0B1C Hybrid Battery Pack Voltage Sense "C" Circuit High	P0B0C	Auxiliary Transmission Fluid Pump Hydraulic Leakage
P0B0F Hybrid Battery Pack Current Sensor "B" Circuit Range/Performance P0B10 Hybrid Battery Pack Current Sensor "B" Circuit Low P0B11 Hybrid Battery Pack Current Sensor "B" Circuit High P0B12 Hybrid Battery Pack Current Sensor "B" Circuit Intermittent/Erratic P0B13 Hybrid Battery Pack Current Sensor "A"/"B" Correlation P0B14 Hybrid Battery Pack Voltage Sense "B" Circuit P0B15 Hybrid Battery Pack Voltage Sense "B" Circuit Range/Performance P0B16 Hybrid Battery Pack Voltage Sense "B" Circuit Low P0B17 Hybrid Battery Pack Voltage Sense "B" Circuit High P0B18 Hybrid Battery Pack Voltage Sense "B" Circuit Intermittent/Erratic P0B19 Hybrid Battery Pack Voltage Sense "C" Circuit Range/Performance P0B1A Hybrid Battery Pack Voltage Sense "C" Circuit Range/Performance P0B1B Hybrid Battery Pack Voltage Sense "C" Circuit Low P0B1C Hybrid Battery Pack Voltage Sense "C" Circuit High	P0B0D	Auxiliary Transmission Fluid Pump Motor Control Module
P0B10 Hybrid Battery Pack Current Sensor "B" Circuit Low P0B11 Hybrid Battery Pack Current Sensor "B" Circuit High P0B12 Hybrid Battery Pack Current Sensor "B" Circuit Intermittent/Erratic P0B13 Hybrid Battery Pack Current Sensor "A"/"B" Correlation P0B14 Hybrid Battery Pack Voltage Sense "B" Circuit P0B15 Hybrid Battery Pack Voltage Sense "B" Circuit Range/Performance P0B16 Hybrid Battery Pack Voltage Sense "B" Circuit Low P0B17 Hybrid Battery Pack Voltage Sense "B" Circuit High P0B18 Hybrid Battery Pack Voltage Sense "B" Circuit Intermittent/Erratic P0B19 Hybrid Battery Pack Voltage Sense "C" Circuit P0B1A Hybrid Battery Pack Voltage Sense "C" Circuit Range/Performance P0B1B Hybrid Battery Pack Voltage Sense "C" Circuit Low P0B1C Hybrid Battery Pack Voltage Sense "C" Circuit High	P0B0E	Hybrid Battery Pack Current Sensor "B" Circuit
P0B11 Hybrid Battery Pack Current Sensor "B" Circuit High P0B12 Hybrid Battery Pack Current Sensor "B" Circuit Intermittent/Erratic P0B13 Hybrid Battery Pack Current Sensor "A"/"B" Correlation P0B14 Hybrid Battery Pack Voltage Sense "B" Circuit P0B15 Hybrid Battery Pack Voltage Sense "B" Circuit Range/Performance P0B16 Hybrid Battery Pack Voltage Sense "B" Circuit Low P0B17 Hybrid Battery Pack Voltage Sense "B" Circuit High P0B18 Hybrid Battery Pack Voltage Sense "B" Circuit Intermittent/Erratic P0B19 Hybrid Battery Pack Voltage Sense "C" Circuit P0B1A Hybrid Battery Pack Voltage Sense "C" Circuit Range/Performance P0B1B Hybrid Battery Pack Voltage Sense "C" Circuit Low P0B1C Hybrid Battery Pack Voltage Sense "C" Circuit High	P0B0F	Hybrid Battery Pack Current Sensor "B" Circuit Range/Performance
P0B12 Hybrid Battery Pack Current Sensor "B" Circuit Intermittent/Erratic P0B13 Hybrid Battery Pack Current Sensor "A"/"B" Correlation P0B14 Hybrid Battery Pack Voltage Sense "B" Circuit P0B15 Hybrid Battery Pack Voltage Sense "B" Circuit Range/Performance P0B16 Hybrid Battery Pack Voltage Sense "B" Circuit Low P0B17 Hybrid Battery Pack Voltage Sense "B" Circuit High P0B18 Hybrid Battery Pack Voltage Sense "B" Circuit Intermittent/Erratic P0B19 Hybrid Battery Pack Voltage Sense "C" Circuit P0B1A Hybrid Battery Pack Voltage Sense "C" Circuit Range/Performance P0B1B Hybrid Battery Pack Voltage Sense "C" Circuit Low P0B1C Hybrid Battery Pack Voltage Sense "C" Circuit High	P0B10	Hybrid Battery Pack Current Sensor "B" Circuit Low
P0B13 Hybrid Battery Pack Current Sensor "A"/"B" Correlation  P0B14 Hybrid Battery Pack Voltage Sense "B" Circuit  P0B15 Hybrid Battery Pack Voltage Sense "B" Circuit Range/Performance  P0B16 Hybrid Battery Pack Voltage Sense "B" Circuit Low  P0B17 Hybrid Battery Pack Voltage Sense "B" Circuit High  P0B18 Hybrid Battery Pack Voltage Sense "B" Circuit Intermittent/Erratic  P0B19 Hybrid Battery Pack Voltage Sense "C" Circuit  P0B1A Hybrid Battery Pack Voltage Sense "C" Circuit Range/Performance  P0B1B Hybrid Battery Pack Voltage Sense "C" Circuit Low  P0B1C Hybrid Battery Pack Voltage Sense "C" Circuit High	P0B11	Hybrid Battery Pack Current Sensor "B" Circuit High
P0B14 Hybrid Battery Pack Voltage Sense "B" Circuit P0B15 Hybrid Battery Pack Voltage Sense "B" Circuit Range/Performance P0B16 Hybrid Battery Pack Voltage Sense "B" Circuit Low P0B17 Hybrid Battery Pack Voltage Sense "B" Circuit High P0B18 Hybrid Battery Pack Voltage Sense "B" Circuit Intermittent/Erratic P0B19 Hybrid Battery Pack Voltage Sense "C" Circuit P0B1A Hybrid Battery Pack Voltage Sense "C" Circuit Range/Performance P0B1B Hybrid Battery Pack Voltage Sense "C" Circuit Low P0B1C Hybrid Battery Pack Voltage Sense "C" Circuit High	P0B12	Hybrid Battery Pack Current Sensor "B" Circuit Intermittent/Erratic
P0B15 Hybrid Battery Pack Voltage Sense "B" Circuit Range/Performance P0B16 Hybrid Battery Pack Voltage Sense "B" Circuit Low P0B17 Hybrid Battery Pack Voltage Sense "B" Circuit High P0B18 Hybrid Battery Pack Voltage Sense "B" Circuit Intermittent/Erratic P0B19 Hybrid Battery Pack Voltage Sense "C" Circuit P0B1A Hybrid Battery Pack Voltage Sense "C" Circuit Range/Performance P0B1B Hybrid Battery Pack Voltage Sense "C" Circuit Low P0B1C Hybrid Battery Pack Voltage Sense "C" Circuit High	P0B13	Hybrid Battery Pack Current Sensor "A"/"B" Correlation
P0B16 Hybrid Battery Pack Voltage Sense "B" Circuit Low P0B17 Hybrid Battery Pack Voltage Sense "B" Circuit High P0B18 Hybrid Battery Pack Voltage Sense "B" Circuit Intermittent/Erratic P0B19 Hybrid Battery Pack Voltage Sense "C" Circuit P0B1A Hybrid Battery Pack Voltage Sense "C" Circuit Range/Performance P0B1B Hybrid Battery Pack Voltage Sense "C" Circuit Low P0B1C Hybrid Battery Pack Voltage Sense "C" Circuit High	P0B14	Hybrid Battery Pack Voltage Sense "B" Circuit
P0B17 Hybrid Battery Pack Voltage Sense "B" Circuit High P0B18 Hybrid Battery Pack Voltage Sense "B" Circuit Intermittent/Erratic P0B19 Hybrid Battery Pack Voltage Sense "C" Circuit P0B1A Hybrid Battery Pack Voltage Sense "C" Circuit Range/Performance P0B1B Hybrid Battery Pack Voltage Sense "C" Circuit Low P0B1C Hybrid Battery Pack Voltage Sense "C" Circuit High	P0B15	Hybrid Battery Pack Voltage Sense "B" Circuit Range/Performance
P0B18 Hybrid Battery Pack Voltage Sense "B" Circuit Intermittent/Erratic  P0B19 Hybrid Battery Pack Voltage Sense "C" Circuit  P0B1A Hybrid Battery Pack Voltage Sense "C" Circuit Range/Performance  P0B1B Hybrid Battery Pack Voltage Sense "C" Circuit Low  P0B1C Hybrid Battery Pack Voltage Sense "C" Circuit High	P0B16	Hybrid Battery Pack Voltage Sense "B" Circuit Low
P0B19 Hybrid Battery Pack Voltage Sense "C" Circuit  P0B1A Hybrid Battery Pack Voltage Sense "C" Circuit Range/Performance  P0B1B Hybrid Battery Pack Voltage Sense "C" Circuit Low  P0B1C Hybrid Battery Pack Voltage Sense "C" Circuit High	P0B17	Hybrid Battery Pack Voltage Sense "B" Circuit High
P0B1A Hybrid Battery Pack Voltage Sense "C" Circuit Range/Performance P0B1B Hybrid Battery Pack Voltage Sense "C" Circuit Low P0B1C Hybrid Battery Pack Voltage Sense "C" Circuit High	P0B18	Hybrid Battery Pack Voltage Sense "B" Circuit Intermittent/Erratic
P0B1B Hybrid Battery Pack Voltage Sense "C" Circuit Low P0B1C Hybrid Battery Pack Voltage Sense "C" Circuit High	P0B19	Hybrid Battery Pack Voltage Sense "C" Circuit
P0B1C Hybrid Battery Pack Voltage Sense "C" Circuit High	P0B1A	Hybrid Battery Pack Voltage Sense "C" Circuit Range/Performance
	P0B1B	Hybrid Battery Pack Voltage Sense "C" Circuit Low
P0B1D Hybrid Battery Pack Voltage Sense "C" Circuit Intermittent/Erratic	P0B1C	Hybrid Battery Pack Voltage Sense "C" Circuit High
	P0B1D	Hybrid Battery Pack Voltage Sense "C" Circuit Intermittent/Erratic

P0B1E Hybrid Battery Pack Voltage Sense "D" Circuit Range/Performance P0B20 Hybrid Battery Pack Voltage Sense "D" Circuit Range/Performance P0B20 Hybrid Battery Pack Voltage Sense "D" Circuit Low P0B21 Hybrid Battery Pack Voltage Sense "D" Circuit High P0B22 Hybrid Battery Pack Voltage Sense "D" Circuit Intermittent/Erratic P0B23 Hybrid Battery "A" Voltage Sense "D" Circuit Intermittent/Erratic P0B24 Hybrid Battery "A" Voltage Unstable P0B25 Hybrid Battery "A" Voltage Low P0B26 Hybrid Battery "B" Voltage High P0B27 Hybrid Battery "B" Voltage Unstable P0B28 Hybrid Battery "B" Voltage Low P0B28 Hybrid Battery "B" Voltage Low P0B29 Hybrid Battery "B" Voltage High P0B20 Hybrid Battery "C" Voltage High P0B21 Hybrid Battery "C" Voltage Unstable P0B22 Hybrid Battery "C" Voltage Unstable P0B22 Hybrid Battery "C" Voltage Low P0B22 Hybrid Battery "C" Voltage Low P0B25 Hybrid Battery "C" Voltage Low P0B26 Hybrid Battery "C" Voltage Low P0B27 Hybrid Battery "C" Voltage Low P0B28 Hybrid Battery "C" Voltage Low P0B29 Hybrid Battery "D" Voltage Low P0B30 Hybrid Battery "D" Voltage Unstable P0B31 Hybrid Battery "D" Voltage Low P0B32 Hybrid Battery "D" Voltage Low P0B33 High Voltage Service Disconnect Circuit P0B34 High Voltage Service Disconnect Circuit Low P0B35 High Voltage Service Disconnect Circuit High P0B36 High Voltage Service Disconnect Circuit Low P0B38 Motor Electronics Coolant Pump "B" Control Circuit Low P0B39 Motor Electronics Coolant Pump "B" Control Circuit High P0B30 Hybrid Battery Voltage Sense "A" Circuit Low P0B31 Hybrid Battery Voltage Sense "A" Circuit Hange/Performance P0B33 Hybrid Battery Voltage Sense "A" Circuit Hange/Performance P0B36 Hybrid Battery Voltage Sense "A" Circuit Hange/Performance P0B37 Hybrid Battery Voltage Sense "A" Circuit Hange/Performance P0B38 Hybrid Battery Voltage Sense "A" Circuit Low P0B36 Hybrid Battery Voltage Sense "A" Circuit Low P0B37 Hybrid Battery Voltage Sense "B" Circuit Low P0B38 Hybrid Battery Voltage Sense "B" Circuit Range/Performance P0B40 Hybrid Battery Voltage Se		
POB20 Hybrid Battery Pack Voltage Sense "D" Circuit Low POB21 Hybrid Battery Pack Voltage Sense "D" Circuit High POB22 Hybrid Battery Pack Voltage Sense "D" Circuit Intermittent/Erratic POB23 Hybrid Battery "A" Voltage POB24 Hybrid Battery "A" Voltage Unstable POB25 Hybrid Battery "A" Voltage Low POB26 Hybrid Battery "B" Voltage High POB27 Hybrid Battery "B" Voltage High POB29 Hybrid Battery "B" Voltage Low POB29 Hybrid Battery "B" Voltage Low POB29 Hybrid Battery "B" Voltage High POB29 Hybrid Battery "C" Voltage High POB20 Hybrid Battery "C" Voltage Unstable POB30 Hybrid Battery "C" Voltage High POB31 Hybrid Battery "D" Voltage High POB33 Hybrid Battery "D" Voltage Low POB33 Hybrid Battery "D" Voltage Low POB34 Hybrid Battery "D" Voltage Low POB35 High Voltage Service Disconnect Circuit POB34 High Voltage Service Disconnect Circuit Low POB35 High Voltage Service Disconnect Circuit Low POB36 High Voltage Service Disconnect Circuit High POB37 High Voltage Service Disconnect Open POB38 Motor Electronics Coolant Pump "B" Control Circuit High POB39 Motor Electronics Coolant Pump "B" Control Circuit High POB30 Hybrid Battery Voltage Sense "A" Circuit Range/Performance POB30 Hybrid Battery Voltage Sense "A" Circuit Range/Performance POB30 Hybrid Battery Voltage Sense "A" Circuit High POB31 Hybrid Battery Voltage Sense "A" Circuit High POB32 Hybrid Battery Voltage Sense "A" Circuit High POB33 Hybrid Battery Voltage Sense "A" Circuit High POB34 Hybrid Battery Voltage Sense "A" Circuit High POB35 Hybrid Battery Voltage Sense "A" Circuit High POB36 Hybrid Battery Voltage Sense "A" Circuit Intermittent/Erratic POB40 Hybrid Battery Voltage Sense "B" Circuit Range/Performance POB41 Hybrid Battery Voltage Sense "B" Circuit Low	P0B1E	Hybrid Battery Pack Voltage Sense "D" Circuit
P0B21 Hybrid Battery Pack Voltage Sense "D" Circuit High P0B22 Hybrid Battery Pack Voltage Sense "D" Circuit Intermittent/Erratic P0B23 Hybrid Battery "A" Voltage Unstable P0B24 Hybrid Battery "A" Voltage Unstable P0B25 Hybrid Battery "A" Voltage High P0B26 Hybrid Battery "B" Voltage High P0B27 Hybrid Battery "B" Voltage Unstable P0B28 Hybrid Battery "B" Voltage Unstable P0B29 Hybrid Battery "B" Voltage Low P0B20 Hybrid Battery "B" Voltage Low P0B21 Hybrid Battery "B" Voltage Low P0B22 Hybrid Battery "C" Voltage Unstable P0B29 Hybrid Battery "C" Voltage Unstable P0B20 Hybrid Battery "C" Voltage Unstable P0B21 Hybrid Battery "C" Voltage Unstable P0B22 Hybrid Battery "C" Voltage Low P0B25 Hybrid Battery "C" Voltage High P0B26 Hybrid Battery "D" Voltage Unstable P0B30 Hybrid Battery "D" Voltage Unstable P0B31 Hybrid Battery "D" Voltage Low P0B32 Hybrid Battery "D" Voltage Low P0B33 High Voltage Service Disconnect Circuit P0B34 High Voltage Service Disconnect Circuit Performance P0B35 High Voltage Service Disconnect Circuit Low P0B36 High Voltage Service Disconnect Circuit High P0B37 High Voltage Service Disconnect Circuit High P0B38 Motor Electronics Coolant Pump "B" Control Circuit Low P0B3A Motor Electronics Coolant Pump "B" Control Circuit High P0B3B Hybrid Battery Voltage Sense "A" Circuit High P0B3C Hybrid Battery Voltage Sense "A" Circuit High P0B3B Hybrid Battery Voltage Sense "A" Circuit High P0B3C Hybrid Battery Voltage Sense "A" Circuit High P0B3B Hybrid Battery Voltage Sense "A" Circuit High P0B3B Hybrid Battery Voltage Sense "A" Circuit High P0B3C Hybrid Battery Voltage Sense "A" Circuit High P0B3B Hybrid Battery Voltage Sense "A" Circuit High P0B3C Hybrid Battery Voltage Sense "A" Circuit High P0B3C Hybrid Battery Voltage Sense "A" Circuit High P0B3C Hybrid Battery Voltage Sense "A" Circuit Range/Performance P0B3D Hybrid Battery Voltage Sense "A" Circuit Range/Performance P0B3D Hybrid Battery Voltage Sense "B" Circuit Range/Performance P0B41 Hybrid Battery Voltage Sense "B" Circuit Range/Performance	P0B1F	Hybrid Battery Pack Voltage Sense "D" Circuit Range/Performance
P0B22 Hybrid Battery Pack Voltage Sense "D" Circuit Intermittent/Erratic P0B23 Hybrid Battery "A" Voltage P0B24 Hybrid Battery "A" Voltage Unstable P0B25 Hybrid Battery "A" Voltage Low P0B26 Hybrid Battery "B" Voltage High P0B27 Hybrid Battery "B" Voltage Unstable P0B29 Hybrid Battery "B" Voltage Unstable P0B29 Hybrid Battery "B" Voltage Low P0B20 Hybrid Battery "C" Voltage High P0B20 Hybrid Battery "C" Voltage High P0B21 Hybrid Battery "C" Voltage High P0B22 Hybrid Battery "C" Voltage Unstable P0B22 Hybrid Battery "C" Voltage Unstable P0B20 Hybrid Battery "C" Voltage Low P0B21 Hybrid Battery "C" Voltage Low P0B22 Hybrid Battery "C" Voltage Low P0B23 Hybrid Battery "D" Voltage Low P0B26 Hybrid Battery "D" Voltage Unstable P0B30 Hybrid Battery "D" Voltage Unstable P0B31 Hybrid Battery "D" Voltage Low P0B32 Hybrid Battery "D" Voltage High P0B33 High Voltage Service Disconnect Circuit P0B34 High Voltage Service Disconnect Circuit Performance P0B35 High Voltage Service Disconnect Circuit Performance P0B36 High Voltage Service Disconnect Circuit High P0B37 High Voltage Service Disconnect Circuit High P0B38 Motor Electronics Coolant Pump "B" Control Circuit Low P0B39 Motor Electronics Coolant Pump "B" Control Circuit Low P0B30 Hybrid Battery Voltage Sense "A" Circuit Range/Performance P0B30 Hybrid Battery Voltage Sense "A" Circuit Range/Performance P0B30 Hybrid Battery Voltage Sense "A" Circuit Range/Performance P0B30 Hybrid Battery Voltage Sense "A" Circuit Intermittent/Erratic P0B40 Hybrid Battery Voltage Sense "B" Circuit Range/Performance P0B40 Hybrid Battery Voltage Sense "B" Circuit Range/Performance	P0B20	Hybrid Battery Pack Voltage Sense "D" Circuit Low
P0B23 Hybrid Battery "A" Voltage P0B24 Hybrid Battery "A" Voltage Low P0B25 Hybrid Battery "A" Voltage Low P0B26 Hybrid Battery "B" Voltage High P0B27 Hybrid Battery "B" Voltage Unstable P0B28 Hybrid Battery "B" Voltage Unstable P0B29 Hybrid Battery "B" Voltage Low P0B29 Hybrid Battery "B" Voltage High P0B29 Hybrid Battery "B" Voltage High P0B20 Hybrid Battery "C" Voltage High P0B20 Hybrid Battery "C" Voltage Unstable P0B20 Hybrid Battery "C" Voltage Low P0B21 Hybrid Battery "C" Voltage Low P0B22 Hybrid Battery "C" Voltage High P0B25 Hybrid Battery "C" Voltage High P0B26 Hybrid Battery "D" Voltage Unstable P0B30 Hybrid Battery "D" Voltage Unstable P0B31 Hybrid Battery "D" Voltage Low P0B32 Hybrid Battery "D" Voltage Low P0B33 High Voltage Service Disconnect Circuit P0B34 High Voltage Service Disconnect Circuit Performance P0B35 High Voltage Service Disconnect Circuit Low P0B36 High Voltage Service Disconnect Circuit High P0B37 High Voltage Service Disconnect Circuit High P0B38 Motor Electronics Coolant Pump "B" Control Circuit Low P0B39 Motor Electronics Coolant Pump "B" Control Circuit High P0B30 Hybrid Battery Voltage Sense "A" Circuit P0B30 Hybrid Battery Voltage Sense "A" Circuit Ligh P0B31 Hybrid Battery Voltage Sense "A" Circuit Ligh P0B32 Hybrid Battery Voltage Sense "A" Circuit Ligh P0B33 Hybrid Battery Voltage Sense "A" Circuit Ligh P0B36 Hybrid Battery Voltage Sense "A" Circuit Ligh P0B37 Hybrid Battery Voltage Sense "A" Circuit Ligh P0B38 Hybrid Battery Voltage Sense "A" Circuit Ligh P0B36 Hybrid Battery Voltage Sense "A" Circuit Ligh P0B37 Hybrid Battery Voltage Sense "A" Circuit Ligh P0B38 Hybrid Battery Voltage Sense "A" Circuit Ligh P0B36 Hybrid Battery Voltage Sense "A" Circuit Range/Performance P0B39 Hybrid Battery Voltage Sense "A" Circuit Range/Performance P0B30 Hybrid Battery Voltage Sense "B" Circuit Range/Performance P0B31 Hybrid Battery Voltage Sense "B" Circuit Range/Performance	P0B21	Hybrid Battery Pack Voltage Sense "D" Circuit High
P0B24 Hybrid Battery "A" Voltage Unstable P0B25 Hybrid Battery "A" Voltage Low P0B26 Hybrid Battery "B" Voltage High P0B27 Hybrid Battery "B" Voltage Unstable P0B28 Hybrid Battery "B" Voltage Unstable P0B29 Hybrid Battery "B" Voltage Unstable P0B29 Hybrid Battery "B" Voltage Low P0B2A Hybrid Battery "C" Voltage High P0B2B Hybrid Battery "C" Voltage Unstable P0B2C Hybrid Battery "C" Voltage Unstable P0B2D Hybrid Battery "C" Voltage Unstable P0B2D Hybrid Battery "C" Voltage Low P0B2E Hybrid Battery "C" Voltage Low P0B2E Hybrid Battery "D" Voltage Low P0B3E Hybrid Battery "D" Voltage Unstable P0B30 Hybrid Battery "D" Voltage Low P0B31 Hybrid Battery "D" Voltage Low P0B32 Hybrid Battery "D" Voltage High P0B33 High Voltage Service Disconnect Circuit P0B34 High Voltage Service Disconnect Circuit Low P0B36 High Voltage Service Disconnect Circuit High P0B37 High Voltage Service Disconnect Open P0B38 Motor Electronics Coolant Pump "B" Control Circuit Low P0B3A Motor Electronics Coolant Pump "B" Control Circuit High P0B3A Hybrid Battery Voltage Sense "A" Circuit P0B3B Hybrid Battery Voltage Sense "A" Circuit Range/Performance P0B3B Hybrid Battery Voltage Sense "A" Circuit Low P0B3C Hybrid Battery Voltage Sense "A" Circuit Low P0B3C Hybrid Battery Voltage Sense "A" Circuit Low P0B3F Hybrid Battery Voltage Sense "A" Circuit Intermittent/Erratic P0B40 Hybrid Battery Voltage Sense "B" Circuit Intermittent/Erratic P0B41 Hybrid Battery Voltage Sense "B" Circuit Intermittent/Erratic P0B42 Hybrid Battery Voltage Sense "B" Circuit Low	P0B22	Hybrid Battery Pack Voltage Sense "D" Circuit Intermittent/Erratic
P0B25 Hybrid Battery "A" Voltage Low P0B26 Hybrid Battery "A" Voltage High P0B27 Hybrid Battery "B" Voltage P0B28 Hybrid Battery "B" Voltage Unstable P0B29 Hybrid Battery "B" Voltage Low P0B2A Hybrid Battery "B" Voltage High P0B2B Hybrid Battery "C" Voltage High P0B2B Hybrid Battery "C" Voltage Unstable P0B2C Hybrid Battery "C" Voltage Unstable P0B2D Hybrid Battery "C" Voltage Low P0B2E Hybrid Battery "C" Voltage Low P0B2B Hybrid Battery "C" Voltage Low P0B2B Hybrid Battery "D" Voltage Unstable P0B31 Hybrid Battery "D" Voltage Unstable P0B31 Hybrid Battery "D" Voltage Low P0B32 Hybrid Battery "D" Voltage Low P0B33 High Voltage Service Disconnect Circuit P0B34 High Voltage Service Disconnect Circuit Performance P0B35 High Voltage Service Disconnect Circuit Low P0B36 High Voltage Service Disconnect Open P0B37 High Voltage Service Disconnect Open P0B38 Motor Electronics Coolant Pump "B" Control Circuit Low P0B39 Motor Electronics Coolant Pump "B" Control Circuit High P0B39 Motor Electronics Coolant Pump "B" Control Circuit High P0B30 Hybrid Battery Voltage Sense "A" Circuit P0B30 Hybrid Battery Voltage Sense "A" Circuit Low P0B31 Hybrid Battery Voltage Sense "A" Circuit Low P0B32 Hybrid Battery Voltage Sense "A" Circuit Intermittent/Erratic P0B35 Hybrid Battery Voltage Sense "A" Circuit Intermittent/Erratic P0B36 Hybrid Battery Voltage Sense "A" Circuit Intermittent/Erratic P0B37 Hybrid Battery Voltage Sense "B" Circuit Intermittent/Erratic P0B36 Hybrid Battery Voltage Sense "B" Circuit Intermittent/Erratic P0B37 Hybrid Battery Voltage Sense "B" Circuit Intermittent/Erratic P0B40 Hybrid Battery Voltage Sense "B" Circuit Low	P0B23	Hybrid Battery "A" Voltage
POB26 Hybrid Battery "A" Voltage High POB27 Hybrid Battery "B" Voltage POB28 Hybrid Battery "B" Voltage Low POB29 Hybrid Battery "B" Voltage Low POB2A Hybrid Battery "C" Voltage High POB2B Hybrid Battery "C" Voltage POB2C Hybrid Battery "C" Voltage Unstable POB2D Hybrid Battery "C" Voltage Unstable POB2D Hybrid Battery "C" Voltage Low POB2E Hybrid Battery "C" Voltage High POB2F Hybrid Battery "D" Voltage High POB31 Hybrid Battery "D" Voltage Unstable POB31 Hybrid Battery "D" Voltage Unstable POB32 Hybrid Battery "D" Voltage Unstable POB33 High Voltage Service Disconnect Circuit POB34 High Voltage Service Disconnect Circuit Performance POB35 High Voltage Service Disconnect Circuit Low POB36 High Voltage Service Disconnect Circuit High POB37 High Voltage Service Disconnect Open POB38 Motor Electronics Coolant Pump "B" Control Circuit Low POB39 Motor Electronics Coolant Pump "B" Control Circuit High POB39 Motor Electronics Coolant Pump "B" Control Circuit High POB30 Hybrid Battery Voltage Sense "A" Circuit Range/Performance POB30 Hybrid Battery Voltage Sense "A" Circuit Low POB31 Hybrid Battery Voltage Sense "A" Circuit Low POB32 Hybrid Battery Voltage Sense "A" Circuit Intermittent/Erratic POB34 Hybrid Battery Voltage Sense "A" Circuit Intermittent/Erratic POB34 Hybrid Battery Voltage Sense "B" Circuit Intermittent/Erratic POB40 Hybrid Battery Voltage Sense "B" Circuit Intermittent/Erratic POB41 Hybrid Battery Voltage Sense "B" Circuit Range/Performance	P0B24	Hybrid Battery "A" Voltage Unstable
P0B27 Hybrid Battery "B" Voltage P0B28 Hybrid Battery "B" Voltage Unstable P0B29 Hybrid Battery "B" Voltage Low P0B2A Hybrid Battery "C" Voltage High P0B2B Hybrid Battery "C" Voltage P0B2C Hybrid Battery "C" Voltage P0B2C Hybrid Battery "C" Voltage Unstable P0B2D Hybrid Battery "C" Voltage Low P0B2E Hybrid Battery "C" Voltage High P0B2F Hybrid Battery "D" Voltage High P0B2F Hybrid Battery "D" Voltage Unstable P0B30 Hybrid Battery "D" Voltage Unstable P0B31 Hybrid Battery "D" Voltage Low P0B32 Hybrid Battery "D" Voltage High P0B33 High Voltage Service Disconnect Circuit P0B34 High Voltage Service Disconnect Circuit Performance P0B35 High Voltage Service Disconnect Circuit Low P0B36 High Voltage Service Disconnect Circuit High P0B37 High Voltage Service Disconnect Open P0B38 Motor Electronics Coolant Pump "B" Control Circuit Low P0B39 Motor Electronics Coolant Pump "B" Control Circuit High P0B30 Hybrid Battery Voltage Sense "A" Circuit P0B30 Hybrid Battery Voltage Sense "A" Circuit Range/Performance P0B31 Hybrid Battery Voltage Sense "A" Circuit Low P0B32 Hybrid Battery Voltage Sense "A" Circuit Intermittent/Erratic P0B34 Hybrid Battery Voltage Sense "B" Circuit Range/Performance P0B35 Hybrid Battery Voltage Sense "B" Circuit Range/Performance P0B36 Hybrid Battery Voltage Sense "B" Circuit Range/Performance P0B37 Hybrid Battery Voltage Sense "B" Circuit Range/Performance	P0B25	Hybrid Battery "A" Voltage Low
POB28 Hybrid Battery "B" Voltage Low POB29 Hybrid Battery "B" Voltage Low POB2A Hybrid Battery "C" Voltage High POB2B Hybrid Battery "C" Voltage POB2C Hybrid Battery "C" Voltage Unstable POB2D Hybrid Battery "C" Voltage Low POB2D Hybrid Battery "C" Voltage High POB2E Hybrid Battery "C" Voltage High POB2F Hybrid Battery "D" Voltage High POB2F Hybrid Battery "D" Voltage Unstable POB30 Hybrid Battery "D" Voltage Unstable POB31 Hybrid Battery "D" Voltage Low POB32 Hybrid Battery "D" Voltage Low POB33 High Voltage Service Disconnect Circuit POB34 High Voltage Service Disconnect Circuit Performance POB35 High Voltage Service Disconnect Circuit Low POB36 High Voltage Service Disconnect Circuit High POB37 High Voltage Service Disconnect Open POB38 Motor Electronics Coolant Pump "B" Control Circuit Low POB3A Motor Electronics Coolant Pump "B" Control Circuit High POB3B Hybrid Battery Voltage Sense "A" Circuit POB3C Hybrid Battery Voltage Sense "A" Circuit Range/Performance POB3B Hybrid Battery Voltage Sense "A" Circuit Low POB3B Hybrid Battery Voltage Sense "A" Circuit Intermittent/Erratic POB40 Hybrid Battery Voltage Sense "B" Circuit Range/Performance POB41 Hybrid Battery Voltage Sense "B" Circuit Range/Performance	P0B26	Hybrid Battery "A" Voltage High
POB29 Hybrid Battery "B" Voltage Low POB2A Hybrid Battery "B" Voltage High POB2B Hybrid Battery "C" Voltage POB2C Hybrid Battery "C" Voltage Unstable POB2D Hybrid Battery "C" Voltage Low POB2E Hybrid Battery "C" Voltage High POB2F Hybrid Battery "D" Voltage High POB2F Hybrid Battery "D" Voltage Unstable POB30 Hybrid Battery "D" Voltage Unstable POB31 Hybrid Battery "D" Voltage Low POB32 Hybrid Battery "D" Voltage Low POB33 High Voltage Service Disconnect Circuit POB34 High Voltage Service Disconnect Circuit Performance POB35 High Voltage Service Disconnect Circuit Low POB36 High Voltage Service Disconnect Circuit High POB37 High Voltage Service Disconnect Open POB38 Motor Electronics Coolant Pump "B" Control Circuit Low POB39 Motor Electronics Coolant Pump "B" Control Circuit Low POB30 Hybrid Battery Voltage Sense "A" Circuit POB30 Hybrid Battery Voltage Sense "A" Circuit Range/Performance POB31 Hybrid Battery Voltage Sense "A" Circuit Low POB32 Hybrid Battery Voltage Sense "A" Circuit High POB35 Hybrid Battery Voltage Sense "A" Circuit Low POB36 Hybrid Battery Voltage Sense "A" Circuit Low POB37 Hybrid Battery Voltage Sense "A" Circuit Low POB38 Hybrid Battery Voltage Sense "A" Circuit Intermittent/Erratic POB40 Hybrid Battery Voltage Sense "B" Circuit Intermittent/Erratic POB41 Hybrid Battery Voltage Sense "B" Circuit Range/Performance POB42 Hybrid Battery Voltage Sense "B" Circuit Low	P0B27	Hybrid Battery "B" Voltage
POB2A Hybrid Battery "B" Voltage High POB2B Hybrid Battery "C" Voltage POB2C Hybrid Battery "C" Voltage Unstable POB2D Hybrid Battery "C" Voltage Low POB2E Hybrid Battery "C" Voltage High POB2F Hybrid Battery "D" Voltage High POB2F Hybrid Battery "D" Voltage POB30 Hybrid Battery "D" Voltage Unstable POB31 Hybrid Battery "D" Voltage Low POB32 Hybrid Battery "D" Voltage Low POB33 High Voltage Service Disconnect Circuit POB34 High Voltage Service Disconnect Circuit Performance POB35 High Voltage Service Disconnect Circuit Low POB36 High Voltage Service Disconnect Circuit High POB37 High Voltage Service Disconnect Open POB38 Motor Electronics Coolant Pump "B" Control Circuit Low POB39 Motor Electronics Coolant Pump "B" Control Circuit Low POB30 Hybrid Battery Voltage Sense "A" Circuit POB30 Hybrid Battery Voltage Sense "A" Circuit Range/Performance POB31 Hybrid Battery Voltage Sense "A" Circuit High POB32 Hybrid Battery Voltage Sense "A" Circuit High POB33 Hybrid Battery Voltage Sense "A" Circuit Low POB34 Hybrid Battery Voltage Sense "A" Circuit High POB35 Hybrid Battery Voltage Sense "A" Circuit High POB36 Hybrid Battery Voltage Sense "A" Circuit Intermittent/Erratic POB40 Hybrid Battery Voltage Sense "B" Circuit Range/Performance POB41 Hybrid Battery Voltage Sense "B" Circuit Range/Performance POB42 Hybrid Battery Voltage Sense "B" Circuit Low	P0B28	Hybrid Battery "B" Voltage Unstable
POB2B Hybrid Battery "C" Voltage POB2C Hybrid Battery "C" Voltage Unstable POB2D Hybrid Battery "C" Voltage Low POB2E Hybrid Battery "C" Voltage High POB2F Hybrid Battery "D" Voltage POB30 Hybrid Battery "D" Voltage Unstable POB31 Hybrid Battery "D" Voltage Low POB32 Hybrid Battery "D" Voltage High POB33 High Voltage Service Disconnect Circuit POB34 High Voltage Service Disconnect Circuit Performance POB35 High Voltage Service Disconnect Circuit Low POB36 High Voltage Service Disconnect Circuit High POB37 High Voltage Service Disconnect Open POB38 Motor Electronics Coolant Pump "B" Control Circuit Low POB39 Motor Electronics Coolant Pump "B" Control Circuit High POB30 Hybrid Battery Voltage Sense "A" Circuit POB30 Hybrid Battery Voltage Sense "A" Circuit Range/Performance POB31 Hybrid Battery Voltage Sense "A" Circuit Low POB32 Hybrid Battery Voltage Sense "A" Circuit Low POB35 Hybrid Battery Voltage Sense "A" Circuit Low POB36 Hybrid Battery Voltage Sense "A" Circuit Range/Performance POB37 Hybrid Battery Voltage Sense "A" Circuit Low POB38 Hybrid Battery Voltage Sense "A" Circuit Range/Performance POB39 Hybrid Battery Voltage Sense "A" Circuit Range/Performance POB31 Hybrid Battery Voltage Sense "A" Circuit Range/Performance POB34 Hybrid Battery Voltage Sense "B" Circuit Range/Performance POB40 Hybrid Battery Voltage Sense "B" Circuit Range/Performance POB41 Hybrid Battery Voltage Sense "B" Circuit Range/Performance	P0B29	Hybrid Battery "B" Voltage Low
POB2C Hybrid Battery "C" Voltage Unstable POB2D Hybrid Battery "C" Voltage Low POB2E Hybrid Battery "C" Voltage High POB2F Hybrid Battery "D" Voltage POB30 Hybrid Battery "D" Voltage Unstable POB31 Hybrid Battery "D" Voltage Low POB32 Hybrid Battery "D" Voltage High POB33 High Voltage Service Disconnect Circuit POB34 High Voltage Service Disconnect Circuit Performance POB35 High Voltage Service Disconnect Circuit Low POB36 High Voltage Service Disconnect Circuit High POB37 High Voltage Service Disconnect Open POB38 Motor Electronics Coolant Pump "B" Control Circuit Low POB39 Motor Electronics Coolant Pump "B" Control Circuit Low POB30 Motor Electronics Coolant Pump "B" Control Circuit High POB31 Hybrid Battery Voltage Sense "A" Circuit POB32 Hybrid Battery Voltage Sense "A" Circuit Range/Performance POB33 Hybrid Battery Voltage Sense "A" Circuit Range/Performance POB35 Hybrid Battery Voltage Sense "A" Circuit Low POB36 Hybrid Battery Voltage Sense "A" Circuit Range/Performance POB37 Hybrid Battery Voltage Sense "A" Circuit High POB38 Hybrid Battery Voltage Sense "A" Circuit Range/Performance POB39 Hybrid Battery Voltage Sense "A" Circuit Range/Performance POB31 Hybrid Battery Voltage Sense "B" Circuit Range/Performance POB34 Hybrid Battery Voltage Sense "B" Circuit Range/Performance POB40 Hybrid Battery Voltage Sense "B" Circuit Range/Performance POB41 Hybrid Battery Voltage Sense "B" Circuit Range/Performance	P0B2A	Hybrid Battery "B" Voltage High
P0B2D Hybrid Battery "C" Voltage Low P0B2E Hybrid Battery "D" Voltage High P0B2F Hybrid Battery "D" Voltage P0B30 Hybrid Battery "D" Voltage Unstable P0B31 Hybrid Battery "D" Voltage Low P0B32 Hybrid Battery "D" Voltage High P0B33 High Voltage Service Disconnect Circuit P0B34 High Voltage Service Disconnect Circuit Performance P0B35 High Voltage Service Disconnect Circuit Low P0B36 High Voltage Service Disconnect Circuit High P0B37 High Voltage Service Disconnect Open P0B38 Motor Electronics Coolant Pump "B" Control Circuit/Open P0B39 Motor Electronics Coolant Pump "B" Control Circuit High P0B3A Motor Electronics Coolant Pump "B" Control Circuit High P0B3B Hybrid Battery Voltage Sense "A" Circuit P0B3C Hybrid Battery Voltage Sense "A" Circuit Range/Performance P0B3D Hybrid Battery Voltage Sense "A" Circuit Intermittent/Erratic P0B3F Hybrid Battery Voltage Sense "A" Circuit Intermittent/Erratic P0B40 Hybrid Battery Voltage Sense "B" Circuit Range/Performance P0B41 Hybrid Battery Voltage Sense "B" Circuit Range/Performance P0B42 Hybrid Battery Voltage Sense "B" Circuit Range/Performance	P0B2B	Hybrid Battery "C" Voltage
POB2E Hybrid Battery "C" Voltage High POB2F Hybrid Battery "D" Voltage POB30 Hybrid Battery "D" Voltage Unstable POB31 Hybrid Battery "D" Voltage Low POB32 Hybrid Battery "D" Voltage High POB33 High Voltage Service Disconnect Circuit POB34 High Voltage Service Disconnect Circuit Performance POB35 High Voltage Service Disconnect Circuit Low POB36 High Voltage Service Disconnect Circuit High POB37 High Voltage Service Disconnect Open POB38 Motor Electronics Coolant Pump "B" Control Circuit Low POB39 Motor Electronics Coolant Pump "B" Control Circuit High POB3A Motor Electronics Coolant Pump "B" Control Circuit High POB3B Hybrid Battery Voltage Sense "A" Circuit POB3C Hybrid Battery Voltage Sense "A" Circuit Range/Performance POB3D Hybrid Battery Voltage Sense "A" Circuit High POB3E Hybrid Battery Voltage Sense "A" Circuit High POB3F Hybrid Battery Voltage Sense "A" Circuit High POB3F Hybrid Battery Voltage Sense "A" Circuit High POB3F Hybrid Battery Voltage Sense "A" Circuit High POB40 Hybrid Battery Voltage Sense "B" Circuit Range/Performance POB41 Hybrid Battery Voltage Sense "B" Circuit Range/Performance POB42 Hybrid Battery Voltage Sense "B" Circuit Range/Performance	P0B2C	Hybrid Battery "C" Voltage Unstable
P0B2F Hybrid Battery "D" Voltage P0B30 Hybrid Battery "D" Voltage Unstable P0B31 Hybrid Battery "D" Voltage Low P0B32 Hybrid Battery "D" Voltage High P0B33 High Voltage Service Disconnect Circuit P0B34 High Voltage Service Disconnect Circuit Performance P0B35 High Voltage Service Disconnect Circuit Low P0B36 High Voltage Service Disconnect Circuit High P0B37 High Voltage Service Disconnect Open P0B38 Motor Electronics Coolant Pump "B" Control Circuit/Open P0B39 Motor Electronics Coolant Pump "B" Control Circuit High P0B3A Motor Electronics Coolant Pump "B" Control Circuit High P0B3B Hybrid Battery Voltage Sense "A" Circuit P0B3C Hybrid Battery Voltage Sense "A" Circuit Low P0B3D Hybrid Battery Voltage Sense "A" Circuit Low P0B3E Hybrid Battery Voltage Sense "A" Circuit High P0B3F Hybrid Battery Voltage Sense "A" Circuit Intermittent/Erratic P0B40 Hybrid Battery Voltage Sense "B" Circuit Range/Performance P0B41 Hybrid Battery Voltage Sense "B" Circuit Range/Performance P0B42 Hybrid Battery Voltage Sense "B" Circuit Range/Performance	P0B2D	Hybrid Battery "C" Voltage Low
P0B30 Hybrid Battery "D" Voltage Unstable P0B31 Hybrid Battery "D" Voltage Low P0B32 Hybrid Battery "D" Voltage High P0B33 High Voltage Service Disconnect Circuit P0B34 High Voltage Service Disconnect Circuit Performance P0B35 High Voltage Service Disconnect Circuit Low P0B36 High Voltage Service Disconnect Circuit High P0B37 High Voltage Service Disconnect Open P0B38 Motor Electronics Coolant Pump "B" Control Circuit/Open P0B39 Motor Electronics Coolant Pump "B" Control Circuit Low P0B3A Motor Electronics Coolant Pump "B" Control Circuit High P0B3B Hybrid Battery Voltage Sense "A" Circuit P0B3C Hybrid Battery Voltage Sense "A" Circuit Low P0B3B Hybrid Battery Voltage Sense "A" Circuit Low P0B3C Hybrid Battery Voltage Sense "A" Circuit High P0B3F Hybrid Battery Voltage Sense "A" Circuit Intermittent/Erratic P0B40 Hybrid Battery Voltage Sense "B" Circuit Range/Performance P0B41 Hybrid Battery Voltage Sense "B" Circuit Range/Performance P0B42 Hybrid Battery Voltage Sense "B" Circuit Range/Performance	P0B2E	Hybrid Battery "C" Voltage High
P0B31 Hybrid Battery "D" Voltage Low P0B32 Hybrid Battery "D" Voltage High P0B33 High Voltage Service Disconnect Circuit P0B34 High Voltage Service Disconnect Circuit Performance P0B35 High Voltage Service Disconnect Circuit Low P0B36 High Voltage Service Disconnect Circuit High P0B37 High Voltage Service Disconnect Open P0B38 Motor Electronics Coolant Pump "B" Control Circuit/Open P0B39 Motor Electronics Coolant Pump "B" Control Circuit Low P0B3A Motor Electronics Coolant Pump "B" Control Circuit High P0B3B Hybrid Battery Voltage Sense "A" Circuit P0B3C Hybrid Battery Voltage Sense "A" Circuit Range/Performance P0B3D Hybrid Battery Voltage Sense "A" Circuit High P0B3F Hybrid Battery Voltage Sense "A" Circuit High P0B40 Hybrid Battery Voltage Sense "B" Circuit Range/Performance P0B41 Hybrid Battery Voltage Sense "B" Circuit Range/Performance P0B42 Hybrid Battery Voltage Sense "B" Circuit Range/Performance	P0B2F	Hybrid Battery "D" Voltage
P0B32 Hybrid Battery "D" Voltage High P0B33 High Voltage Service Disconnect Circuit P0B34 High Voltage Service Disconnect Circuit Performance P0B35 High Voltage Service Disconnect Circuit Low P0B36 High Voltage Service Disconnect Circuit High P0B37 High Voltage Service Disconnect Open P0B38 Motor Electronics Coolant Pump "B" Control Circuit/Open P0B39 Motor Electronics Coolant Pump "B" Control Circuit Low P0B3A Motor Electronics Coolant Pump "B" Control Circuit High P0B3B Hybrid Battery Voltage Sense "A" Circuit P0B3C Hybrid Battery Voltage Sense "A" Circuit Range/Performance P0B3D Hybrid Battery Voltage Sense "A" Circuit Low P0B3E Hybrid Battery Voltage Sense "A" Circuit High P0B3F Hybrid Battery Voltage Sense "A" Circuit Intermittent/Erratic P0B40 Hybrid Battery Voltage Sense "B" Circuit Range/Performance P0B41 Hybrid Battery Voltage Sense "B" Circuit Range/Performance P0B42 Hybrid Battery Voltage Sense "B" Circuit Range/Performance	P0B30	Hybrid Battery "D" Voltage Unstable
P0B33 High Voltage Service Disconnect Circuit P0B34 High Voltage Service Disconnect Circuit Performance P0B35 High Voltage Service Disconnect Circuit Low P0B36 High Voltage Service Disconnect Circuit High P0B37 High Voltage Service Disconnect Open P0B38 Motor Electronics Coolant Pump "B" Control Circuit/Open P0B39 Motor Electronics Coolant Pump "B" Control Circuit Low P0B3A Motor Electronics Coolant Pump "B" Control Circuit High P0B3B Hybrid Battery Voltage Sense "A" Circuit P0B3C Hybrid Battery Voltage Sense "A" Circuit Range/Performance P0B3D Hybrid Battery Voltage Sense "A" Circuit Low P0B3E Hybrid Battery Voltage Sense "A" Circuit High P0B3F Hybrid Battery Voltage Sense "A" Circuit Intermittent/Erratic P0B40 Hybrid Battery Voltage Sense "B" Circuit Range/Performance P0B41 Hybrid Battery Voltage Sense "B" Circuit Range/Performance P0B42 Hybrid Battery Voltage Sense "B" Circuit Low	P0B31	Hybrid Battery "D" Voltage Low
P0B34 High Voltage Service Disconnect Circuit Performance P0B35 High Voltage Service Disconnect Circuit Low P0B36 High Voltage Service Disconnect Circuit High P0B37 High Voltage Service Disconnect Open P0B38 Motor Electronics Coolant Pump "B" Control Circuit/Open P0B39 Motor Electronics Coolant Pump "B" Control Circuit Low P0B3A Motor Electronics Coolant Pump "B" Control Circuit High P0B3B Hybrid Battery Voltage Sense "A" Circuit P0B3C Hybrid Battery Voltage Sense "A" Circuit Range/Performance P0B3D Hybrid Battery Voltage Sense "A" Circuit Low P0B3E Hybrid Battery Voltage Sense "A" Circuit High P0B3F Hybrid Battery Voltage Sense "A" Circuit Intermittent/Erratic P0B40 Hybrid Battery Voltage Sense "B" Circuit Range/Performance P0B41 Hybrid Battery Voltage Sense "B" Circuit Range/Performance P0B42 Hybrid Battery Voltage Sense "B" Circuit Low	P0B32	Hybrid Battery "D" Voltage High
P0B35 High Voltage Service Disconnect Circuit Low P0B36 High Voltage Service Disconnect Circuit High P0B37 High Voltage Service Disconnect Open P0B38 Motor Electronics Coolant Pump "B" Control Circuit/Open P0B39 Motor Electronics Coolant Pump "B" Control Circuit Low P0B3A Motor Electronics Coolant Pump "B" Control Circuit High P0B3B Hybrid Battery Voltage Sense "A" Circuit P0B3C Hybrid Battery Voltage Sense "A" Circuit Range/Performance P0B3D Hybrid Battery Voltage Sense "A" Circuit Low P0B3E Hybrid Battery Voltage Sense "A" Circuit High P0B3F Hybrid Battery Voltage Sense "A" Circuit Intermittent/Erratic P0B40 Hybrid Battery Voltage Sense "B" Circuit Range/Performance P0B41 Hybrid Battery Voltage Sense "B" Circuit Range/Performance P0B42 Hybrid Battery Voltage Sense "B" Circuit Low	P0B33	High Voltage Service Disconnect Circuit
P0B36 High Voltage Service Disconnect Circuit High P0B37 High Voltage Service Disconnect Open P0B38 Motor Electronics Coolant Pump "B" Control Circuit/Open P0B39 Motor Electronics Coolant Pump "B" Control Circuit Low P0B3A Motor Electronics Coolant Pump "B" Control Circuit High P0B3B Hybrid Battery Voltage Sense "A" Circuit P0B3C Hybrid Battery Voltage Sense "A" Circuit Range/Performance P0B3D Hybrid Battery Voltage Sense "A" Circuit Low P0B3E Hybrid Battery Voltage Sense "A" Circuit High P0B3F Hybrid Battery Voltage Sense "A" Circuit High P0B3F Hybrid Battery Voltage Sense "A" Circuit Intermittent/Erratic P0B40 Hybrid Battery Voltage Sense "B" Circuit Range/Performance P0B41 Hybrid Battery Voltage Sense "B" Circuit Range/Performance P0B42 Hybrid Battery Voltage Sense "B" Circuit Low	P0B34	High Voltage Service Disconnect Circuit Performance
P0B37 High Voltage Service Disconnect Open P0B38 Motor Electronics Coolant Pump "B" Control Circuit/Open P0B39 Motor Electronics Coolant Pump "B" Control Circuit Low P0B3A Motor Electronics Coolant Pump "B" Control Circuit High P0B3B Hybrid Battery Voltage Sense "A" Circuit P0B3C Hybrid Battery Voltage Sense "A" Circuit Range/Performance P0B3D Hybrid Battery Voltage Sense "A" Circuit Low P0B3E Hybrid Battery Voltage Sense "A" Circuit High P0B3F Hybrid Battery Voltage Sense "A" Circuit Intermittent/Erratic P0B40 Hybrid Battery Voltage Sense "B" Circuit P0B41 Hybrid Battery Voltage Sense "B" Circuit Range/Performance P0B42 Hybrid Battery Voltage Sense "B" Circuit Low	P0B35	High Voltage Service Disconnect Circuit Low
P0B38 Motor Electronics Coolant Pump "B" Control Circuit/Open P0B39 Motor Electronics Coolant Pump "B" Control Circuit Low P0B3A Motor Electronics Coolant Pump "B" Control Circuit High P0B3B Hybrid Battery Voltage Sense "A" Circuit P0B3C Hybrid Battery Voltage Sense "A" Circuit Range/Performance P0B3D Hybrid Battery Voltage Sense "A" Circuit Low P0B3E Hybrid Battery Voltage Sense "A" Circuit High P0B3F Hybrid Battery Voltage Sense "A" Circuit Intermittent/Erratic P0B40 Hybrid Battery Voltage Sense "B" Circuit P0B41 Hybrid Battery Voltage Sense "B" Circuit Range/Performance P0B42 Hybrid Battery Voltage Sense "B" Circuit Low	P0B36	High Voltage Service Disconnect Circuit High
P0B39 Motor Electronics Coolant Pump "B" Control Circuit Low P0B3A Motor Electronics Coolant Pump "B" Control Circuit High P0B3B Hybrid Battery Voltage Sense "A" Circuit P0B3C Hybrid Battery Voltage Sense "A" Circuit Range/Performance P0B3D Hybrid Battery Voltage Sense "A" Circuit Low P0B3E Hybrid Battery Voltage Sense "A" Circuit High P0B3F Hybrid Battery Voltage Sense "A" Circuit Intermittent/Erratic P0B40 Hybrid Battery Voltage Sense "B" Circuit P0B41 Hybrid Battery Voltage Sense "B" Circuit Range/Performance P0B42 Hybrid Battery Voltage Sense "B" Circuit Low	P0B37	High Voltage Service Disconnect Open
P0B3A Motor Electronics Coolant Pump "B" Control Circuit High P0B3B Hybrid Battery Voltage Sense "A" Circuit P0B3C Hybrid Battery Voltage Sense "A" Circuit Range/Performance P0B3D Hybrid Battery Voltage Sense "A" Circuit Low P0B3E Hybrid Battery Voltage Sense "A" Circuit High P0B3F Hybrid Battery Voltage Sense "A" Circuit Intermittent/Erratic P0B40 Hybrid Battery Voltage Sense "B" Circuit P0B41 Hybrid Battery Voltage Sense "B" Circuit Range/Performance P0B42 Hybrid Battery Voltage Sense "B" Circuit Low	P0B38	Motor Electronics Coolant Pump "B" Control Circuit/Open
P0B3B Hybrid Battery Voltage Sense "A" Circuit P0B3C Hybrid Battery Voltage Sense "A" Circuit Range/Performance P0B3D Hybrid Battery Voltage Sense "A" Circuit Low P0B3E Hybrid Battery Voltage Sense "A" Circuit High P0B3F Hybrid Battery Voltage Sense "A" Circuit Intermittent/Erratic P0B40 Hybrid Battery Voltage Sense "B" Circuit P0B41 Hybrid Battery Voltage Sense "B" Circuit Range/Performance P0B42 Hybrid Battery Voltage Sense "B" Circuit Low	P0B39	Motor Electronics Coolant Pump "B" Control Circuit Low
P0B3C Hybrid Battery Voltage Sense "A" Circuit Range/Performance P0B3D Hybrid Battery Voltage Sense "A" Circuit Low P0B3E Hybrid Battery Voltage Sense "A" Circuit High P0B3F Hybrid Battery Voltage Sense "A" Circuit Intermittent/Erratic P0B40 Hybrid Battery Voltage Sense "B" Circuit P0B41 Hybrid Battery Voltage Sense "B" Circuit Range/Performance P0B42 Hybrid Battery Voltage Sense "B" Circuit Low	P0B3A	Motor Electronics Coolant Pump "B" Control Circuit High
P0B3D Hybrid Battery Voltage Sense "A" Circuit Low P0B3E Hybrid Battery Voltage Sense "A" Circuit High P0B3F Hybrid Battery Voltage Sense "A" Circuit Intermittent/Erratic P0B40 Hybrid Battery Voltage Sense "B" Circuit P0B41 Hybrid Battery Voltage Sense "B" Circuit Range/Performance P0B42 Hybrid Battery Voltage Sense "B" Circuit Low	P0B3B	Hybrid Battery Voltage Sense "A" Circuit
P0B3E Hybrid Battery Voltage Sense "A" Circuit High P0B3F Hybrid Battery Voltage Sense "A" Circuit Intermittent/Erratic P0B40 Hybrid Battery Voltage Sense "B" Circuit P0B41 Hybrid Battery Voltage Sense "B" Circuit Range/Performance P0B42 Hybrid Battery Voltage Sense "B" Circuit Low	P0B3C	Hybrid Battery Voltage Sense "A" Circuit Range/Performance
P0B3F Hybrid Battery Voltage Sense "A" Circuit Intermittent/Erratic P0B40 Hybrid Battery Voltage Sense "B" Circuit P0B41 Hybrid Battery Voltage Sense "B" Circuit Range/Performance P0B42 Hybrid Battery Voltage Sense "B" Circuit Low	P0B3D	Hybrid Battery Voltage Sense "A" Circuit Low
P0B40 Hybrid Battery Voltage Sense "B" Circuit P0B41 Hybrid Battery Voltage Sense "B" Circuit Range/Performance P0B42 Hybrid Battery Voltage Sense "B" Circuit Low	P0B3E	Hybrid Battery Voltage Sense "A" Circuit High
P0B41 Hybrid Battery Voltage Sense "B" Circuit Range/Performance P0B42 Hybrid Battery Voltage Sense "B" Circuit Low	P0B3F	Hybrid Battery Voltage Sense "A" Circuit Intermittent/Erratic
P0B42 Hybrid Battery Voltage Sense "B" Circuit Low	P0B40	Hybrid Battery Voltage Sense "B" Circuit
	P0B41	Hybrid Battery Voltage Sense "B" Circuit Range/Performance
P0B43 Hybrid Battery Voltage Sense "B" Circuit High	P0B42	Hybrid Battery Voltage Sense "B" Circuit Low
	P0B43	Hybrid Battery Voltage Sense "B" Circuit High

P0B44	Hybrid Battery Voltage Sense "B" Circuit Intermittent/Erratic
P0B45	Hybrid Battery Voltage Sense "C" Circuit
P0B46	Hybrid Battery Voltage Sense "C" Circuit Range/Performance
P0B47	Hybrid Battery Voltage Sense "C" Circuit Low
P0B48	Hybrid Battery Voltage Sense "C" Circuit High
P0B49	Hybrid Battery Voltage Sense "C" Circuit Intermittent/Erratic
P0B4A	Hybrid Battery Voltage Sense "D" Circuit
P0B4B	Hybrid Battery Voltage Sense "D" Circuit Range/Performance
P0B4C	Hybrid Battery Voltage Sense "D" Circuit Low
P0B4D	Hybrid Battery Voltage Sense "D" Circuit High
P0B4E	Hybrid Battery Voltage Sense "D" Circuit Intermittent/Erratic
P0B4F	Hybrid Battery Voltage Sense "E" Circuit
P0B50	Hybrid Battery Voltage Sense "E" Circuit Range/Performance
P0B51	Hybrid Battery Voltage Sense "E" Circuit Low
P0B52	Hybrid Battery Voltage Sense "E" Circuit High
P0B53	Hybrid Battery Voltage Sense "E" Circuit Intermittent/Erratic
P0B54	Hybrid Battery Voltage Sense "F" Circuit
P0B55	Hybrid Battery Voltage Sense "F" Circuit Range/Performance
P0B56	Hybrid Battery Voltage Sense "F" Circuit Low
P0B57	Hybrid Battery Voltage Sense "F" Circuit High
P0B58	Hybrid Battery Voltage Sense "F" Circuit Intermittent/Erratic
P0B59	Hybrid Battery Voltage Sense "G" Circuit
P0B5A	Hybrid Battery Voltage Sense "G" Circuit Range/Performance
P0B5B	Hybrid Battery Voltage Sense "G" Circuit Low
P0B5C	Hybrid Battery Voltage Sense "G" Circuit High
P0B5D	Hybrid Battery Voltage Sense "G" Circuit Intermittent/Erratic
P0B5E	Hybrid Battery Voltage Sense "H" Circuit
P0B5F	Hybrid Battery Voltage Sense "H" Circuit Range/Performance
P0B60	Hybrid Battery Voltage Sense "H" Circuit Low
P0B61	Hybrid Battery Voltage Sense "H" Circuit High
P0B62	Hybrid Battery Voltage Sense "H" Circuit Intermittent/Erratic
P0B63	Hybrid Battery Voltage Sense "I" Circuit
P0B64	Hybrid Battery Voltage Sense "I" Circuit Range/Performance
P0B65	Hybrid Battery Voltage Sense "I" Circuit Low
P0B66	Hybrid Battery Voltage Sense "I" Circuit High
P0B67	Hybrid Battery Voltage Sense "I" Circuit Intermittent/Erratic
	rijona Zattory voltago Conco v Choate intermittent zindao
P0B68	Hybrid Battery Voltage Sense "J" Circuit

P0B6A	Hybrid Battery Voltage Sense "J" Circuit Low
P0B6B	Hybrid Battery Voltage Sense "J" Circuit High
P0B6C	Hybrid Battery Voltage Sense "J" Circuit Intermittent/Erratic
P0B6D	Hybrid Battery Voltage Sense "K" Circuit
P0B6E	Hybrid Battery Voltage Sense "K" Circuit Range/Performance
P0B6F	Hybrid Battery Voltage Sense "K" Circuit Low
P0B70	Hybrid Battery Voltage Sense "K" Circuit High
P0B71	Hybrid Battery Voltage Sense "K" Circuit Intermittent/Erratic
P0B72	Hybrid Battery Voltage Sense "L" Circuit
P0B73	Hybrid Battery Voltage Sense "L" Circuit Range/Performance
P0B74	Hybrid Battery Voltage Sense "L" Circuit Low
P0B75	Hybrid Battery Voltage Sense "L" Circuit High
P0B76	Hybrid Battery Voltage Sense "L" Circuit Intermittent/Erratic
P0B77	Hybrid Battery Voltage Sense "M" Circuit
P0B78	Hybrid Battery Voltage Sense "M" Circuit Range/Performance
P0B79	Hybrid Battery Voltage Sense "M" Circuit Low
P0B7A	Hybrid Battery Voltage Sense "M" Circuit High
P0B7B	Hybrid Battery Voltage Sense "M" Circuit Intermittent/Erratic
P0B7C	Hybrid Battery Voltage Sense "N" Circuit
P0B7D	Hybrid Battery Voltage Sense "N" Circuit Range/Performance
P0B7E	Hybrid Battery Voltage Sense "N" Circuit Low
P0B7F	Hybrid Battery Voltage Sense "N" Circuit High
P0B80	Hybrid Battery Voltage Sense "N" Circuit Intermittent/Erratic
P0B81	Hybrid Battery Voltage Sense "O" Circuit
P0B82	Hybrid Battery Voltage Sense "O" Circuit Range/Performance
P0B83	Hybrid Battery Voltage Sense "O" Circuit Low
P0B84	Hybrid Battery Voltage Sense "O" Circuit High
P0B85	Hybrid Battery Voltage Sense "O" Circuit Intermittent/Erratic
P0B86	Hybrid Battery Voltage Sense "P" Circuit
P0B87	Hybrid Battery Voltage Sense "P" Circuit Range/Performance
P0B88	Hybrid Battery Voltage Sense "P" Circuit Low
P0B89	Hybrid Battery Voltage Sense "P" Circuit High
P0B8A	Hybrid Battery Voltage Sense "P" Circuit Intermittent/Erratic
P0B8B	Hybrid Battery Voltage Sense "Q" Circuit
P0B8C	Hybrid Battery Voltage Sense "Q" Circuit Range/Performance
P0B8D	Hybrid Battery Voltage Sense "Q" Circuit Low
P0B8E	Hybrid Battery Voltage Sense "Q" Circuit High
P0B8F	

P0B90 Hybrid Battery Voltage Sense "R" Circuit  P0B91 Hybrid Battery Voltage Sense "R" Circuit Range/Performance  P0B92 Hybrid Battery Voltage Sense "R" Circuit Low  P0B93 Hybrid Battery Voltage Sense "R" Circuit High  P0B94 Hybrid Battery Voltage Sense "R" Circuit Intermittent/Erratic  P0B95 Hybrid Battery Voltage Sense "S" Circuit	
P0B92 Hybrid Battery Voltage Sense "R" Circuit Low P0B93 Hybrid Battery Voltage Sense "R" Circuit High P0B94 Hybrid Battery Voltage Sense "R" Circuit Intermittent/Erratic	
P0B93 Hybrid Battery Voltage Sense "R" Circuit High P0B94 Hybrid Battery Voltage Sense "R" Circuit Intermittent/Erratic	
P0B94 Hybrid Battery Voltage Sense "R" Circuit Intermittent/Erratic	
, , ,	
P0B95 Hybrid Battery Voltage Sense "S" Circuit	
P0B96 Hybrid Battery Voltage Sense "S" Circuit Range/Performance	
P0B97 Hybrid Battery Voltage Sense "S" Circuit Low	
P0B98 Hybrid Battery Voltage Sense "S" Circuit High	
P0B99 Hybrid Battery Voltage Sense "S" Circuit Intermittent/Erratic	
P0B9A Hybrid Battery Voltage Sense "T" Circuit	
P0B9B Hybrid Battery Voltage Sense "T" Circuit Range/Performance	
P0B9C Hybrid Battery Voltage Sense "T" Circuit Low	
P0B9D Hybrid Battery Voltage Sense "T" Circuit High	
P0B9E Hybrid Battery Voltage Sense "T" Circuit Intermittent/Erratic	
P0B9F Hybrid Battery Voltage Sense "U" Circuit	
P0BA0 Hybrid Battery Voltage Sense "U" Circuit Range/Performance	
P0BA1 Hybrid Battery Voltage Sense "U" Circuit Low	
P0BA2 Hybrid Battery Voltage Sense "U" Circuit High	
P0BA3 Hybrid Battery Voltage Sense "U" Circuit Intermittent/Erratic	
P0BA4 Hybrid Battery Voltage Sense "V" Circuit	
P0BA5 Hybrid Battery Voltage Sense "V" Circuit Range/Performance	
P0BA6 Hybrid Battery Voltage Sense "V" Circuit Low	
P0BA7 Hybrid Battery Voltage Sense "V" Circuit High	
P0BA8 Hybrid Battery Voltage Sense "V" Circuit Intermittent/Erratic	
P0BA9 Hybrid Battery Voltage Sense "W" Circuit	
P0BAA Hybrid Battery Voltage Sense "W" Circuit Range/Performance	
P0BAB Hybrid Battery Voltage Sense "W" Circuit Low	
P0BAC Hybrid Battery Voltage Sense "W" Circuit High	
P0BAD Hybrid Battery Voltage Sense "W" Circuit Intermittent/Erratic	
P0BAE Hybrid Battery Voltage Sense "X" Circuit	
P0BAF Hybrid Battery Voltage Sense "X" Circuit Range/Performance	
P0BB0 Hybrid Battery Voltage Sense "X" Circuit Low	
P0BB1 Hybrid Battery Voltage Sense "X" Circuit High	
P0BB2 Hybrid Battery Voltage Sense "X" Circuit Intermittent/Erratic	
P0BB3 Hybrid Battery Voltage Sense "Y" Circuit	
P0BB4 Hybrid Battery Voltage Sense "Y" Circuit Range/Performance	
P0BB5 Hybrid Battery Voltage Sense "Y" Circuit Low	

	,
P0BB6	Hybrid Battery Voltage Sense "Y" Circuit High
P0BB7	Hybrid Battery Voltage Sense "Y" Circuit Intermittent/Erratic
P0BB8	Hybrid Battery Voltage Sense "Z" Circuit
P0BB9	Hybrid Battery Voltage Sense "Z" Circuit Range/Performance
P0BBA	Hybrid Battery Voltage Sense "Z" Circuit Low
P0BBB	Hybrid Battery Voltage Sense "Z" Circuit High
P0BBC	Hybrid Battery Voltage Sense "Z" Circuit Intermittent/Erratic
P0BBD	Hybrid Battery Pack Voltage Variation Exceeded Limit
P0BBE	Hybrid Battery Pack Voltage Variation
P0BBF	Hybrid Battery Pack Cooling Fan Supply Voltage Circuit/Open
P0BC0	Hybrid Battery Pack Cooling Fan Supply Voltage Circuit Low
P0BC1	Hybrid Battery Pack Cooling Fan Supply Voltage Circuit High
P0BC2	Hybrid Battery Temperature Sensor "E" Circuit
P0BC3	Hybrid Battery Temperature Sensor "E" Range/Performance
P0BC4	Hybrid Battery Temperature Sensor "E" Circuit Low
P0BC5	Hybrid Battery Temperature Sensor "E" Circuit High
P0BC6	Hybrid Battery Temperature Sensor "E" Circuit Intermittent/Erratic
P0BC7	Hybrid Battery Pack Cooling Fan Sense Circuit/Open
P0BC8	Hybrid Battery Pack Cooling Fan Sense Range/Performance
P0BC9	Hybrid Battery Pack Cooling Fan Sense Circuit Low
P0BCA	Hybrid Battery Pack Cooling Fan Sense Circuit High
P0BCB	Hybrid Battery Pack Cooling Fan Sense Circuit Intermittent/Erratic
P0BCC	Generator Inverter Temperature Sensor Circuit
P0BCD	Generator Inverter Temperature Sensor Circuit Range/Performance
P0BCE	Generator Inverter Temperature Sensor Circuit Low
P0BCF	Generator Inverter Temperature Sensor Circuit High
P0BD0	Generator Inverter Temperature Sensor Circuit Intermittent/Erratic
P0BD1	Drive Motor Inverter Temperature Sensor "C" Circuit
P0BD2	Drive Motor Inverter Temperature Sensor "C" Circuit Range/Performance
P0BD3	Drive Motor Inverter Temperature Sensor "C" Circuit Low
P0BD4	Drive Motor Inverter Temperature Sensor "C" Circuit High
P0BD5	Drive Motor Inverter Temperature Sensor "C" Circuit Intermittent/Erratic
P0BD6	Drive Motor Inverter Temperature Sensor "D" Circuit
P0BD7	Drive Motor Inverter Temperature Sensor "D" Circuit Range/Performance
P0BD8	Drive Motor Inverter Temperature Sensor "D" Circuit Low
P0BD9	Drive Motor Inverter Temperature Sensor "D" Circuit High
P0BDA	Drive Motor Inverter Temperature Sensor "D" Circuit Intermittent/Erratic
P0BDB	Drive Motor Inverter Temperature Sensor "E" Circuit

POBDC Drive Motor Inverter Temperature Sensor "E" Circuit Range/Performance POBDD Drive Motor Inverter Temperature Sensor "E" Circuit Low POBDE Drive Motor Inverter Temperature Sensor "E" Circuit High POBDF Drive Motor Inverter Temperature Sensor "E" Circuit Intermittent/Erratic POBEO Drive Motor Inverter Temperature Sensor "F" Circuit Range/Performance POBE1 Drive Motor Inverter Temperature Sensor "F" Circuit Range/Performance POBE2 Drive Motor Inverter Temperature Sensor "F" Circuit Low POBE3 Drive Motor Inverter Temperature Sensor "F" Circuit High POBE4 Drive Motor Inverter Temperature Sensor "F" Circuit High POBE5 Drive Motor Inverter Temperature Sensor "F" Circuit Intermittent/Erratic POBE6 Drive Motor "A" Phase U Current Sensor Circuit Range/Performance POBE7 Drive Motor "A" Phase U Current Sensor Circuit Range/Performance POBE8 Drive Motor "A" Phase U Current Sensor Circuit High POBE9 Drive Motor "A" Phase V Current Sensor Circuit Range/Performance POBE9 Drive Motor "A" Phase V Current Sensor Circuit Range/Performance POBE9 Drive Motor "A" Phase V Current Sensor Circuit Range/Performance POBE0 Drive Motor "A" Phase V Current Sensor Circuit High POBE0 Drive Motor "A" Phase V Current Sensor Circuit Range/Performance POBE6 Drive Motor "A" Phase W Current Sensor Circuit Range/Performance POBE7 Drive Motor "A" Phase W Current Sensor Circuit Range/Performance POBE8 Drive Motor "A" Phase W Current Sensor Circuit Range/Performance POBE9 Drive Motor "A" Phase W Current Sensor Circuit Range/Performance POBE9 Drive Motor "B" Phase W Current Sensor Circuit Range/Performance POBE9 Drive Motor "B" Phase W Current Sensor Circuit High POBF1 Drive Motor "B" Phase U Current Sensor Circuit High POBF3 Drive Motor "B" Phase U Current Sensor Circuit Range/Performance POBF3 Drive Motor "B" Phase U Current Sensor Circuit Range/Performance POBF6 Drive Motor "B" Phase W Current Sensor Circuit High POBF6 Drive Motor "B" Phase W Current Sensor Circuit High POBF6 Drive Motor "B" Phase W Current Sensor Circuit High POBF6 Drive Motor		
POBDE Drive Motor Inverter Temperature Sensor "E" Circuit High POBDF Drive Motor Inverter Temperature Sensor "E" Circuit Intermittent/Erratic POBE0 Drive Motor Inverter Temperature Sensor "F" Circuit POBE1 Drive Motor Inverter Temperature Sensor "F" Circuit Range/Performance POBE2 Drive Motor Inverter Temperature Sensor "F" Circuit High POBE3 Drive Motor Inverter Temperature Sensor "F" Circuit High POBE4 Drive Motor Inverter Temperature Sensor "F" Circuit High POBE5 Drive Motor Inverter Temperature Sensor "F" Circuit Intermittent/Erratic POBE5 Drive Motor "A" Phase U Current Sensor Circuit Range/Performance POBE6 Drive Motor "A" Phase U Current Sensor Circuit Low POBE8 Drive Motor "A" Phase U Current Sensor Circuit Low POBE8 Drive Motor "A" Phase V Current Sensor Circuit High POBE9 Drive Motor "A" Phase V Current Sensor Circuit Range/Performance POBEB Drive Motor "A" Phase V Current Sensor Circuit Range/Performance POBEB Drive Motor "A" Phase V Current Sensor Circuit Range/Performance POBEC Drive Motor "A" Phase V Current Sensor Circuit High POBE0 Drive Motor "A" Phase W Current Sensor Circuit High POBED Drive Motor "A" Phase W Current Sensor Circuit Range/Performance POBEF Drive Motor "A" Phase W Current Sensor Circuit Range/Performance POBEF Drive Motor "A" Phase W Current Sensor Circuit Range/Performance POBEF Drive Motor "A" Phase W Current Sensor Circuit Range/Performance POBF1 Drive Motor "B" Phase U Current Sensor Circuit High POBF2 Drive Motor "B" Phase U Current Sensor Circuit High POBF3 Drive Motor "B" Phase U Current Sensor Circuit High POBF4 Drive Motor "B" Phase U Current Sensor Circuit Range/Performance POBF5 Drive Motor "B" Phase U Current Sensor Circuit Range/Performance POBF6 Drive Motor "B" Phase V Current Sensor Circuit Range/Performance POBF7 Drive Motor "B" Phase V Current Sensor Circuit Range/Performance POBF8 Drive Motor "B" Phase V Current Sensor Circuit Range/Performance POBF9 Drive Motor "B" Phase V Current Sensor Circuit Range/Performance POBF9 Drive Motor "B" Phase W Current Sensor C	P0BDC	Drive Motor Inverter Temperature Sensor "E" Circuit Range/Performance
POBDF Drive Motor Inverter Temperature Sensor "E" Circuit Intermittent/Erratic POBE0 Drive Motor Inverter Temperature Sensor "F" Circuit POBE1 Drive Motor Inverter Temperature Sensor "F" Circuit Range/Performance POBE2 Drive Motor Inverter Temperature Sensor "F" Circuit Low POBE3 Drive Motor Inverter Temperature Sensor "F" Circuit High POBE4 Drive Motor Inverter Temperature Sensor "F" Circuit High POBE5 Drive Motor "A" Phase U Current Sensor Circuit POBE5 Drive Motor "A" Phase U Current Sensor Circuit Range/Performance POBE7 Drive Motor "A" Phase U Current Sensor Circuit Low POBE8 Drive Motor "A" Phase U Current Sensor Circuit High POBE9 Drive Motor "A" Phase V Current Sensor Circuit High POBE9 Drive Motor "A" Phase V Current Sensor Circuit Range/Performance POBE6 Drive Motor "A" Phase V Current Sensor Circuit Range/Performance POBE8 Drive Motor "A" Phase V Current Sensor Circuit Range/Performance POBE8 Drive Motor "A" Phase V Current Sensor Circuit Low POBE0 Drive Motor "A" Phase W Current Sensor Circuit High POBE0 Drive Motor "A" Phase W Current Sensor Circuit Range/Performance POBE6 Drive Motor "A" Phase W Current Sensor Circuit Range/Performance POBE7 Drive Motor "A" Phase W Current Sensor Circuit Range/Performance POBE7 Drive Motor "A" Phase W Current Sensor Circuit Low POBE0 Drive Motor "A" Phase W Current Sensor Circuit Low POBE7 Drive Motor "B" Phase U Current Sensor Circuit High POBE1 Drive Motor "B" Phase U Current Sensor Circuit Low POBE9 Drive Motor "B" Phase U Current Sensor Circuit Range/Performance POBE7 Drive Motor "B" Phase U Current Sensor Circuit Low POBE9 Drive Motor "B" Phase U Current Sensor Circuit Low POBE9 Drive Motor "B" Phase U Current Sensor Circuit High POBE9 Drive Motor "B" Phase V Current Sensor Circuit High POBE9 Drive Motor "B" Phase V Current Sensor Circuit Low POBE8 Drive Motor "B" Phase V Current Sensor Circuit High POBE9 Drive Motor "B" Phase W Current Sensor Circuit High POBE9 Drive Motor "B" Phase W Current Sensor Circuit High POBE9 Drive Motor "B" Phase W Current Sensor C	P0BDD	Drive Motor Inverter Temperature Sensor "E" Circuit Low
POBE0 Drive Motor Inverter Temperature Sensor "F" Circuit POBE1 Drive Motor Inverter Temperature Sensor "F" Circuit Range/Performance POBE2 Drive Motor Inverter Temperature Sensor "F" Circuit Low POBE3 Drive Motor Inverter Temperature Sensor "F" Circuit High POBE4 Drive Motor Inverter Temperature Sensor "F" Circuit High POBE5 Drive Motor "A" Phase U Current Sensor Circuit Intermittent/Erratic POBE5 Drive Motor "A" Phase U Current Sensor Circuit Range/Performance POBE6 Drive Motor "A" Phase U Current Sensor Circuit Low POBE8 Drive Motor "A" Phase U Current Sensor Circuit High POBE9 Drive Motor "A" Phase V Current Sensor Circuit Range/Performance POBEA Drive Motor "A" Phase V Current Sensor Circuit Low POBEB Drive Motor "A" Phase V Current Sensor Circuit Low POBEC Drive Motor "A" Phase V Current Sensor Circuit Low POBEC Drive Motor "A" Phase W Current Sensor Circuit High POBED Drive Motor "A" Phase W Current Sensor Circuit Range/Performance POBEE Drive Motor "A" Phase W Current Sensor Circuit Range/Performance POBEF Drive Motor "A" Phase W Current Sensor Circuit Low POBF0 Drive Motor "A" Phase W Current Sensor Circuit Low POBF1 Drive Motor "A" Phase W Current Sensor Circuit Low POBF2 Drive Motor "B" Phase W Current Sensor Circuit High POBF3 Drive Motor "B" Phase U Current Sensor Circuit Range/Performance POBF4 Drive Motor "B" Phase U Current Sensor Circuit Range/Performance POBF5 Drive Motor "B" Phase U Current Sensor Circuit Low POBF6 Drive Motor "B" Phase U Current Sensor Circuit Low POBF6 Drive Motor "B" Phase V Current Sensor Circuit High POBF5 Drive Motor "B" Phase V Current Sensor Circuit Low POBF6 Drive Motor "B" Phase V Current Sensor Circuit High POBF6 Drive Motor "B" Phase V Current Sensor Circuit High POBF7 Drive Motor "B" Phase W Current Sensor Circuit Range/Performance POBF8 Drive Motor "B" Phase W Current Sensor Circuit Range/Performance POBF9 Drive Motor "B" Phase W Current Sensor Circuit High POBF9 Drive Motor "B" Phase W Current Sensor Circuit High POBF9 Drive Motor "B" Phase W Current Sensor Cir	P0BDE	Drive Motor Inverter Temperature Sensor "E" Circuit High
POBE1 Drive Motor Inverter Temperature Sensor "F" Circuit Range/Performance POBE2 Drive Motor Inverter Temperature Sensor "F" Circuit Low POBE3 Drive Motor Inverter Temperature Sensor "F" Circuit High POBE4 Drive Motor Inverter Temperature Sensor "F" Circuit Intermittent/Erratic POBE5 Drive Motor "A" Phase U Current Sensor Circuit POBE6 Drive Motor "A" Phase U Current Sensor Circuit Range/Performance POBE7 Drive Motor "A" Phase U Current Sensor Circuit Low POBE8 Drive Motor "A" Phase U Current Sensor Circuit High POBE9 Drive Motor "A" Phase V Current Sensor Circuit POBEA Drive Motor "A" Phase V Current Sensor Circuit POBEA Drive Motor "A" Phase V Current Sensor Circuit Range/Performance POBEB Drive Motor "A" Phase V Current Sensor Circuit Low POBEC Drive Motor "A" Phase V Current Sensor Circuit Low POBEC Drive Motor "A" Phase W Current Sensor Circuit High POBED Drive Motor "A" Phase W Current Sensor Circuit Range/Performance POBEE Drive Motor "A" Phase W Current Sensor Circuit Range/Performance POBEF Drive Motor "A" Phase W Current Sensor Circuit Low POBF0 Drive Motor "A" Phase W Current Sensor Circuit Low POBF1 Drive Motor "B" Phase W Current Sensor Circuit High POBF1 Drive Motor "B" Phase U Current Sensor Circuit High POBF2 Drive Motor "B" Phase U Current Sensor Circuit Range/Performance POBF3 Drive Motor "B" Phase U Current Sensor Circuit Low POBF4 Drive Motor "B" Phase U Current Sensor Circuit Low POBF5 Drive Motor "B" Phase U Current Sensor Circuit Low POBF6 Drive Motor "B" Phase U Current Sensor Circuit High POBF5 Drive Motor "B" Phase V Current Sensor Circuit Range/Performance POBF7 Drive Motor "B" Phase V Current Sensor Circuit Range/Performance POBF6 Drive Motor "B" Phase V Current Sensor Circuit Range/Performance POBF7 Drive Motor "B" Phase V Current Sensor Circuit High POBF9 Drive Motor "B" Phase W Current Sensor Circuit High POBF9 Drive Motor "B" Phase W Current Sensor Circuit High POBF9 Drive Motor "B" Phase W Current Sensor Circuit High POBF0 Drive Motor "B" Phase W Current Sensor Circuit High POB	P0BDF	Drive Motor Inverter Temperature Sensor "E" Circuit Intermittent/Erratic
POBE2 Drive Motor Inverter Temperature Sensor "F" Circuit Low POBE3 Drive Motor Inverter Temperature Sensor "F" Circuit High POBE4 Drive Motor Inverter Temperature Sensor "F" Circuit Intermittent/Erratic POBE5 Drive Motor "A" Phase U Current Sensor Circuit POBE6 Drive Motor "A" Phase U Current Sensor Circuit Range/Performance POBE7 Drive Motor "A" Phase U Current Sensor Circuit Low POBE8 Drive Motor "A" Phase U Current Sensor Circuit High POBE9 Drive Motor "A" Phase V Current Sensor Circuit Range/Performance POBE8 Drive Motor "A" Phase V Current Sensor Circuit Range/Performance POBEB Drive Motor "A" Phase V Current Sensor Circuit Range/Performance POBEB Drive Motor "A" Phase V Current Sensor Circuit Low POBEC Drive Motor "A" Phase V Current Sensor Circuit High POBED Drive Motor "A" Phase W Current Sensor Circuit Range/Performance POBEF Drive Motor "A" Phase W Current Sensor Circuit Range/Performance POBEF Drive Motor "A" Phase W Current Sensor Circuit Low POBF0 Drive Motor "A" Phase W Current Sensor Circuit Low POBF1 Drive Motor "B" Phase U Current Sensor Circuit Range/Performance POBF3 Drive Motor "B" Phase U Current Sensor Circuit Range/Performance POBF4 Drive Motor "B" Phase U Current Sensor Circuit Range/Performance POBF5 Drive Motor "B" Phase U Current Sensor Circuit Low POBF6 Drive Motor "B" Phase U Current Sensor Circuit Low POBF6 Drive Motor "B" Phase U Current Sensor Circuit Low POBF6 Drive Motor "B" Phase V Current Sensor Circuit Low POBF6 Drive Motor "B" Phase V Current Sensor Circuit High POBF9 Drive Motor "B" Phase V Current Sensor Circuit High POBF9 Drive Motor "B" Phase V Current Sensor Circuit High POBF9 Drive Motor "B" Phase W Current Sensor Circuit High POBF9 Drive Motor "B" Phase W Current Sensor Circuit High POBF9 Drive Motor "B" Phase W Current Sensor Circuit High POBF9 Drive Motor "B" Phase W Current Sensor Circuit High POBF9 Drive Motor "B" Phase W Current Sensor Circuit High POBF9 Drive Motor "B" Phase W Current Sensor Circuit High POBF9 Drive Motor "B" Phase W Current Sensor Circuit Hig	P0BE0	Drive Motor Inverter Temperature Sensor "F" Circuit
POBE3 Drive Motor Inverter Temperature Sensor "F" Circuit High POBE4 Drive Motor Inverter Temperature Sensor "F" Circuit Intermittent/Erratic POBE5 Drive Motor "A" Phase U Current Sensor Circuit POBE6 Drive Motor "A" Phase U Current Sensor Circuit Range/Performance POBE7 Drive Motor "A" Phase U Current Sensor Circuit Low POBE8 Drive Motor "A" Phase U Current Sensor Circuit High POBE9 Drive Motor "A" Phase V Current Sensor Circuit High POBE9 Drive Motor "A" Phase V Current Sensor Circuit Range/Performance POBEB Drive Motor "A" Phase V Current Sensor Circuit Range/Performance POBEB Drive Motor "A" Phase V Current Sensor Circuit Low POBEC Drive Motor "A" Phase V Current Sensor Circuit Low POBEC Drive Motor "A" Phase W Current Sensor Circuit Range/Performance POBEE Drive Motor "A" Phase W Current Sensor Circuit Range/Performance POBEF Drive Motor "A" Phase W Current Sensor Circuit Low POBF0 Drive Motor "A" Phase W Current Sensor Circuit High POBF1 Drive Motor "B" Phase U Current Sensor Circuit Range/Performance POBF2 Drive Motor "B" Phase U Current Sensor Circuit Range/Performance POBF3 Drive Motor "B" Phase U Current Sensor Circuit Low POBF4 Drive Motor "B" Phase U Current Sensor Circuit Low POBF5 Drive Motor "B" Phase U Current Sensor Circuit High POBF5 Drive Motor "B" Phase V Current Sensor Circuit Range/Performance POBF7 Drive Motor "B" Phase V Current Sensor Circuit Range/Performance POBF8 Drive Motor "B" Phase V Current Sensor Circuit Range/Performance POBF9 Drive Motor "B" Phase V Current Sensor Circuit Low POBF9 Drive Motor "B" Phase V Current Sensor Circuit High POBF9 Drive Motor "B" Phase W Current Sensor Circuit High POBF9 Drive Motor "B" Phase W Current Sensor Circuit High POBF9 Drive Motor "B" Phase W Current Sensor Circuit High POBF0 Drive Motor "B" Phase W Current Sensor Circuit High POBF0 Drive Motor "B" Phase W Current Sensor Circuit High POBF0 Drive Motor "B" Phase W Current Sensor Circuit High POBF0 Drive Motor "B" Phase U-V-W Current Sensor Correlation POBFF Drive Motor "A" Current Low	P0BE1	Drive Motor Inverter Temperature Sensor "F" Circuit Range/Performance
POBE4 Drive Motor Inverter Temperature Sensor "F" Circuit Intermittent/Erratic POBE5 Drive Motor "A" Phase U Current Sensor Circuit POBE6 Drive Motor "A" Phase U Current Sensor Circuit Range/Performance POBE7 Drive Motor "A" Phase U Current Sensor Circuit Low POBE8 Drive Motor "A" Phase U Current Sensor Circuit High POBE9 Drive Motor "A" Phase V Current Sensor Circuit Range/Performance POBEA Drive Motor "A" Phase V Current Sensor Circuit Range/Performance POBEB Drive Motor "A" Phase V Current Sensor Circuit Low POBEC Drive Motor "A" Phase V Current Sensor Circuit Low POBEC Drive Motor "A" Phase W Current Sensor Circuit High POBED Drive Motor "A" Phase W Current Sensor Circuit Range/Performance POBEE Drive Motor "A" Phase W Current Sensor Circuit Range/Performance POBEE Drive Motor "A" Phase W Current Sensor Circuit Low POBF0 Drive Motor "A" Phase W Current Sensor Circuit High POBF1 Drive Motor "B" Phase U Current Sensor Circuit Range/Performance POBF3 Drive Motor "B" Phase U Current Sensor Circuit Range/Performance POBF4 Drive Motor "B" Phase U Current Sensor Circuit Low POBF5 Drive Motor "B" Phase U Current Sensor Circuit High POBF5 Drive Motor "B" Phase U Current Sensor Circuit Range/Performance POBF6 Drive Motor "B" Phase V Current Sensor Circuit Range/Performance POBF7 Drive Motor "B" Phase V Current Sensor Circuit Range/Performance POBF8 Drive Motor "B" Phase V Current Sensor Circuit Range/Performance POBF9 Drive Motor "B" Phase V Current Sensor Circuit Low POBF9 Drive Motor "B" Phase V Current Sensor Circuit Low POBF9 Drive Motor "B" Phase W Current Sensor Circuit Low POBF9 Drive Motor "B" Phase W Current Sensor Circuit High POBF9 Drive Motor "B" Phase W Current Sensor Circuit Range/Performance POBF9 Drive Motor "B" Phase W Current Sensor Circuit High POBF0 Drive Motor "B" Phase W Current Sensor Circuit High POBF0 Drive Motor "B" Phase W Current Sensor Circuit High POBF0 Drive Motor "B" Phase W Current Sensor Circuit High POBF0 Drive Motor "B" Phase U-V-W Current Sensor Correlation POBFF Drive Motor "A" C	P0BE2	Drive Motor Inverter Temperature Sensor "F" Circuit Low
POBE5 Drive Motor "A" Phase U Current Sensor Circuit POBE6 Drive Motor "A" Phase U Current Sensor Circuit Range/Performance POBE7 Drive Motor "A" Phase U Current Sensor Circuit Low POBE8 Drive Motor "A" Phase U Current Sensor Circuit High POBE9 Drive Motor "A" Phase V Current Sensor Circuit High POBE9 Drive Motor "A" Phase V Current Sensor Circuit Range/Performance POBEA Drive Motor "A" Phase V Current Sensor Circuit Low POBEC Drive Motor "A" Phase V Current Sensor Circuit High POBED Drive Motor "A" Phase W Current Sensor Circuit High POBED Drive Motor "A" Phase W Current Sensor Circuit Range/Performance POBEE Drive Motor "A" Phase W Current Sensor Circuit Low POBEC Drive Motor "A" Phase W Current Sensor Circuit Low POBED Drive Motor "A" Phase W Current Sensor Circuit High POBE1 Drive Motor "A" Phase W Current Sensor Circuit High POBF1 Drive Motor "B" Phase U Current Sensor Circuit Range/Performance POBF2 Drive Motor "B" Phase U Current Sensor Circuit Range/Performance POBF3 Drive Motor "B" Phase U Current Sensor Circuit Low POBF4 Drive Motor "B" Phase U Current Sensor Circuit High POBF5 Drive Motor "B" Phase U Current Sensor Circuit Range/Performance POBF7 Drive Motor "B" Phase V Current Sensor Circuit Range/Performance POBF7 Drive Motor "B" Phase V Current Sensor Circuit Range/Performance POBF8 Drive Motor "B" Phase V Current Sensor Circuit Range/Performance POBF9 Drive Motor "B" Phase W Current Sensor Circuit Range/Performance POBF9 Drive Motor "B" Phase W Current Sensor Circuit Range/Performance POBF9 Drive Motor "B" Phase W Current Sensor Circuit Range/Performance POBF9 Drive Motor "B" Phase W Current Sensor Circuit Range/Performance POBF9 Drive Motor "B" Phase W Current Sensor Circuit High POBF0 Drive Motor "B" Phase W Current Sensor Circuit High POBF0 Drive Motor "B" Phase W Current Sensor Correlation POBFF Drive Motor "A" Phase U-V-W Current Sensor Correlation POBFF Drive Motor "A" Current Low	P0BE3	Drive Motor Inverter Temperature Sensor "F" Circuit High
POBE6 Drive Motor "A" Phase U Current Sensor Circuit Range/Performance POBE7 Drive Motor "A" Phase U Current Sensor Circuit Low POBE8 Drive Motor "A" Phase U Current Sensor Circuit High POBE9 Drive Motor "A" Phase V Current Sensor Circuit High POBEA Drive Motor "A" Phase V Current Sensor Circuit Range/Performance POBEB Drive Motor "A" Phase V Current Sensor Circuit Low POBEC Drive Motor "A" Phase V Current Sensor Circuit High POBED Drive Motor "A" Phase W Current Sensor Circuit High POBED Drive Motor "A" Phase W Current Sensor Circuit Range/Performance POBEF Drive Motor "A" Phase W Current Sensor Circuit Low POBF0 Drive Motor "A" Phase W Current Sensor Circuit Low POBF0 Drive Motor "A" Phase W Current Sensor Circuit High POBF1 Drive Motor "B" Phase U Current Sensor Circuit Range/Performance POBF2 Drive Motor "B" Phase U Current Sensor Circuit Range/Performance POBF3 Drive Motor "B" Phase U Current Sensor Circuit Low POBF4 Drive Motor "B" Phase U Current Sensor Circuit High POBF5 Drive Motor "B" Phase U Current Sensor Circuit High POBF6 Drive Motor "B" Phase V Current Sensor Circuit Range/Performance POBF7 Drive Motor "B" Phase V Current Sensor Circuit Range/Performance POBF8 Drive Motor "B" Phase V Current Sensor Circuit Range/Performance POBF9 Drive Motor "B" Phase V Current Sensor Circuit Range/Performance POBF9 Drive Motor "B" Phase W Current Sensor Circuit Range/Performance POBF9 Drive Motor "B" Phase W Current Sensor Circuit Range/Performance POBF9 Drive Motor "B" Phase W Current Sensor Circuit Range/Performance POBF9 Drive Motor "B" Phase W Current Sensor Circuit Range/Performance POBF9 Drive Motor "B" Phase W Current Sensor Circuit High POBF0 Drive Motor "B" Phase W Current Sensor Circuit High POBF0 Drive Motor "B" Phase W Current Sensor Circuit High POBF0 Drive Motor "B" Phase W Current Sensor Correlation POBFF Drive Motor "A" Current Low	P0BE4	Drive Motor Inverter Temperature Sensor "F" Circuit Intermittent/Erratic
POBE7 Drive Motor "A" Phase U Current Sensor Circuit Low POBE8 Drive Motor "A" Phase U Current Sensor Circuit High POBE9 Drive Motor "A" Phase V Current Sensor Circuit POBEA Drive Motor "A" Phase V Current Sensor Circuit Range/Performance POBEB Drive Motor "A" Phase V Current Sensor Circuit Low POBEC Drive Motor "A" Phase V Current Sensor Circuit High POBED Drive Motor "A" Phase W Current Sensor Circuit High POBED Drive Motor "A" Phase W Current Sensor Circuit Range/Performance POBEE Drive Motor "A" Phase W Current Sensor Circuit Low POBEC Drive Motor "A" Phase W Current Sensor Circuit Low POBEF Drive Motor "A" Phase W Current Sensor Circuit Low POBF0 Drive Motor "B" Phase U Current Sensor Circuit High POBF1 Drive Motor "B" Phase U Current Sensor Circuit Range/Performance POBF3 Drive Motor "B" Phase U Current Sensor Circuit Low POBF4 Drive Motor "B" Phase U Current Sensor Circuit High POBF5 Drive Motor "B" Phase U Current Sensor Circuit High POBF6 Drive Motor "B" Phase V Current Sensor Circuit Range/Performance POBF7 Drive Motor "B" Phase V Current Sensor Circuit Low POBF8 Drive Motor "B" Phase V Current Sensor Circuit Low POBF9 Drive Motor "B" Phase V Current Sensor Circuit High POBF9 Drive Motor "B" Phase W Current Sensor Circuit High POBF9 Drive Motor "B" Phase W Current Sensor Circuit High POBF9 Drive Motor "B" Phase W Current Sensor Circuit Low POBFC Drive Motor "B" Phase W Current Sensor Circuit Low POBFC Drive Motor "B" Phase W Current Sensor Circuit High POBFD Drive Motor "B" Phase W Current Sensor Circuit High POBFD Drive Motor "B" Phase W Current Sensor Circuit High POBFD Drive Motor "B" Phase W Current Sensor Circuit High POBFD Drive Motor "B" Phase U-V-W Current Sensor Correlation POBFF Drive Motor "A" Current POCOO Drive Motor "A" Current POCOO Drive Motor "A" Current Low	P0BE5	Drive Motor "A" Phase U Current Sensor Circuit
POBE8 Drive Motor "A" Phase U Current Sensor Circuit High POBE9 Drive Motor "A" Phase V Current Sensor Circuit POBEA Drive Motor "A" Phase V Current Sensor Circuit Range/Performance POBEB Drive Motor "A" Phase V Current Sensor Circuit Low POBEC Drive Motor "A" Phase V Current Sensor Circuit High POBED Drive Motor "A" Phase W Current Sensor Circuit High POBED Drive Motor "A" Phase W Current Sensor Circuit Range/Performance POBEF Drive Motor "A" Phase W Current Sensor Circuit Low POBEF Drive Motor "A" Phase W Current Sensor Circuit Low POBF0 Drive Motor "A" Phase W Current Sensor Circuit High POBF1 Drive Motor "B" Phase U Current Sensor Circuit Range/Performance POBF2 Drive Motor "B" Phase U Current Sensor Circuit Low POBF3 Drive Motor "B" Phase U Current Sensor Circuit High POBF4 Drive Motor "B" Phase U Current Sensor Circuit High POBF5 Drive Motor "B" Phase V Current Sensor Circuit Range/Performance POBF6 Drive Motor "B" Phase V Current Sensor Circuit Range/Performance POBF7 Drive Motor "B" Phase V Current Sensor Circuit Low POBF8 Drive Motor "B" Phase V Current Sensor Circuit Low POBF9 Drive Motor "B" Phase V Current Sensor Circuit High POBF9 Drive Motor "B" Phase W Current Sensor Circuit Range/Performance POBF8 Drive Motor "B" Phase W Current Sensor Circuit Low POBF9 Drive Motor "B" Phase W Current Sensor Circuit Low POBFC Drive Motor "B" Phase W Current Sensor Circuit High POBF0 Drive Motor "B" Phase W Current Sensor Circuit High POBF0 Drive Motor "B" Phase W Current Sensor Circuit High POBF0 Drive Motor "B" Phase W Current Sensor Circuit High POBF0 Drive Motor "B" Phase U-V-W Current Sensor Correlation POBFF Drive Motor "A" Phase U-V-W Current Sensor Correlation POBFF Drive Motor "A" Current POCO0 Drive Motor "A" Current Low	P0BE6	Drive Motor "A" Phase U Current Sensor Circuit Range/Performance
POBE9 Drive Motor "A" Phase V Current Sensor Circuit POBEA Drive Motor "A" Phase V Current Sensor Circuit Range/Performance POBEB Drive Motor "A" Phase V Current Sensor Circuit Low POBEC Drive Motor "A" Phase V Current Sensor Circuit High POBED Drive Motor "A" Phase W Current Sensor Circuit Range/Performance POBEE Drive Motor "A" Phase W Current Sensor Circuit Range/Performance POBEF Drive Motor "A" Phase W Current Sensor Circuit Low POBF0 Drive Motor "A" Phase W Current Sensor Circuit High POBF1 Drive Motor "B" Phase U Current Sensor Circuit Range/Performance POBF2 Drive Motor "B" Phase U Current Sensor Circuit Range/Performance POBF3 Drive Motor "B" Phase U Current Sensor Circuit Low POBF4 Drive Motor "B" Phase U Current Sensor Circuit High POBF5 Drive Motor "B" Phase U Current Sensor Circuit High POBF6 Drive Motor "B" Phase V Current Sensor Circuit Range/Performance POBF7 Drive Motor "B" Phase V Current Sensor Circuit Range/Performance POBF8 Drive Motor "B" Phase V Current Sensor Circuit Low POBF8 Drive Motor "B" Phase V Current Sensor Circuit High POBF9 Drive Motor "B" Phase W Current Sensor Circuit Range/Performance POBF9 Drive Motor "B" Phase W Current Sensor Circuit Range/Performance POBF9 Drive Motor "B" Phase W Current Sensor Circuit Range/Performance POBF9 Drive Motor "B" Phase W Current Sensor Circuit Range/Performance POBF9 Drive Motor "B" Phase W Current Sensor Circuit Range/Performance POBF9 Drive Motor "B" Phase W Current Sensor Circuit High POBF0 Drive Motor "B" Phase W Current Sensor Circuit High POBF0 Drive Motor "B" Phase W Current Sensor Circuit High POBF0 Drive Motor "B" Phase W Current Sensor Circuit High POBF0 Drive Motor "B" Phase U-V-W Current Sensor Correlation POBFF Drive Motor "B" Phase U-V-W Current Sensor Correlation POBFF Drive Motor "B" Phase U-V-W Current Sensor Correlation POBFF Drive Motor "A" Current POCO0 Drive Motor "A" Current Low	P0BE7	Drive Motor "A" Phase U Current Sensor Circuit Low
POBEA Drive Motor "A" Phase V Current Sensor Circuit Range/Performance POBEB Drive Motor "A" Phase V Current Sensor Circuit Low POBEC Drive Motor "A" Phase V Current Sensor Circuit High POBED Drive Motor "A" Phase W Current Sensor Circuit Range/Performance POBEE Drive Motor "A" Phase W Current Sensor Circuit Range/Performance POBEF Drive Motor "A" Phase W Current Sensor Circuit Low POBF0 Drive Motor "A" Phase W Current Sensor Circuit High POBF1 Drive Motor "B" Phase U Current Sensor Circuit Range/Performance POBF2 Drive Motor "B" Phase U Current Sensor Circuit Range/Performance POBF3 Drive Motor "B" Phase U Current Sensor Circuit Low POBF4 Drive Motor "B" Phase U Current Sensor Circuit High POBF5 Drive Motor "B" Phase V Current Sensor Circuit Range/Performance POBF6 Drive Motor "B" Phase V Current Sensor Circuit Range/Performance POBF7 Drive Motor "B" Phase V Current Sensor Circuit Low POBF8 Drive Motor "B" Phase V Current Sensor Circuit Low POBF9 Drive Motor "B" Phase W Current Sensor Circuit Range/Performance POBF9 Drive Motor "B" Phase W Current Sensor Circuit Range/Performance POBF9 Drive Motor "B" Phase W Current Sensor Circuit Range/Performance POBF9 Drive Motor "B" Phase W Current Sensor Circuit Range/Performance POBF9 Drive Motor "B" Phase W Current Sensor Circuit Range/Performance POBF9 Drive Motor "B" Phase W Current Sensor Circuit High POBF0 Drive Motor "B" Phase W Current Sensor Circuit High POBF0 Drive Motor "B" Phase W Current Sensor Circuit High POBF0 Drive Motor "B" Phase U-V-W Current Sensor Correlation POBFF Drive Motor "B" Phase U-V-W Current Sensor Correlation POBFF Drive Motor "B" Phase U-V-W Current Sensor Correlation POBFF Drive Motor "A" Current POCO0 Drive Motor "A" Current Low	P0BE8	Drive Motor "A" Phase U Current Sensor Circuit High
POBEB Drive Motor "A" Phase V Current Sensor Circuit Low POBEC Drive Motor "A" Phase V Current Sensor Circuit High POBED Drive Motor "A" Phase W Current Sensor Circuit Range/Performance POBEE Drive Motor "A" Phase W Current Sensor Circuit Range/Performance POBEF Drive Motor "A" Phase W Current Sensor Circuit Low POBFO Drive Motor "A" Phase W Current Sensor Circuit High POBF1 Drive Motor "B" Phase U Current Sensor Circuit Range/Performance POBF2 Drive Motor "B" Phase U Current Sensor Circuit Range/Performance POBF3 Drive Motor "B" Phase U Current Sensor Circuit Low POBF4 Drive Motor "B" Phase U Current Sensor Circuit High POBF5 Drive Motor "B" Phase V Current Sensor Circuit Range/Performance POBF6 Drive Motor "B" Phase V Current Sensor Circuit Range/Performance POBF7 Drive Motor "B" Phase V Current Sensor Circuit Low POBF8 Drive Motor "B" Phase V Current Sensor Circuit High POBF9 Drive Motor "B" Phase W Current Sensor Circuit Range/Performance POBFA Drive Motor "B" Phase W Current Sensor Circuit Range/Performance POBFB Drive Motor "B" Phase W Current Sensor Circuit Range/Performance POBFB Drive Motor "B" Phase W Current Sensor Circuit Range/Performance POBFB Drive Motor "B" Phase W Current Sensor Circuit High POBFD Drive Motor "B" Phase W Current Sensor Circuit High POBFD Drive Motor "B" Phase W Current Sensor Circuit High POBFD Drive Motor "B" Phase W Current Sensor Circuit High POBFD Drive Motor "B" Phase U-V-W Current Sensor Correlation POBFF Drive Motor "B" Phase U-V-W Current Sensor Correlation POBFF Drive Motor "A" Current POCOO Drive Motor "A" Current Low	P0BE9	Drive Motor "A" Phase V Current Sensor Circuit
POBEC Drive Motor "A" Phase V Current Sensor Circuit High POBED Drive Motor "A" Phase W Current Sensor Circuit Range/Performance POBEE Drive Motor "A" Phase W Current Sensor Circuit Range/Performance POBEF Drive Motor "A" Phase W Current Sensor Circuit Low POBFO Drive Motor "A" Phase W Current Sensor Circuit High POBF1 Drive Motor "B" Phase U Current Sensor Circuit POBF2 Drive Motor "B" Phase U Current Sensor Circuit Range/Performance POBF3 Drive Motor "B" Phase U Current Sensor Circuit Low POBF4 Drive Motor "B" Phase U Current Sensor Circuit High POBF5 Drive Motor "B" Phase V Current Sensor Circuit Range/Performance POBF6 Drive Motor "B" Phase V Current Sensor Circuit Range/Performance POBF7 Drive Motor "B" Phase V Current Sensor Circuit Low POBF8 Drive Motor "B" Phase V Current Sensor Circuit High POBF9 Drive Motor "B" Phase W Current Sensor Circuit High POBF9 Drive Motor "B" Phase W Current Sensor Circuit High POBFA Drive Motor "B" Phase W Current Sensor Circuit Low POBFB Drive Motor "B" Phase W Current Sensor Circuit Low POBFC Drive Motor "B" Phase W Current Sensor Circuit Low POBFC Drive Motor "B" Phase W Current Sensor Circuit High POBFD Drive Motor "B" Phase W Current Sensor Circuit High POBFD Drive Motor "B" Phase U-V-W Current Sensor Correlation POBFF Drive Motor "B" Phase U-V-W Current Sensor Correlation POBFF Drive Motor "A" Current POCOO Drive Motor "A" Current	P0BEA	Drive Motor "A" Phase V Current Sensor Circuit Range/Performance
POBED Drive Motor "A" Phase W Current Sensor Circuit  POBEE Drive Motor "A" Phase W Current Sensor Circuit Range/Performance  POBEF Drive Motor "A" Phase W Current Sensor Circuit Low  POBF0 Drive Motor "A" Phase W Current Sensor Circuit High  POBF1 Drive Motor "B" Phase U Current Sensor Circuit Range/Performance  POBF2 Drive Motor "B" Phase U Current Sensor Circuit Range/Performance  POBF3 Drive Motor "B" Phase U Current Sensor Circuit Low  POBF4 Drive Motor "B" Phase U Current Sensor Circuit High  POBF5 Drive Motor "B" Phase V Current Sensor Circuit Range/Performance  POBF6 Drive Motor "B" Phase V Current Sensor Circuit Range/Performance  POBF7 Drive Motor "B" Phase V Current Sensor Circuit Low  POBF8 Drive Motor "B" Phase V Current Sensor Circuit High  POBF9 Drive Motor "B" Phase W Current Sensor Circuit Range/Performance  POBFA Drive Motor "B" Phase W Current Sensor Circuit Range/Performance  POBFB Drive Motor "B" Phase W Current Sensor Circuit Low  POBFB Drive Motor "B" Phase W Current Sensor Circuit High  POBFD Drive Motor "B" Phase W Current Sensor Circuit Low  POBFC Drive Motor "B" Phase W Current Sensor Circuit High  POBFD Drive Motor "B" Phase U-V-W Current Sensor Correlation  POBFE Drive Motor "A" Phase U-V-W Current Sensor Correlation  POBFF Drive Motor "A" Current  POBFF Drive Motor "A" Current  POCO0 Drive Motor "A" Current Low	P0BEB	Drive Motor "A" Phase V Current Sensor Circuit Low
POBEE Drive Motor "A" Phase W Current Sensor Circuit Range/Performance  POBEF Drive Motor "A" Phase W Current Sensor Circuit Low  POBF0 Drive Motor "A" Phase W Current Sensor Circuit High  POBF1 Drive Motor "B" Phase U Current Sensor Circuit Range/Performance  POBF2 Drive Motor "B" Phase U Current Sensor Circuit Range/Performance  POBF3 Drive Motor "B" Phase U Current Sensor Circuit Low  POBF4 Drive Motor "B" Phase U Current Sensor Circuit High  POBF5 Drive Motor "B" Phase V Current Sensor Circuit Range/Performance  POBF6 Drive Motor "B" Phase V Current Sensor Circuit Range/Performance  POBF7 Drive Motor "B" Phase V Current Sensor Circuit Low  POBF8 Drive Motor "B" Phase V Current Sensor Circuit High  POBF9 Drive Motor "B" Phase W Current Sensor Circuit Range/Performance  POBFA Drive Motor "B" Phase W Current Sensor Circuit Range/Performance  POBFB Drive Motor "B" Phase W Current Sensor Circuit Low  POBFC Drive Motor "B" Phase W Current Sensor Circuit Low  POBFC Drive Motor "B" Phase W Current Sensor Circuit High  POBFD Drive Motor "B" Phase W Current Sensor Circuit High  POBFC Drive Motor "B" Phase W Current Sensor Correlation  POBFE Drive Motor "A" Phase U-V-W Current Sensor Correlation  POBFF Drive Motor "A" Current  POCO0 Drive Motor "A" Current Low	P0BEC	Drive Motor "A" Phase V Current Sensor Circuit High
POBEF Drive Motor "A" Phase W Current Sensor Circuit Low POBF0 Drive Motor "A" Phase W Current Sensor Circuit High POBF1 Drive Motor "B" Phase U Current Sensor Circuit POBF2 Drive Motor "B" Phase U Current Sensor Circuit Range/Performance POBF3 Drive Motor "B" Phase U Current Sensor Circuit Low POBF4 Drive Motor "B" Phase U Current Sensor Circuit High POBF5 Drive Motor "B" Phase V Current Sensor Circuit Range/Performance POBF6 Drive Motor "B" Phase V Current Sensor Circuit Range/Performance POBF7 Drive Motor "B" Phase V Current Sensor Circuit Low POBF8 Drive Motor "B" Phase V Current Sensor Circuit High POBF9 Drive Motor "B" Phase W Current Sensor Circuit Range/Performance POBFA Drive Motor "B" Phase W Current Sensor Circuit Range/Performance POBFB Drive Motor "B" Phase W Current Sensor Circuit Low POBFC Drive Motor "B" Phase W Current Sensor Circuit Low POBFC Drive Motor "B" Phase W Current Sensor Circuit High POBFD Drive Motor "B" Phase W Current Sensor Circuit High POBFD Drive Motor "A" Phase U-V-W Current Sensor Correlation POBFE Drive Motor "B" Phase U-V-W Current Sensor Correlation POBFF Drive Motor "A" Current POCO0 Drive Motor "A" Current Low	P0BED	Drive Motor "A" Phase W Current Sensor Circuit
POBF0 Drive Motor "A" Phase W Current Sensor Circuit High POBF1 Drive Motor "B" Phase U Current Sensor Circuit POBF2 Drive Motor "B" Phase U Current Sensor Circuit Range/Performance POBF3 Drive Motor "B" Phase U Current Sensor Circuit Low POBF4 Drive Motor "B" Phase U Current Sensor Circuit High POBF5 Drive Motor "B" Phase V Current Sensor Circuit Range/Performance POBF6 Drive Motor "B" Phase V Current Sensor Circuit Range/Performance POBF7 Drive Motor "B" Phase V Current Sensor Circuit Low POBF8 Drive Motor "B" Phase V Current Sensor Circuit High POBF9 Drive Motor "B" Phase W Current Sensor Circuit Range/Performance POBFA Drive Motor "B" Phase W Current Sensor Circuit Range/Performance POBFB Drive Motor "B" Phase W Current Sensor Circuit Low POBFC Drive Motor "B" Phase W Current Sensor Circuit High POBFD Drive Motor "B" Phase W Current Sensor Circuit High POBFD Drive Motor "B" Phase U-V-W Current Sensor Correlation POBFE Drive Motor "A" Phase U-V-W Current Sensor Correlation POBFF Drive Motor "A" Current POCO0 Drive Motor "A" Current Low	P0BEE	Drive Motor "A" Phase W Current Sensor Circuit Range/Performance
POBF1 Drive Motor "B" Phase U Current Sensor Circuit Range/Performance POBF3 Drive Motor "B" Phase U Current Sensor Circuit Low POBF4 Drive Motor "B" Phase U Current Sensor Circuit Low POBF5 Drive Motor "B" Phase U Current Sensor Circuit High POBF6 Drive Motor "B" Phase V Current Sensor Circuit Range/Performance POBF7 Drive Motor "B" Phase V Current Sensor Circuit Low POBF8 Drive Motor "B" Phase V Current Sensor Circuit High POBF9 Drive Motor "B" Phase W Current Sensor Circuit High POBF9 Drive Motor "B" Phase W Current Sensor Circuit Range/Performance POBFA Drive Motor "B" Phase W Current Sensor Circuit Range/Performance POBFB Drive Motor "B" Phase W Current Sensor Circuit Low POBFC Drive Motor "B" Phase W Current Sensor Circuit High POBFD Drive Motor "B" Phase W Current Sensor Circuit High POBFD Drive Motor "A" Phase U-V-W Current Sensor Correlation POBFF Drive Motor "A" Current POCO0 Drive Motor "A" Current Low	P0BEF	Drive Motor "A" Phase W Current Sensor Circuit Low
P0BF2 Drive Motor "B" Phase U Current Sensor Circuit Range/Performance P0BF3 Drive Motor "B" Phase U Current Sensor Circuit Low P0BF4 Drive Motor "B" Phase U Current Sensor Circuit High P0BF5 Drive Motor "B" Phase V Current Sensor Circuit P0BF6 Drive Motor "B" Phase V Current Sensor Circuit Range/Performance P0BF7 Drive Motor "B" Phase V Current Sensor Circuit Low P0BF8 Drive Motor "B" Phase V Current Sensor Circuit High P0BF9 Drive Motor "B" Phase W Current Sensor Circuit P0BFA Drive Motor "B" Phase W Current Sensor Circuit Range/Performance P0BFB Drive Motor "B" Phase W Current Sensor Circuit Low P0BFC Drive Motor "B" Phase W Current Sensor Circuit High P0BFD Drive Motor "B" Phase W Current Sensor Circuit High P0BFD Drive Motor "A" Phase U-V-W Current Sensor Correlation P0BFF Drive Motor "A" Current P0C00 Drive Motor "A" Current Low	P0BF0	Drive Motor "A" Phase W Current Sensor Circuit High
P0BF3 Drive Motor "B" Phase U Current Sensor Circuit Low P0BF4 Drive Motor "B" Phase U Current Sensor Circuit High P0BF5 Drive Motor "B" Phase V Current Sensor Circuit P0BF6 Drive Motor "B" Phase V Current Sensor Circuit Range/Performance P0BF7 Drive Motor "B" Phase V Current Sensor Circuit Low P0BF8 Drive Motor "B" Phase V Current Sensor Circuit High P0BF9 Drive Motor "B" Phase W Current Sensor Circuit Range/Performance P0BFA Drive Motor "B" Phase W Current Sensor Circuit Range/Performance P0BFB Drive Motor "B" Phase W Current Sensor Circuit Low P0BFC Drive Motor "B" Phase W Current Sensor Circuit High P0BFD Drive Motor "B" Phase W Current Sensor Circuit High P0BFD Drive Motor "A" Phase U-V-W Current Sensor Correlation P0BFF Drive Motor "A" Current P0C00 Drive Motor "A" Current Low	P0BF1	Drive Motor "B" Phase U Current Sensor Circuit
P0BF4 Drive Motor "B" Phase U Current Sensor Circuit High P0BF5 Drive Motor "B" Phase V Current Sensor Circuit P0BF6 Drive Motor "B" Phase V Current Sensor Circuit Range/Performance P0BF7 Drive Motor "B" Phase V Current Sensor Circuit Low P0BF8 Drive Motor "B" Phase V Current Sensor Circuit High P0BF9 Drive Motor "B" Phase W Current Sensor Circuit P0BFA Drive Motor "B" Phase W Current Sensor Circuit Range/Performance P0BFB Drive Motor "B" Phase W Current Sensor Circuit Low P0BFC Drive Motor "B" Phase W Current Sensor Circuit High P0BFD Drive Motor "B" Phase W Current Sensor Circuit High P0BFD Drive Motor "A" Phase U-V-W Current Sensor Correlation P0BFF Drive Motor "A" Current P0C00 Drive Motor "A" Current Low	P0BF2	Drive Motor "B" Phase U Current Sensor Circuit Range/Performance
POBF5 Drive Motor "B" Phase V Current Sensor Circuit Range/Performance POBF6 Drive Motor "B" Phase V Current Sensor Circuit Range/Performance POBF7 Drive Motor "B" Phase V Current Sensor Circuit Low POBF8 Drive Motor "B" Phase V Current Sensor Circuit High POBF9 Drive Motor "B" Phase W Current Sensor Circuit Range/Performance POBFA Drive Motor "B" Phase W Current Sensor Circuit Range/Performance POBFB Drive Motor "B" Phase W Current Sensor Circuit Low POBFC Drive Motor "B" Phase W Current Sensor Circuit High POBFD Drive Motor "A" Phase U-V-W Current Sensor Correlation POBFE Drive Motor "B" Phase U-V-W Current Sensor Correlation POBFF Drive Motor "A" Current POCO0 Drive Motor "A" Current Low	P0BF3	Drive Motor "B" Phase U Current Sensor Circuit Low
P0BF6 Drive Motor "B" Phase V Current Sensor Circuit Range/Performance P0BF7 Drive Motor "B" Phase V Current Sensor Circuit Low P0BF8 Drive Motor "B" Phase V Current Sensor Circuit High P0BF9 Drive Motor "B" Phase W Current Sensor Circuit Range/Performance P0BFA Drive Motor "B" Phase W Current Sensor Circuit Range/Performance P0BFB Drive Motor "B" Phase W Current Sensor Circuit Low P0BFC Drive Motor "B" Phase W Current Sensor Circuit High P0BFD Drive Motor "A" Phase U-V-W Current Sensor Correlation P0BFE Drive Motor "B" Phase U-V-W Current Sensor Correlation P0BFF Drive Motor "A" Current P0C00 Drive Motor "A" Current Low	P0BF4	Drive Motor "B" Phase U Current Sensor Circuit High
P0BF7 Drive Motor "B" Phase V Current Sensor Circuit Low P0BF8 Drive Motor "B" Phase V Current Sensor Circuit High P0BF9 Drive Motor "B" Phase W Current Sensor Circuit P0BFA Drive Motor "B" Phase W Current Sensor Circuit Range/Performance P0BFB Drive Motor "B" Phase W Current Sensor Circuit Low P0BFC Drive Motor "B" Phase W Current Sensor Circuit High P0BFD Drive Motor "A" Phase U-V-W Current Sensor Correlation P0BFE Drive Motor "B" Phase U-V-W Current Sensor Correlation P0BFF Drive Motor "A" Current P0C00 Drive Motor "A" Current Low	P0BF5	Drive Motor "B" Phase V Current Sensor Circuit
P0BF8 Drive Motor "B" Phase V Current Sensor Circuit High P0BF9 Drive Motor "B" Phase W Current Sensor Circuit P0BFA Drive Motor "B" Phase W Current Sensor Circuit Range/Performance P0BFB Drive Motor "B" Phase W Current Sensor Circuit Low P0BFC Drive Motor "B" Phase W Current Sensor Circuit High P0BFD Drive Motor "A" Phase U-V-W Current Sensor Correlation P0BFE Drive Motor "B" Phase U-V-W Current Sensor Correlation P0BFF Drive Motor "A" Current P0C00 Drive Motor "A" Current Low	P0BF6	Drive Motor "B" Phase V Current Sensor Circuit Range/Performance
P0BF9 Drive Motor "B" Phase W Current Sensor Circuit P0BFA Drive Motor "B" Phase W Current Sensor Circuit Range/Performance P0BFB Drive Motor "B" Phase W Current Sensor Circuit Low P0BFC Drive Motor "B" Phase W Current Sensor Circuit High P0BFD Drive Motor "A" Phase U-V-W Current Sensor Correlation P0BFE Drive Motor "B" Phase U-V-W Current Sensor Correlation P0BFF Drive Motor "A" Current P0C00 Drive Motor "A" Current Low	P0BF7	Drive Motor "B" Phase V Current Sensor Circuit Low
POBFA Drive Motor "B" Phase W Current Sensor Circuit Range/Performance  POBFB Drive Motor "B" Phase W Current Sensor Circuit Low  POBFC Drive Motor "B" Phase W Current Sensor Circuit High  POBFD Drive Motor "A" Phase U-V-W Current Sensor Correlation  POBFE Drive Motor "B" Phase U-V-W Current Sensor Correlation  POBFF Drive Motor "A" Current  POCO0 Drive Motor "A" Current Low	P0BF8	Drive Motor "B" Phase V Current Sensor Circuit High
POBFB Drive Motor "B" Phase W Current Sensor Circuit Low POBFC Drive Motor "B" Phase W Current Sensor Circuit High POBFD Drive Motor "A" Phase U-V-W Current Sensor Correlation POBFE Drive Motor "B" Phase U-V-W Current Sensor Correlation POBFF Drive Motor "A" Current POCO0 Drive Motor "A" Current Low	P0BF9	Drive Motor "B" Phase W Current Sensor Circuit
POBFC Drive Motor "B" Phase W Current Sensor Circuit High POBFD Drive Motor "A" Phase U-V-W Current Sensor Correlation POBFE Drive Motor "B" Phase U-V-W Current Sensor Correlation POBFF Drive Motor "A" Current POCO0 Drive Motor "A" Current Low	P0BFA	Drive Motor "B" Phase W Current Sensor Circuit Range/Performance
P0BFD Drive Motor "A" Phase U-V-W Current Sensor Correlation  P0BFE Drive Motor "B" Phase U-V-W Current Sensor Correlation  P0BFF Drive Motor "A" Current  P0C00 Drive Motor "A" Current Low	P0BFB	Drive Motor "B" Phase W Current Sensor Circuit Low
POBFE Drive Motor "B" Phase U-V-W Current Sensor Correlation  POBFF Drive Motor "A" Current  POC00 Drive Motor "A" Current Low	P0BFC	Drive Motor "B" Phase W Current Sensor Circuit High
P0BFF Drive Motor "A" Current P0C00 Drive Motor "A" Current Low	P0BFD	Drive Motor "A" Phase U-V-W Current Sensor Correlation
P0C00 Drive Motor "A" Current Low	P0BFE	Drive Motor "B" Phase U-V-W Current Sensor Correlation
	P0BFF	Drive Motor "A" Current
P0C01 Drive Motor "A" Current High	P0C00	Drive Motor "A" Current Low
	P0C01	Drive Motor "A" Current High

P0C02	Drive Motor "B" Current
P0C03	Drive Motor "B" Current Low
P0C04	Drive Motor "B" Current High
P0C05	Drive Motor "A" Phase U-V-W Circuit/Open
P0C06	Drive Motor "A" Phase U-V-W Circuit Low
P0C07	Drive Motor "A" Phase U-V-W Circuit High
P0C08	Drive Motor "B" Phase U-V-W Circuit/Open
P0C09	Drive Motor "B" Phase U-V-W Circuit Low
P0C0A	Drive Motor "B" Phase U-V-W Circuit High
P0C0B	Drive Motor "A" Inverter Power Supply Circuit/Open
P0C0C	Drive Motor "A" Inverter Power Supply Circuit Low
P0C0D	Drive Motor "A" Inverter Power Supply Circuit High
P0C0E	Drive Motor "B" Inverter Power Supply Circuit/Open
P0C0F	Drive Motor "B" Inverter Power Supply Circuit Low
P0C10	Drive Motor "B" Inverter Power Supply Circuit High
P0C11	Drive Motor "A" Inverter Phase U Over Temperature
P0C12	Drive Motor "A" Inverter Phase V Over Temperature
P0C13	Drive Motor "A" Inverter Phase W Over Temperature
P0C14	Drive Motor "B" Inverter Phase U Over Temperature
P0C15	Drive Motor "B" Inverter Phase V Over Temperature
P0C16	Drive Motor "B" Inverter Phase W Over Temperature
P0C17	Drive Motor "A" Position Sensor Not Learned
P0C18	Drive Motor "B" Position Sensor Not Learned
P0C19	Drive Motor "A" Torque Delivered Performance
P0C1A	Drive Motor "B" Torque Delivered Performance
P0C1B	Auxiliary Transmission Fluid Pump Control Module Internal Temperature Too High
P0C1C	Auxiliary Transmission Fluid Pump Control Module Internal Temperature Sensor
FUCIC	Circuit
P0C1D	Auxiliary Transmission Fluid Pump Control Module Internal Temperature Sensor
1 0010	Circuit Range/Performance
P0C1E	Auxiliary Transmission Fluid Pump Control Module Internal Temperature Sensor
1 0012	Circuit Low
P0C1F	Auxiliary Transmission Fluid Pump Control Module Internal Temperature Sensor
1 0011	Circuit High
P0C20	Auxiliary Transmission Fluid Pump Phase U-V-W Circuit/Open
P0C21	Auxiliary Transmission Fluid Pump Phase U-V-W Circuit Low
P0C22	Auxiliary Transmission Fluid Pump Phase U-V-W Circuit High
P0C23	Auxiliary Transmission Fluid Pump Control Module Circuit/Open

P0C24	Auxiliary Transmission Fluid Pump Control Module Circuit Low
P0C25	Auxiliary Transmission Fluid Pump Control Module Circuit High
P0C26	Auxiliary Transmission Fluid Pump Motor Current
P0C27	Auxiliary Transmission Fluid Pump Motor Current Low
P0C28	Auxiliary Transmission Fluid Pump Motor Current High
P0C29	Auxiliary Transmission Fluid Pump Driver Circuit Performance
P0C2A	Auxiliary Transmission Fluid Pump Motor Stalled
P0C2B	Auxiliary Transmission Fluid Pump Control Module Feedback Signal
P0C2C	Auxiliary Transmission Fluid Pump Control Module Feedback Signal Range/Performance
P0C2D	Auxiliary Transmission Fluid Pump Control Module Feedback Signal Low
P0C2E	Auxiliary Transmission Fluid Pump Control Module Feedback Signal High
P0C2F	Internal Control Module Drive Motor/Generator - Engine Speed Sensor Performance
P0C30	Hybrid Battery Pack State of Charge High
P0C31	Inverter "B" Cooling System Performance
P0C32	Hybrid Battery Cooling System Performance
P0C33	Hybrid Battery Temperature Sensor "F" Circuit
P0C34	Hybrid Battery Temperature Sensor "F" Circuit Range/Performance
P0C35	Hybrid Battery Temperature Sensor "F" Circuit Low
P0C36	Hybrid Battery Temperature Sensor "F" Circuit High
P0C37	Hybrid Battery Temperature Sensor "F" Circuit Intermittent/Erratic
P0C38	DC/DC Converter Temperature Sensor "A" Circuit
P0C39	DC/DC Converter Temperature Sensor "A" Range/Performance
P0C3A	DC/DC Converter Temperature Sensor "A" Low
P0C3B	DC/DC Converter Temperature Sensor "A" High
P0C3C	DC/DC Converter Temperature Sensor "A" Intermittent/Erratic
P0C3D	DC/DC Converter Temperature Sensor "B" Circuit
P0C3E	DC/DC Converter Temperature Sensor "B" Range/Performance
P0C3F	DC/DC Converter Temperature Sensor "B" Low
P0C40	DC/DC Converter Temperature Sensor "B" High
P0C41	DC/DC Converter Temperature Sensor "B" Intermittent/Erratic
P0C42	Hybrid Battery Pack Coolant Temperature Sensor Circuit
P0C43	Hybrid Battery Pack Coolant Temperature Sensor Circuit Range/Performance
P0C44	Hybrid Battery Pack Coolant Temperature Sensor Circuit Low
P0C45	Hybrid Battery Pack Coolant Temperature Sensor Circuit High
P0C46	Hybrid Battery Pack Coolant Temperature Sensor Circuit Intermittent/Erratic
P0C47	Hybrid Battery Pack Coolant Pump Control Circuit/Open

P0C48	Hybrid Battery Pack Coolant Pump Control Circuit Low
P0C49	Hybrid Battery Pack Coolant Pump Control Circuit High
P0C4A	Hybrid Battery Pack Coolant Pump Control Performance
P0C4B	Hybrid Battery Pack Coolant Pump Supply Voltage Circuit/Open
P0C4C	Hybrid Battery Pack Coolant Pump Supply Voltage Circuit Low
P0C4D	Hybrid Battery Pack Coolant Pump Supply Voltage Circuit High
P0C4E	Drive Motor "A" Position Exceeded Learning Limit
P0C4F	Drive Motor "B" Position Exceeded Learning Limit
P0C50	Drive Motor "A" Position Sensor Circuit "A"
P0C51	Drive Motor "A" Position Sensor Circuit "A" Range/Performance
P0C52	Drive Motor "A" Position Sensor Circuit "A" Low
P0C53	Drive Motor "A" Position Sensor Circuit "A" High
P0C54	Drive Motor "A" Position Sensor Circuit "A" Intermittent/Erratic
P0C55	Drive Motor "B" Position Sensor Circuit "A"
P0C56	Drive Motor "B" Position Sensor Circuit "A" Range/Performance
P0C57	Drive Motor "B" Position Sensor Circuit "A" Low
P0C58	Drive Motor "B" Position Sensor Circuit "A" High
P0C59	Drive Motor "B" Position Sensor Circuit "A" Intermittent/Erratic
P0C5A	Drive Motor "A" Position Sensor Circuit "B"
P0C5B	Drive Motor "A" Position Sensor Circuit "B" Range/Performance
P0C5C	Drive Motor "A" Position Sensor Circuit "B" Low
P0C5D	Drive Motor "A" Position Sensor Circuit "B" High
P0C5E	Drive Motor "A" Position Sensor Circuit "B" Intermittent/Erratic
P0C5F	Drive Motor "B" Position Sensor Circuit "B"
P0C60	Drive Motor "B" Position Sensor Circuit "B" Range/Performance
P0C61	Drive Motor "B" Position Sensor Circuit "B" Low
P0C62	Drive Motor "B" Position Sensor Circuit "B" High
P0C63	Drive Motor "B" Position Sensor Circuit "B" Intermittent/Erratic
P0C64	Generator Position Sensor Circuit "A"
P0C65	Generator Position Sensor Circuit "A" Range/Performance
P0C66	Generator Position Sensor Circuit "A" Low
P0C67	Generator Position Sensor Circuit "A" High
P0C68	Generator Position Sensor Circuit "A" Intermittent/Erratic
P0C69	Generator Position Sensor Circuit "B"
P0C6A	Generator Position Sensor Circuit "B" Range/Performance
P0C6B	Generator Position Sensor Circuit "B" Low
P0C6C	Generator Position Sensor Circuit "B" High
P0C6D	Generator Position Sensor Circuit "B" Intermittent/Erratic

P0C6E	Hybrid Battery Temperature Sensor "A"/"B" Correlation
P0C6F	Hybrid Battery Temperature Sensor "B"/"C" Correlation
P0C70	Hybrid Battery Temperature Sensor "C"/"D" Correlation
P0C71	Hybrid Battery Temperature Sensor "D"/"E" Correlation
P0C72	Hybrid Battery Temperature Sensor "E"/"F" Correlation
P0C73	Motor Electronics Coolant Pump "A" Control Performance
P0C74	Motor Electronics Coolant Pump "B" Control Performance
P0C75	Hybrid Battery System Discharge Time Too Short
P0C76	Hybrid Battery System Discharge Time Too Long
P0C77	Hybrid Battery System Precharge Time Too Short
P0C78	Hybrid Battery System Precharge Time Too Long
P0C79	Drive Motor "A" Inverter Voltage Too High
P0C7A	Drive Motor "B" Inverter Voltage Too High
P0C7B	Generator Inverter Voltage Too High
P0C7C	Hybrid Battery Temperature Sensor "G" Circuit
P0C7D	Hybrid Battery Temperature Sensor "G" Range/Performance
P0C7E	Hybrid Battery Temperature Sensor "G" Circuit Low
P0C7F	Hybrid Battery Temperature Sensor "G" Circuit High
P0C80	Hybrid Battery Temperature Sensor "G" Circuit Intermittent/Erratic
P0C81	Hybrid Battery Temperature Sensor "H" Circuit
P0C82	Hybrid Battery Temperature Sensor "H" Range/Performance
P0C83	Hybrid Battery Temperature Sensor "H" Circuit Low
P0C84	Hybrid Battery Temperature Sensor "H" Circuit High
P0C85	Hybrid Battery Temperature Sensor "H" Circuit Intermittent/Erratic
P0C86	Hybrid Battery Temperature Sensor "F"/"G" Correlation
P0C87	Hybrid Battery Temperature Sensor "G"/"H" Correlation
P1000	Manufacturer Controlled DTC
P2000	NOx Adsorber Efficiency Below Threshold Bank 1
P2001	NOx Adsorber Efficiency Below Threshold Bank 2
P2002	Diesel Particulate Filter Efficiency Below Threshold Bank 1
P2003	Diesel Particulate Filter Efficiency Below Threshold Bank 2
P2004	Intake Manifold Runner Control Stuck Open Bank 1
P2005	Intake Manifold Runner Control Stuck Open Bank 2
P2006	Intake Manifold Runner Control Stuck Closed Bank 1
P2007	Intake Manifold Runner Control Stuck Closed Bank 2
P2008	Intake Manifold Runner Control Circuit/Open Bank 1
P2009	Intake Manifold Runner Control Circuit Low Bank 1
P200A	Intake Manifold Runner Performance Bank 1

P200B	Intake Manifold Runner Performance Bank 2
P200C	Diesel Particulate Filter Over Temperature Bank 1
P200D	Diesel Particulate Filter Over Temperature Bank 2
P200E	Catalyst System Over Temperature Bank 1
P200F	Catalyst System Over Temperature Bank 2
P2010	Intake Manifold Runner Control Circuit High Bank 1
P2011	Intake Manifold Runner Control Circuit/Open Bank 2
P2012	Intake Manifold Runner Control Circuit Low Bank 2
P2013	Intake Manifold Runner Control Circuit High Bank 2
P2014	Intake Manifold Runner Position Sensor/Switch Circuit Bank 1
P2015	Intake Manifold Runner Position Sensor/Switch Circuit Range/Performance Bank 1
P2016	Intake Manifold Runner Position Sensor/Switch Circuit Low Bank 1
P2017	Intake Manifold Runner Position Sensor/Switch Circuit High Bank 1
P2018	Intake Manifold Runner Position Sensor/Switch Circuit Intermittent Bank 1
P2019	Intake Manifold Runner Position Sensor/Switch Circuit Bank 2
P201A	Reductant Injection Valve Circuit Range/Performance Bank 2 Unit 1
P2020	Intake Manifold Runner Position Sensor/Switch Circuit Range/Performance Bank 2
P2021	Intake Manifold Runner Position Sensor/Switch Circuit Low Bank 2
P2022	Intake Manifold Runner Position Sensor/Switch Circuit High Bank 2
P2023	Intake Manifold Runner Position Sensor/Switch Circuit Intermittent Bank 2
P2024	Evaporative Emissions (EVAP) Fuel Vapor Temperature Sensor Circuit
P2025	Evaporative Emissions (EVAP) Fuel Vapor Temperature Sensor Performance
P2026	Evaporative Emissions (EVAP) Fuel Vapor Temperature Sensor Circuit Low Voltage
P2027	Evaporative Emissions (EVAP) Fuel Vapor Temperature Sensor Circuit High Voltage
D2028	Evaporative Emissions (EVAP) Fuel Vapor Temperature Sensor Circuit
P2028	Intermittent
P2029	Fuel Fired Heater Disabled
P202A	Reductant Tank Heater Control Circuit/Open
P202B	Reductant Tank Heater Control Circuit Low
P202C	Reductant Tank Heater Control Circuit High
P202D	Reductant Leakage
P202E	Reductant Injection Valve Circuit Range/Performance Bank 1 Unit 1
P202F	Reductant/Regeneration Supply Control Circuit Range/Performance
P2030	Fuel Fired Heater Performance

P2031	Exhaust Gas Temperature Sensor Circuit Bank 1 Sensor 2
P2032	Exhaust Gas Temperature Sensor Circuit Low Bank 1 Sensor 2
P2033	Exhaust Gas Temperature Sensor Circuit High Bank 1 Sensor 2
P2034	Exhaust Gas Temperature Sensor Circuit Bank 2 Sensor 2
P2035	Exhaust Gas Temperature Sensor Circuit Low Bank 2 Sensor 2
P2036	Exhaust Gas Temperature Sensor Circuit High Bank 2 Sensor 2
P2037	Reductant Injection Air Pressure Sensor "A" Circuit
P2038	Reductant Injection Air Pressure Sensor "A" Circuit Range/Performance
P2039	Reductant Injection Air Pressure Sensor "A" Circuit Low
P203A	Reductant Level Sensor Circuit
P203B	Reductant Level Sensor Circuit Range/Performance
P203C	Reductant Level Sensor Circuit Low
P203D	Reductant Level Sensor Circuit High
P203E	Reductant Level Sensor Circuit Intermittent/Erratic
P203F	Reductant Level Too Low
P2040	Reductant Injection Air Pressure Sensor "A" Circuit High
P2041	Reductant Injection Air Pressure Sensor "A" Circuit Intermittent
P2042	Reductant Temperature Sensor Circuit
P2043	Reductant Temperature Sensor Circuit Range/Performance
P2044	Reductant Temperature Sensor Circuit Low
P2045	Reductant Temperature Sensor Circuit High
P2046	Reductant Temperature Sensor Circuit Intermittent
P2047	Reductant Injection Valve Circuit/Open Bank 1 Unit 1
P2048	Reductant Injection Valve Circuit Low Bank 1 Unit 1
P2049	Reductant Injection Valve Circuit High Bank 1 Unit 1
P204A	Reductant Pressure Sensor Circuit
P204B	Reductant Pressure Sensor Circuit Range/Performance
P204C	Reductant Pressure Sensor Circuit Low
P204D	Reductant Pressure Sensor Circuit High
P204E	Reductant Pressure Sensor Circuit Intermittent/Erratic
P204F	Reductant System Performance Bank 1
P2050	Reductant Injection Valve Circuit/Open Bank 2 Unit 1
P2051	Reductant Injection Valve Circuit Low Bank 2 Unit 1
P2052	Reductant Injection Valve Circuit High Bank 2 Unit 1
P2053	Reductant Injection Valve Circuit/Open Bank 1 Unit 2
P2054	Reductant Injection Valve Circuit Low Bank 1 Unit 2
P2055	Reductant Injection Valve Circuit High Bank 1 Unit 2
P2056	Reductant Injection Valve Circuit/Open Bank 2 Unit 2

P2057 Reductant Injection Valve Circuit Low Bank 2 Unit 2 P2058 Reductant Injection Valve Circuit High Bank 2 Unit 2 P2059 Reductant Injection Valve Circuit High Bank 2 Unit 2 P205A Reductant Tank Temperature Sensor Circuit P205B Reductant Tank Temperature Sensor Circuit Range/Performance P205C Reductant Tank Temperature Sensor Circuit Low P205D Reductant Tank Temperature Sensor Circuit High P205E Reductant Tank Temperature Sensor Circuit High P205E Reductant System Performance Bank 2 P2060 Reductant System Performance Bank 2 P2061 Reductant Injection Air Pump Control Circuit Low P2061 Reductant Negeneration Supply Control Circuit/Open P2062 Reductant/Regeneration Supply Control Circuit/Open P2063 Reductant/Regeneration Supply Control Circuit High P2064 Reductant/Regeneration Supply Control Circuit High P2065 Fuel Level Sensor "B" Circuit P2066 Fuel Level Sensor "B" Circuit Low P2067 Fuel Level Sensor "B" Circuit Low P2068 Fuel Level Sensor "B" Circuit Low P2069 Fuel Level Sensor "B" Circuit Intermittent P2060 Fuel Level Sensor "B" Circuit High P2061 Reductant Quality Sensor Circuit Range/Performance P2062 Reductant Quality Sensor Circuit Range/Performance P2064 Reductant Quality Sensor Circuit Low P2065 Reductant Quality Sensor Circuit Low P2066 Reductant Quality Sensor Circuit Low P2067 Intake Manifold Tuning (IMT) Valve Stuck Open Bank 2 P2068 P2069 Reductant Quality Sensor Circuit High P2061 Intake Manifold Tuning (IMT) Valve Stuck Closed Bank 2 P2071 Intake Manifold Tuning (IMT) Valve Stuck Closed Bank 1 P2072 Throttle Actuator Control System - Ice Blockage P2073 Manifold Absolute Pressure/Mass Air Flow - Throttle Position Correlation at Idle P2074 Manifold Absolute Pressure/Mass Air Flow - Throttle Position Correlation at Higher Load P2075 Intake Manifold Tuning (IMT) Valve Position Sensor/Switch Circuit Bank 1 P2076 Intake Manifold Tuning (IMT) Valve Position Sensor/Switch Circuit Low Bank 1 P2077 Intake Manifold Tuning (IMT) Valve Position Sensor/Switch Circuit Low Bank 1 P2078 Intake Manifold Tuning (I	Dooss	Bullion of Liver and Market Market Company of the C
P2059 Reductant Injection Air Pump Control Circuit/Open P205A Reductant Tank Temperature Sensor Circuit P205B Reductant Tank Temperature Sensor Circuit Range/Performance P205C Reductant Tank Temperature Sensor Circuit Low P205D Reductant Tank Temperature Sensor Circuit High P205E Reductant Tank Temperature Sensor Circuit High P205F Reductant Tank Temperature Sensor Circuit Intermittent/Erratic P205F Reductant System Performance Bank 2 P2060 Reductant Injection Air Pump Control Circuit Low P2061 Reductant Injection Air Pump Control Circuit High P2062 Reductant/Regeneration Supply Control Circuit High P2063 Reductant/Regeneration Supply Control Circuit Low P2064 Reductant/Regeneration Supply Control Circuit High P2065 Fuel Level Sensor "B" Circuit P2066 Fuel Level Sensor "B" Circuit Low P2067 Fuel Level Sensor "B" Circuit Low P2068 Fuel Level Sensor "B" Circuit High P2069 Fuel Level Sensor "B" Circuit Intermittent P2069 Fuel Level Sensor "B" Circuit Intermittent P2060 Reductant Quality Sensor Circuit Range/Performance P2060 Reductant Quality Sensor Circuit Low P2061 Reductant Quality Sensor Circuit Low P2062 Reductant Quality Sensor Circuit High P2063 Reductant Quality Sensor Circuit High P2064 Reductant Quality Sensor Circuit High P2065 Reductant Quality Sensor Circuit High P2066 Reductant Quality Sensor Circuit High P2067 Reductant Quality Sensor Circuit High P2068 Reductant Quality Sensor Circuit High P2070 Intake Manifold Tuning (IMT) Valve Stuck Open Bank 2 P2071 Intake Manifold Tuning (IMT) Valve Stuck Closed Bank 2 P2072 Throttle Actuator Control System - Ice Blockage P2073 Manifold Absolute Pressure/Mass Air Flow - Throttle Position Correlation at Idle P2074 Manifold Absolute Pressure/Mass Air Flow - Throttle Position Correlation at Higher Load P2075 Intake Manifold Tuning (IMT) Valve Position Sensor/Switch Circuit Bank 1 Intake Manifold Tuning (IMT) Valve Position Sensor/Switch Circuit Low Bank 1 P2077 Intake Manifold Tuning (IMT) Valve Position Sensor/Switch Circuit Low Bank 1 P2079 Intake Manifold Tuni	P2057	Reductant Injection Valve Circuit Low Bank 2 Unit 2
P205A Reductant Tank Temperature Sensor Circuit P205B Reductant Tank Temperature Sensor Circuit Low P205C Reductant Tank Temperature Sensor Circuit Low P205D Reductant Tank Temperature Sensor Circuit High P205E Reductant Tank Temperature Sensor Circuit High P205E Reductant System Performance Bank 2 P2060 Reductant System Performance Bank 2 P2061 Reductant Injection Air Pump Control Circuit Low P2061 Reductant Injection Air Pump Control Circuit High P2062 Reductant/Regeneration Supply Control Circuit Low P2063 Reductant/Regeneration Supply Control Circuit Low P2064 Reductant/Regeneration Supply Control Circuit High P2065 Fuel Level Sensor "B" Circuit P2066 Fuel Level Sensor "B" Circuit P2066 Fuel Level Sensor "B" Circuit Low P2067 Fuel Level Sensor "B" Circuit Low P2068 Fuel Level Sensor "B" Circuit Intermittent P2069 Fuel Level Sensor "B" Circuit Intermittent P2069 Fuel Level Sensor "Circuit Intermittent P2060 Reductant Quality Sensor Circuit Range/Performance P206C Reductant Quality Sensor Circuit Low P206D Reductant Quality Sensor Circuit High P206E Intake Manifold Tuning (IMT) Valve Stuck Open Bank 2 P2070 Intake Manifold Tuning (IMT) Valve Stuck Closed Bank 1 P2071 Intake Manifold Tuning (IMT) Valve Stuck Closed Bank 1 P2072 Throttle Actuator Control System - Ice Blockage P2073 Manifold Absolute Pressure/Mass Air Flow - Throttle Position Correlation at Higher Load P2074 Intake Manifold Tuning (IMT) Valve Position Sensor/Switch Circuit Bank 1 P2075 Intake Manifold Tuning (IMT) Valve Position Sensor/Switch Circuit Bank 1 P2076 Range/Performance Bank 1 P2077 Intake Manifold Tuning (IMT) Valve Position Sensor/Switch Circuit Low Bank 1 P2078 Intake Manifold Tuning (IMT) Valve Position Sensor/Switch Circuit High Bank		
P205B Reductant Tank Temperature Sensor Circuit Range/Performance P205C Reductant Tank Temperature Sensor Circuit Low P205D Reductant Tank Temperature Sensor Circuit High P205E Reductant Tank Temperature Sensor Circuit Intermittent/Erratic P205F Reductant System Performance Bank 2 P2060 Reductant Injection Air Pump Control Circuit Low P2061 Reductant Injection Air Pump Control Circuit High P2062 Reductant/Regeneration Supply Control Circuit High P2063 Reductant/Regeneration Supply Control Circuit Low P2064 Reductant/Regeneration Supply Control Circuit High P2065 Fuel Level Sensor "B" Circuit P2066 Fuel Level Sensor "B" Circuit P2067 Fuel Level Sensor "B" Circuit Low P2068 Fuel Level Sensor "B" Circuit Low P2069 Fuel Level Sensor "B" Circuit Intermittent P206A Reductant Quality Sensor Circuit P206B Reductant Quality Sensor Circuit Range/Performance P206C Reductant Quality Sensor Circuit Low P206B Reductant Quality Sensor Circuit Low P206C Reductant Quality Sensor Circuit High P206E Intake Manifold Tuning (IMT) Valve Stuck Open Bank 2 P206F Intake Manifold Tuning (IMT) Valve Stuck Open Bank 1 P2071 Intake Manifold Tuning (IMT) Valve Stuck Closed Bank 1 P2072 Throttle Actuator Control System - Ice Blockage P2073 Manifold Absolute Pressure/Mass Air Flow - Throttle Position Correlation at Idle P2074 Intake Manifold Tuning (IMT) Valve Stuck Closed Bank 1 P2075 Intake Manifold Tuning (IMT) Valve Position Sensor/Switch Circuit Bank 1 P2076 Intake Manifold Tuning (IMT) Valve Position Sensor/Switch Circuit Bank 1 P2077 Intake Manifold Tuning (IMT) Valve Position Sensor/Switch Circuit Bank 1 P2078 Intake Manifold Tuning (IMT) Valve Position Sensor/Switch Circuit Bank 1 P2079 Intake Manifold Tuning (IMT) Valve Position Sensor/Switch Circuit Bank 1 P2079 Intake Manifold Tuning (IMT) Valve Position Sensor/Switch Circuit High Bank 1 P2070 Intake Manifold Tuning (IMT) Valve Position Sensor/Switch Circuit Intermittent		· · · · · · · · · · · · · · · · · · ·
P205C Reductant Tank Temperature Sensor Circuit Low P205D Reductant Tank Temperature Sensor Circuit High P205E Reductant Tank Temperature Sensor Circuit Intermittent/Erratic P205F Reductant System Performance Bank 2 P2060 Reductant Injection Air Pump Control Circuit Low P2061 Reductant Injection Air Pump Control Circuit High P2062 Reductant/Regeneration Supply Control Circuit/Open P2063 Reductant/Regeneration Supply Control Circuit Low P2064 Reductant/Regeneration Supply Control Circuit High P2065 Fuel Level Sensor 'B'' Circuit P2066 Fuel Level Sensor 'B'' Circuit P2066 Fuel Level Sensor 'B'' Circuit Low P2067 Fuel Level Sensor 'B'' Circuit Low P2068 Fuel Level Sensor 'B'' Circuit High P2069 Fuel Level Sensor 'B'' Circuit Intermittent P2060 Reductant Quality Sensor Circuit P2061 Reductant Quality Sensor Circuit Range/Performance P2062 Reductant Quality Sensor Circuit Low P206B Reductant Quality Sensor Circuit Low P206B Reductant Quality Sensor Circuit Low P206C Reductant Quality Sensor Circuit High P206E Intake Manifold Tuning (IMT) Valve Stuck Open Bank 2 P206F Intake Manifold Tuning (IMT) Valve Stuck Closed Bank 2 P2070 Intake Manifold Tuning (IMT) Valve Stuck Closed Bank 1 P2071 Intake Manifold Tuning (IMT) Valve Stuck Closed Bank 1 P2072 Throttle Actuator Control System - Ice Blockage P2073 Manifold Absolute Pressure/Mass Air Flow - Throttle Position Correlation at Higher Load P2076 Intake Manifold Tuning (IMT) Valve Position Sensor/Switch Circuit Bank 1 P2076 Intake Manifold Tuning (IMT) Valve Position Sensor/Switch Circuit Bank 1 P2076 Intake Manifold Tuning (IMT) Valve Position Sensor/Switch Circuit Bank 1 P2077 Intake Manifold Tuning (IMT) Valve Position Sensor/Switch Circuit Bank 1 P2078 Intake Manifold Tuning (IMT) Valve Position Sensor/Switch Circuit High Bank 1 P2079 Intake Manifold Tuning (IMT) Valve Position Sensor/Switch Circuit Intermittent		·
P205D Reductant Tank Temperature Sensor Circuit High P205E Reductant Tank Temperature Sensor Circuit Intermittent/Erratic P205F Reductant System Performance Bank 2 P2060 Reductant Injection Air Pump Control Circuit Low P2061 Reductant Injection Air Pump Control Circuit High P2062 Reductant/Regeneration Supply Control Circuit High P2063 Reductant/Regeneration Supply Control Circuit Low P2064 Reductant/Regeneration Supply Control Circuit High P2065 Fuel Level Sensor "B" Circuit P2066 Fuel Level Sensor "B" Circuit Low P2067 Fuel Level Sensor "B" Circuit Low P2068 Fuel Level Sensor "B" Circuit High P2069 Fuel Level Sensor "B" Circuit High P2069 Fuel Level Sensor "B" Circuit Intermittent P206A Reductant Quality Sensor Circuit Range/Performance P206C Reductant Quality Sensor Circuit Low P206B Reductant Quality Sensor Circuit Low P206C Reductant Quality Sensor Circuit Low P206D Reductant Quality Sensor Circuit High P206E Intake Manifold Tuning (IMT) Valve Stuck Open Bank 2 P206C Intake Manifold Tuning (IMT) Valve Stuck Open Bank 2 P2070 Intake Manifold Tuning (IMT) Valve Stuck Closed Bank 2 P2071 Intake Manifold Tuning (IMT) Valve Stuck Closed Bank 1 P2072 Throttle Actuator Control System - Ice Blockage P2073 Manifold Absolute Pressure/Mass Air Flow - Throttle Position Correlation at Idle Manifold Absolute Pressure/Mass Air Flow - Throttle Position Correlation at Higher Load  P2076 Intake Manifold Tuning (IMT) Valve Position Sensor/Switch Circuit Bank 1 Intake Manifold Tuning (IMT) Valve Position Sensor/Switch Circuit Bank 1 P2076 Intake Manifold Tuning (IMT) Valve Position Sensor/Switch Circuit Bank 1 P2077 Intake Manifold Tuning (IMT) Valve Position Sensor/Switch Circuit High Bank 1 P2078 Intake Manifold Tuning (IMT) Valve Position Sensor/Switch Circuit Intermittent		Reductant Tank Temperature Sensor Circuit Range/Performance
P205E Reductant Tank Temperature Sensor Circuit Intermittent/Erratic P205F Reductant System Performance Bank 2 P2060 Reductant Injection Air Pump Control Circuit Low P2061 Reductant Injection Air Pump Control Circuit High P2062 Reductant/Regeneration Supply Control Circuit Low P2063 Reductant/Regeneration Supply Control Circuit Low P2064 Reductant/Regeneration Supply Control Circuit High P2065 Fuel Level Sensor "B" Circuit P2066 Fuel Level Sensor "B" Performance P2067 Fuel Level Sensor "B" Circuit Low P2068 Fuel Level Sensor "B" Circuit Low P2068 Fuel Level Sensor "B" Circuit Intermittent P206A Reductant Quality Sensor Circuit Intermittent P206A Reductant Quality Sensor Circuit Range/Performance P206C Reductant Quality Sensor Circuit Low P206B Reductant Quality Sensor Circuit High P206B Reductant Quality Sensor Circuit High P206C Reductant Quality Sensor Circuit High P206D Reductant Quality Sensor Circuit High P206E Intake Manifold Tuning (IMT) Valve Stuck Open Bank 2 P206F Intake Manifold Tuning (IMT) Valve Stuck Closed Bank 2 P2070 Intake Manifold Tuning (IMT) Valve Stuck Closed Bank 1 P2071 Intake Manifold Tuning (IMT) Valve Stuck Closed Bank 1 P2072 Throttle Actuator Control System - Ice Blockage P2073 Manifold Absolute Pressure/Mass Air Flow - Throttle Position Correlation at Idle P2074 Manifold Absolute Pressure/Mass Air Flow - Throttle Position Correlation at Higher Load P2075 Intake Manifold Tuning (IMT) Valve Position Sensor/Switch Circuit Bank 1 P2076 Intake Manifold Tuning (IMT) Valve Position Sensor/Switch Circuit Bank 1 P2077 Intake Manifold Tuning (IMT) Valve Position Sensor/Switch Circuit Bank 1 P2078 Intake Manifold Tuning (IMT) Valve Position Sensor/Switch Circuit High Bank 1 Intake Manifold Tuning (IMT) Valve Position Sensor/Switch Circuit High Bank 1 Intake Manifold Tuning (IMT) Valve Position Sensor/Switch Circuit Intermittent	P205C	Reductant Tank Temperature Sensor Circuit Low
P205F Reductant System Performance Bank 2 P2060 Reductant Injection Air Pump Control Circuit Low P2061 Reductant Injection Air Pump Control Circuit High P2062 Reductant/Regeneration Supply Control Circuit Low P2063 Reductant/Regeneration Supply Control Circuit Low P2064 Reductant/Regeneration Supply Control Circuit High P2065 Fuel Level Sensor "B" Circuit P2066 Fuel Level Sensor "B" Performance P2067 Fuel Level Sensor "B" Circuit Low P2068 Fuel Level Sensor "B" Circuit High P2069 Fuel Level Sensor "B" Circuit High P2060 Fuel Level Sensor "B" Circuit High P2060 Reductant Quality Sensor Circuit High P2061 Reductant Quality Sensor Circuit Range/Performance P2062 Reductant Quality Sensor Circuit Low P2063 Reductant Quality Sensor Circuit Low P2064 Reductant Quality Sensor Circuit High P2065 Reductant Quality Sensor Circuit High P2066 Intake Manifold Tuning (IMT) Valve Stuck Open Bank 2 P2067 Intake Manifold Tuning (IMT) Valve Stuck Closed Bank 2 P2070 Intake Manifold Tuning (IMT) Valve Stuck Closed Bank 1 P2071 Intake Manifold Tuning (IMT) Valve Stuck Closed Bank 1 P2072 Throttle Actuator Control System - Ice Blockage P2073 Manifold Absolute Pressure/Mass Air Flow - Throttle Position Correlation at Idle P2074 Manifold Absolute Pressure/Mass Air Flow - Throttle Position Correlation at Higher Load P2075 Intake Manifold Tuning (IMT) Valve Position Sensor/Switch Circuit Bank 1 P2076 Intake Manifold Tuning (IMT) Valve Position Sensor/Switch Circuit Bank 1 P2077 Intake Manifold Tuning (IMT) Valve Position Sensor/Switch Circuit Bank 1 P2078 Intake Manifold Tuning (IMT) Valve Position Sensor/Switch Circuit High Bank 1 P2078 Intake Manifold Tuning (IMT) Valve Position Sensor/Switch Circuit High Bank 1 Intake Manifold Tuning (IMT) Valve Position Sensor/Switch Circuit Intermittent	P205D	Reductant Tank Temperature Sensor Circuit High
P2060 Reductant Injection Air Pump Control Circuit Low P2061 Reductant Injection Air Pump Control Circuit High P2062 Reductant/Regeneration Supply Control Circuit/Open P2063 Reductant/Regeneration Supply Control Circuit Low P2064 Reductant/Regeneration Supply Control Circuit Low P2065 Fuel Level Sensor "B" Circuit P2066 Fuel Level Sensor "B" Circuit P2067 Fuel Level Sensor "B" Circuit Low P2068 Fuel Level Sensor "B" Circuit High P2069 Fuel Level Sensor "B" Circuit High P2069 Fuel Level Sensor "B" Circuit High P2060 Reductant Quality Sensor Circuit P206A Reductant Quality Sensor Circuit P206B Reductant Quality Sensor Circuit Range/Performance P206C Reductant Quality Sensor Circuit Low P206D Reductant Quality Sensor Circuit High P206E Intake Manifold Tuning (IMT) Valve Stuck Open Bank 2 P2070 Intake Manifold Tuning (IMT) Valve Stuck Open Bank 1 P2071 Intake Manifold Tuning (IMT) Valve Stuck Closed Bank 1 P2072 Throttle Actuator Control System - Ice Blockage P2073 Manifold Absolute Pressure/Mass Air Flow - Throttle Position Correlation at Idle P2074 Manifold Absolute Pressure/Mass Air Flow - Throttle Position Correlation at Higher Load P2075 Intake Manifold Tuning (IMT) Valve Position Sensor/Switch Circuit Bank 1 P2076 Intake Manifold Tuning (IMT) Valve Position Sensor/Switch Circuit Bank 1 P2077 Intake Manifold Tuning (IMT) Valve Position Sensor/Switch Circuit Bank 1 P2078 Intake Manifold Tuning (IMT) Valve Position Sensor/Switch Circuit High Bank 1 P2079 Intake Manifold Tuning (IMT) Valve Position Sensor/Switch Circuit High Bank 1 P2079 Intake Manifold Tuning (IMT) Valve Position Sensor/Switch Circuit Low Bank 1 P2079 Intake Manifold Tuning (IMT) Valve Position Sensor/Switch Circuit Low Bank 1 P2079 Intake Manifold Tuning (IMT) Valve Position Sensor/Switch Circuit Light Bank 1 P2079 Intake Manifold Tuning (IMT) Valve Position Sensor/Switch Circuit Intermittent	P205E	Reductant Tank Temperature Sensor Circuit Intermittent/Erratic
P2061 Reductant Injection Air Pump Control Circuit High P2062 Reductant/Regeneration Supply Control Circuit/Open P2063 Reductant/Regeneration Supply Control Circuit Low P2064 Reductant/Regeneration Supply Control Circuit High P2065 Fuel Level Sensor "B" Circuit P2066 Fuel Level Sensor "B" Circuit P2067 Fuel Level Sensor "B" Circuit Low P2068 Fuel Level Sensor "B" Circuit Low P2069 Fuel Level Sensor "B" Circuit High P2069 Fuel Level Sensor "B" Circuit High P2060 Reductant Quality Sensor Circuit P206A Reductant Quality Sensor Circuit P206B Reductant Quality Sensor Circuit Range/Performance P206C Reductant Quality Sensor Circuit Low P206D Reductant Quality Sensor Circuit High P206E Intake Manifold Tuning (IMT) Valve Stuck Open Bank 2 P2070 Intake Manifold Tuning (IMT) Valve Stuck Open Bank 1 P2071 Intake Manifold Tuning (IMT) Valve Stuck Closed Bank 1 P2072 Throttle Actuator Control System - Ice Blockage P2073 Manifold Absolute Pressure/Mass Air Flow - Throttle Position Correlation at Idle P2074 Manifold Absolute Pressure/Mass Air Flow - Throttle Position Correlation at Higher Load P2075 Intake Manifold Tuning (IMT) Valve Position Sensor/Switch Circuit Bank 1 P2076 Intake Manifold Tuning (IMT) Valve Position Sensor/Switch Circuit Bank 1 P2077 Intake Manifold Tuning (IMT) Valve Position Sensor/Switch Circuit Bank 1 P2078 Intake Manifold Tuning (IMT) Valve Position Sensor/Switch Circuit High Bank 1 P2079 Intake Manifold Tuning (IMT) Valve Position Sensor/Switch Circuit High Bank 1 P2079 Intake Manifold Tuning (IMT) Valve Position Sensor/Switch Circuit Low Bank 1 P2079 Intake Manifold Tuning (IMT) Valve Position Sensor/Switch Circuit High Bank 1 P2079 Intake Manifold Tuning (IMT) Valve Position Sensor/Switch Circuit High Bank 1 P2079 Intake Manifold Tuning (IMT) Valve Position Sensor/Switch Circuit Intermittent	P205F	Reductant System Performance Bank 2
P2062 Reductant/Regeneration Supply Control Circuit/Open P2063 Reductant/Regeneration Supply Control Circuit Low P2064 Reductant/Regeneration Supply Control Circuit High P2065 Fuel Level Sensor "B" Circuit P2066 Fuel Level Sensor "B" Performance P2067 Fuel Level Sensor "B" Circuit Low P2068 Fuel Level Sensor "B" Circuit High P2069 Fuel Level Sensor "B" Circuit High P2069 Fuel Level Sensor "B" Circuit Intermittent P2060 Reductant Quality Sensor Circuit Intermittent P2060 Reductant Quality Sensor Circuit Range/Performance P2060 Reductant Quality Sensor Circuit Low P2060 Reductant Quality Sensor Circuit High P2061 Intake Manifold Tuning (IMT) Valve Stuck Open Bank 2 P2062 Intake Manifold Tuning (IMT) Valve Stuck Closed Bank 2 P2070 Intake Manifold Tuning (IMT) Valve Stuck Closed Bank 1 P2071 Intake Manifold Tuning (IMT) Valve Stuck Closed Bank 1 P2072 Throttle Actuator Control System - Ice Blockage P2073 Manifold Absolute Pressure/Mass Air Flow - Throttle Position Correlation at Idle P2074 Manifold Absolute Pressure/Mass Air Flow - Throttle Position Correlation at Higher Load P2075 Intake Manifold Tuning (IMT) Valve Position Sensor/Switch Circuit Bank 1 P2076 Intake Manifold Tuning (IMT) Valve Position Sensor/Switch Circuit Range/Performance Bank 1 P2077 Intake Manifold Tuning (IMT) Valve Position Sensor/Switch Circuit High Bank 1 P2078 Intake Manifold Tuning (IMT) Valve Position Sensor/Switch Circuit High Bank 1 P2079 Intake Manifold Tuning (IMT) Valve Position Sensor/Switch Circuit High Bank 1 P2079 Intake Manifold Tuning (IMT) Valve Position Sensor/Switch Circuit High Bank 1 P2079 Intake Manifold Tuning (IMT) Valve Position Sensor/Switch Circuit High Bank 1 P2079 Intake Manifold Tuning (IMT) Valve Position Sensor/Switch Circuit Intermittent	P2060	Reductant Injection Air Pump Control Circuit Low
P2063 Reductant/Regeneration Supply Control Circuit Low P2064 Reductant/Regeneration Supply Control Circuit High P2065 Fuel Level Sensor "B" Circuit P2066 Fuel Level Sensor "B" Performance P2067 Fuel Level Sensor "B" Circuit Low P2068 Fuel Level Sensor "B" Circuit High P2069 Fuel Level Sensor "B" Circuit High P2069 Fuel Level Sensor "B" Circuit Intermittent P2060 Reductant Quality Sensor Circuit Range/Performance P2061 Reductant Quality Sensor Circuit Range/Performance P2062 Reductant Quality Sensor Circuit Low P2063 Reductant Quality Sensor Circuit High P2064 Reductant Quality Sensor Circuit High P2065 Intake Manifold Tuning (IMT) Valve Stuck Open Bank 2 P2066 Intake Manifold Tuning (IMT) Valve Stuck Closed Bank 2 P2070 Intake Manifold Tuning (IMT) Valve Stuck Closed Bank 1 P2071 Intake Manifold Tuning (IMT) Valve Stuck Closed Bank 1 P2072 Throttle Actuator Control System - Ice Blockage P2073 Manifold Absolute Pressure/Mass Air Flow - Throttle Position Correlation at Idle P2074 Manifold Absolute Pressure/Mass Air Flow - Throttle Position Correlation at Higher Load P2075 Intake Manifold Tuning (IMT) Valve Position Sensor/Switch Circuit Bank 1 P2076 Intake Manifold Tuning (IMT) Valve Position Sensor/Switch Circuit Range/Performance Bank 1 P2077 Intake Manifold Tuning (IMT) Valve Position Sensor/Switch Circuit Low Bank 1 P2078 Intake Manifold Tuning (IMT) Valve Position Sensor/Switch Circuit High Bank 1 P2079 Intake Manifold Tuning (IMT) Valve Position Sensor/Switch Circuit High Bank 1 P2079 Intake Manifold Tuning (IMT) Valve Position Sensor/Switch Circuit High Bank 1 P2079 Intake Manifold Tuning (IMT) Valve Position Sensor/Switch Circuit Intermittent	P2061	Reductant Injection Air Pump Control Circuit High
P2064 Reductant/Regeneration Supply Control Circuit High P2065 Fuel Level Sensor "B" Circuit P2066 Fuel Level Sensor "B" Performance P2067 Fuel Level Sensor "B" Circuit Low P2068 Fuel Level Sensor "B" Circuit High P2069 Fuel Level Sensor "B" Circuit High P2069 Fuel Level Sensor "B" Circuit Intermittent P206A Reductant Quality Sensor Circuit P206B Reductant Quality Sensor Circuit Range/Performance P206C Reductant Quality Sensor Circuit Low P206D Reductant Quality Sensor Circuit High P206E Intake Manifold Tuning (IMT) Valve Stuck Open Bank 2 P206F Intake Manifold Tuning (IMT) Valve Stuck Closed Bank 2 P2070 Intake Manifold Tuning (IMT) Valve Stuck Open Bank 1 P2071 Intake Manifold Tuning (IMT) Valve Stuck Closed Bank 1 P2072 Throttle Actuator Control System - Ice Blockage P2073 Manifold Absolute Pressure/Mass Air Flow - Throttle Position Correlation at Idle P2074 Manifold Tuning (IMT) Valve Position Sensor/Switch Circuit Bank 1 P2076 Intake Manifold Tuning (IMT) Valve Position Sensor/Switch Circuit Bank 1 P2076 Intake Manifold Tuning (IMT) Valve Position Sensor/Switch Circuit Low Bank 1 P2077 Intake Manifold Tuning (IMT) Valve Position Sensor/Switch Circuit High Bank 1 P2078 Intake Manifold Tuning (IMT) Valve Position Sensor/Switch Circuit High Bank 1 P2079 Intake Manifold Tuning (IMT) Valve Position Sensor/Switch Circuit High Bank 1 P2079 Intake Manifold Tuning (IMT) Valve Position Sensor/Switch Circuit High Bank 1 P2079 Intake Manifold Tuning (IMT) Valve Position Sensor/Switch Circuit High Bank 1 P2079 Intake Manifold Tuning (IMT) Valve Position Sensor/Switch Circuit Intermittent	P2062	Reductant/Regeneration Supply Control Circuit/Open
P2065 Fuel Level Sensor "B" Circuit P2066 Fuel Level Sensor "B" Circuit Low P2067 Fuel Level Sensor "B" Circuit Low P2068 Fuel Level Sensor "B" Circuit High P2069 Fuel Level Sensor "B" Circuit Intermittent P206A Reductant Quality Sensor Circuit P206B Reductant Quality Sensor Circuit Range/Performance P206C Reductant Quality Sensor Circuit Low P206D Reductant Quality Sensor Circuit Low P206D Reductant Quality Sensor Circuit Low P206E Intake Manifold Tuning (IMT) Valve Stuck Open Bank 2 P206F Intake Manifold Tuning (IMT) Valve Stuck Closed Bank 2 P2070 Intake Manifold Tuning (IMT) Valve Stuck Open Bank 1 P2071 Intake Manifold Tuning (IMT) Valve Stuck Closed Bank 1 P2072 Throttle Actuator Control System - Ice Blockage P2073 Manifold Absolute Pressure/Mass Air Flow - Throttle Position Correlation at Idle P2074 Manifold Tuning (IMT) Valve Position Sensor/Switch Circuit Bank 1 P2076 Intake Manifold Tuning (IMT) Valve Position Sensor/Switch Circuit Bank 1 P2076 Intake Manifold Tuning (IMT) Valve Position Sensor/Switch Circuit Bank 1 P2077 Intake Manifold Tuning (IMT) Valve Position Sensor/Switch Circuit Low Bank 1 P2078 Intake Manifold Tuning (IMT) Valve Position Sensor/Switch Circuit High Bank 1 P2079 Intake Manifold Tuning (IMT) Valve Position Sensor/Switch Circuit High Bank 1 P2079 Intake Manifold Tuning (IMT) Valve Position Sensor/Switch Circuit High Bank 1 P2079 Intake Manifold Tuning (IMT) Valve Position Sensor/Switch Circuit High Bank 1	P2063	Reductant/Regeneration Supply Control Circuit Low
P2066 Fuel Level Sensor "B" Performance P2067 Fuel Level Sensor "B" Circuit Low P2068 Fuel Level Sensor "B" Circuit High P2069 Fuel Level Sensor "B" Circuit Intermittent P2060 Fuel Level Sensor "B" Circuit Intermittent P2061 Reductant Quality Sensor Circuit Range/Performance P2062 Reductant Quality Sensor Circuit Low P2063 Reductant Quality Sensor Circuit Low P2064 Reductant Quality Sensor Circuit High P2065 Intake Manifold Tuning (IMT) Valve Stuck Open Bank 2 P2066 Intake Manifold Tuning (IMT) Valve Stuck Closed Bank 2 P2070 Intake Manifold Tuning (IMT) Valve Stuck Closed Bank 1 P2071 Intake Manifold Tuning (IMT) Valve Stuck Closed Bank 1 P2072 Throttle Actuator Control System - Ice Blockage P2073 Manifold Absolute Pressure/Mass Air Flow - Throttle Position Correlation at Idle P2074 Load P2075 Intake Manifold Tuning (IMT) Valve Position Sensor/Switch Circuit Bank 1 P2076 Intake Manifold Tuning (IMT) Valve Position Sensor/Switch Circuit Range/Performance Bank 1 P2077 Intake Manifold Tuning (IMT) Valve Position Sensor/Switch Circuit Low Bank 1 P2078 Intake Manifold Tuning (IMT) Valve Position Sensor/Switch Circuit High Bank 1 P2079 Intake Manifold Tuning (IMT) Valve Position Sensor/Switch Circuit High Bank 1 P2079 Intake Manifold Tuning (IMT) Valve Position Sensor/Switch Circuit High Bank 1 P2079 Intake Manifold Tuning (IMT) Valve Position Sensor/Switch Circuit High Bank 1 P2079 Intake Manifold Tuning (IMT) Valve Position Sensor/Switch Circuit Intermittent	P2064	Reductant/Regeneration Supply Control Circuit High
P2067 Fuel Level Sensor "B" Circuit Low P2068 Fuel Level Sensor "B" Circuit High P2069 Fuel Level Sensor "B" Circuit High P2060 Fuel Level Sensor "B" Circuit Intermittent P206A Reductant Quality Sensor Circuit P206B Reductant Quality Sensor Circuit Range/Performance P206C Reductant Quality Sensor Circuit Low P206D Reductant Quality Sensor Circuit High P206E Intake Manifold Tuning (IMT) Valve Stuck Open Bank 2 P206F Intake Manifold Tuning (IMT) Valve Stuck Closed Bank 2 P2070 Intake Manifold Tuning (IMT) Valve Stuck Open Bank 1 P2071 Intake Manifold Tuning (IMT) Valve Stuck Closed Bank 1 P2072 Throttle Actuator Control System - Ice Blockage P2073 Manifold Absolute Pressure/Mass Air Flow - Throttle Position Correlation at Idle P2074 Intake Manifold Tuning (IMT) Valve Position Sensor/Switch Circuit Bank 1 P2075 Intake Manifold Tuning (IMT) Valve Position Sensor/Switch Circuit Range/Performance Bank 1 P2076 Intake Manifold Tuning (IMT) Valve Position Sensor/Switch Circuit Low Bank 1 P2077 Intake Manifold Tuning (IMT) Valve Position Sensor/Switch Circuit High Bank 1 P2078 Intake Manifold Tuning (IMT) Valve Position Sensor/Switch Circuit High Bank 1 P2079 Intake Manifold Tuning (IMT) Valve Position Sensor/Switch Circuit High Bank 1 P2079 Intake Manifold Tuning (IMT) Valve Position Sensor/Switch Circuit Intermittent	P2065	Fuel Level Sensor "B" Circuit
P2068 Fuel Level Sensor "B" Circuit High P2069 Fuel Level Sensor "B" Circuit Intermittent P206A Reductant Quality Sensor Circuit P206B Reductant Quality Sensor Circuit Range/Performance P206C Reductant Quality Sensor Circuit Low P206D Reductant Quality Sensor Circuit High P206E Intake Manifold Tuning (IMT) Valve Stuck Open Bank 2 P206F Intake Manifold Tuning (IMT) Valve Stuck Closed Bank 2 P2070 Intake Manifold Tuning (IMT) Valve Stuck Open Bank 1 P2071 Intake Manifold Tuning (IMT) Valve Stuck Closed Bank 1 P2072 Throttle Actuator Control System - Ice Blockage P2073 Manifold Absolute Pressure/Mass Air Flow - Throttle Position Correlation at Idle P2074 Manifold Absolute Pressure/Mass Air Flow - Throttle Position Correlation at Higher Load P2075 Intake Manifold Tuning (IMT) Valve Position Sensor/Switch Circuit Bank 1 P2076 Intake Manifold Tuning (IMT) Valve Position Sensor/Switch Circuit Bank 1 P2077 Intake Manifold Tuning (IMT) Valve Position Sensor/Switch Circuit High Bank 1 P2078 Intake Manifold Tuning (IMT) Valve Position Sensor/Switch Circuit High Bank 1 Intake Manifold Tuning (IMT) Valve Position Sensor/Switch Circuit High Bank 1 Intake Manifold Tuning (IMT) Valve Position Sensor/Switch Circuit Intermittent	P2066	Fuel Level Sensor "B" Performance
P2069 Fuel Level Sensor "B" Circuit Intermittent P206A Reductant Quality Sensor Circuit P206B Reductant Quality Sensor Circuit Range/Performance P206C Reductant Quality Sensor Circuit Low P206D Reductant Quality Sensor Circuit High P206E Intake Manifold Tuning (IMT) Valve Stuck Open Bank 2 P206F Intake Manifold Tuning (IMT) Valve Stuck Closed Bank 2 P2070 Intake Manifold Tuning (IMT) Valve Stuck Open Bank 1 P2071 Intake Manifold Tuning (IMT) Valve Stuck Closed Bank 1 P2072 Throttle Actuator Control System - Ice Blockage P2073 Manifold Absolute Pressure/Mass Air Flow - Throttle Position Correlation at Idle P2074 Manifold Absolute Pressure/Mass Air Flow - Throttle Position Correlation at Higher Load P2075 Intake Manifold Tuning (IMT) Valve Position Sensor/Switch Circuit Bank 1 P2076 Intake Manifold Tuning (IMT) Valve Position Sensor/Switch Circuit Bank 1 P2077 Intake Manifold Tuning (IMT) Valve Position Sensor/Switch Circuit High Bank 1 P2078 Intake Manifold Tuning (IMT) Valve Position Sensor/Switch Circuit High Bank 1 Intake Manifold Tuning (IMT) Valve Position Sensor/Switch Circuit High Bank 1 Intake Manifold Tuning (IMT) Valve Position Sensor/Switch Circuit Intermittent	P2067	Fuel Level Sensor "B" Circuit Low
P206A Reductant Quality Sensor Circuit Range/Performance P206C Reductant Quality Sensor Circuit Low P206D Reductant Quality Sensor Circuit High P206E Intake Manifold Tuning (IMT) Valve Stuck Open Bank 2 P206F Intake Manifold Tuning (IMT) Valve Stuck Closed Bank 2 P2070 Intake Manifold Tuning (IMT) Valve Stuck Open Bank 1 P2071 Intake Manifold Tuning (IMT) Valve Stuck Closed Bank 1 P2072 Throttle Actuator Control System - Ice Blockage P2073 Manifold Absolute Pressure/Mass Air Flow - Throttle Position Correlation at Idle P2074 Manifold Absolute Pressure/Mass Air Flow - Throttle Position Correlation at Higher Load P2075 Intake Manifold Tuning (IMT) Valve Position Sensor/Switch Circuit Bank 1 P2076 Intake Manifold Tuning (IMT) Valve Position Sensor/Switch Circuit Range/Performance Bank 1 P2077 Intake Manifold Tuning (IMT) Valve Position Sensor/Switch Circuit Low Bank 1 P2078 Intake Manifold Tuning (IMT) Valve Position Sensor/Switch Circuit High Bank 1 Intake Manifold Tuning (IMT) Valve Position Sensor/Switch Circuit High Bank 1 Intake Manifold Tuning (IMT) Valve Position Sensor/Switch Circuit Intermittent	P2068	Fuel Level Sensor "B" Circuit High
P206B Reductant Quality Sensor Circuit Range/Performance P206C Reductant Quality Sensor Circuit Low P206D Reductant Quality Sensor Circuit High P206E Intake Manifold Tuning (IMT) Valve Stuck Open Bank 2 P2070 Intake Manifold Tuning (IMT) Valve Stuck Closed Bank 2 P2071 Intake Manifold Tuning (IMT) Valve Stuck Closed Bank 1 P2072 Throttle Actuator Control System - Ice Blockage P2073 Manifold Absolute Pressure/Mass Air Flow - Throttle Position Correlation at Idle P2074 Manifold Absolute Pressure/Mass Air Flow - Throttle Position Correlation at Higher Load P2075 Intake Manifold Tuning (IMT) Valve Position Sensor/Switch Circuit Bank 1 P2076 Intake Manifold Tuning (IMT) Valve Position Sensor/Switch Circuit Low Bank 1 P2077 Intake Manifold Tuning (IMT) Valve Position Sensor/Switch Circuit Low Bank 1 P2078 Intake Manifold Tuning (IMT) Valve Position Sensor/Switch Circuit High Bank 1 P2079 Intake Manifold Tuning (IMT) Valve Position Sensor/Switch Circuit High Bank 1 P2079 Intake Manifold Tuning (IMT) Valve Position Sensor/Switch Circuit High Bank 1 P2079 Intake Manifold Tuning (IMT) Valve Position Sensor/Switch Circuit Intermittent	P2069	Fuel Level Sensor "B" Circuit Intermittent
P206C Reductant Quality Sensor Circuit Low P206D Reductant Quality Sensor Circuit High P206E Intake Manifold Tuning (IMT) Valve Stuck Open Bank 2 P206F Intake Manifold Tuning (IMT) Valve Stuck Closed Bank 2 P2070 Intake Manifold Tuning (IMT) Valve Stuck Open Bank 1 P2071 Intake Manifold Tuning (IMT) Valve Stuck Closed Bank 1 P2072 Throttle Actuator Control System - Ice Blockage P2073 Manifold Absolute Pressure/Mass Air Flow - Throttle Position Correlation at Idle Manifold Absolute Pressure/Mass Air Flow - Throttle Position Correlation at Higher Load P2075 Intake Manifold Tuning (IMT) Valve Position Sensor/Switch Circuit Bank 1 P2076 Intake Manifold Tuning (IMT) Valve Position Sensor/Switch Circuit Low Bank 1 P2077 Intake Manifold Tuning (IMT) Valve Position Sensor/Switch Circuit Low Bank 1 P2078 Intake Manifold Tuning (IMT) Valve Position Sensor/Switch Circuit High Bank 1 Intake Manifold Tuning (IMT) Valve Position Sensor/Switch Circuit High Bank 1 Intake Manifold Tuning (IMT) Valve Position Sensor/Switch Circuit Intermittent	P206A	Reductant Quality Sensor Circuit
P206D Reductant Quality Sensor Circuit High P206E Intake Manifold Tuning (IMT) Valve Stuck Open Bank 2 P206F Intake Manifold Tuning (IMT) Valve Stuck Closed Bank 2 P2070 Intake Manifold Tuning (IMT) Valve Stuck Open Bank 1 P2071 Intake Manifold Tuning (IMT) Valve Stuck Closed Bank 1 P2072 Throttle Actuator Control System - Ice Blockage P2073 Manifold Absolute Pressure/Mass Air Flow - Throttle Position Correlation at Idle P2074 Manifold Absolute Pressure/Mass Air Flow - Throttle Position Correlation at Higher Load P2075 Intake Manifold Tuning (IMT) Valve Position Sensor/Switch Circuit Bank 1 P2076 Intake Manifold Tuning (IMT) Valve Position Sensor/Switch Circuit Range/Performance Bank 1 P2077 Intake Manifold Tuning (IMT) Valve Position Sensor/Switch Circuit Low Bank 1 P2078 Intake Manifold Tuning (IMT) Valve Position Sensor/Switch Circuit High Bank 1 Intake Manifold Tuning (IMT) Valve Position Sensor/Switch Circuit High Bank 1 Intake Manifold Tuning (IMT) Valve Position Sensor/Switch Circuit Intermittent	P206B	Reductant Quality Sensor Circuit Range/Performance
P206E Intake Manifold Tuning (IMT) Valve Stuck Open Bank 2 P2070 Intake Manifold Tuning (IMT) Valve Stuck Closed Bank 2 P2070 Intake Manifold Tuning (IMT) Valve Stuck Open Bank 1 P2071 Intake Manifold Tuning (IMT) Valve Stuck Closed Bank 1 P2072 Throttle Actuator Control System - Ice Blockage P2073 Manifold Absolute Pressure/Mass Air Flow - Throttle Position Correlation at Idle P2074 Manifold Absolute Pressure/Mass Air Flow - Throttle Position Correlation at Higher Load P2075 Intake Manifold Tuning (IMT) Valve Position Sensor/Switch Circuit Bank 1 P2076 Intake Manifold Tuning (IMT) Valve Position Sensor/Switch Circuit Range/Performance Bank 1 P2077 Intake Manifold Tuning (IMT) Valve Position Sensor/Switch Circuit Low Bank 1 P2078 Intake Manifold Tuning (IMT) Valve Position Sensor/Switch Circuit High Bank 1 P2079 Intake Manifold Tuning (IMT) Valve Position Sensor/Switch Circuit High Bank 1 P2079 Intake Manifold Tuning (IMT) Valve Position Sensor/Switch Circuit Intermittent	P206C	Reductant Quality Sensor Circuit Low
P206F Intake Manifold Tuning (IMT) Valve Stuck Closed Bank 2 P2070 Intake Manifold Tuning (IMT) Valve Stuck Open Bank 1 P2071 Intake Manifold Tuning (IMT) Valve Stuck Closed Bank 1 P2072 Throttle Actuator Control System - Ice Blockage P2073 Manifold Absolute Pressure/Mass Air Flow - Throttle Position Correlation at Idle P2074 Manifold Absolute Pressure/Mass Air Flow - Throttle Position Correlation at Higher Load P2075 Intake Manifold Tuning (IMT) Valve Position Sensor/Switch Circuit Bank 1 P2076 Intake Manifold Tuning (IMT) Valve Position Sensor/Switch Circuit Range/Performance Bank 1 P2077 Intake Manifold Tuning (IMT) Valve Position Sensor/Switch Circuit Low Bank 1 P2078 Intake Manifold Tuning (IMT) Valve Position Sensor/Switch Circuit High Bank 1 P2079 Intake Manifold Tuning (IMT) Valve Position Sensor/Switch Circuit Intermittent	P206D	Reductant Quality Sensor Circuit High
P2070 Intake Manifold Tuning (IMT) Valve Stuck Open Bank 1 P2071 Intake Manifold Tuning (IMT) Valve Stuck Closed Bank 1 P2072 Throttle Actuator Control System - Ice Blockage P2073 Manifold Absolute Pressure/Mass Air Flow - Throttle Position Correlation at Idle P2074 Manifold Absolute Pressure/Mass Air Flow - Throttle Position Correlation at Higher Load P2075 Intake Manifold Tuning (IMT) Valve Position Sensor/Switch Circuit Bank 1 P2076 Intake Manifold Tuning (IMT) Valve Position Sensor/Switch Circuit Range/Performance Bank 1 P2077 Intake Manifold Tuning (IMT) Valve Position Sensor/Switch Circuit Low Bank 1 P2078 Intake Manifold Tuning (IMT) Valve Position Sensor/Switch Circuit High Bank 1 P2079 Intake Manifold Tuning (IMT) Valve Position Sensor/Switch Circuit Intermittent	P206E	Intake Manifold Tuning (IMT) Valve Stuck Open Bank 2
P2071 Intake Manifold Tuning (IMT) Valve Stuck Closed Bank 1 P2072 Throttle Actuator Control System - Ice Blockage P2073 Manifold Absolute Pressure/Mass Air Flow - Throttle Position Correlation at Idle P2074 Manifold Absolute Pressure/Mass Air Flow - Throttle Position Correlation at Higher Load P2075 Intake Manifold Tuning (IMT) Valve Position Sensor/Switch Circuit Bank 1 P2076 Intake Manifold Tuning (IMT) Valve Position Sensor/Switch Circuit Range/Performance Bank 1 P2077 Intake Manifold Tuning (IMT) Valve Position Sensor/Switch Circuit Low Bank 1 P2078 Intake Manifold Tuning (IMT) Valve Position Sensor/Switch Circuit High Bank 1 P2079 Intake Manifold Tuning (IMT) Valve Position Sensor/Switch Circuit High Bank 1 P2079	P206F	Intake Manifold Tuning (IMT) Valve Stuck Closed Bank 2
P2072 Throttle Actuator Control System - Ice Blockage P2073 Manifold Absolute Pressure/Mass Air Flow - Throttle Position Correlation at Idle  P2074 Manifold Absolute Pressure/Mass Air Flow - Throttle Position Correlation at Higher Load  P2075 Intake Manifold Tuning (IMT) Valve Position Sensor/Switch Circuit Bank 1  P2076 Intake Manifold Tuning (IMT) Valve Position Sensor/Switch Circuit Range/Performance Bank 1  P2077 Intake Manifold Tuning (IMT) Valve Position Sensor/Switch Circuit Low Bank 1  P2078 Intake Manifold Tuning (IMT) Valve Position Sensor/Switch Circuit High Bank 1  P2079 Intake Manifold Tuning (IMT) Valve Position Sensor/Switch Circuit Intermittent	P2070	Intake Manifold Tuning (IMT) Valve Stuck Open Bank 1
P2073 Manifold Absolute Pressure/Mass Air Flow - Throttle Position Correlation at Idle  P2074 Manifold Absolute Pressure/Mass Air Flow - Throttle Position Correlation at Higher Load  P2075 Intake Manifold Tuning (IMT) Valve Position Sensor/Switch Circuit Bank 1  P2076 Intake Manifold Tuning (IMT) Valve Position Sensor/Switch Circuit Range/Performance Bank 1  P2077 Intake Manifold Tuning (IMT) Valve Position Sensor/Switch Circuit Low Bank 1  P2078 Intake Manifold Tuning (IMT) Valve Position Sensor/Switch Circuit High Bank 1  P2079 Intake Manifold Tuning (IMT) Valve Position Sensor/Switch Circuit Intermittent	P2071	Intake Manifold Tuning (IMT) Valve Stuck Closed Bank 1
P2074 Manifold Absolute Pressure/Mass Air Flow - Throttle Position Correlation at Higher Load  P2075 Intake Manifold Tuning (IMT) Valve Position Sensor/Switch Circuit Bank 1  P2076 Intake Manifold Tuning (IMT) Valve Position Sensor/Switch Circuit Range/Performance Bank 1  P2077 Intake Manifold Tuning (IMT) Valve Position Sensor/Switch Circuit Low Bank 1  P2078 Intake Manifold Tuning (IMT) Valve Position Sensor/Switch Circuit High Bank 1  P2079 Intake Manifold Tuning (IMT) Valve Position Sensor/Switch Circuit Intermittent	P2072	Throttle Actuator Control System - Ice Blockage
P2074 Load  P2075 Intake Manifold Tuning (IMT) Valve Position Sensor/Switch Circuit Bank 1  P2076 Intake Manifold Tuning (IMT) Valve Position Sensor/Switch Circuit Range/Performance Bank 1  P2077 Intake Manifold Tuning (IMT) Valve Position Sensor/Switch Circuit Low Bank 1  P2078 Intake Manifold Tuning (IMT) Valve Position Sensor/Switch Circuit High Bank 1  P2079 Intake Manifold Tuning (IMT) Valve Position Sensor/Switch Circuit Intermittent	P2073	Manifold Absolute Pressure/Mass Air Flow - Throttle Position Correlation at Idle
P2076 Intake Manifold Tuning (IMT) Valve Position Sensor/Switch Circuit Range/Performance Bank 1  P2077 Intake Manifold Tuning (IMT) Valve Position Sensor/Switch Circuit Low Bank 1  P2078 Intake Manifold Tuning (IMT) Valve Position Sensor/Switch Circuit High Bank 1  P2079 Intake Manifold Tuning (IMT) Valve Position Sensor/Switch Circuit Intermittent	P2074	ğ –
P2076 Range/Performance Bank 1 P2077 Intake Manifold Tuning (IMT) Valve Position Sensor/Switch Circuit Low Bank 1 P2078 Intake Manifold Tuning (IMT) Valve Position Sensor/Switch Circuit High Bank 1 P2079 Intake Manifold Tuning (IMT) Valve Position Sensor/Switch Circuit Intermittent	P2075	Intake Manifold Tuning (IMT) Valve Position Sensor/Switch Circuit Bank 1
Range/Performance Bank 1  P2077 Intake Manifold Tuning (IMT) Valve Position Sensor/Switch Circuit Low Bank 1  P2078 Intake Manifold Tuning (IMT) Valve Position Sensor/Switch Circuit High Bank 1  P2079 Intake Manifold Tuning (IMT) Valve Position Sensor/Switch Circuit Intermittent	D0070	Intake Manifold Tuning (IMT) Valve Position Sensor/Switch Circuit
P2078 Intake Manifold Tuning (IMT) Valve Position Sensor/Switch Circuit High Bank 1  P2079 Intake Manifold Tuning (IMT) Valve Position Sensor/Switch Circuit Intermittent	F20/0	Range/Performance Bank 1
P2079 Intake Manifold Tuning (IMT) Valve Position Sensor/Switch Circuit Intermittent	P2077	Intake Manifold Tuning (IMT) Valve Position Sensor/Switch Circuit Low Bank 1
I P2079 I	P2078	Intake Manifold Tuning (IMT) Valve Position Sensor/Switch Circuit High Bank 1
Bank 1	P2079	Intake Manifold Tuning (IMT) Valve Position Sensor/Switch Circuit Intermittent

P207A	Intake Manifold Tuning (IMT) Valve Position Sensor/Switch Circuit Bank 2
P207B	Intake Manifold Tuning (IMT) Valve Position Sensor/Switch Circuit Range/Performance Bank 2
P207C	Intake Manifold Tuning (IMT) Valve Position Sensor/Switch Circuit Low Bank 2
P207D	Intake Manifold Tuning (IMT) Valve Position Sensor/Switch Circuit High Bank 2
P207E	Intake Manifold Tuning (IMT) Valve Position Sensor/Switch Circuit Intermittent Bank 2
P207F	Reductant Quality Performance
P2080	Exhaust Gas Temperature Sensor Circuit Range/Performance Bank 1 Sensor 1
P2081	Exhaust Gas Temperature Sensor Circuit Intermittent Bank 1 Sensor 1
P2082	Exhaust Gas Temperature Sensor Circuit Range/Performance Bank 2 Sensor 1
P2083	Exhaust Gas Temperature Sensor Circuit Intermittent Bank 2 Sensor 1
P2084	Exhaust Gas Temperature Sensor Circuit Range/Performance Bank 1 Sensor 2
P2085	Exhaust Gas Temperature Sensor Circuit Intermittent Bank 1 Sensor 2
P2086	Exhaust Gas Temperature Sensor Circuit Range/Performance Bank 2 Sensor 2
P2087	Exhaust Gas Temperature Sensor Circuit Intermittent Bank 2 Sensor 2
P2088	"A" Camshaft Position Actuator Control Circuit Low Bank 1
P2089	"A" Camshaft Position Actuator Control Circuit High Bank 1
P208A	Reductant Pump Control Circuit/Open
P208B	Reductant Pump Control Range/Performance
P208C	Reductant Pump Control Circuit Low
P208D	Reductant Pump Control Circuit High
P208E	Reductant Injection Valve Stuck Closed Bank 1 Unit 1
P208F	Reductant Injection Valve Stuck Closed Bank 2 Unit 1
P2090	"B" Camshaft Position Actuator Control Circuit Low Bank 1
P2091	"B" Camshaft Position Actuator Control Circuit High Bank 1
P2092	"A" Camshaft Position Actuator Control Circuit Low Bank 2
P2093	"A" Camshaft Position Actuator Control Circuit High Bank 2
P2094	"B" Camshaft Position Actuator Control Circuit Low Bank 2
P2095	"B" Camshaft Position Actuator Control Circuit High Bank 2
P2096	Post Catalyst Fuel Trim System Too Lean Bank 1
P2097	Post Catalyst Fuel Trim System Too Rich Bank 1
P2098	Post Catalyst Fuel Trim System Too Lean Bank 2
P2099	Post Catalyst Fuel Trim System Too Rich Bank 2
P209A	Reductant Injection Air Pressure Sensor "B" Circuit
P209B	Reductant Injection Air Pressure Sensor "B" Circuit Range/Performance
P209C	Reductant Injection Air Pressure Sensor "B" Circuit Low
P209D	Reductant Injection Air Pressure Sensor "B" Circuit High

P209E	Reductant Injection Air Pressure Sensor "A"/"B" Correlation
P209F	Reductant Tank Heater Control Circuit Performance
P20A0	Reductant Purge Control Valve Circuit /Open
P20A1	Reductant Purge Control Valve Performance
P20A2	Reductant Purge Control Valve Circuit Low
P20A3	Reductant Purge Control Valve Circuit High
P20A4	Reductant Purge Control Valve Stuck Open
P20A5	Reductant Purge Control Valve Stuck Closed
P20A6	Reductant Injection Air Pressure Control Valve Circuit/Open
P20A7	Reductant Injection Air Pressure Control Valve Performance
P20A8	Reductant Injection Air Pressure Control Valve Circuit Low
P20A9	Reductant Injection Air Pressure Control Valve Circuit High
P20AA	Reductant Injection Air Pressure Control Valve Stuck Open
P20AB	Reductant Injection Air Pressure Control Valve Stuck Closed
P20AC	Reductant Metering Unit Temperature Sensor Circuit
P20AD	Reductant Metering Unit Temperature Sensor Circuit Range/Performance
P20AE	Reductant Metering Unit Temperature Sensor Circuit Low
P20AF	Reductant Metering Unit Temperature Sensor Circuit High
P20B0	Reductant Metering Unit Temperature Sensor Circuit Intermittent/Erratic
P20B1	Reductant Heater Coolant Control Valve Circuit/Open
P20B2	Reductant Heater Coolant Control Valve Performance
P20B3	Reductant Heater Coolant Control Valve Circuit Low
P20B4	Reductant Heater Coolant Control Valve Circuit High
P20B5	Reductant Metering Unit Heater Control Circuit/Open
P20B6	Reductant Metering Unit Heater Control Circuit Performance
P20B7	Reductant Metering Unit Heater Control Circuit Low
P20B8	Reductant Metering Unit Heater Control Circuit High
P20B9	Reductant Heater "A" Control Circuit/Open
P20BA	Reductant Heater "A" Control Circuit Performance
P20BB	Reductant Heater "A" Control Circuit Low
P20BC	Reductant Heater "A" Control Circuit High
P20BD	Reductant Heater "B" Control Circuit/Open
P20BE	Reductant Heater "B" Control Circuit Performance
P20BF	Reductant Heater "B" Control Circuit Low
P20C0	Reductant Heater "B" Control Circuit High
P20C1	Reductant Heater "C" Control Circuit/Open
P20C2	Reductant Heater "C" Control Circuit Performance
P20C3	Reductant Heater "C" Control Circuit Low

P20C4	Reductant Heater "C" Control Circuit High
P20C5	Reductant Heater "D" Control Circuit/Open
P20C6	Reductant Heater "D" Control Circuit Performance
P20C7	Reductant Heater "D" Control Circuit Low
P20C8	Reductant Heater "D" Control Circuit High
P20C9	Reductant Control Module Requested MIL Illumination
P20CA	Reductant Injection Air Pressure Leakage
P20CB	Exhaust Aftertreatment Fuel Injector "A" Control Circuit/Open
P20CC	Exhaust Aftertreatment Fuel Injector "A" Control Performance
P20CD	Exhaust Aftertreatment Fuel Injector "A" Control Circuit Low
P20CE	Exhaust Aftertreatment Fuel Injector "A" Control Circuit High
P20CF	Exhaust Aftertreatment Fuel Injector "A" Stuck Open
P20D0	Exhaust Aftertreatment Fuel Injector "A" Stuck Closed
P20D1	Exhaust Aftertreatment Fuel Injector "B" Control Circuit/Open
P20D2	Exhaust Aftertreatment Fuel Injector "B" Control Performance
P20D3	Exhaust Aftertreatment Fuel Injector "B" Control Circuit Low
P20D4	Exhaust Aftertreatment Fuel Injector "B" Control Circuit High
P20D5	Exhaust Aftertreatment Fuel Injector "B" Stuck Open
P20D6	Exhaust Aftertreatment Fuel Injector "B" Stuck Closed
P20D7	Exhaust Aftertreatment Fuel Supply Control Circuit/Open
P20D8	Exhaust Aftertreatment Fuel Supply Control Performance
P20D9	Exhaust Aftertreatment Fuel Supply Control Circuit Low
P20DA	Exhaust Aftertreatment Fuel Supply Control Circuit High
P20DB	Exhaust Aftertreatment Fuel Supply Control Stuck Open
P20DC	Exhaust Aftertreatment Fuel Supply Control Stuck Closed
P20DD	Exhaust Aftertreatment Fuel Pressure Sensor Circuit
P20DE	Exhaust Aftertreatment Fuel Pressure Sensor Circuit Range/Performance
P20DF	Exhaust Aftertreatment Fuel Pressure Sensor Circuit Low
P20E0	Exhaust Aftertreatment Fuel Pressure Sensor Circuit High
P20E1	Exhaust Aftertreatment Fuel Pressure Sensor Circuit Intermittent/Erratic
P20E2	Exhaust Gas Temperature Sensor 1/2 Correlation Bank 1
P20E3	Exhaust Gas Temperature Sensor 1/3 Correlation Bank 1
P20E4	Exhaust Gas Temperature Sensor 2/3 Correlation Bank 1
P20E5	Exhaust Gas Temperature Sensor 1/2 Correlation Bank 2
P20E6	Reductant Injection Air Pressure Too Low
P20E7	Reductant Injection Air Pressure Too High
P20E8	Reductant Pressure Too Low
P20E9	Reductant Pressure Too High

P20EA	Reductant Control Module Power Relay De-Energized Performance - Too Early
P20EB	Reductant Control Module Power Relay De-Energized Performance - Too Late
P20EC	SCR NOx Catalyst - Over Temperature Bank 1
P20ED	SCR NOx Pre-Catalyst - Over Temperature Bank 1
P20EE	SCR NOx Catalyst Efficiency Below Threshold Bank 1
P20EF	SCR NOx Pre- Catalyst Efficiency Below Threshold Bank 1
P20F0	SCR NOx Catalyst - Over Temperature Bank 2
P20F1	SCR NOx Pre-Catalyst - Over Temperature Bank 2
P20F2	SCR NOx Catalyst Efficiency Below Threshold Bank 2
P20F3	SCR NOx Pre- Catalyst Efficiency Below Threshold Bank 2
P20F4	Reductant Consumption Too Low
P20F5	Reductant Consumption Too High
P20F6	Reductant Injection Valve Stuck Open Bank 1 Unit 1
P20F7	Reductant Injection Valve Stuck Open Bank 2 Unit 1
P2100	Throttle Actuator "A" Control Motor Circuit/Open
P2101	Throttle Actuator "A" Control Motor Circuit Range/Performance
P2102	Throttle Actuator "A" Control Motor Circuit Low
P2103	Throttle Actuator "A" Control Motor Circuit High
P2104	Throttle Actuator Control System - Forced Idle
P2105	Throttle Actuator Control System - Forced Engine Shutdown
P2106	Throttle Actuator Control System - Forced Limited Power
P2107	Throttle Actuator Control Module Processor
P2108	Throttle Actuator Control Module Performance
P2109	Throttle/Pedal Position Sensor "A" Minimum Stop Performance
P210A	Throttle Actuator "B" Control Motor Circuit/Open
P210B	Throttle Actuator "B" Control Motor Circuit Range/Performance
P210C	Throttle Actuator "B" Control Motor Circuit Low
P210D	Throttle Actuator "B" Control Motor Circuit High
P210E	Throttle/Pedal Position Sensor/Switch "C"/"F" Voltage Correlation
P2110	Throttle Actuator Control System - Forced Limited RPM
P2111	Throttle Actuator Control System - Stuck Open
P2112	Throttle Actuator Control System - Stuck Closed
P2113	Throttle/Pedal Position Sensor "B" Minimum Stop Performance
P2114	Throttle/Pedal Position Sensor "C" Minimum Stop Performance
P2115	Throttle/Pedal Position Sensor "D" Minimum Stop Performance
P2116	Throttle/Pedal Position Sensor "E" Minimum Stop Performance
1 2 1 10	
P2117	Throttle/Pedal Position Sensor "F" Minimum Stop Performance

P2119	Throttle Actuator Control Throttle Body Range/Performance
P2120	Throttle/Pedal Position Sensor/Switch "D" Circuit
P2121	Throttle/Pedal Position Sensor/Switch "D" Circuit Range/Performance
P2122	Throttle/Pedal Position Sensor/Switch "D" Circuit Low
P2123	Throttle/Pedal Position Sensor/Switch "D" Circuit High
P2124	Throttle/Pedal Position Sensor/Switch "D" Circuit Intermittent
P2125	Throttle/Pedal Position Sensor/Switch "E" Circuit
P2126	Throttle/Pedal Position Sensor/Switch "E" Circuit Range/Performance
P2127	Throttle/Pedal Position Sensor/Switch "E" Circuit Low
P2128	Throttle/Pedal Position Sensor/Switch "E" Circuit High
P2129	Throttle/Pedal Position Sensor/Switch "E" Circuit Intermittent
P212A	Throttle Position Sensor/Switch "G" Circuit
P212B	Throttle Position Sensor/Switch "G" Circuit Range/Performance
P212C	Throttle Position Sensor/Switch "G" Circuit Low
P212D	Throttle Position Sensor/Switch "G" Circuit High
P212E	Throttle Position Sensor/Switch "G" Circuit Intermittent
P2130	Throttle/Pedal Position Sensor/Switch "F" Circuit
P2131	Throttle/Pedal Position Sensor/Switch "F" Circuit Range/Performance
P2132	Throttle/Pedal Position Sensor/Switch "F" Circuit Low
P2133	Throttle/Pedal Position Sensor/Switch "F" Circuit High
P2134	Throttle/Pedal Position Sensor/Switch "F" Circuit Intermittent
P2135	Throttle/Pedal Position Sensor/Switch "A"/"B" Voltage Correlation
P2136	Throttle/Pedal Position Sensor/Switch "A"/"C" Voltage Correlation
P2137	Throttle/Pedal Position Sensor/Switch "B"/"C" Voltage Correlation
P2138	Throttle/Pedal Position Sensor/Switch "D"/"E" Voltage Correlation
P2139	Throttle/Pedal Position Sensor/Switch "D"/"F" Voltage Correlation
P213A	Exhaust Gas Recirculation Throttle Control Circuit "B" /Open
P213B	Exhaust Gas Recirculation Throttle Control Circuit "B" Range/Performance
P213C	Exhaust Gas Recirculation Throttle Control Circuit "B" Low
P213D	Exhaust Gas Recirculation Throttle Control Circuit "B" High
P213E	Fuel Injection System Fault - Forced Engine Shutdown
P213F	Fuel Pump System Fault - Forced Engine Shutdown
P2140	Throttle/Pedal Position Sensor/Switch "E"/"F" Voltage Correlation
P2141	Exhaust Gas Recirculation Throttle Control Circuit "A" Low
P2142	Exhaust Gas Recirculation Throttle Control Circuit "A" High
P2143	Exhaust Gas Recirculation Vent Control Circuit/Open
P2144	Exhaust Gas Recirculation Vent Control Circuit Low
P2145	Exhaust Gas Recirculation Vent Control Circuit High

P2146	Fuel Injector Group "A" Supply Voltage Circuit/Open
P2147	Fuel Injector Group "A" Supply Voltage Circuit Low
P2148	Fuel Injector Group "A" Supply Voltage Circuit High
P2149	Fuel Injector Group "B" Supply Voltage Circuit/Open
P2150	Fuel Injector Group "B" Supply Voltage Circuit Low
P2151	Fuel Injector Group "B" Supply Voltage Circuit High
P2152	Fuel Injector Group "C" Supply Voltage Circuit/Open
P2153	Fuel Injector Group "C" Supply Voltage Circuit Low
P2154	Fuel Injector Group "C" Supply Voltage Circuit High
P2155	Fuel Injector Group "D" Supply Voltage Circuit/Open
P2156	Fuel Injector Group "D" Supply Voltage Circuit Low
P2157	Fuel Injector Group "D" Supply Voltage Circuit High
P2158	Vehicle Speed Sensor "B"
P2159	Vehicle Speed Sensor "B" Range/Performance
P215A	Vehicle Speed - Wheel Speed Correlation
P215B	Vehicle Speed - Output Shaft Speed Correlation
P215C	Output Shaft Speed - Wheel Speed Correlation
P2160	Vehicle Speed Sensor "B" Circuit Low
P2161	Vehicle Speed Sensor "B" Intermittent/Erratic/High
P2162	Vehicle Speed Sensor "A"/"B" Correlation
P2163	Throttle/Pedal Position Sensor "A" Maximum Stop Performance
P2164	Throttle/Pedal Position Sensor "B" Maximum Stop Performance
P2165	Throttle/Pedal Position Sensor "C" Maximum Stop Performance
P2166	Throttle/Pedal Position Sensor "D" Maximum Stop Performance
P2167	Throttle/Pedal Position Sensor "E" Maximum Stop Performance
P2168	Throttle/Pedal Position Sensor "F" Maximum Stop Performance
P2169	Exhaust Pressure Regulator Vent Solenoid Control Circuit/Open
P216A	Fuel Injector Group "E" Supply Voltage Circuit/Open
P216B	Fuel Injector Group "E" Supply Voltage Circuit Low
P216C	Fuel Injector Group "E" Supply Voltage Circuit High
P216D	Fuel Injector Group "F" Supply Voltage Circuit/Open
P216E	Fuel Injector Group "F" Supply Voltage Circuit Low
P216F	Fuel Injector Group "F" Supply Voltage Circuit High
P2170	Exhaust Pressure Regulator Vent Solenoid Control Circuit Low
P2171	Exhaust Pressure Pagulatar Vant Calancid Control Circuit High
	Exhaust Pressure Regulator Vent Solenoid Control Circuit High
P2172	Throttle Actuator Control System - Sudden High Air Flow Detected
P2172 P2173	

P2175	Throttle Actuator Control System - Low Air Flow Detected
P2176	Throttle Actuator Control System - Idle Position Not Learned
P2177	System Too Lean Off Idle Bank 1
P2178	System Too Rich Off Idle Bank 1
P2179	System Too Lean Off Idle Bank 2
P217A	Fuel Injector Group "G" Supply Voltage Circuit/Open
P217B	Fuel Injector Group "G" Supply Voltage Circuit Low
P217C	Fuel Injector Group "G" Supply Voltage Circuit High
P217D	Fuel Injector Group "H" Supply Voltage Circuit/Open
P217E	Fuel Injector Group "H" Supply Voltage Circuit Low
P217F	Fuel Injector Group "H" Supply Voltage Circuit High
P2180	System Too Rich Off Idle Bank 2
P2181	Cooling System Performance
P2182	Engine Coolant Temperature Sensor 2 Circuit
P2183	Engine Coolant Temperature Sensor 2 Circuit Range/Performance
P2184	Engine Coolant Temperature Sensor 2 Circuit Low
P2185	Engine Coolant Temperature Sensor 2 Circuit High
P2186	Engine Coolant Temperature Sensor 2 Circuit Intermittent/Erratic
P2187	System Too Lean at Idle Bank 1
P2188	System Too Rich at Idle Bank 1
P2189	System Too Lean at Idle Bank 2
P2190	System Too Rich at Idle Bank 2
P2191	System Too Lean at Higher Load Bank 1
P2192	System Too Rich at Higher Load Bank 1
P2193	System Too Lean at Higher Load Bank 2
P2194	System Too Rich at Higher Load Bank 2
P2195	O2 Sensor Signal Biased/Stuck Lean Bank 1 Sensor 1
P2196	O2 Sensor Signal Biased/Stuck Rich Bank 1 Sensor 1
P2197	O2 Sensor Signal Biased/Stuck Lean Bank 2 Sensor 1
P2198	O2 Sensor Signal Biased/Stuck Rich Bank 2 Sensor 1
P2199	Intake Air Temperature Sensor 1/2 Correlation
P2200	NOx Sensor Circuit Bank 1
P2201	NOx Sensor Circuit Range/Performance Bank 1
P2202	NOx Sensor Circuit Low Bank 1
P2203	NOx Sensor Circuit High Bank 1
P2204	NOx Sensor Circuit Intermittent Bank 1
P2205	NOx Sensor Heater Control Circuit/Open Bank 1
P2206	NOx Sensor Heater Control Circuit Low Bank 1

P2207	NOx Sensor Heater Control Circuit High Bank 1
P2208	NOx Sensor Heater Sense Circuit Bank 1
P2209	NOx Sensor Heater Sense Circuit Range/Performance Bank 1
P2210	NOx Sensor Heater Sense Circuit Low Bank 1
P2211	NOx Sensor Heater Sense Circuit High Bank 1
P2212	NOx Sensor Heater Sense Circuit Intermittent Bank 1
P2213	NOx Sensor Circuit Bank 2
P2214	NOx Sensor Circuit Range/Performance Bank 2
P2215	NOx Sensor Circuit Low Bank 2
P2216	NOx Sensor Circuit High Bank 2
P2217	NOx Sensor Circuit Intermittent Bank 2
P2218	NOx Sensor Heater Control Circuit/Open Bank 2
P2219	NOx Sensor Heater Control Circuit Low Bank 2
P2220	NOx Sensor Heater Control Circuit High Bank 2
P2221	NOx Sensor Heater Sense Circuit Bank 2
P2222	NOx Sensor Heater Sense Circuit Range/Performance Bank 2
P2223	NOx Sensor Heater Sense Circuit Low Bank 2
P2224	NOx Sensor Heater Sense Circuit High Bank 2
P2225	NOx Sensor Heater Sense Circuit Intermittent Bank 2
P2226	Barometric Pressure Sensor "A" Circuit
P2227	Barometric Pressure Sensor "A" Circuit Range/Performance
P2228	Barometric Pressure Sensor "A" Circuit Low
P2229	Barometric Pressure Sensor "A" Circuit High
P222A	Barometric Pressure Sensor "B" Circuit
P222B	Barometric Pressure Sensor "B" Circuit Range/Performance
P222C	Barometric Pressure Sensor "B" Circuit Low
P222D	Barometric Pressure Sensor "B" Circuit High
P222E	Barometric Pressure Sensor "B" Circuit Intermittent/Erratic
P222F	Barometric Pressure Sensor "A"/"B" Correlation
P2230	Barometric Pressure Sensor "A" Circuit Intermittent/Erratic
P2231	O2 Sensor Signal Circuit Shorted to Heater Circuit Bank 1 Sensor 1
P2232	O2 Sensor Signal Circuit Shorted to Heater Circuit Bank 1 Sensor 2
P2233	O2 Sensor Signal Circuit Shorted to Heater Circuit Bank 1 Sensor 3
P2234	O2 Sensor Signal Circuit Shorted to Heater Circuit Bank 2 Sensor 1
P2235	O2 Sensor Signal Circuit Shorted to Heater Circuit Bank 2 Sensor 2
P2236	O2 Sensor Signal Circuit Shorted to Heater Circuit Bank 2 Sensor 3
P2237	O2 Sensor Positive Current Control Circuit/Open Bank 1 Sensor 1
P2238	O2 Sensor Positive Current Control Circuit Low Bank 1 Sensor 1

P2239	O2 Sensor Positive Current Control Circuit High Bank 1 Sensor 1
P2240	O2 Sensor Positive Current Control Circuit/Open Bank 2 Sensor 1
P2241	O2 Sensor Positive Current Control Circuit Low Bank 2 Sensor 1
P2242	O2 Sensor Positive Current Control Circuit High Bank 2 Sensor 1
P2243	O2 Sensor Reference Voltage Circuit/Open Bank 1 Sensor 1
P2244	O2 Sensor Reference Voltage Performance Bank 1 Sensor 1
P2245	O2 Sensor Reference Voltage Circuit Low Bank 1 Sensor 1
P2246	O2 Sensor Reference Voltage Circuit High Bank 1 Sensor 1
P2247	O2 Sensor Reference Voltage Circuit/Open Bank 2 Sensor 1
P2248	O2 Sensor Reference Voltage Performance Bank 2 Sensor 1
P2249	O2 Sensor Reference Voltage Circuit Low Bank 2 Sensor 1
P2250	O2 Sensor Reference Voltage Circuit High Bank 2 Sensor 1
P2251	O2 Sensor Negative Current Control Circuit/Open Bank 1 Sensor 1
P2252	O2 Sensor Negative Current Control Circuit Low Bank 1 Sensor 1
P2253	O2 Sensor Negative Current Control Circuit High Bank 1 Sensor 1
P2254	O2 Sensor Negative Current Control Circuit/Open Bank 2 Sensor 1
P2255	O2 Sensor Negative Current Control Circuit Low Bank 2 Sensor 1
P2256	O2 Sensor Negative Current Control Circuit High Bank 2 Sensor 1
P2257	Secondary Air Injection System Control "A" Circuit Low
P2258	Secondary Air Injection System Control "A" Circuit High
P2259	Secondary Air Injection System Control "B" Circuit Low
P2260	Secondary Air Injection System Control "B" Circuit High
P2261	Turbocharger/Supercharger Bypass Valve - Mechanical
P2262	Turbocharger/Supercharger Boost Pressure Not Detected -Mechanical
P2263	Turbocharger/Supercharger Boost System Performance
P2264	Water in Fuel Sensor Circuit
P2265	Water in Fuel Sensor Circuit Range/Performance
P2266	Water in Fuel Sensor Circuit Low
P2267	Water in Fuel Sensor Circuit High
P2268	Water in Fuel Sensor Circuit Intermittent
P2269	Water in Fuel Condition
P226A	Water in Fuel Lamp Control Circuit
P226B	Turbocharger/Supercharger Boost Pressure Too High - Mechanical
P2270	O2 Sensor Signal Biased/Stuck Lean Bank 1 Sensor 2
P2271	O2 Sensor Signal Biased/Stuck Rich Bank 1 Sensor 2
P2272	O2 Sensor Signal Biased/Stuck Lean Bank 2 Sensor 2
P2273	O2 Sensor Signal Biased/Stuck Rich Bank 2 Sensor 2
P2274	O2 Sensor Signal Biased/Stuck Lean Bank 1 Sensor 3

P2275	O2 Sensor Signal Biased/Stuck Rich Bank 1 Sensor 3
P2276	O2 Sensor Signal Biased/Stuck Lean Bank 2 Sensor 3
P2277	O2 Sensor Signal Biased/Stuck Rich Bank 2 Sensor 3
P2278	O2 Sensor Signals Swapped Bank 1 Sensor 3/Bank 2 Sensor 3
P2279	Intake Air System Leak
P2280	Air Flow Restriction/Air Leak Between Air Filter and MAF
P2281	Air Leak Between MAF and Throttle Body
P2282	Air Leak Between Throttle Body and Intake Valves
P2283	Injector Control Pressure Sensor Circuit
P2284	Injector Control Pressure Sensor Circuit Range/Performance
P2285	Injector Control Pressure Sensor Circuit Low
P2286	Injector Control Pressure Sensor Circuit High
P2287	Injector Control Pressure Sensor Circuit Intermittent
P2288	Injector Control Pressure Too High
P2289	Injector Control Pressure Too High - Engine Off
P228A	Fuel Pressure Regulator 1 - Forced Engine Shutdown
P228B	Fuel Pressure Regulator 2 - Forced Engine Shutdown
P228C	Fuel Pressure Regulator 1 Exceeded Control Limits - Pressure Too Low
P228D	Fuel Pressure Regulator 1 Exceeded Control Limits - Pressure Too High
P228E	Fuel Pressure Regulator 1 Exceeded Learning Limits - Too Low
P228F	Fuel Pressure Regulator 1 Exceeded Learning Limits - Too High
P2290	Injector Control Pressure Too Low
P2291	Injector Control Pressure Too Low - Engine Cranking
P2292	Injector Control Pressure Erratic
P2293	Fuel Pressure Regulator 2 Performance
P2294	Fuel Pressure Regulator 2 Control Circuit/Open
P2295	Fuel Pressure Regulator 2 Control Circuit Low
P2296	Fuel Pressure Regulator 2 Control Circuit High
P2297	O2 Sensor Out of Range During Deceleration Bank 1 Sensor 1
P2298	O2 Sensor Out of Range During Deceleration Bank 2 Sensor 1
P2299	Brake Pedal Position/Accelerator Pedal Position Incompatible
P229A	Fuel Pressure Regulator 2 Exceeded Control Limits - Pressure Too Low
P229B	Fuel Pressure Regulator 2 Exceeded Control Limits - Pressure Too High
P229C	Fuel Pressure Regulator 2 Exceeded Learning Limits - Too Low
P229D	Fuel Pressure Regulator 2 Exceeded Learning Limits - Too High
P2300	Ignition Coil "A" Primary Control Circuit Low
P2301	Ignition Coil "A" Primary Control Circuit High
P2302	Ignition Coil "A" Secondary Circuit

	·
P2303	Ignition Coil "B" Primary Control Circuit Low
P2304	Ignition Coil "B" Primary Control Circuit High
P2305	Ignition Coil "B" Secondary Circuit
P2306	Ignition Coil "C" Primary Control Circuit Low
P2307	Ignition Coil "C" Primary Control Circuit High
P2308	Ignition Coil "C" Secondary Circuit
P2309	Ignition Coil "D" Primary Control Circuit Low
P2310	Ignition Coil "D" Primary Control Circuit High
P2311	Ignition Coil "D" Secondary Circuit
P2312	Ignition Coil "E" Primary Control Circuit Low
P2313	Ignition Coil "E" Primary Control Circuit High
P2314	Ignition Coil "E" Secondary Circuit
P2315	Ignition Coil "F" Primary Control Circuit Low
P2316	Ignition Coil "F" Primary Control Circuit High
P2317	Ignition Coil "F" Secondary Circuit
P2318	Ignition Coil "G" Primary Control Circuit Low
P2319	Ignition Coil "G" Primary Control Circuit High
P2320	Ignition Coil "G" Secondary Circuit
P2321	Ignition Coil "H" Primary Control Circuit Low
P2322	Ignition Coil "H" Primary Control Circuit High
P2323	Ignition Coil "H" Secondary Circuit
P2324	Ignition Coil "I" Primary Control Circuit Low
P2325	Ignition Coil "I" Primary Control Circuit High
P2326	Ignition Coil "I" Secondary Circuit
P2327	Ignition Coil "J" Primary Control Circuit Low
P2328	Ignition Coil "J" Primary Control Circuit High
P2329	Ignition Coil "J" Secondary Circuit
P2330	Ignition Coil "K" Primary Control Circuit Low
P2331	Ignition Coil "K" Primary Control Circuit High
P2332	Ignition Coil "K" Secondary Circuit
P2333	Ignition Coil "L" Primary Control Circuit Low
P2334	Ignition Coil "L" Primary Control Circuit High
P2335	Ignition Coil "L" Secondary Circuit
P2336	Cylinder 1 Above Knock Threshold
P2337	Cylinder 2 Above Knock Threshold
P2338	Cylinder 3 Above Knock Threshold
P2339	Cylinder 4 Above Knock Threshold
P2340	Cylinder 5 Above Knock Threshold

P2341	Cylinder 6 Above Knock Threshold
P2342	Cylinder 7 Above Knock Threshold
P2343	Cylinder 8 Above Knock Threshold
P2344	Cylinder 9 Above Knock Threshold
P2345	Cylinder 10 Above Knock Threshold
P2346	Cylinder 11 Above Knock Threshold
P2347	Cylinder 12 Above Knock Threshold
P2400	Evaporative Emission System Leak Detection Pump Control Circuit/Open
P2401	Evaporative Emission System Leak Detection Pump Control Circuit Low
P2402	Evaporative Emission System Leak Detection Pump Control Circuit High
P2403	Evaporative Emission System Leak Detection Pump Sense Circuit/Open
P2404	Evaporative Emission System Leak Detection Pump Sense Circuit
F2404	Range/Performance
P2405	Evaporative Emission System Leak Detection Pump Sense Circuit Low
P2406	Evaporative Emission System Leak Detection Pump Sense Circuit High
P2407	Evaporative Emission System Leak Detection Pump Sense Circuit
F2407	Intermittent/Erratic
P2408	Fuel Cap Sensor/Switch Circuit
P2409	Fuel Cap Sensor/Switch Circuit Range/Performance
P240A	Evaporative Emission System Leak Detection Pump Heater Control Circuit/Open
P240B	Evaporative Emission System Leak Detection Pump Heater Control Circuit Low
P240C	Evaporative Emission System Leak Detection Pump Heater Control Circuit High
P2410	Fuel Cap Sensor/Switch Circuit Low
P2411	Fuel Cap Sensor/Switch Circuit High
P2412	Fuel Cap Sensor/Switch Circuit Intermittent/Erratic
P2413	Exhaust Gas Recirculation System Performance
P2414	O2 Sensor Exhaust Sample Error Bank 1 Sensor 1
P2415	O2 Sensor Exhaust Sample Error Bank 2 Sensor 1
P2416	O2 Sensor Signals Swapped Bank 1 Sensor 2/Bank 1 Sensor 3
P2417	O2 Sensor Signals Swapped Bank 2 Sensor 2/Bank 2 Sensor 3
P2418	Evaporative Emission System Switching Valve Control Circuit/Open
P2419	Evaporative Emission System Switching Valve Control Circuit Low
P2420	Evaporative Emission System Switching Valve Control Circuit High
P2421	Evaporative Emission System Vent Valve Stuck Open
P2422	Evaporative Emission System Vent Valve Stuck Closed
P2423	HC Adsorption Catalyst Efficiency Below Threshold Bank 1
P2424	HC Adsorption Catalyst Efficiency Below Threshold Bank 2
P2425	Exhaust Gas Recirculation Cooling Valve Control Circuit/Open
	<del></del>

P2426	Exhaust Gas Recirculation Cooling Valve Control Circuit Low
P2427	Exhaust Gas Recirculation Cooling Valve Control Circuit High
P2428	Exhaust Gas Temperature Too High Bank 1
P2429	Exhaust Gas Temperature Too High Bank 2
P242A	Exhaust Gas Temperature Sensor Circuit Bank 1 Sensor 3
P242B	Exhaust Gas Temperature Sensor Circuit Range/Performance Bank 1 Sensor 3
P242C	Exhaust Gas Temperature Sensor Circuit Low Bank 1 Sensor 3
P242D	Exhaust Gas Temperature Sensor Circuit High Bank 1 Sensor 3
P242E	Exhaust Gas Temperature Sensor Circuit Intermittent/Erratic Bank 1 Sensor 3
P242F	Diesel Particulate Filter Restriction - Ash Accumulation
P2430	Secondary Air Injection System Air Flow/Pressure Sensor Circuit Bank 1
P2431	Secondary Air Injection System Air Flow/Pressure Sensor Circuit
P2431	Range/Performance Bank 1
P2432	Secondary Air Injection System Air Flow/Pressure Sensor Circuit Low Bank 1
P2433	Secondary Air Injection System Air Flow/Pressure Sensor Circuit High Bank 1
P2434	Secondary Air Injection System Air Flow/Pressure Sensor Circuit
P2434	Intermittent/Erratic Bank 1
P2435	Secondary Air Injection System Air Flow/Pressure Sensor Circuit Bank 2
P2436	Secondary Air Injection System Air Flow/Pressure Sensor Circuit
F2430	Range/Performance Bank 2
P2437	Secondary Air Injection System Air Flow/Pressure Sensor Circuit Low Bank 2
P2438	Secondary Air Injection System Air Flow/Pressure Sensor Circuit High Bank 2
P2439	Secondary Air Injection System Air Flow/Pressure Sensor Circuit
F 2439	Intermittent/Erratic Bank 2
P2440	Secondary Air Injection System Switching Valve Stuck Open Bank 1
P2441	Secondary Air Injection System Switching Valve Stuck Closed Bank 1
P2442	Secondary Air Injection System Switching Valve Stuck Open Bank 2
P2443	Secondary Air Injection System Switching Valve Stuck Closed Bank 2
P2444	Secondary Air Injection System Pump Stuck On Bank 1
P2445	Secondary Air Injection System Pump Stuck Off Bank 1
P2446	Secondary Air Injection System Pump Stuck On Bank 2
P2447	Secondary Air Injection System Pump Stuck Off Bank 2
P2448	Secondary Air Injection System High Air Flow Bank 1
P2449	Secondary Air Injection System High Air Flow Bank 2
P244A	Diesel Particulate Filter Differential Pressure Too Low Bank 1
P244B	Diesel Particulate Filter Differential Pressure Too High Bank 1
P244C	Exhaust Temperature Too Low For Particulate Filter Regeneration Bank 1
P244D	Exhaust Temperature Too High For Particulate Filter Regeneration Bank 1
· ·	

P244E Exhaust Temperature Too Low For Particulate Filter Regeneration Bank 2 P244F Exhaust Temperature Too High For Particulate Filter Regeneration Bank 2 P2450 Evaporative Emission System Switching Valve Performance/Stuck Open P2451 Evaporative Emission System Switching Valve Stuck Closed P2452 Diesel Particulate Filter Pressure Sensor "A" Circuit Range/Performance P2453 Diesel Particulate Filter Pressure Sensor "A" Circuit Low P2454 Diesel Particulate Filter Pressure Sensor "A" Circuit Low P2455 Diesel Particulate Filter Pressure Sensor "A" Circuit High P2456 Diesel Particulate Filter Pressure Sensor "A" Circuit Intermittent/Erratic P2457 Exhaust Gas Recirculation Cooling System Performance P2458 Diesel Particulate Filter Regeneration Duration P2459 Diesel Particulate Filter Regeneration Dreation P2450 Diesel Particulate Filter Regeneration Frequency P2451 Exhaust Gas Recirculation Cooler Bypass Control Circuit Ange/Performance P2452 Exhaust Gas Recirculation Cooler Bypass Control Circuit Low P245B Exhaust Gas Recirculation Cooler Bypass Control Circuit Low P245C Exhaust Gas Recirculation Cooler Bypass Control Circuit High P245E Diesel Particulate Filter Pressure Sensor "B" Circuit Low P245D Diesel Particulate Filter Pressure Sensor "B" Circuit Low P245D Diesel Particulate Filter Pressure Sensor "B" Circuit Low P2461 Diesel Particulate Filter Pressure Sensor "B" Circuit Low P2461 Diesel Particulate Filter Pressure Sensor "B" Circuit High P2462 Diesel Particulate Filter Pressure Sensor "B" Circuit High P2463 Diesel Particulate Filter Pressure Sensor "B" Circuit High P2464 Diesel Particulate Filter Pressure Sensor "B" Circuit High Bank 2 P2466 Exhaust Gas Temperature Sensor Circuit Range/Performance Bank 2 Sensor 3 P2468 Exhaust Gas Temperature Sensor Circuit Range/Performance Bank 2 Sensor 3 P2469 Exhaust Gas Temperature Sensor Circuit Range/Performance Bank 2 Sensor 3 P2460 Diesel Particulate Filter Pressure Sensor Circuit Range/Performance Bank 2 Sensor 3 P2461 Exhaust Gas Temperature Sensor Circuit Range/Pe		
P2450 Evaporative Emission System Switching Valve Performance/Stuck Open P2451 Evaporative Emission System Switching Valve Stuck Closed P2452 Diesel Particulate Filter Pressure Sensor "A" Circuit P2453 Diesel Particulate Filter Pressure Sensor "A" Circuit Range/Performance P2454 Diesel Particulate Filter Pressure Sensor "A" Circuit Low P2455 Diesel Particulate Filter Pressure Sensor "A" Circuit High P2456 Diesel Particulate Filter Pressure Sensor "A" Circuit Intermittent/Erratic P2457 Exhaust Gas Recirculation Cooling System Performance P2458 Diesel Particulate Filter Regeneration Duration P2459 Diesel Particulate Filter Regeneration Duration P2450 Diesel Particulate Filter Regeneration Frequency P2451 Exhaust Gas Recirculation Cooler Bypass Control Circuit Range/Performance P2452 Exhaust Gas Recirculation Cooler Bypass Control Circuit Range/Performance P2453 Exhaust Gas Recirculation Cooler Bypass Control Circuit Low P2454 Exhaust Gas Recirculation Cooler Bypass Control Circuit Low P2455 Diesel Particulate Filter Pressure Sensor "B" Circuit P2456 Diesel Particulate Filter Pressure Sensor "B" Circuit High P2457 Diesel Particulate Filter Pressure Sensor "B" Circuit Low P2460 Diesel Particulate Filter Pressure Sensor "B" Circuit Low P2461 Diesel Particulate Filter Pressure Sensor "B" Circuit High P2462 Diesel Particulate Filter Pressure Sensor "B" Circuit High P2463 Diesel Particulate Filter Pressure Sensor "B" Circuit High P2464 Diesel Particulate Filter Pressure Sensor "B" Circuit High P2465 Diesel Particulate Filter Pressure Sensor "B" Circuit Bank 2 P2466 Exhaust Gas Temperature Sensor Circuit Bank 2 Sensor 3 P2467 Exhaust Gas Temperature Sensor Circuit Range/Performance Bank 2 Sensor 3 P2468 Exhaust Gas Temperature Sensor Circuit Range/Performance Bank 2 Sensor 3 P2469 Exhaust Gas Temperature Sensor Circuit Bank 1 Sensor 4 P2460 Diesel Particulate Filter Pressure Sensor Circuit Bank 1 Sensor 4 P2461 Exhaust Gas Temperature Sensor Circuit Low Bank 1 Sensor 4 P2462 Exhaust Gas Temperature Sensor Circuit High B	P244E	Exhaust Temperature Too Low For Particulate Filter Regeneration Bank 2
P2451 Evaporative Emission System Switching Valve Stuck Closed P2452 Diesel Particulate Filter Pressure Sensor "A" Circuit P2453 Diesel Particulate Filter Pressure Sensor "A" Circuit Range/Performance P2454 Diesel Particulate Filter Pressure Sensor "A" Circuit Low P2455 Diesel Particulate Filter Pressure Sensor "A" Circuit High P2456 Diesel Particulate Filter Pressure Sensor "A" Circuit Intermittent/Erratic P2457 Exhaust Gas Recirculation Cooling System Performance P2458 Diesel Particulate Filter Regeneration Duration P2459 Diesel Particulate Filter Regeneration Duration P2450 Diesel Particulate Filter Regeneration Frequency P2451 Exhaust Gas Recirculation Cooler Bypass Control Circuit/Open P2452 Exhaust Gas Recirculation Cooler Bypass Control Circuit Low P2450 Exhaust Gas Recirculation Cooler Bypass Control Circuit High P2451 Exhaust Gas Recirculation Cooler Bypass Control Circuit High P2452 Diesel Particulate Filter Pressure Sensor "B" Circuit Range/Performance P2453 Diesel Particulate Filter Pressure Sensor "B" Circuit Range/Performance P2454 Diesel Particulate Filter Pressure Sensor "B" Circuit Range/Performance P2455 Diesel Particulate Filter Pressure Sensor "B" Circuit High P2456 Diesel Particulate Filter Pressure Sensor "B" Circuit High P2461 Diesel Particulate Filter Pressure Sensor "B" Circuit Intermittent/Erratic P2463 Diesel Particulate Filter Pressure Sensor "B" Circuit Bank 2 P2464 Diesel Particulate Filter Pressure Sensor "B" Circuit Bank 2 P2465 Diesel Particulate Filter Differential Pressure Too Low Bank 2 P2466 Exhaust Gas Temperature Sensor Circuit Bank 2 Sensor 3 P2468 Exhaust Gas Temperature Sensor Circuit Bank 2 Sensor 3 P2468 Exhaust Gas Temperature Sensor Circuit Range/Performance Bank 2 Sensor 3 P2469 Exhaust Gas Temperature Sensor Circuit High Bank 2 Sensor 3 P2460 Diesel Particulate Filter Pressure Sensor "A"/"B" Correlation P2461 Diesel Particulate Filter Pressure Sensor "Gricuit High Bank 2 Sensor 3 P2462 Exhaust Gas Temperature Sensor Circuit Range/Performance Bank 1 Sensor 4 P2460	P244F	Exhaust Temperature Too High For Particulate Filter Regeneration Bank 2
P2452 Diesel Particulate Filter Pressure Sensor "A" Circuit P2453 Diesel Particulate Filter Pressure Sensor "A" Circuit Range/Performance P2454 Diesel Particulate Filter Pressure Sensor "A" Circuit Low P2455 Diesel Particulate Filter Pressure Sensor "A" Circuit High P2456 Diesel Particulate Filter Pressure Sensor "A" Circuit Intermittent/Erratic P2457 Exhaust Gas Recirculation Cooling System Performance P2458 Diesel Particulate Filter Regeneration Duration P2459 Diesel Particulate Filter Regeneration Duration P2459 Diesel Particulate Filter Regeneration Frequency P2450 Exhaust Gas Recirculation Cooler Bypass Control Circuit Range/Performance P2450 Exhaust Gas Recirculation Cooler Bypass Control Circuit Low P2451 Exhaust Gas Recirculation Cooler Bypass Control Circuit Low P2452 Exhaust Gas Recirculation Cooler Bypass Control Circuit High P2455 Diesel Particulate Filter Pressure Sensor "B" Circuit P2456 Diesel Particulate Filter Pressure Sensor "B" Circuit Range/Performance P2460 Diesel Particulate Filter Pressure Sensor "B" Circuit Low P2461 Diesel Particulate Filter Pressure Sensor "B" Circuit Low P2462 Diesel Particulate Filter Pressure Sensor "B" Circuit Intermittent/Erratic P2463 Diesel Particulate Filter Pressure Sensor "B" Circuit Intermittent/Erratic P2464 Diesel Particulate Filter Pressure Sensor "B" Circuit Intermittent/Erratic P2465 Diesel Particulate Filter Differential Pressure Too Low Bank 2 P2466 Exhaust Gas Temperature Sensor Circuit Bank 2 Sensor 3 P2467 Exhaust Gas Temperature Sensor Circuit Bank 2 Sensor 3 P2468 Exhaust Gas Temperature Sensor Circuit Range/Performance Bank 2 Sensor 3 P2469 Exhaust Gas Temperature Sensor Circuit Intermittent/Erratic Bank 2 Sensor 3 P2460 Diesel Particulate Filter Pressure Sensor Circuit Bank 2 Sensor 3 P2461 Exhaust Gas Temperature Sensor Circuit Bank 1 Sensor 4 P2462 Diesel Particulate Filter Pressure Sensor Circuit Bank 1 Sensor 4 P2464 Exhaust Gas Temperature Sensor Circuit Bank 1 Sensor 4 P2470 Exhaust Gas Temperature Sensor Circuit Bank 1 Sensor 4 P2471 Exh	P2450	Evaporative Emission System Switching Valve Performance/Stuck Open
P2453 Diesel Particulate Filter Pressure Sensor "A" Circuit Range/Performance P2454 Diesel Particulate Filter Pressure Sensor "A" Circuit Low P2455 Diesel Particulate Filter Pressure Sensor "A" Circuit High P2456 Diesel Particulate Filter Pressure Sensor "A" Circuit Intermittent/Erratic P2457 Exhaust Gas Recirculation Cooling System Performance P2458 Diesel Particulate Filter Regeneration Duration P2459 Diesel Particulate Filter Regeneration Exhaust Gas Recirculation Cooler Bypass Control Circuit/Open P2458 Exhaust Gas Recirculation Cooler Bypass Control Circuit Range/Performance P2450 Exhaust Gas Recirculation Cooler Bypass Control Circuit Range/Performance P2451 Exhaust Gas Recirculation Cooler Bypass Control Circuit Range/Performance P2452 Exhaust Gas Recirculation Cooler Bypass Control Circuit High P2453 Diesel Particulate Filter Pressure Sensor "B" Circuit Range/Performance P2454 Exhaust Gas Recirculation Cooler Bypass Control Circuit High P2455 Diesel Particulate Filter Pressure Sensor "B" Circuit Range/Performance P2460 Diesel Particulate Filter Pressure Sensor "B" Circuit Low P2461 Diesel Particulate Filter Pressure Sensor "B" Circuit Intermittent/Erratic P2462 Diesel Particulate Filter Pressure Sensor "B" Circuit Intermittent/Erratic P2463 Diesel Particulate Filter Restriction - Soot Accumulation P2464 Diesel Particulate Filter Differential Pressure Too Low Bank 2 P2465 Diesel Particulate Filter Differential Pressure Too High Bank 2 P2466 Exhaust Gas Temperature Sensor Circuit Range/Performance Bank 2 Sensor 3 P2467 Exhaust Gas Temperature Sensor Circuit Range/Performance Bank 2 Sensor 3 P2468 Exhaust Gas Temperature Sensor Circuit Intermittent/Erratic Bank 2 Sensor 3 P2469 Exhaust Gas Temperature Sensor Circuit Range/Performance Bank 2 Sensor 3 P2469 Exhaust Gas Temperature Sensor Circuit Range/Performance Bank 2 Sensor 3 P2460 Diesel Particulate Filter Restriction - Forced Limited Power P2460 Diesel Particulate Filter Restriction - Forced Limited Power P2460 Diesel Particulate Filter Restriction - Fo	P2451	Evaporative Emission System Switching Valve Stuck Closed
P2454 Diesel Particulate Filter Pressure Sensor "A" Circuit Low P2455 Diesel Particulate Filter Pressure Sensor "A" Circuit High P2456 Diesel Particulate Filter Pressure Sensor "A" Circuit Intermittent/Erratic P2457 Exhaust Gas Recirculation Cooling System Performance P2458 Diesel Particulate Filter Regeneration Duration P2459 Diesel Particulate Filter Regeneration Frequency P2450 Diesel Particulate Filter Regeneration Frequency P2451 Exhaust Gas Recirculation Cooler Bypass Control Circuit (Poen P2452 Exhaust Gas Recirculation Cooler Bypass Control Circuit Range/Performance P2450 Exhaust Gas Recirculation Cooler Bypass Control Circuit Low P2451 Exhaust Gas Recirculation Cooler Bypass Control Circuit High P2452 Diesel Particulate Filter Pressure Sensor "B" Circuit P2453 Diesel Particulate Filter Pressure Sensor "B" Circuit Range/Performance P2464 Diesel Particulate Filter Pressure Sensor "B" Circuit Low P2465 Diesel Particulate Filter Pressure Sensor "B" Circuit High P2462 Diesel Particulate Filter Pressure Sensor "B" Circuit Intermittent/Erratic P2463 Diesel Particulate Filter Pressure Sensor "B" Circuit Intermittent/Erratic P2464 Diesel Particulate Filter Pressure Sensor "B" Circuit Intermittent/Erratic P2465 Diesel Particulate Filter Pressure Sensor "B" Circuit Bank 2 P2466 Exhaust Gas Temperature Sensor Circuit Bank 2 Sensor 3 P2467 Exhaust Gas Temperature Sensor Circuit Bank 2 Sensor 3 P2468 Exhaust Gas Temperature Sensor Circuit High Bank 2 Sensor 3 P2469 Exhaust Gas Temperature Sensor Circuit High Bank 2 Sensor 3 P2469 Exhaust Gas Temperature Sensor Circuit High Bank 2 Sensor 3 P2469 Exhaust Gas Temperature Sensor Circuit High Bank 2 Sensor 3 P2460 Diesel Particulate Filter Pressure Sensor Circuit High Bank 2 Sensor 3 P2461 Exhaust Gas Temperature Sensor Circuit High Bank 2 Sensor 3 P2462 Exhaust Gas Temperature Sensor Circuit High Bank 2 Sensor 3 P2463 P2464 Diesel Particulate Filter Pressure Sensor Circuit High Bank 1 Sensor 4 P2465 Exhaust Gas Temperature Sensor Circuit Bank 1 Sensor 4 P2467 Exhaust Ga	P2452	Diesel Particulate Filter Pressure Sensor "A" Circuit
P2455 Diesel Particulate Filter Pressure Sensor "A" Circuit High P2456 Diesel Particulate Filter Pressure Sensor "A" Circuit Intermittent/Erratic P2457 Exhaust Gas Recirculation Cooling System Performance P2458 Diesel Particulate Filter Regeneration Duration P2459 Diesel Particulate Filter Regeneration Frequency P2454 Exhaust Gas Recirculation Cooler Bypass Control Circuit/Open P245B Exhaust Gas Recirculation Cooler Bypass Control Circuit Range/Performance P245C Exhaust Gas Recirculation Cooler Bypass Control Circuit Low P245D Exhaust Gas Recirculation Cooler Bypass Control Circuit High P245E Diesel Particulate Filter Pressure Sensor "B" Circuit High P245E Diesel Particulate Filter Pressure Sensor "B" Circuit Range/Performance P2460 Diesel Particulate Filter Pressure Sensor "B" Circuit Range/Performance P2461 Diesel Particulate Filter Pressure Sensor "B" Circuit Low P2462 Diesel Particulate Filter Pressure Sensor "B" Circuit High P2462 Diesel Particulate Filter Pressure Sensor "B" Circuit Intermittent/Erratic P2463 Diesel Particulate Filter Pressure Sensor "B" Circuit Intermittent/Erratic P2464 Diesel Particulate Filter Differential Pressure Too Low Bank 2 P2465 Diesel Particulate Filter Differential Pressure Too High Bank 2 P2466 Exhaust Gas Temperature Sensor Circuit Bank 2 Sensor 3 P2467 Exhaust Gas Temperature Sensor Circuit Range/Performance Bank 2 Sensor 3 P2468 Exhaust Gas Temperature Sensor Circuit High Bank 2 Sensor 3 P2469 Exhaust Gas Temperature Sensor Circuit High Bank 2 Sensor 3 P2460 Diesel Particulate Filter Restriction - Forced Limited Power P2460 Diesel Particulate Filter Restriction - Forced Limited Power P2460 Diesel Particulate Filter Restriction - Forced Limited Power P2461 Exhaust Gas Temperature Sensor Circuit Bank 1 Sensor 4 P2462 Exhaust Gas Temperature Sensor Circuit Bank 1 Sensor 4 P2463 Exhaust Gas Temperature Sensor Circuit Bank 1 Sensor 4 P2464 Exhaust Gas Temperature Sensor Circuit Low Bank 1 Sensor 4 P2470 Exhaust Gas Temperature Sensor Circuit Low Bank 1 Sensor 4	P2453	Diesel Particulate Filter Pressure Sensor "A" Circuit Range/Performance
P2456 Diesel Particulate Filter Pressure Sensor "A" Circuit Intermittent/Erratic P2457 Exhaust Gas Recirculation Cooling System Performance P2458 Diesel Particulate Filter Regeneration Duration P2459 Diesel Particulate Filter Regeneration Frequency P2454 Exhaust Gas Recirculation Cooler Bypass Control Circuit/Open P245B Exhaust Gas Recirculation Cooler Bypass Control Circuit Range/Performance P245C Exhaust Gas Recirculation Cooler Bypass Control Circuit Low P245D Exhaust Gas Recirculation Cooler Bypass Control Circuit Low P245D Exhaust Gas Recirculation Cooler Bypass Control Circuit High P245E Diesel Particulate Filter Pressure Sensor "B" Circuit Range/Performance P245D Diesel Particulate Filter Pressure Sensor "B" Circuit Range/Performance P245D Diesel Particulate Filter Pressure Sensor "B" Circuit Range/Performance P245D Diesel Particulate Filter Pressure Sensor "B" Circuit High P245D Diesel Particulate Filter Pressure Sensor "B" Circuit High P2461 Diesel Particulate Filter Pressure Sensor "B" Circuit Intermittent/Erratic P2463 Diesel Particulate Filter Pressure Sensor "B" Circuit Intermittent/Erratic P2464 Diesel Particulate Filter Differential Pressure Too Low Bank 2 P2465 Diesel Particulate Filter Differential Pressure Too Low Bank 2 P2466 Exhaust Gas Temperature Sensor Circuit Range/Performance Bank 2 Sensor 3 P2467 Exhaust Gas Temperature Sensor Circuit Range/Performance Bank 2 Sensor 3 P2468 Exhaust Gas Temperature Sensor Circuit High Bank 2 Sensor 3 P2469 Exhaust Gas Temperature Sensor Circuit High Bank 2 Sensor 3 P2469 Diesel Particulate Filter Restriction - Forced Limited Power P2460 Diesel Particulate Filter Pressure Sensor "A"/"B" Correlation P246E Exhaust Gas Temperature Sensor Circuit Bank 1 Sensor 4 P246F Exhaust Gas Temperature Sensor Circuit Bank 1 Sensor 4 P2470 Exhaust Gas Temperature Sensor Circuit Low Bank 1 Sensor 4 P2471 Exhaust Gas Temperature Sensor Circuit Intermittent/Erratic Bank 1 Sensor 4 P2472 Exhaust Gas Temperature Sensor Circuit Intermittent/Erratic Bank 1 Sensor 4	P2454	Diesel Particulate Filter Pressure Sensor "A" Circuit Low
P2457 Exhaust Gas Recirculation Cooling System Performance P2458 Diesel Particulate Filter Regeneration Duration P2459 Diesel Particulate Filter Regeneration Frequency P245A Exhaust Gas Recirculation Cooler Bypass Control Circuit/Open P245B Exhaust Gas Recirculation Cooler Bypass Control Circuit Range/Performance P245C Exhaust Gas Recirculation Cooler Bypass Control Circuit Low P245D Exhaust Gas Recirculation Cooler Bypass Control Circuit High P245E Diesel Particulate Filter Pressure Sensor "B" Circuit P245F Diesel Particulate Filter Pressure Sensor "B" Circuit Range/Performance P2460 Diesel Particulate Filter Pressure Sensor "B" Circuit Low P2461 Diesel Particulate Filter Pressure Sensor "B" Circuit High P2462 Diesel Particulate Filter Pressure Sensor "B" Circuit Intermittent/Erratic P2463 Diesel Particulate Filter Pressure Sensor "B" Circuit Intermittent/Erratic P2464 Diesel Particulate Filter Differential Pressure Too Low Bank 2 P2465 Diesel Particulate Filter Differential Pressure Too Low Bank 2 P2466 Exhaust Gas Temperature Sensor Circuit Bank 2 Sensor 3 P2467 Exhaust Gas Temperature Sensor Circuit Range/Performance Bank 2 Sensor 3 P2468 Exhaust Gas Temperature Sensor Circuit High Bank 2 Sensor 3 P2469 Exhaust Gas Temperature Sensor Circuit High Bank 2 Sensor 3 P2460 Diesel Particulate Filter Restriction - Forced Limited Power P2460 Diesel Particulate Filter Restriction - Forced Limited Power P2461 Exhaust Gas Temperature Sensor Circuit Range/Performance Bank 2 Sensor 3 P2462 Exhaust Gas Temperature Sensor Circuit Range/Performance Bank 1 Sensor 4 P2464 Exhaust Gas Temperature Sensor Circuit Bank 1 Sensor 4 P2465 Exhaust Gas Temperature Sensor Circuit Range/Performance Bank 1 Sensor 4 P2470 Exhaust Gas Temperature Sensor Circuit High Bank 1 Sensor 4 P2471 Exhaust Gas Temperature Sensor Circuit High Bank 1 Sensor 4 P2472 Exhaust Gas Temperature Sensor Circuit High Bank 1 Sensor 4	P2455	Diesel Particulate Filter Pressure Sensor "A" Circuit High
P2458 Diesel Particulate Filter Regeneration Duration P2459 Diesel Particulate Filter Regeneration Frequency P245A Exhaust Gas Recirculation Cooler Bypass Control Circuit/Open P245B Exhaust Gas Recirculation Cooler Bypass Control Circuit Range/Performance P245C Exhaust Gas Recirculation Cooler Bypass Control Circuit Low P245D Exhaust Gas Recirculation Cooler Bypass Control Circuit High P245E Diesel Particulate Filter Pressure Sensor "B" Circuit P245F Diesel Particulate Filter Pressure Sensor "B" Circuit Range/Performance P2460 Diesel Particulate Filter Pressure Sensor "B" Circuit Low P2461 Diesel Particulate Filter Pressure Sensor "B" Circuit High P2462 Diesel Particulate Filter Pressure Sensor "B" Circuit Intermittent/Erratic P2463 Diesel Particulate Filter Pressure Sensor "B" Circuit Intermittent/Erratic P2464 Diesel Particulate Filter Pressure Sensor "B" Circuit Intermittent/Erratic P2465 Diesel Particulate Filter Differential Pressure Too Low Bank 2 P2466 Exhaust Gas Temperature Sensor Circuit Bank 2 Sensor 3 P2467 Exhaust Gas Temperature Sensor Circuit Range/Performance Bank 2 Sensor 3 P2468 Exhaust Gas Temperature Sensor Circuit Low Bank 2 Sensor 3 P2469 Exhaust Gas Temperature Sensor Circuit High Bank 2 Sensor 3 P2460 Diesel Particulate Filter Restriction - Forced Limited Power P2460 Diesel Particulate Filter Pressure Sensor Circuit Intermittent/Erratic Bank 2 Sensor 3 P2468 Exhaust Gas Temperature Sensor Circuit Range/Performance Bank 1 Sensor 4 P2469 Exhaust Gas Temperature Sensor Circuit Range/Performance Bank 1 Sensor 4 P2460 Diesel Particulate Filter Pressure Sensor Circuit Bank 1 Sensor 4 P2461 Exhaust Gas Temperature Sensor Circuit Range/Performance Bank 1 Sensor 4 P2462 Exhaust Gas Temperature Sensor Circuit High Bank 1 Sensor 4 P2463 Exhaust Gas Temperature Sensor Circuit High Bank 1 Sensor 4 P2470 Exhaust Gas Temperature Sensor Circuit High Bank 1 Sensor 4 P2471 Exhaust Gas Temperature Sensor Circuit High Bank 1 Sensor 4	P2456	Diesel Particulate Filter Pressure Sensor "A" Circuit Intermittent/Erratic
P2459 Diesel Particulate Filter Regeneration Frequency P245A Exhaust Gas Recirculation Cooler Bypass Control Circuit/Open P245B Exhaust Gas Recirculation Cooler Bypass Control Circuit Range/Performance P245C Exhaust Gas Recirculation Cooler Bypass Control Circuit Low P245D Exhaust Gas Recirculation Cooler Bypass Control Circuit High P245E Diesel Particulate Filter Pressure Sensor "B" Circuit P245F Diesel Particulate Filter Pressure Sensor "B" Circuit Range/Performance P2460 Diesel Particulate Filter Pressure Sensor "B" Circuit Low P2461 Diesel Particulate Filter Pressure Sensor "B" Circuit Low P2462 Diesel Particulate Filter Pressure Sensor "B" Circuit Intermittent/Erratic P2463 Diesel Particulate Filter Pressure Sensor "B" Circuit Intermittent/Erratic P2464 Diesel Particulate Filter Restriction - Soot Accumulation P2464 Diesel Particulate Filter Differential Pressure Too Low Bank 2 P2465 Diesel Particulate Filter Differential Pressure Too High Bank 2 P2466 Exhaust Gas Temperature Sensor Circuit Bank 2 Sensor 3 P2467 Exhaust Gas Temperature Sensor Circuit Range/Performance Bank 2 Sensor 3 P2468 Exhaust Gas Temperature Sensor Circuit Low Bank 2 Sensor 3 P2469 Exhaust Gas Temperature Sensor Circuit High Bank 2 Sensor 3 P2460 Diesel Particulate Filter Restriction - Forced Limited Power P2460 Diesel Particulate Filter Restriction - Forced Limited Power P2461 Diesel Particulate Filter Restriction - Forced Limited Power P2462 Exhaust Gas Temperature Sensor Circuit Bank 1 Sensor 4 P2463 Exhaust Gas Temperature Sensor Circuit Range/Performance Bank 1 Sensor 4 P2464 Exhaust Gas Temperature Sensor Circuit Range/Performance Bank 1 Sensor 4 P2470 Exhaust Gas Temperature Sensor Circuit High Bank 1 Sensor 4 P2471 Exhaust Gas Temperature Sensor Circuit Intermittent/Erratic Bank 1 Sensor 4 P2472 Exhaust Gas Temperature Sensor Circuit Intermittent/Erratic Bank 1 Sensor 4	P2457	Exhaust Gas Recirculation Cooling System Performance
P245A Exhaust Gas Recirculation Cooler Bypass Control Circuit/Open P245B Exhaust Gas Recirculation Cooler Bypass Control Circuit Range/Performance P245C Exhaust Gas Recirculation Cooler Bypass Control Circuit Low P245D Exhaust Gas Recirculation Cooler Bypass Control Circuit High P245E Diesel Particulate Filter Pressure Sensor "B" Circuit P245F Diesel Particulate Filter Pressure Sensor "B" Circuit Range/Performance P2460 Diesel Particulate Filter Pressure Sensor "B" Circuit Low P2461 Diesel Particulate Filter Pressure Sensor "B" Circuit Low P2462 Diesel Particulate Filter Pressure Sensor "B" Circuit Intermittent/Erratic P2463 Diesel Particulate Filter Pressure Sensor "B" Circuit Intermittent/Erratic P2464 Diesel Particulate Filter Restriction - Soot Accumulation P2464 Diesel Particulate Filter Differential Pressure Too Low Bank 2 P2465 Diesel Particulate Filter Differential Pressure Too High Bank 2 P2466 Exhaust Gas Temperature Sensor Circuit Bank 2 Sensor 3 P2467 Exhaust Gas Temperature Sensor Circuit Range/Performance Bank 2 Sensor 3 P2468 Exhaust Gas Temperature Sensor Circuit Low Bank 2 Sensor 3 P2469 Exhaust Gas Temperature Sensor Circuit High Bank 2 Sensor 3 P2460 Exhaust Gas Temperature Sensor Circuit Intermittent/Erratic Bank 2 Sensor 3 P2461 Diesel Particulate Filter Restriction - Forced Limited Power P2462 Diesel Particulate Filter Restriction - Forced Limited Power P2463 Exhaust Gas Temperature Sensor Circuit Bank 1 Sensor 4 P2464 Exhaust Gas Temperature Sensor Circuit Range/Performance Bank 1 Sensor 4 P2465 Exhaust Gas Temperature Sensor Circuit Range/Performance Bank 1 Sensor 4 P2470 Exhaust Gas Temperature Sensor Circuit High Bank 1 Sensor 4 P2471 Exhaust Gas Temperature Sensor Circuit Intermittent/Erratic Bank 1 Sensor 4 P2472 Exhaust Gas Temperature Sensor Circuit Intermittent/Erratic Bank 1 Sensor 4	P2458	Diesel Particulate Filter Regeneration Duration
P245B Exhaust Gas Recirculation Cooler Bypass Control Circuit Range/Performance P245C Exhaust Gas Recirculation Cooler Bypass Control Circuit Low P245D Exhaust Gas Recirculation Cooler Bypass Control Circuit High P245E Diesel Particulate Filter Pressure Sensor "B" Circuit Range/Performance P246F Diesel Particulate Filter Pressure Sensor "B" Circuit Range/Performance P2460 Diesel Particulate Filter Pressure Sensor "B" Circuit Low P2461 Diesel Particulate Filter Pressure Sensor "B" Circuit High P2462 Diesel Particulate Filter Pressure Sensor "B" Circuit Intermittent/Erratic P2463 Diesel Particulate Filter Pressure Sensor "B" Circuit Intermittent/Erratic P2464 Diesel Particulate Filter Differential Pressure Too Low Bank 2 P2465 Diesel Particulate Filter Differential Pressure Too High Bank 2 P2466 Exhaust Gas Temperature Sensor Circuit Bank 2 Sensor 3 P2467 Exhaust Gas Temperature Sensor Circuit Range/Performance Bank 2 Sensor 3 P2468 Exhaust Gas Temperature Sensor Circuit Low Bank 2 Sensor 3 P2469 Exhaust Gas Temperature Sensor Circuit High Bank 2 Sensor 3 P2460 Diesel Particulate Filter Restriction - Forced Limited Power P2460 Diesel Particulate Filter Restriction - Forced Limited Power P2461 Diesel Particulate Filter Pressure Sensor Circuit Bank 1 Sensor 4 P2462 Exhaust Gas Temperature Sensor Circuit Range/Performance Bank 1 Sensor 4 P2464 Exhaust Gas Temperature Sensor Circuit Range/Performance Bank 1 Sensor 4 P2470 Exhaust Gas Temperature Sensor Circuit High Bank 1 Sensor 4 P2471 Exhaust Gas Temperature Sensor Circuit High Bank 1 Sensor 4 P2472 Exhaust Gas Temperature Sensor Circuit High Bank 1 Sensor 4 P2472 Exhaust Gas Temperature Sensor Circuit High Bank 1 Sensor 4 P2471 Exhaust Gas Temperature Sensor Circuit High Bank 1 Sensor 4 P2472 Exhaust Gas Temperature Sensor Circuit High Bank 1 Sensor 4	P2459	Diesel Particulate Filter Regeneration Frequency
P245C Exhaust Gas Recirculation Cooler Bypass Control Circuit Low P245D Exhaust Gas Recirculation Cooler Bypass Control Circuit High P245E Diesel Particulate Filter Pressure Sensor "B" Circuit P245F Diesel Particulate Filter Pressure Sensor "B" Circuit Range/Performance P2460 Diesel Particulate Filter Pressure Sensor "B" Circuit Low P2461 Diesel Particulate Filter Pressure Sensor "B" Circuit High P2462 Diesel Particulate Filter Pressure Sensor "B" Circuit Intermittent/Erratic P2463 Diesel Particulate Filter Pressure Sensor "B" Circuit Intermittent/Erratic P2464 Diesel Particulate Filter Differential Pressure Too Low Bank 2 P2465 Diesel Particulate Filter Differential Pressure Too High Bank 2 P2466 Exhaust Gas Temperature Sensor Circuit Bank 2 Sensor 3 P2467 Exhaust Gas Temperature Sensor Circuit Range/Performance Bank 2 Sensor 3 P2468 Exhaust Gas Temperature Sensor Circuit Low Bank 2 Sensor 3 P2469 Exhaust Gas Temperature Sensor Circuit High Bank 2 Sensor 3 P2460 Exhaust Gas Temperature Sensor Circuit High Bank 2 Sensor 3 P2460 Exhaust Gas Temperature Sensor Circuit Intermittent/Erratic Bank 2 Sensor 3 P2460 Diesel Particulate Filter Restriction - Forced Limited Power P2460 Diesel Particulate Filter Pressure Sensor "A"/"B" Correlation P2461 Exhaust Gas Temperature Sensor Circuit Bank 1 Sensor 4 P2462 Exhaust Gas Temperature Sensor Circuit Range/Performance Bank 1 Sensor 4 P2463 Exhaust Gas Temperature Sensor Circuit High Bank 1 Sensor 4 P2464 Exhaust Gas Temperature Sensor Circuit High Bank 1 Sensor 4 P2470 Exhaust Gas Temperature Sensor Circuit High Bank 1 Sensor 4 P2471 Exhaust Gas Temperature Sensor Circuit High Bank 1 Sensor 4 P2472 Exhaust Gas Temperature Sensor Circuit High Bank 1 Sensor 4 P2472 Exhaust Gas Temperature Sensor Circuit High Bank 1 Sensor 4	P245A	Exhaust Gas Recirculation Cooler Bypass Control Circuit/Open
P245D Exhaust Gas Recirculation Cooler Bypass Control Circuit High P245E Diesel Particulate Filter Pressure Sensor "B" Circuit P245F Diesel Particulate Filter Pressure Sensor "B" Circuit Range/Performance P2460 Diesel Particulate Filter Pressure Sensor "B" Circuit Low P2461 Diesel Particulate Filter Pressure Sensor "B" Circuit High P2462 Diesel Particulate Filter Pressure Sensor "B" Circuit Intermittent/Erratic P2463 Diesel Particulate Filter Restriction - Soot Accumulation P2464 Diesel Particulate Filter Differential Pressure Too Low Bank 2 P2465 Diesel Particulate Filter Differential Pressure Too High Bank 2 P2466 Exhaust Gas Temperature Sensor Circuit Bank 2 Sensor 3 P2467 Exhaust Gas Temperature Sensor Circuit Range/Performance Bank 2 Sensor 3 P2468 Exhaust Gas Temperature Sensor Circuit Low Bank 2 Sensor 3 P2469 Exhaust Gas Temperature Sensor Circuit High Bank 2 Sensor 3 P2460 Exhaust Gas Temperature Sensor Circuit High Bank 2 Sensor 3 P2461 Exhaust Gas Temperature Sensor Circuit Intermittent/Erratic Bank 2 Sensor 3 P2462 Diesel Particulate Filter Restriction - Forced Limited Power P2463 Diesel Particulate Filter Restriction - Forced Limited Power P2464 Exhaust Gas Temperature Sensor Circuit Bank 1 Sensor 4 P2465 Exhaust Gas Temperature Sensor Circuit Range/Performance Bank 1 Sensor 4 P2466 Exhaust Gas Temperature Sensor Circuit Range/Performance Bank 1 Sensor 4 P2467 Exhaust Gas Temperature Sensor Circuit Range/Performance Bank 1 Sensor 4 P2470 Exhaust Gas Temperature Sensor Circuit Low Bank 1 Sensor 4 P2471 Exhaust Gas Temperature Sensor Circuit High Bank 1 Sensor 4 P2472 Exhaust Gas Temperature Sensor Circuit High Bank 1 Sensor 4 P2472 Exhaust Gas Temperature Sensor Circuit High Bank 1 Sensor 4 P2472 Exhaust Gas Temperature Sensor Circuit High Bank 1 Sensor 4	P245B	Exhaust Gas Recirculation Cooler Bypass Control Circuit Range/Performance
P245E Diesel Particulate Filter Pressure Sensor "B" Circuit P245F Diesel Particulate Filter Pressure Sensor "B" Circuit Range/Performance P2460 Diesel Particulate Filter Pressure Sensor "B" Circuit Low P2461 Diesel Particulate Filter Pressure Sensor "B" Circuit High P2462 Diesel Particulate Filter Pressure Sensor "B" Circuit Intermittent/Erratic P2463 Diesel Particulate Filter Pressure Sensor "B" Circuit Intermittent/Erratic P2464 Diesel Particulate Filter Restriction - Soot Accumulation P2464 Diesel Particulate Filter Differential Pressure Too Low Bank 2 P2465 Diesel Particulate Filter Differential Pressure Too High Bank 2 P2466 Exhaust Gas Temperature Sensor Circuit Bank 2 Sensor 3 P2467 Exhaust Gas Temperature Sensor Circuit Range/Performance Bank 2 Sensor 3 P2468 Exhaust Gas Temperature Sensor Circuit Low Bank 2 Sensor 3 P2469 Exhaust Gas Temperature Sensor Circuit High Bank 2 Sensor 3 P246A Exhaust Gas Temperature Sensor Circuit Intermittent/Erratic Bank 2 Sensor 3 P246B Vehicle Conditions Incorrect for Diesel Particulate Filter Regeneration P246C Diesel Particulate Filter Restriction - Forced Limited Power P246D Diesel Particulate Filter Pressure Sensor "A"/"B" Correlation P246E Exhaust Gas Temperature Sensor Circuit Range/Performance Bank 1 Sensor 4 P246F Exhaust Gas Temperature Sensor Circuit Range/Performance Bank 1 Sensor 4 P2470 Exhaust Gas Temperature Sensor Circuit High Bank 1 Sensor 4 P2471 Exhaust Gas Temperature Sensor Circuit High Bank 1 Sensor 4 P2472 Exhaust Gas Temperature Sensor Circuit High Bank 1 Sensor 4 P2472 Exhaust Gas Temperature Sensor Circuit Intermittent/Erratic Bank 1 Sensor 4	P245C	Exhaust Gas Recirculation Cooler Bypass Control Circuit Low
P246F Diesel Particulate Filter Pressure Sensor "B" Circuit Range/Performance P2460 Diesel Particulate Filter Pressure Sensor "B" Circuit Low P2461 Diesel Particulate Filter Pressure Sensor "B" Circuit High P2462 Diesel Particulate Filter Pressure Sensor "B" Circuit Intermittent/Erratic P2463 Diesel Particulate Filter Restriction - Soot Accumulation P2464 Diesel Particulate Filter Differential Pressure Too Low Bank 2 P2465 Diesel Particulate Filter Differential Pressure Too High Bank 2 P2466 Exhaust Gas Temperature Sensor Circuit Bank 2 Sensor 3 P2467 Exhaust Gas Temperature Sensor Circuit Range/Performance Bank 2 Sensor 3 P2468 Exhaust Gas Temperature Sensor Circuit Low Bank 2 Sensor 3 P2469 Exhaust Gas Temperature Sensor Circuit High Bank 2 Sensor 3 P2460 Exhaust Gas Temperature Sensor Circuit Intermittent/Erratic Bank 2 Sensor 3 P2460 Exhaust Gas Temperature Sensor Circuit Intermittent/Erratic Bank 2 Sensor 3 P2460 Diesel Particulate Filter Restriction - Forced Limited Power P2460 Diesel Particulate Filter Restriction - Forced Limited Power P2460 Diesel Particulate Filter Pressure Sensor "A"/"B" Correlation P2461 Exhaust Gas Temperature Sensor Circuit Range/Performance Bank 1 Sensor 4 P2462 Exhaust Gas Temperature Sensor Circuit Range/Performance Bank 1 Sensor 4 P2470 Exhaust Gas Temperature Sensor Circuit High Bank 1 Sensor 4 P2471 Exhaust Gas Temperature Sensor Circuit High Bank 1 Sensor 4 P2472 Exhaust Gas Temperature Sensor Circuit High Bank 1 Sensor 4 P2473 Exhaust Gas Temperature Sensor Circuit High Bank 1 Sensor 4 P2474 Exhaust Gas Temperature Sensor Circuit Intermittent/Erratic Bank 1 Sensor 4	P245D	Exhaust Gas Recirculation Cooler Bypass Control Circuit High
P2460 Diesel Particulate Filter Pressure Sensor "B" Circuit Low P2461 Diesel Particulate Filter Pressure Sensor "B" Circuit High P2462 Diesel Particulate Filter Pressure Sensor "B" Circuit Intermittent/Erratic P2463 Diesel Particulate Filter Restriction - Soot Accumulation P2464 Diesel Particulate Filter Differential Pressure Too Low Bank 2 P2465 Diesel Particulate Filter Differential Pressure Too High Bank 2 P2466 Exhaust Gas Temperature Sensor Circuit Bank 2 Sensor 3 P2467 Exhaust Gas Temperature Sensor Circuit Range/Performance Bank 2 Sensor 3 P2468 Exhaust Gas Temperature Sensor Circuit Low Bank 2 Sensor 3 P2469 Exhaust Gas Temperature Sensor Circuit High Bank 2 Sensor 3 P2460 Exhaust Gas Temperature Sensor Circuit Intermittent/Erratic Bank 2 Sensor 3 P2461 Exhaust Gas Temperature Sensor Circuit Intermittent/Erratic Bank 2 Sensor 3 P2462 Exhaust Gas Temperature Sensor Circuit Bank 2 Sensor 3 P2463 Exhaust Gas Temperature Sensor Circuit Intermittent/Erratic Bank 2 Sensor 3 P2464 Exhaust Gas Temperature Sensor Circuit Bank 1 Sensor 4 P2465 Exhaust Gas Temperature Sensor Circuit Bank 1 Sensor 4 P2466 Exhaust Gas Temperature Sensor Circuit Range/Performance Bank 1 Sensor 4 P2467 Exhaust Gas Temperature Sensor Circuit Low Bank 1 Sensor 4 P2470 Exhaust Gas Temperature Sensor Circuit High Bank 1 Sensor 4 P2471 Exhaust Gas Temperature Sensor Circuit High Bank 1 Sensor 4 P2472 Exhaust Gas Temperature Sensor Circuit Intermittent/Erratic Bank 1 Sensor 4	P245E	Diesel Particulate Filter Pressure Sensor "B" Circuit
P2461 Diesel Particulate Filter Pressure Sensor "B" Circuit High P2462 Diesel Particulate Filter Pressure Sensor "B" Circuit Intermittent/Erratic P2463 Diesel Particulate Filter Restriction - Soot Accumulation P2464 Diesel Particulate Filter Differential Pressure Too Low Bank 2 P2465 Diesel Particulate Filter Differential Pressure Too High Bank 2 P2466 Exhaust Gas Temperature Sensor Circuit Bank 2 Sensor 3 P2467 Exhaust Gas Temperature Sensor Circuit Range/Performance Bank 2 Sensor 3 P2468 Exhaust Gas Temperature Sensor Circuit Low Bank 2 Sensor 3 P2469 Exhaust Gas Temperature Sensor Circuit High Bank 2 Sensor 3 P246A Exhaust Gas Temperature Sensor Circuit Intermittent/Erratic Bank 2 Sensor 3 P246B Vehicle Conditions Incorrect for Diesel Particulate Filter Regeneration P246C Diesel Particulate Filter Restriction - Forced Limited Power P246D Diesel Particulate Filter Pressure Sensor "A"/"B" Correlation P246E Exhaust Gas Temperature Sensor Circuit Bank 1 Sensor 4 P2470 Exhaust Gas Temperature Sensor Circuit Low Bank 1 Sensor 4 P2471 Exhaust Gas Temperature Sensor Circuit High Bank 1 Sensor 4 P2472 Exhaust Gas Temperature Sensor Circuit Intermittent/Erratic Bank 1 Sensor 4 P2472 Exhaust Gas Temperature Sensor Circuit Intermittent/Erratic Bank 1 Sensor 4	P245F	Diesel Particulate Filter Pressure Sensor "B" Circuit Range/Performance
P2462 Diesel Particulate Filter Pressure Sensor "B" Circuit Intermittent/Erratic P2463 Diesel Particulate Filter Restriction - Soot Accumulation P2464 Diesel Particulate Filter Differential Pressure Too Low Bank 2 P2465 Diesel Particulate Filter Differential Pressure Too High Bank 2 P2466 Exhaust Gas Temperature Sensor Circuit Bank 2 Sensor 3 P2467 Exhaust Gas Temperature Sensor Circuit Range/Performance Bank 2 Sensor 3 P2468 Exhaust Gas Temperature Sensor Circuit Low Bank 2 Sensor 3 P2469 Exhaust Gas Temperature Sensor Circuit High Bank 2 Sensor 3 P2460 Exhaust Gas Temperature Sensor Circuit Intermittent/Erratic Bank 2 Sensor 3 P2460 Vehicle Conditions Incorrect for Diesel Particulate Filter Regeneration P246C Diesel Particulate Filter Restriction - Forced Limited Power P246D Diesel Particulate Filter Pressure Sensor "A"/"B" Correlation P246E Exhaust Gas Temperature Sensor Circuit Bank 1 Sensor 4 P246F Exhaust Gas Temperature Sensor Circuit Range/Performance Bank 1 Sensor 4 P2470 Exhaust Gas Temperature Sensor Circuit Low Bank 1 Sensor 4 P2471 Exhaust Gas Temperature Sensor Circuit High Bank 1 Sensor 4 P2472 Exhaust Gas Temperature Sensor Circuit Intermittent/Erratic Bank 1 Sensor 4	P2460	Diesel Particulate Filter Pressure Sensor "B" Circuit Low
P2463 Diesel Particulate Filter Restriction - Soot Accumulation P2464 Diesel Particulate Filter Differential Pressure Too Low Bank 2 P2465 Diesel Particulate Filter Differential Pressure Too High Bank 2 P2466 Exhaust Gas Temperature Sensor Circuit Bank 2 Sensor 3 P2467 Exhaust Gas Temperature Sensor Circuit Range/Performance Bank 2 Sensor 3 P2468 Exhaust Gas Temperature Sensor Circuit Low Bank 2 Sensor 3 P2469 Exhaust Gas Temperature Sensor Circuit High Bank 2 Sensor 3 P246A Exhaust Gas Temperature Sensor Circuit Intermittent/Erratic Bank 2 Sensor 3 P246B Vehicle Conditions Incorrect for Diesel Particulate Filter Regeneration P246C Diesel Particulate Filter Restriction - Forced Limited Power P246D Diesel Particulate Filter Pressure Sensor "A"/"B" Correlation P246E Exhaust Gas Temperature Sensor Circuit Bank 1 Sensor 4 P2470 Exhaust Gas Temperature Sensor Circuit Low Bank 1 Sensor 4 P2471 Exhaust Gas Temperature Sensor Circuit High Bank 1 Sensor 4 P2472 Exhaust Gas Temperature Sensor Circuit Intermittent/Erratic Bank 1 Sensor 4	P2461	Diesel Particulate Filter Pressure Sensor "B" Circuit High
P2464 Diesel Particulate Filter Differential Pressure Too Low Bank 2 P2465 Diesel Particulate Filter Differential Pressure Too High Bank 2 P2466 Exhaust Gas Temperature Sensor Circuit Bank 2 Sensor 3 P2467 Exhaust Gas Temperature Sensor Circuit Range/Performance Bank 2 Sensor 3 P2468 Exhaust Gas Temperature Sensor Circuit Low Bank 2 Sensor 3 P2469 Exhaust Gas Temperature Sensor Circuit High Bank 2 Sensor 3 P246A Exhaust Gas Temperature Sensor Circuit Intermittent/Erratic Bank 2 Sensor 3 P246B Vehicle Conditions Incorrect for Diesel Particulate Filter Regeneration P246C Diesel Particulate Filter Restriction - Forced Limited Power P246D Diesel Particulate Filter Pressure Sensor "A"/"B" Correlation P246E Exhaust Gas Temperature Sensor Circuit Bank 1 Sensor 4 P2476 Exhaust Gas Temperature Sensor Circuit Range/Performance Bank 1 Sensor 4 P2471 Exhaust Gas Temperature Sensor Circuit High Bank 1 Sensor 4 P2472 Exhaust Gas Temperature Sensor Circuit Intermittent/Erratic Bank 1 Sensor 4	P2462	Diesel Particulate Filter Pressure Sensor "B" Circuit Intermittent/Erratic
P2465 Diesel Particulate Filter Differential Pressure Too High Bank 2 P2466 Exhaust Gas Temperature Sensor Circuit Bank 2 Sensor 3 P2467 Exhaust Gas Temperature Sensor Circuit Range/Performance Bank 2 Sensor 3 P2468 Exhaust Gas Temperature Sensor Circuit Low Bank 2 Sensor 3 P2469 Exhaust Gas Temperature Sensor Circuit High Bank 2 Sensor 3 P2460 Exhaust Gas Temperature Sensor Circuit Intermittent/Erratic Bank 2 Sensor 3 P2461 Exhaust Gas Temperature Sensor Circuit Intermittent/Erratic Bank 2 Sensor 3 P2462 Diesel Particulate Filter Restriction - Forced Limited Power P2463 Diesel Particulate Filter Pressure Sensor "A"/"B" Correlation P2464 Exhaust Gas Temperature Sensor Circuit Bank 1 Sensor 4 P2465 Exhaust Gas Temperature Sensor Circuit Range/Performance Bank 1 Sensor 4 P2470 Exhaust Gas Temperature Sensor Circuit Low Bank 1 Sensor 4 P2471 Exhaust Gas Temperature Sensor Circuit High Bank 1 Sensor 4 P2472 Exhaust Gas Temperature Sensor Circuit Intermittent/Erratic Bank 1 Sensor 4	P2463	Diesel Particulate Filter Restriction - Soot Accumulation
P2466 Exhaust Gas Temperature Sensor Circuit Bank 2 Sensor 3 P2467 Exhaust Gas Temperature Sensor Circuit Range/Performance Bank 2 Sensor 3 P2468 Exhaust Gas Temperature Sensor Circuit Low Bank 2 Sensor 3 P2469 Exhaust Gas Temperature Sensor Circuit High Bank 2 Sensor 3 P246A Exhaust Gas Temperature Sensor Circuit Intermittent/Erratic Bank 2 Sensor 3 P246B Vehicle Conditions Incorrect for Diesel Particulate Filter Regeneration P246C Diesel Particulate Filter Restriction - Forced Limited Power P246D Diesel Particulate Filter Pressure Sensor "A"/"B" Correlation P246E Exhaust Gas Temperature Sensor Circuit Bank 1 Sensor 4 P2470 Exhaust Gas Temperature Sensor Circuit Low Bank 1 Sensor 4 P2471 Exhaust Gas Temperature Sensor Circuit High Bank 1 Sensor 4 P2472 Exhaust Gas Temperature Sensor Circuit Intermittent/Erratic Bank 1 Sensor 4	P2464	Diesel Particulate Filter Differential Pressure Too Low Bank 2
P2467 Exhaust Gas Temperature Sensor Circuit Range/Performance Bank 2 Sensor 3 P2468 Exhaust Gas Temperature Sensor Circuit Low Bank 2 Sensor 3 P2469 Exhaust Gas Temperature Sensor Circuit High Bank 2 Sensor 3 P246A Exhaust Gas Temperature Sensor Circuit Intermittent/Erratic Bank 2 Sensor 3 P246B Vehicle Conditions Incorrect for Diesel Particulate Filter Regeneration P246C Diesel Particulate Filter Restriction - Forced Limited Power P246D Diesel Particulate Filter Pressure Sensor "A"/"B" Correlation P246E Exhaust Gas Temperature Sensor Circuit Bank 1 Sensor 4 P246F Exhaust Gas Temperature Sensor Circuit Range/Performance Bank 1 Sensor 4 P2470 Exhaust Gas Temperature Sensor Circuit Low Bank 1 Sensor 4 P2471 Exhaust Gas Temperature Sensor Circuit High Bank 1 Sensor 4 P2472 Exhaust Gas Temperature Sensor Circuit Intermittent/Erratic Bank 1 Sensor 4	P2465	Diesel Particulate Filter Differential Pressure Too High Bank 2
P2468 Exhaust Gas Temperature Sensor Circuit Low Bank 2 Sensor 3 P2469 Exhaust Gas Temperature Sensor Circuit High Bank 2 Sensor 3 P246A Exhaust Gas Temperature Sensor Circuit Intermittent/Erratic Bank 2 Sensor 3 P246B Vehicle Conditions Incorrect for Diesel Particulate Filter Regeneration P246C Diesel Particulate Filter Restriction - Forced Limited Power P246D Diesel Particulate Filter Pressure Sensor "A"/"B" Correlation P246E Exhaust Gas Temperature Sensor Circuit Bank 1 Sensor 4 P246F Exhaust Gas Temperature Sensor Circuit Range/Performance Bank 1 Sensor 4 P2470 Exhaust Gas Temperature Sensor Circuit High Bank 1 Sensor 4 P2471 Exhaust Gas Temperature Sensor Circuit Intermittent/Erratic Bank 1 Sensor 4	P2466	Exhaust Gas Temperature Sensor Circuit Bank 2 Sensor 3
P2469 Exhaust Gas Temperature Sensor Circuit High Bank 2 Sensor 3 P246A Exhaust Gas Temperature Sensor Circuit Intermittent/Erratic Bank 2 Sensor 3 P246B Vehicle Conditions Incorrect for Diesel Particulate Filter Regeneration P246C Diesel Particulate Filter Restriction - Forced Limited Power P246D Diesel Particulate Filter Pressure Sensor "A"/"B" Correlation P246E Exhaust Gas Temperature Sensor Circuit Bank 1 Sensor 4 P246F Exhaust Gas Temperature Sensor Circuit Range/Performance Bank 1 Sensor 4 P2470 Exhaust Gas Temperature Sensor Circuit Low Bank 1 Sensor 4 P2471 Exhaust Gas Temperature Sensor Circuit High Bank 1 Sensor 4 P2472 Exhaust Gas Temperature Sensor Circuit Intermittent/Erratic Bank 1 Sensor 4	P2467	Exhaust Gas Temperature Sensor Circuit Range/Performance Bank 2 Sensor 3
P246A Exhaust Gas Temperature Sensor Circuit Intermittent/Erratic Bank 2 Sensor 3 P246B Vehicle Conditions Incorrect for Diesel Particulate Filter Regeneration P246C Diesel Particulate Filter Restriction - Forced Limited Power P246D Diesel Particulate Filter Pressure Sensor "A"/"B" Correlation P246E Exhaust Gas Temperature Sensor Circuit Bank 1 Sensor 4 P246F Exhaust Gas Temperature Sensor Circuit Range/Performance Bank 1 Sensor 4 P2470 Exhaust Gas Temperature Sensor Circuit Low Bank 1 Sensor 4 P2471 Exhaust Gas Temperature Sensor Circuit High Bank 1 Sensor 4 P2472 Exhaust Gas Temperature Sensor Circuit Intermittent/Erratic Bank 1 Sensor 4	P2468	Exhaust Gas Temperature Sensor Circuit Low Bank 2 Sensor 3
P246B Vehicle Conditions Incorrect for Diesel Particulate Filter Regeneration P246C Diesel Particulate Filter Restriction - Forced Limited Power P246D Diesel Particulate Filter Pressure Sensor "A"/"B" Correlation P246E Exhaust Gas Temperature Sensor Circuit Bank 1 Sensor 4 P246F Exhaust Gas Temperature Sensor Circuit Range/Performance Bank 1 Sensor 4 P2470 Exhaust Gas Temperature Sensor Circuit Low Bank 1 Sensor 4 P2471 Exhaust Gas Temperature Sensor Circuit High Bank 1 Sensor 4 P2472 Exhaust Gas Temperature Sensor Circuit Intermittent/Erratic Bank 1 Sensor 4	P2469	Exhaust Gas Temperature Sensor Circuit High Bank 2 Sensor 3
P246C Diesel Particulate Filter Restriction - Forced Limited Power P246D Diesel Particulate Filter Pressure Sensor "A"/"B" Correlation P246E Exhaust Gas Temperature Sensor Circuit Bank 1 Sensor 4 P246F Exhaust Gas Temperature Sensor Circuit Range/Performance Bank 1 Sensor 4 P2470 Exhaust Gas Temperature Sensor Circuit Low Bank 1 Sensor 4 P2471 Exhaust Gas Temperature Sensor Circuit High Bank 1 Sensor 4 P2472 Exhaust Gas Temperature Sensor Circuit Intermittent/Erratic Bank 1 Sensor 4	P246A	Exhaust Gas Temperature Sensor Circuit Intermittent/Erratic Bank 2 Sensor 3
P246D Diesel Particulate Filter Pressure Sensor "A"/"B" Correlation P246E Exhaust Gas Temperature Sensor Circuit Bank 1 Sensor 4 P246F Exhaust Gas Temperature Sensor Circuit Range/Performance Bank 1 Sensor 4 P2470 Exhaust Gas Temperature Sensor Circuit Low Bank 1 Sensor 4 P2471 Exhaust Gas Temperature Sensor Circuit High Bank 1 Sensor 4 P2472 Exhaust Gas Temperature Sensor Circuit Intermittent/Erratic Bank 1 Sensor 4	P246B	Vehicle Conditions Incorrect for Diesel Particulate Filter Regeneration
P246E Exhaust Gas Temperature Sensor Circuit Bank 1 Sensor 4 P246F Exhaust Gas Temperature Sensor Circuit Range/Performance Bank 1 Sensor 4 P2470 Exhaust Gas Temperature Sensor Circuit Low Bank 1 Sensor 4 P2471 Exhaust Gas Temperature Sensor Circuit High Bank 1 Sensor 4 P2472 Exhaust Gas Temperature Sensor Circuit Intermittent/Erratic Bank 1 Sensor 4	P246C	Diesel Particulate Filter Restriction - Forced Limited Power
P246F Exhaust Gas Temperature Sensor Circuit Range/Performance Bank 1 Sensor 4 P2470 Exhaust Gas Temperature Sensor Circuit Low Bank 1 Sensor 4 P2471 Exhaust Gas Temperature Sensor Circuit High Bank 1 Sensor 4 P2472 Exhaust Gas Temperature Sensor Circuit Intermittent/Erratic Bank 1 Sensor 4	P246D	Diesel Particulate Filter Pressure Sensor "A"/"B" Correlation
P2470 Exhaust Gas Temperature Sensor Circuit Low Bank 1 Sensor 4 P2471 Exhaust Gas Temperature Sensor Circuit High Bank 1 Sensor 4 P2472 Exhaust Gas Temperature Sensor Circuit Intermittent/Erratic Bank 1 Sensor 4	P246E	Exhaust Gas Temperature Sensor Circuit Bank 1 Sensor 4
P2471 Exhaust Gas Temperature Sensor Circuit High Bank 1 Sensor 4 P2472 Exhaust Gas Temperature Sensor Circuit Intermittent/Erratic Bank 1 Sensor 4	P246F	Exhaust Gas Temperature Sensor Circuit Range/Performance Bank 1 Sensor 4
P2472 Exhaust Gas Temperature Sensor Circuit Intermittent/Erratic Bank 1 Sensor 4	P2470	Exhaust Gas Temperature Sensor Circuit Low Bank 1 Sensor 4
<del>                                     </del>	P2471	Exhaust Gas Temperature Sensor Circuit High Bank 1 Sensor 4
P2473 Exhaust Gas Temperature Sensor Circuit Bank 2 Sensor 4	P2472	Exhaust Gas Temperature Sensor Circuit Intermittent/Erratic Bank 1 Sensor 4
12110   Exhaust Gus Fornporature Consor Official Barin 2 Oction 4	P2473	Exhaust Gas Temperature Sensor Circuit Bank 2 Sensor 4

P2474	Exhaust Gas Temperature Sensor Circuit Range/Performance Bank 2 Sensor 4
P2475	Exhaust Gas Temperature Sensor Circuit Low Bank 2 Sensor 4
P2476	Exhaust Gas Temperature Sensor Circuit High Bank 2 Sensor 4
P2477	Exhaust Gas Temperature Sensor Circuit Intermittent/Erratic Bank 2 Sensor 4
P2478	Exhaust Gas Temperature Out of Range Bank 1 Sensor 1
P2479	Exhaust Gas Temperature Out of Range Bank 1 Sensor 2
P247A	Exhaust Gas Temperature Out of Range Bank 1 Sensor 3
P247B	Exhaust Gas Temperature Out of Range Bank 1 Sensor 4
P247C	Exhaust Gas Temperature Out of Range Bank 2 Sensor 1
P247D	Exhaust Gas Temperature Out of Range Bank 2 Sensor 2
P247E	Exhaust Gas Temperature Out of Range Bank 2 Sensor 3
P247F	Exhaust Gas Temperature Out of Range Bank 2 Sensor 4
P2480	Exhaust Gas Temperature Sensor Circuit/Open Bank 1 Sensor 5
P2481	Exhaust Gas Temperature Sensor Circuit Low Bank 1 Sensor 5
P2482	Exhaust Gas Temperature Sensor Circuit High Bank 1 Sensor 5
P2483	Exhaust Gas Temperature Sensor Circuit Range/Performance Bank 1 Sensor 5
P2484	Exhaust Gas Temperature Sensor Circuit Intermittent/Erratic Bank 1 Sensor 5
P2485	Exhaust Gas Temperature Sensor Circuit/Open Bank 2 Sensor 5
P2486	Exhaust Gas Temperature Sensor Circuit Low Bank 2 Sensor 5
P2487	Exhaust Gas Temperature Sensor Circuit High Bank 2 Sensor 5
P2488	Exhaust Gas Temperature Sensor Circuit Range/Performance Bank 2 Sensor 5
P2489	Exhaust Gas Temperature Sensor Circuit Intermittent/Erratic Bank 2 Sensor 5
P2500	Generator Lamp/L-Terminal Circuit Low
P2501	Generator Lamp/L-Terminal Circuit High
P2502	Charging System Voltage
P2503	Charging System Voltage Low
P2504	Charging System Voltage High
P2505	ECM/PCM Power Input Signal
P2506	ECM/PCM Power Input Signal Range/Performance
P2507	ECM/PCM Power Input Signal Low
P2508	ECM/PCM Power Input Signal High
P2509	ECM/PCM Power Input Signal Intermittent
P250A	Engine Oil Level Sensor Circuit
P250B	Engine Oil Level Sensor Circuit Range/Performance
P250C	Engine Oil Level Sensor Circuit Low
P250D	Engine Oil Level Sensor Circuit High
P250E	Engine Oil Level Sensor Circuit Intermittent/Erratic
P250F	Engine Oil Level Too Low

P2510	ECM/PCM Power Relay Sense Circuit Range/Performance
P2511	ECM/PCM Power Relay Sense Circuit Intermittent
P2512	Event Data Recorder Request Circuit/ Open
P2513	Event Data Recorder Request Circuit Low
P2514	Event Data Recorder Request Circuit High
P2515	A/C Refrigerant Pressure Sensor "B" Circuit
P2516	A/C Refrigerant Pressure Sensor "B" Circuit Range/Performance
P2517	A/C Refrigerant Pressure Sensor "B" Circuit Low
P2518	A/C Refrigerant Pressure Sensor "B" Circuit High
P2519	A/C Request "A" Circuit
P251A	PTO Enable Switch Circuit/Open
P251B	PTO Enable Switch Circuit Low
P251C	PTO Enable Switch Circuit High
P251D	PTO Engine Shutdown Circuit/Open
P251E	PTO Engine Shutdown Circuit Low
P251F	PTO Engine Shutdown Circuit High
P2520	A/C Request "A" Circuit Low
P2521	A/C Request "A" Circuit High
P2522	A/C Request "B" Circuit
P2523	A/C Request "B" Circuit Low
P2524	A/C Request "B" Circuit High
P2525	Vacuum Reservoir Pressure Sensor Circuit
P2526	Vacuum Reservoir Pressure Sensor Circuit Range/Performance
P2527	Vacuum Reservoir Pressure Sensor Circuit Low
P2528	Vacuum Reservoir Pressure Sensor Circuit High
P2529	Vacuum Reservoir Pressure Sensor Circuit Intermittent
P252A	Engine Oil Quality Sensor Circuit
P252B	Engine Oil Quality Sensor Circuit Range/Performance
P252C	Engine Oil Quality Sensor Circuit Low
P252D	Engine Oil Quality Sensor Circuit High
P252E	Engine Oil Quality Circuit Intermittent/Erratic
P252F	Engine Oil Level Too High
P2530	Ignition Switch Run Position Circuit
P2531	Ignition Switch Run Position Circuit Low
P2532	Ignition Switch Run Position Circuit High
P2533	Ignition Switch Run/Start Position Circuit
1	1
P2534	Ignition Switch Run/Start Position Circuit Low

P2536	Ignition Switch Accessory Position Circuit
P2537	Ignition Switch Accessory Position Circuit Low
P2538	Ignition Switch Accessory Position Circuit High
P2539	Low Pressure Fuel System Sensor Circuit
P253A	PTO Sense Circuit/Open
P253B	PTO Sense Circuit Range/Performance
P253C	PTO Sense Circuit Low
P253D	PTO Sense Circuit High
P253E	PTO Sense Circuit Intermittent/Erratic
P253F	Engine Oil Deteriorated
P2540	Low Pressure Fuel System Sensor Circuit Range/Performance
P2541	Low Pressure Fuel System Sensor Circuit Low
P2542	Low Pressure Fuel System Sensor Circuit High
P2543	Low Pressure Fuel System Sensor Circuit Intermittent
P2544	Torque Management Request Input Signal "A"
P2545	Torque Management Request Input Signal "A" Range/Performance
P2546	Torque Management Request Input Signal "A" Low
P2547	Torque Management Request Input Signal "A" High
P2548	Torque Management Request Input Signal "B"
P2549	Torque Management Request Input Signal "B" Range/Performance
P254A	PTO Speed Selector Sensor/Switch 1 Circuit/Open
P254B	PTO Speed Selector Sensor/Switch 1 Range/Performance
P254C	PTO Speed Selector Sensor/Switch 1 Circuit Low
P254D	PTO Speed Selector Sensor/Switch 1 Circuit High
P254E	PTO Speed Selector Sensor/Switch 1 Circuit Intermittent/Erratic
P254F	Engine Hood Switch Circuit
P2550	Torque Management Request Input Signal "B" Low
P2551	Torque Management Request Input Signal "B" High
P2552	Throttle/Fuel Inhibit Circuit
P2553	Throttle/Fuel Inhibit Circuit Range/Performance
P2554	Throttle/Fuel Inhibit Circuit Low
P2555	Throttle/Fuel Inhibit Circuit High
P2556	Engine Coolant Level Sensor/Switch Circuit
P2557	Engine Coolant Level Sensor/Switch Circuit Range/Performance
P2558	Engine Coolant Level Sensor/Switch Circuit Low
P2559	Engine Coolant Level Sensor/Switch Circuit High
P255A	PTO Speed Selector Sensor/Switch 2 Circuit/Open
P255B	PTO Speed Selector Sensor/Switch 2 Range/Performance

P255C	PTO Speed Selector Sensor/Switch 2 Circuit Low
P255D	PTO Speed Selector Sensor/Switch 2 Circuit High
P255E	PTO Speed Selector Sensor/Switch 2 Circuit Intermittent/Erratic
P255F	A/C Request "A" Circuit Range/Performance
P2560	Engine Coolant Level Low
P2561	A/C Control Module Requested MIL Illumination
P2562	Turbocharger Boost Control Position Sensor "A" Circuit
P2563	Turbocharger Boost Control Position Sensor "A" Circuit Range/Performance
P2564	Turbocharger Boost Control Position Sensor "A" Circuit Low
P2565	Turbocharger Boost Control Position Sensor "A" Circuit High
P2566	Turbocharger Boost Control Position Sensor "A" Circuit Intermittent
P2567	Direct Ozone Reduction Catalyst Temperature Sensor Circuit
P2568	Direct Ozone Reduction Catalyst Temperature Sensor Circuit Range/Performance
P2569	Direct Ozone Reduction Catalyst Temperature Sensor Circuit Low
P256A	Engine Idle Speed Selector Sensor/Switch Circuit/Open
P256B	Engine Idle Speed Selector Sensor/Switch Range/Performance
P256C	Engine Idle Speed Selector Sensor/Switch Circuit Low
P256D	Engine Idle Speed Selector Sensor/Switch Circuit High
P256E	Engine Idle Speed Selector Sensor/Switch Circuit Intermittent/Erratic
P256F	A/C Request "B" Circuit Range/Performance
P2570	Direct Ozone Reduction Catalyst Temperature Sensor Circuit High
P2571	Direct Ozone Reduction Catalyst Temperature Sensor Circuit Intermittent/Erratic
P2572	Direct Ozone Reduction Catalyst Deterioration Sensor Circuit
P2573	Direct Ozone Reduction Catalyst Deterioration Sensor Circuit Range/Performance
P2574	Direct Ozone Reduction Catalyst Deterioration Sensor Circuit Low
P2575	Direct Ozone Reduction Catalyst Deterioration Sensor Circuit High
P2576	Direct Ozone Reduction Catalyst Deterioration Sensor Circuit Intermittent/Erratic
P2577	Direct Ozone Reduction Catalyst Efficiency Below Threshold
P2578	Turbocharger Speed Sensor Circuit
P2579	Turbocharger Speed Sensor Circuit Range/Performance
P257A	Vacuum Reservoir Control Circuit/Open
P257B	Vacuum Reservoir Control Circuit Low
P257C	Vacuum Reservoir Control Circuit High
P257D	Engine Hood Switch Circuit Range/Performance
P257E	Engine Hood Switch Circuit Low
P257F	Engine Hood Switch Circuit High
P2580	Turbocharger Speed Sensor Circuit Low
P2581	Turbocharger Speed Sensor Circuit High

P2582	Turbocharger Speed Sensor Circuit Intermittent
P2583	Cruise Control Front Distance Range Sensor Single Sensor or Center
P2584	Fuel Additive Control Module Requested MIL Illumination
P2585	Fuel Additive Control Module Warning Lamp Request
P2586	Turbocharger Boost Control Position Sensor "B" Circuit
P2587	Turbocharger Boost Control Position Sensor "B" Circuit Range/Performance
P2588	Turbocharger Boost Control Position Sensor "B" Circuit Low
P2589	Turbocharger Boost Control Position Sensor "B" Circuit High
P258A	Vacuum Pump Control Circuit/Open
P258B	Vacuum Pump Control Range/Performance
P258C	Vacuum Pump Control Circuit Low
P258D	Vacuum Pump Control Circuit High
P258E	PTO Enable Switch Performance
P258F	Torque Management Request Output Signal
P2590	Turbocharger Boost Control Position Sensor "B" Circuit Intermittent/Erratic
P2591	Cruise Control Front Distance Range Sensor Left
P2592	Cruise Control Front Distance Range Sensor Right
P2600	Coolant Pump "A" Control Circuit/Open
P2601	Coolant Pump "A" Control Circuit Range/Performance
P2602	Coolant Pump "A" Control Circuit Low
P2603	Coolant Pump "A" Control Circuit High
P2604	Intake Air Heater "A" Circuit Range/Performance
P2605	Intake Air Heater "B" Circuit/Open
P2606	Intake Air Heater "B" Circuit Range/Performance
P2607	Intake Air Heater "B" Circuit Low
P2608	Intake Air Heater "B" Circuit High
P2609	Intake Air Heater System Performance
P260A	PTO Control Circuit/Open
P260B	PTO Control Circuit Low
P260C	PTO Control Circuit High
P260D	PTO Engaged Lamp Control Circuit
P260E	Diesel Particulate Filter Regeneration Lamp Control Circuit
P260F	Evaporative System Monitoring Processor Performance
P2610	ECM/PCM Internal Engine Off Timer Performance
P2611	A/C Refrigerant Distribution Valve Control Circuit/Open
P2612	A/C Refrigerant Distribution Valve Control Circuit Low
P2613	A/C Refrigerant Distribution Valve Control Circuit High
P2614	Camshaft Position Signal Output Circuit/Open

P2615	Camshaft Position Signal Output Circuit Low
P2616	Camshaft Position Signal Output Circuit High
P2617	Crankshaft Position Signal Output Circuit/Open
P2618	Crankshaft Position Signal Output Circuit Low
P2619	Crankshaft Position Signal Output Circuit High
P261A	Coolant Pump "B" Control Circuit/Open
P261B	Coolant Pump "B" Control Circuit Range/Performance
P261C	Coolant Pump "B" Control Circuit Low
P261D	Coolant Pump "B" Control Circuit High
P2620	Throttle Position Output Circuit/Open
P2621	Throttle Position Output Circuit Low
P2622	Throttle Position Output Circuit High
P2623	Injector Control Pressure Regulator Circuit/Open
P2624	Injector Control Pressure Regulator Circuit Low
P2625	Injector Control Pressure Regulator Circuit High
P2626	O2 Sensor Pumping Current Trim Circuit/Open Bank 1 Sensor 1
P2627	O2 Sensor Pumping Current Trim Circuit Low Bank 1 Sensor 1
P2628	O2 Sensor Pumping Current Trim Circuit High Bank 1 Sensor 1
P2629	O2 Sensor Pumping Current Trim Circuit/Open Bank 2 Sensor 1
P2630	O2 Sensor Pumping Current Trim Circuit Low Bank 2 Sensor 1
P2631	O2 Sensor Pumping Current Trim Circuit High Bank 2 Sensor 1
P2632	Fuel Pump "B" Control Circuit /Open
P2633	Fuel Pump "B" Control Circuit Low
P2634	Fuel Pump "B" Control Circuit High
P2635	Fuel Pump "A" Low Flow/Performance
P2636	Fuel Pump "B" Low Flow/Performance
P2637	Torque Management Feedback Signal "A"
P2638	Torque Management Feedback Signal "A" Range/Performance
P2639	Torque Management Feedback Signal "A" Low
P2640	Torque Management Feedback Signal "A" High
P2641	Torque Management Feedback Signal "B"
P2642	Torque Management Feedback Signal "B" Range/Performance
P2643	Torque Management Feedback Signal "B" Low
P2644	Torque Management Feedback Signal "B" High
P2645	"A" Rocker Arm Actuator Control Circuit/Open Bank 1
P2646	"A" Rocker Arm Actuator System Performance/Stuck Off Bank 1
P2647	"A" Rocker Arm Actuator System Stuck On Bank 1
P2648	"A" Rocker Arm Actuator Control Circuit Low Bank 1

P2649 "A" Rocker Arm Actuator Control Circuit High Bank 1 P264B "A" Rocker Arm Actuator Position Sensor Circuit Bank 1 P264B "A" Rocker Arm Actuator Position Sensor Circuit Range/Performance Bank 1 P264C "A" Rocker Arm Actuator Position Sensor Circuit Low Bank 1 P264D "A" Rocker Arm Actuator Position Sensor Circuit High Bank 1 P264E "A" Rocker Arm Actuator Position Sensor Circuit High Bank 1 P264E "A" Rocker Arm Actuator Position Sensor Circuit Intermittent/Erratic Bank 1 P2650 "B" Rocker Arm Actuator Control Circuit/Open Bank 1 P2651 "B" Rocker Arm Actuator System Performance/Stuck Off Bank 1 P2651 "B" Rocker Arm Actuator System Performance/Stuck Off Bank 1 P2652 "B" Rocker Arm Actuator System Stuck On Bank 1 P2653 "B" Rocker Arm Actuator Control Circuit Low Bank 1 P2654 "B" Rocker Arm Actuator Control Circuit High Bank 1 P2655 "A" Rocker Arm Actuator Control Circuit High Bank 2 P2656 "A" Rocker Arm Actuator System Performance/Stuck Off Bank 2 P2657 "A" Rocker Arm Actuator System Performance/Stuck Off Bank 2 P2658 "A" Rocker Arm Actuator System Stuck On Bank 2 P2659 "A" Rocker Arm Actuator System Stuck On Bank 2 P2659 "A" Rocker Arm Actuator Control Circuit Low Bank 2 P2650 "B" Rocker Arm Actuator Position Sensor Circuit Bank 1 P2650 "B" Rocker Arm Actuator Position Sensor Circuit Bank 1 P2650 "B" Rocker Arm Actuator Position Sensor Circuit Low Bank 1 P2650 "B" Rocker Arm Actuator Position Sensor Circuit Low Bank 1 P2650 "B" Rocker Arm Actuator Position Sensor Circuit High Bank 2 P2651 "B" Rocker Arm Actuator Position Sensor Circuit High Bank 1 P2652 "B" Rocker Arm Actuator System Stuck On Bank 2 P2663 "B" Rocker Arm Actuator System Stuck On Bank 2 P2664 "B" Rocker Arm Actuator System Stuck On Bank 2 P2665 "B" Rocker Arm Actuator System Stuck On Bank 2 P2666 "B" Rocker Arm Actuator Control Circuit High Bank 2 P2666 "B" Rocker Arm Actuator Control Circuit High Bank 2 P2667 Fuel Shutoff Valve "B" Control Circuit High Bank 2 P2668 Fuel Shutoff Valve "B" Control Circuit High Bank 2 P2668 "A" Rocker Arm Actuator Po		<del>-</del>
P264B "A" Rocker Arm Actuator Position Sensor Circuit Range/Performance Bank 1 P264C "A" Rocker Arm Actuator Position Sensor Circuit Low Bank 1 P264D "A" Rocker Arm Actuator Position Sensor Circuit High Bank 1 P264E "A" Rocker Arm Actuator Position Sensor Circuit High Bank 1 P264E "B" Rocker Arm Actuator Control Circuit/Open Bank 1 P2650 "B" Rocker Arm Actuator System Performance/Stuck Off Bank 1 P2651 "B" Rocker Arm Actuator System Stuck On Bank 1 P2652 "B" Rocker Arm Actuator Control Circuit Low Bank 1 P2653 "B" Rocker Arm Actuator Control Circuit Low Bank 1 P2654 "B" Rocker Arm Actuator Control Circuit High Bank 1 P2655 "A" Rocker Arm Actuator Control Circuit High Bank 1 P2656 "A" Rocker Arm Actuator System Performance/Stuck Off Bank 2 P2656 "A" Rocker Arm Actuator System Performance/Stuck Off Bank 2 P2656 "A" Rocker Arm Actuator System Stuck On Bank 2 P2658 "A" Rocker Arm Actuator System Stuck On Bank 2 P2659 "A" Rocker Arm Actuator Control Circuit Low Bank 2 P2659 "A" Rocker Arm Actuator Control Circuit High Bank 2 P2659 "A" Rocker Arm Actuator Control Circuit High Bank 2 P2659 "B" Rocker Arm Actuator Position Sensor Circuit Bank 1 P2650 "B" Rocker Arm Actuator Position Sensor Circuit Range/Performance Bank 1 P2650 "B" Rocker Arm Actuator Position Sensor Circuit Bank 1 P2650 "B" Rocker Arm Actuator Position Sensor Circuit High Bank 1 P2650 "B" Rocker Arm Actuator Position Sensor Circuit High Bank 1 P2650 "B" Rocker Arm Actuator Position Sensor Circuit High Bank 1 P2660 "B" Rocker Arm Actuator Position Sensor Circuit High Bank 1 P2660 "B" Rocker Arm Actuator Position Sensor Circuit High Bank 2 P2661 "B" Rocker Arm Actuator System Performance/Stuck Off Bank 2 P2661 "B" Rocker Arm Actuator System Performance/Stuck Off Bank 2 P2662 "B" Rocker Arm Actuator Control Circuit High Bank 2 P2663 "B" Rocker Arm Actuator Control Circuit Low Bank 2 P2664 "B" Rocker Arm Actuator Control Circuit Low Bank 2 P2665 Fuel Shutoff Valve "B" Control Circuit Low P2666 "A" Rocker Arm Actuator Position Sensor Circuit Bank 2 P2667 F	P2649	"A" Rocker Arm Actuator Control Circuit High Bank 1
P264C "A" Rocker Arm Actuator Position Sensor Circuit Low Bank 1 P264D "A" Rocker Arm Actuator Position Sensor Circuit High Bank 1 P264E "A" Rocker Arm Actuator Position Sensor Circuit Intermittent/Erratic Bank 1 P2650 "B" Rocker Arm Actuator Control Circuit/Open Bank 1 P2651 "B" Rocker Arm Actuator System Performance/Stuck Off Bank 1 P2652 "B" Rocker Arm Actuator System Performance/Stuck Off Bank 1 P2653 "B" Rocker Arm Actuator Control Circuit Low Bank 1 P2654 "B" Rocker Arm Actuator Control Circuit Low Bank 1 P2655 "A" Rocker Arm Actuator Control Circuit High Bank 1 P2656 "A" Rocker Arm Actuator System Performance/Stuck Off Bank 2 P2657 "A" Rocker Arm Actuator System Stuck On Bank 2 P2658 "A" Rocker Arm Actuator System Stuck On Bank 2 P2659 "A" Rocker Arm Actuator System Stuck On Bank 2 P2650 "A" Rocker Arm Actuator Control Circuit Low Bank 2 P2650 "A" Rocker Arm Actuator Control Circuit High Bank 2 P2650 "B" Rocker Arm Actuator Position Sensor Circuit Bank 1 P2650 "B" Rocker Arm Actuator Position Sensor Circuit Bank 1 P2650 "B" Rocker Arm Actuator Position Sensor Circuit Low Bank 1 P2650 "B" Rocker Arm Actuator Position Sensor Circuit High Bank 1 P2650 "B" Rocker Arm Actuator Position Sensor Circuit High Bank 1 P2650 "B" Rocker Arm Actuator Position Sensor Circuit High Bank 1 P2660 "B" Rocker Arm Actuator Position Sensor Circuit Intermittent/Erratic Bank 1 P2660 "B" Rocker Arm Actuator System Performance/Stuck Off Bank 2 P2661 "B" Rocker Arm Actuator System Performance/Stuck Off Bank 2 P2662 "B" Rocker Arm Actuator Control Circuit/Open Bank 2 P2663 "B" Rocker Arm Actuator Control Circuit Low Bank 2 P2664 "B" Rocker Arm Actuator Control Circuit Low Bank 2 P2665 Fuel Shutoff Valve "B" Control Circuit Low Bank 2 P2666 Fuel Shutoff Valve "B" Control Circuit High Bank 2 P2667 Fuel Shutoff Valve "B" Control Circuit High Bank 2 P2668 Fuel Mode Indicator Lamp Control Circuit High Bank 2 P2660 "A" Rocker Arm Actuator Position Sensor Circuit Bank 2 P2660 "A" Rocker Arm Actuator Position Sensor Circuit Bank 2 P2660 "A"	P264A	"A" Rocker Arm Actuator Position Sensor Circuit Bank 1
P264D "A" Rocker Arm Actuator Position Sensor Circuit High Bank 1 P264E "A" Rocker Arm Actuator Position Sensor Circuit Intermittent/Erratic Bank 1 P2650 "B" Rocker Arm Actuator Control Circuit/Open Bank 1 P2651 "B" Rocker Arm Actuator System Performance/Stuck Off Bank 1 P2652 "B" Rocker Arm Actuator System Stuck On Bank 1 P2653 "B" Rocker Arm Actuator System Stuck On Bank 1 P2653 "B" Rocker Arm Actuator Control Circuit Low Bank 1 P2654 "B" Rocker Arm Actuator Control Circuit High Bank 1 P2655 "A" Rocker Arm Actuator Control Circuit/Open Bank 2 P2656 "A" Rocker Arm Actuator System Performance/Stuck Off Bank 2 P2657 "A" Rocker Arm Actuator System Stuck On Bank 2 P2658 "A" Rocker Arm Actuator System Stuck On Bank 2 P2659 "A" Rocker Arm Actuator Control Circuit Low Bank 2 P2659 "A" Rocker Arm Actuator Control Circuit Low Bank 2 P2650 "B" Rocker Arm Actuator Position Sensor Circuit Bank 1 P2650 "B" Rocker Arm Actuator Position Sensor Circuit Bank 1 P2650 "B" Rocker Arm Actuator Position Sensor Circuit Low Bank 1 P2650 "B" Rocker Arm Actuator Position Sensor Circuit High Bank 1 P2650 "B" Rocker Arm Actuator Position Sensor Circuit High Bank 1 P2650 "B" Rocker Arm Actuator Position Sensor Circuit Intermittent/Erratic Bank 1 P2650 "B" Rocker Arm Actuator Position Sensor Circuit Intermittent/Erratic Bank 1 P2660 "B" Rocker Arm Actuator System Performance/Stuck Off Bank 2 P2661 "B" Rocker Arm Actuator System Performance/Stuck Off Bank 2 P2662 "B" Rocker Arm Actuator System Stuck On Bank 2 P2663 "B" Rocker Arm Actuator Control Circuit Low Bank 2 P2664 "B" Rocker Arm Actuator Control Circuit Low Bank 2 P2665 Fuel Shutoff Valve "B" Control Circuit High Bank 2 P2666 Fuel Shutoff Valve "B" Control Circuit High Bank 2 P2667 Fuel Shutoff Valve "B" Control Circuit High Bank 2 P2668 Fuel Shutoff Valve "B" Control Circuit High Bank 2 P2669 Actuator Supply Voltage "B" Circuit Jopen P2660 "A" Rocker Arm Actuator Position Sensor Circuit Bank 2 P2660 "A" Rocker Arm Actuator Position Sensor Circuit Bank 2 P2660 "A" Rocker Arm Actuator	P264B	"A" Rocker Arm Actuator Position Sensor Circuit Range/Performance Bank 1
P264E "A" Rocker Arm Actuator Position Sensor Circuit Intermittent/Erratic Bank 1 P2650 "B" Rocker Arm Actuator Control Circuit/Open Bank 1 P2651 "B" Rocker Arm Actuator System Performance/Stuck Off Bank 1 P2652 "B" Rocker Arm Actuator System Stuck On Bank 1 P2653 "B" Rocker Arm Actuator Control Circuit Low Bank 1 P2654 "B" Rocker Arm Actuator Control Circuit High Bank 1 P2655 "A" Rocker Arm Actuator Control Circuit/Open Bank 2 P2656 "A" Rocker Arm Actuator System Performance/Stuck Off Bank 2 P2657 "A" Rocker Arm Actuator System Performance/Stuck Off Bank 2 P2658 "A" Rocker Arm Actuator System Performance/Stuck Off Bank 2 P2659 "A" Rocker Arm Actuator System Stuck On Bank 2 P2659 "A" Rocker Arm Actuator Control Circuit Low Bank 2 P2659 "A" Rocker Arm Actuator Control Circuit High Bank 2 P2659 "A" Rocker Arm Actuator Position Sensor Circuit Bank 1 P2650 "B" Rocker Arm Actuator Position Sensor Circuit Low Bank 1 P2650 "B" Rocker Arm Actuator Position Sensor Circuit High Bank 1 P2650 "B" Rocker Arm Actuator Position Sensor Circuit High Bank 1 P2650 "B" Rocker Arm Actuator Position Sensor Circuit Intermittent/Erratic Bank 1 P2660 "B" Rocker Arm Actuator Position Sensor Circuit Intermittent/Erratic Bank 1 P2660 "B" Rocker Arm Actuator System Performance/Stuck Off Bank 2 P2661 "B" Rocker Arm Actuator System Performance/Stuck Off Bank 2 P2662 "B" Rocker Arm Actuator System Stuck On Bank 2 P2663 "B" Rocker Arm Actuator Control Circuit Low Bank 2 P2664 "B" Rocker Arm Actuator Control Circuit High Bank 2 P2665 Fuel Shutoff Valve "B" Control Circuit High Bank 2 P2666 Fuel Shutoff Valve "B" Control Circuit High Bank 2 P2667 Fuel Shutoff Valve "B" Control Circuit High Bank 2 P2668 "A" Rocker Arm Actuator Position Sensor Circuit Bank 2 P2669 Actuator Supply Voltage "B" Circuit /Open P2660 "A" Rocker Arm Actuator Position Sensor Circuit Bank 2 P2660 "A" Rocker Arm Actuator Position Sensor Circuit High Bank 2 P2660 "A" Rocker Arm Actuator Position Sensor Circuit High Bank 2 P2660 "A" Rocker Arm Actuator Position Sensor Circuit	P264C	"A" Rocker Arm Actuator Position Sensor Circuit Low Bank 1
P2650 "B" Rocker Arm Actuator Control Circuit/Open Bank 1 P2651 "B" Rocker Arm Actuator System Performance/Stuck Off Bank 1 P2652 "B" Rocker Arm Actuator System Stuck On Bank 1 P2653 "B" Rocker Arm Actuator Control Circuit Low Bank 1 P2654 "B" Rocker Arm Actuator Control Circuit High Bank 1 P2655 "A" Rocker Arm Actuator Control Circuit/Open Bank 2 P2655 "A" Rocker Arm Actuator System Performance/Stuck Off Bank 2 P2656 "A" Rocker Arm Actuator System Stuck On Bank 2 P2657 "A" Rocker Arm Actuator System Stuck On Bank 2 P2658 "A" Rocker Arm Actuator Control Circuit Low Bank 2 P2659 "A" Rocker Arm Actuator Control Circuit High Bank 2 P2659 "A" Rocker Arm Actuator Control Circuit High Bank 2 P2659 "B" Rocker Arm Actuator Position Sensor Circuit Bank 1 P2650 "B" Rocker Arm Actuator Position Sensor Circuit Low Bank 1 P2650 "B" Rocker Arm Actuator Position Sensor Circuit Low Bank 1 P2650 "B" Rocker Arm Actuator Position Sensor Circuit Intermittent/Erratic Bank 1 P2650 "B" Rocker Arm Actuator Position Sensor Circuit Intermittent/Erratic Bank 1 P2650 "B" Rocker Arm Actuator Position Sensor Circuit Intermittent/Erratic Bank 1 P2650 "B" Rocker Arm Actuator Position Sensor Circuit Intermittent/Erratic Bank 1 P2660 "B" Rocker Arm Actuator Control Circuit/Open Bank 2 P2660 "B" Rocker Arm Actuator System Performance/Stuck Off Bank 2 P2661 "B" Rocker Arm Actuator System Stuck On Bank 2 P2663 "B" Rocker Arm Actuator Control Circuit Low Bank 2 P2664 "B" Rocker Arm Actuator Control Circuit Low Bank 2 P2665 Fuel Shutoff Valve "B" Control Circuit Low P2666 Fuel Shutoff Valve "B" Control Circuit Low P2667 Fuel Shutoff Valve "B" Control Circuit Low P2668 Fuel Shutoff Valve "B" Control Circuit Low P2669 Actuator Supply Voltage "B" Circuit /Open P2660 "A" Rocker Arm Actuator Position Sensor Circuit Bank 2 P2660 "A" Rocker Arm Actuator Position Sensor Circuit Bank 2 P2660 "A" Rocker Arm Actuator Position Sensor Circuit High Bank 2 P2660 "A" Rocker Arm Actuator Position Sensor Circuit High Bank 2 P2660 "A" Rocker Arm Actuator Position Sens	P264D	"A" Rocker Arm Actuator Position Sensor Circuit High Bank 1
P2651 "B" Rocker Arm Actuator System Performance/Stuck Off Bank 1 P2652 "B" Rocker Arm Actuator System Stuck On Bank 1 P2653 "B" Rocker Arm Actuator Control Circuit Low Bank 1 P2654 "B" Rocker Arm Actuator Control Circuit High Bank 1 P2655 "A" Rocker Arm Actuator Control Circuit High Bank 1 P2655 "A" Rocker Arm Actuator System Performance/Stuck Off Bank 2 P2656 "A" Rocker Arm Actuator System Performance/Stuck Off Bank 2 P2657 "A" Rocker Arm Actuator System Stuck On Bank 2 P2658 "A" Rocker Arm Actuator Control Circuit Low Bank 2 P2659 "A" Rocker Arm Actuator Control Circuit Low Bank 2 P2659 "A" Rocker Arm Actuator Control Circuit High Bank 2 P2650 "B" Rocker Arm Actuator Position Sensor Circuit Range/Performance Bank 1 P2650 "B" Rocker Arm Actuator Position Sensor Circuit Low Bank 1 P2650 "B" Rocker Arm Actuator Position Sensor Circuit Intermittent/Erratic Bank 1 P2650 "B" Rocker Arm Actuator Position Sensor Circuit Intermittent/Erratic Bank 1 P2660 "B" Rocker Arm Actuator Position Sensor Circuit Intermittent/Erratic Bank 1 P2660 "B" Rocker Arm Actuator Control Circuit/Open Bank 2 P2661 "B" Rocker Arm Actuator System Performance/Stuck Off Bank 2 P2662 "B" Rocker Arm Actuator System Stuck On Bank 2 P2663 "B" Rocker Arm Actuator Control Circuit Low Bank 2 P2664 "B" Rocker Arm Actuator Control Circuit High Bank 2 P2665 Fuel Shutoff Valve "B" Control Circuit High Bank 2 P2666 Fuel Shutoff Valve "B" Control Circuit High P2668 Fuel Shutoff Valve "B" Control Circuit High P2668 Fuel Shutoff Valve "B" Control Circuit High P2669 Actuator Supply Voltage "B" Circuit Open P2660 "A" Rocker Arm Actuator Position Sensor Circuit Bank 2 P2660 "A" Rocker Arm Actuator Position Sensor Circuit Bank 2 P2660 "A" Rocker Arm Actuator Position Sensor Circuit Bank 2 P2660 "A" Rocker Arm Actuator Position Sensor Circuit High Bank 2 P2660 "A" Rocker Arm Actuator Position Sensor Circuit High Bank 2 P2660 "A" Rocker Arm Actuator Position Sensor Circuit High Bank 2 P2660 "A" Rocker Arm Actuator Position Sensor Circuit High Bank 2 P2660 "A" Rock	P264E	"A" Rocker Arm Actuator Position Sensor Circuit Intermittent/Erratic Bank 1
P2652 "B" Rocker Arm Actuator System Stuck On Bank 1 P2653 "B" Rocker Arm Actuator Control Circuit Low Bank 1 P2654 "B" Rocker Arm Actuator Control Circuit High Bank 1 P2655 "A" Rocker Arm Actuator Control Circuit High Bank 1 P2655 "A" Rocker Arm Actuator System Performance/Stuck Off Bank 2 P2656 "A" Rocker Arm Actuator System Stuck On Bank 2 P2657 "A" Rocker Arm Actuator System Stuck On Bank 2 P2658 "A" Rocker Arm Actuator Control Circuit Low Bank 2 P2659 "A" Rocker Arm Actuator Control Circuit High Bank 2 P2650 "B" Rocker Arm Actuator Position Sensor Circuit Bank 1 P2650 "B" Rocker Arm Actuator Position Sensor Circuit Low Bank 1 P2650 "B" Rocker Arm Actuator Position Sensor Circuit Low Bank 1 P2650 "B" Rocker Arm Actuator Position Sensor Circuit High Bank 1 P2650 "B" Rocker Arm Actuator Position Sensor Circuit Intermittent/Erratic Bank 1 P2660 "B" Rocker Arm Actuator Position Sensor Circuit Intermittent/Erratic Bank 1 P2660 "B" Rocker Arm Actuator Control Circuit/Open Bank 2 P2661 "B" Rocker Arm Actuator System Performance/Stuck Off Bank 2 P2662 "B" Rocker Arm Actuator System Stuck On Bank 2 P2663 "B" Rocker Arm Actuator Control Circuit Low Bank 2 P2664 "B" Rocker Arm Actuator Control Circuit Low Bank 2 P2665 Fuel Shutoff Valve "B" Control Circuit Low P2666 Fuel Shutoff Valve "B" Control Circuit Low P2667 Fuel Shutoff Valve "B" Control Circuit Low P2668 "Fuel Shutoff Valve "B" Control Circuit Low P2669 Actuator Supply Voltage "B" Circuit /Open P2660 "A" Rocker Arm Actuator Position Sensor Circuit Bank 2 P2660 "A" Rocker Arm Actuator Position Sensor Circuit Bank 2 P2660 "A" Rocker Arm Actuator Position Sensor Circuit High Bank 2 P2660 "A" Rocker Arm Actuator Position Sensor Circuit High Bank 2 P2660 "A" Rocker Arm Actuator Position Sensor Circuit High Bank 2 P2660 "A" Rocker Arm Actuator Position Sensor Circuit High Bank 2 P2660 "A" Rocker Arm Actuator Position Sensor Circuit High Bank 2 P2660 "A" Rocker Arm Actuator Position Sensor Circuit High Bank 2 P2660 "A" Rocker Arm Actuator Position Sensor Circuit High	P2650	"B" Rocker Arm Actuator Control Circuit/Open Bank 1
P2653 "B" Rocker Arm Actuator Control Circuit Low Bank 1 P2654 "B" Rocker Arm Actuator Control Circuit High Bank 1 P2655 "A" Rocker Arm Actuator Control Circuit/Open Bank 2 P2656 "A" Rocker Arm Actuator System Performance/Stuck Off Bank 2 P2657 "A" Rocker Arm Actuator System Stuck On Bank 2 P2658 "A" Rocker Arm Actuator Control Circuit Low Bank 2 P2659 "A" Rocker Arm Actuator Control Circuit Low Bank 2 P2659 "A" Rocker Arm Actuator Control Circuit High Bank 2 P2650 "B" Rocker Arm Actuator Position Sensor Circuit Bank 1 P2650 "B" Rocker Arm Actuator Position Sensor Circuit Range/Performance Bank 1 P2650 "B" Rocker Arm Actuator Position Sensor Circuit High Bank 1 P2650 "B" Rocker Arm Actuator Position Sensor Circuit High Bank 1 P2650 "B" Rocker Arm Actuator Position Sensor Circuit Intermittent/Erratic Bank 1 P2650 "B" Rocker Arm Actuator Position Sensor Circuit Intermittent/Erratic Bank 1 P2650 "B" Rocker Arm Actuator Control Circuit/Open Bank 2 P2661 "B" Rocker Arm Actuator System Performance/Stuck Off Bank 2 P2662 "B" Rocker Arm Actuator System Stuck On Bank 2 P2663 "B" Rocker Arm Actuator Control Circuit Low Bank 2 P2664 "B" Rocker Arm Actuator Control Circuit Low Bank 2 P2665 Fuel Shutoff Valve "B" Control Circuit High Bank 2 P2666 Fuel Shutoff Valve "B" Control Circuit High P2669 Actuator Supply Voltage "B" Control Circuit High P2669 Actuator Supply Voltage "B" Circuit /Open P2660 "A" Rocker Arm Actuator Position Sensor Circuit Bank 2 P2660 "A" Rocker Arm Actuator Position Sensor Circuit Range/Performance Bank 2 P2660 "A" Rocker Arm Actuator Position Sensor Circuit Range/Performance Bank 2 P2660 "A" Rocker Arm Actuator Position Sensor Circuit High Bank 2 P2660 "A" Rocker Arm Actuator Position Sensor Circuit High Bank 2 P2660 "A" Rocker Arm Actuator Position Sensor Circuit Intermittent/Erratic Bank 2 P2660 "A" Rocker Arm Actuator Position Sensor Circuit Intermittent/Erratic Bank 2 P2660 "A" Rocker Arm Actuator Position Sensor Circuit Intermittent/Erratic Bank 2 P2660 "A" Rocker Arm Actuator Position Sensor Ci	P2651	"B" Rocker Arm Actuator System Performance/Stuck Off Bank 1
P2654 "B" Rocker Arm Actuator Control Circuit High Bank 1 P2655 "A" Rocker Arm Actuator Control Circuit/Open Bank 2 P2656 "A" Rocker Arm Actuator System Performance/Stuck Off Bank 2 P2657 "A" Rocker Arm Actuator System Stuck On Bank 2 P2658 "A" Rocker Arm Actuator System Stuck On Bank 2 P2658 "A" Rocker Arm Actuator Control Circuit Low Bank 2 P2659 "A" Rocker Arm Actuator Control Circuit High Bank 2 P2659 "B" Rocker Arm Actuator Position Sensor Circuit Bank 1 P2650 "B" Rocker Arm Actuator Position Sensor Circuit Bank 1 P2650 "B" Rocker Arm Actuator Position Sensor Circuit Low Bank 1 P2650 "B" Rocker Arm Actuator Position Sensor Circuit High Bank 1 P2650 "B" Rocker Arm Actuator Position Sensor Circuit High Bank 1 P2660 "B" Rocker Arm Actuator Position Sensor Circuit Intermittent/Erratic Bank 1 P2660 "B" Rocker Arm Actuator Position Sensor Circuit Intermittent/Erratic Bank 1 P2660 "B" Rocker Arm Actuator Position Sensor Circuit Intermittent/Erratic Bank 1 P2660 "B" Rocker Arm Actuator System Performance/Stuck Off Bank 2 P2661 "B" Rocker Arm Actuator System Stuck On Bank 2 P2662 "B" Rocker Arm Actuator System Stuck On Bank 2 P2663 "B" Rocker Arm Actuator Control Circuit Low Bank 2 P2664 "B" Rocker Arm Actuator Control Circuit High Bank 2 P2665 Fuel Shutoff Valve "B" Control Circuit High Bank 2 P2666 Fuel Shutoff Valve "B" Control Circuit High P2668 Fuel Shutoff Valve "B" Control Circuit High P2669 Actuator Supply Voltage "B" Circuit /Open P2660 "A" Rocker Arm Actuator Position Sensor Circuit Bank 2 P2660 "A" Rocker Arm Actuator Position Sensor Circuit Range/Performance Bank 2 P2660 "A" Rocker Arm Actuator Position Sensor Circuit Range/Performance Bank 2 P2660 "A" Rocker Arm Actuator Position Sensor Circuit High Bank 2 P2660 "A" Rocker Arm Actuator Position Sensor Circuit Intermittent/Erratic Bank 2 P2660 "A" Rocker Arm Actuator Position Sensor Circuit Intermittent/Erratic Bank 2 P2660 "A" Rocker Arm Actuator Position Sensor Circuit Intermittent/Erratic Bank 2 P2670 Actuator Supply Voltage "B" Circuit Low	P2652	"B" Rocker Arm Actuator System Stuck On Bank 1
P2655 "A" Rocker Arm Actuator Control Circuit/Open Bank 2 P2656 "A" Rocker Arm Actuator System Performance/Stuck Off Bank 2 P2657 "A" Rocker Arm Actuator System Stuck On Bank 2 P2658 "A" Rocker Arm Actuator Control Circuit Low Bank 2 P2659 "A" Rocker Arm Actuator Control Circuit High Bank 2 P2659 "A" Rocker Arm Actuator Position Sensor Circuit Bank 1 P2650 "B" Rocker Arm Actuator Position Sensor Circuit Bank 1 P2651 "B" Rocker Arm Actuator Position Sensor Circuit Range/Performance Bank 1 P2652 "B" Rocker Arm Actuator Position Sensor Circuit Low Bank 1 P2653 "B" Rocker Arm Actuator Position Sensor Circuit High Bank 1 P2654 "B" Rocker Arm Actuator Position Sensor Circuit High Bank 1 P2655 "B" Rocker Arm Actuator Position Sensor Circuit Intermittent/Erratic Bank 1 P2656 "B" Rocker Arm Actuator Position Sensor Circuit Intermittent/Erratic Bank 1 P2660 "B" Rocker Arm Actuator System Performance/Stuck Off Bank 2 P2661 "B" Rocker Arm Actuator System Performance/Stuck Off Bank 2 P2662 "B" Rocker Arm Actuator System Stuck On Bank 2 P2663 "B" Rocker Arm Actuator Control Circuit Low Bank 2 P2664 "B" Rocker Arm Actuator Control Circuit High Bank 2 P2665 Fuel Shutoff Valve "B" Control Circuit High Bank 2 P2666 Fuel Shutoff Valve "B" Control Circuit Low P2667 Fuel Shutoff Valve "B" Control Circuit High P2668 Fuel Mode Indicator Lamp Control Circuit High P2669 Actuator Supply Voltage "B" Circuit /Open P2660 "A" Rocker Arm Actuator Position Sensor Circuit Range/Performance Bank 2 P2660 "A" Rocker Arm Actuator Position Sensor Circuit High Bank 2 P2661 "A" Rocker Arm Actuator Position Sensor Circuit High Bank 2 P2662 "A" Rocker Arm Actuator Position Sensor Circuit High Bank 2 P2665 "A" Rocker Arm Actuator Position Sensor Circuit High Bank 2 P2666 "A" Rocker Arm Actuator Position Sensor Circuit High Bank 2 P2667 Actuator Supply Voltage "B" Circuit Low	P2653	"B" Rocker Arm Actuator Control Circuit Low Bank 1
P2656 "A" Rocker Arm Actuator System Performance/Stuck Off Bank 2 P2657 "A" Rocker Arm Actuator System Stuck On Bank 2 P2658 "A" Rocker Arm Actuator Control Circuit Low Bank 2 P2659 "A" Rocker Arm Actuator Control Circuit High Bank 2 P2659 "A" Rocker Arm Actuator Position Sensor Circuit Bank 1 P2650 "B" Rocker Arm Actuator Position Sensor Circuit Range/Performance Bank 1 P2650 "B" Rocker Arm Actuator Position Sensor Circuit Low Bank 1 P2650 "B" Rocker Arm Actuator Position Sensor Circuit High Bank 1 P2650 "B" Rocker Arm Actuator Position Sensor Circuit Intermittent/Erratic Bank 1 P2650 "B" Rocker Arm Actuator Position Sensor Circuit Intermittent/Erratic Bank 1 P2660 "B" Rocker Arm Actuator Control Circuit/Open Bank 2 P2661 "B" Rocker Arm Actuator System Performance/Stuck Off Bank 2 P2662 "B" Rocker Arm Actuator System Stuck On Bank 2 P2663 "B" Rocker Arm Actuator Control Circuit Low Bank 2 P2664 "B" Rocker Arm Actuator Control Circuit High Bank 2 P2665 Fuel Shutoff Valve "B" Control Circuit Low Bank 2 P2666 Fuel Shutoff Valve "B" Control Circuit Low P2667 Fuel Shutoff Valve "B" Control Circuit High P2668 Fuel Mode Indicator Lamp Control Circuit High P2669 Actuator Supply Voltage "B" Circuit /Open P2660 "A" Rocker Arm Actuator Position Sensor Circuit Range/Performance Bank 2 P2660 "A" Rocker Arm Actuator Position Sensor Circuit High Bank 2 P2660 "A" Rocker Arm Actuator Position Sensor Circuit High Bank 2 P2660 "A" Rocker Arm Actuator Position Sensor Circuit High Bank 2 P2660 "A" Rocker Arm Actuator Position Sensor Circuit High Bank 2 P2660 "A" Rocker Arm Actuator Position Sensor Circuit High Bank 2 P2660 "A" Rocker Arm Actuator Position Sensor Circuit High Bank 2 P2660 "A" Rocker Arm Actuator Position Sensor Circuit High Bank 2 P2660 "A" Rocker Arm Actuator Position Sensor Circuit High Bank 2 P2660 "A" Rocker Arm Actuator Position Sensor Circuit High Bank 2 P2660 "A" Rocker Arm Actuator Position Sensor Circuit Intermittent/Erratic Bank 2 P2670 Actuator Supply Voltage "B" Circuit Low	P2654	"B" Rocker Arm Actuator Control Circuit High Bank 1
P2657 "A" Rocker Arm Actuator System Stuck On Bank 2 P2658 "A" Rocker Arm Actuator Control Circuit Low Bank 2 P2659 "A" Rocker Arm Actuator Control Circuit High Bank 2 P2650 "B" Rocker Arm Actuator Position Sensor Circuit Bank 1 P2651 "B" Rocker Arm Actuator Position Sensor Circuit Range/Performance Bank 1 P2652 "B" Rocker Arm Actuator Position Sensor Circuit Low Bank 1 P2655 "B" Rocker Arm Actuator Position Sensor Circuit High Bank 1 P2656 "B" Rocker Arm Actuator Position Sensor Circuit High Bank 1 P2656 "B" Rocker Arm Actuator Position Sensor Circuit Intermittent/Erratic Bank 1 P2660 "B" Rocker Arm Actuator Position Sensor Circuit Intermittent/Erratic Bank 1 P2661 "B" Rocker Arm Actuator System Performance/Stuck Off Bank 2 P2662 "B" Rocker Arm Actuator System Performance/Stuck Off Bank 2 P2663 "B" Rocker Arm Actuator System Stuck On Bank 2 P2664 "B" Rocker Arm Actuator Control Circuit Low Bank 2 P2665 Fuel Shutoff Valve "B" Control Circuit High Bank 2 P2666 Fuel Shutoff Valve "B" Control Circuit Low P2667 Fuel Shutoff Valve "B" Control Circuit High P2668 Fuel Mode Indicator Lamp Control Circuit High P2669 Actuator Supply Voltage "B" Circuit /Open P2660 "A" Rocker Arm Actuator Position Sensor Circuit Bank 2 P2661 "A" Rocker Arm Actuator Position Sensor Circuit Range/Performance Bank 2 P2662 "A" Rocker Arm Actuator Position Sensor Circuit High Bank 2 P2666 "A" Rocker Arm Actuator Position Sensor Circuit High Bank 2 P2666 "A" Rocker Arm Actuator Position Sensor Circuit High Bank 2 P2666 "A" Rocker Arm Actuator Position Sensor Circuit High Bank 2 P2667 "A" Rocker Arm Actuator Position Sensor Circuit High Bank 2 P2668 "A" Rocker Arm Actuator Position Sensor Circuit High Bank 2 P2669 "A" Rocker Arm Actuator Position Sensor Circuit High Bank 2 P2660 "A" Rocker Arm Actuator Position Sensor Circuit Intermittent/Erratic Bank 2 P2660 "A" Rocker Arm Actuator Position Sensor Circuit Intermittent/Erratic Bank 2 P2670 Actuator Supply Voltage "B" Circuit Low	P2655	"A" Rocker Arm Actuator Control Circuit/Open Bank 2
P2658 "A" Rocker Arm Actuator Control Circuit Low Bank 2 P2659 "A" Rocker Arm Actuator Control Circuit High Bank 2 P265A "B" Rocker Arm Actuator Position Sensor Circuit Bank 1 P265B "B" Rocker Arm Actuator Position Sensor Circuit Range/Performance Bank 1 P265C "B" Rocker Arm Actuator Position Sensor Circuit Low Bank 1 P265D "B" Rocker Arm Actuator Position Sensor Circuit High Bank 1 P265E "B" Rocker Arm Actuator Position Sensor Circuit High Bank 1 P265E "B" Rocker Arm Actuator Position Sensor Circuit Intermittent/Erratic Bank 1 P2660 "B" Rocker Arm Actuator Control Circuit/Open Bank 2 P2661 "B" Rocker Arm Actuator System Performance/Stuck Off Bank 2 P2662 "B" Rocker Arm Actuator System Stuck On Bank 2 P2663 "B" Rocker Arm Actuator Control Circuit Low Bank 2 P2664 "B" Rocker Arm Actuator Control Circuit High Bank 2 P2665 Fuel Shutoff Valve "B" Control Circuit High Bank 2 P2666 Fuel Shutoff Valve "B" Control Circuit Low P2667 Fuel Shutoff Valve "B" Control Circuit High P2668 Fuel Mode Indicator Lamp Control Circuit High P2669 Actuator Supply Voltage "B" Circuit /Open P2660 "A" Rocker Arm Actuator Position Sensor Circuit Bank 2 P2660 "A" Rocker Arm Actuator Position Sensor Circuit Range/Performance Bank 2 P2660 "A" Rocker Arm Actuator Position Sensor Circuit High Bank 2 P2660 "A" Rocker Arm Actuator Position Sensor Circuit High Bank 2 P2660 "A" Rocker Arm Actuator Position Sensor Circuit High Bank 2 P2661 "A" Rocker Arm Actuator Position Sensor Circuit High Bank 2 P2662 "A" Rocker Arm Actuator Position Sensor Circuit High Bank 2 P2663 "A" Rocker Arm Actuator Position Sensor Circuit High Bank 2 P2664 "A" Rocker Arm Actuator Position Sensor Circuit High Bank 2 P2665 "A" Rocker Arm Actuator Position Sensor Circuit High Bank 2 P2666 "A" Rocker Arm Actuator Position Sensor Circuit Intermittent/Erratic Bank 2 P2667 "A" Rocker Arm Actuator Position Sensor Circuit Intermittent/Erratic Bank 2 P2660 "A" Rocker Arm Actuator Position Sensor Circuit Intermittent/Erratic Bank 2 P2670 Actuator Supply Voltage "B" Circuit Low	P2656	"A" Rocker Arm Actuator System Performance/Stuck Off Bank 2
P2659 "A" Rocker Arm Actuator Control Circuit High Bank 2 P265A "B" Rocker Arm Actuator Position Sensor Circuit Bank 1 P265B "B" Rocker Arm Actuator Position Sensor Circuit Range/Performance Bank 1 P265C "B" Rocker Arm Actuator Position Sensor Circuit Low Bank 1 P265D "B" Rocker Arm Actuator Position Sensor Circuit High Bank 1 P265E "B" Rocker Arm Actuator Position Sensor Circuit High Bank 1 P266E "B" Rocker Arm Actuator Position Sensor Circuit Intermittent/Erratic Bank 1 P2660 "B" Rocker Arm Actuator Control Circuit/Open Bank 2 P2661 "B" Rocker Arm Actuator System Performance/Stuck Off Bank 2 P2662 "B" Rocker Arm Actuator System Stuck On Bank 2 P2663 "B" Rocker Arm Actuator Control Circuit Low Bank 2 P2664 "B" Rocker Arm Actuator Control Circuit High Bank 2 P2665 Fuel Shutoff Valve "B" Control Circuit Low P2666 Fuel Shutoff Valve "B" Control Circuit Low P2667 Fuel Shutoff Valve "B" Control Circuit High P2668 Fuel Mode Indicator Lamp Control Circuit High P2669 Actuator Supply Voltage "B" Circuit /Open P266A "A" Rocker Arm Actuator Position Sensor Circuit Range/Performance Bank 2 P266C "A" Rocker Arm Actuator Position Sensor Circuit Low Bank 2 P266C "A" Rocker Arm Actuator Position Sensor Circuit Low Bank 2 P266C "A" Rocker Arm Actuator Position Sensor Circuit Low Bank 2 P266C "A" Rocker Arm Actuator Position Sensor Circuit Low Bank 2 P266C "A" Rocker Arm Actuator Position Sensor Circuit Low Bank 2 P266C "A" Rocker Arm Actuator Position Sensor Circuit Low Bank 2 P266C "A" Rocker Arm Actuator Position Sensor Circuit Low Bank 2 P266C "A" Rocker Arm Actuator Position Sensor Circuit Low Bank 2 P266C "A" Rocker Arm Actuator Position Sensor Circuit Low Bank 2 P266C "A" Rocker Arm Actuator Position Sensor Circuit Intermittent/Erratic Bank 2 P2670 Actuator Supply Voltage "B" Circuit Low	P2657	"A" Rocker Arm Actuator System Stuck On Bank 2
P265A "B" Rocker Arm Actuator Position Sensor Circuit Bank 1 P265B "B" Rocker Arm Actuator Position Sensor Circuit Range/Performance Bank 1 P265C "B" Rocker Arm Actuator Position Sensor Circuit Low Bank 1 P265D "B" Rocker Arm Actuator Position Sensor Circuit High Bank 1 P265D "B" Rocker Arm Actuator Position Sensor Circuit High Bank 1 P265E "B" Rocker Arm Actuator Position Sensor Circuit Intermittent/Erratic Bank 1 P2660 "B" Rocker Arm Actuator Control Circuit/Open Bank 2 P2661 "B" Rocker Arm Actuator System Performance/Stuck Off Bank 2 P2662 "B" Rocker Arm Actuator System Stuck On Bank 2 P2663 "B" Rocker Arm Actuator Control Circuit Low Bank 2 P2664 "B" Rocker Arm Actuator Control Circuit High Bank 2 P2665 Fuel Shutoff Valve "B" Control Circuit High Bank 2 P2666 Fuel Shutoff Valve "B" Control Circuit Low P2667 Fuel Shutoff Valve "B" Control Circuit High P2668 Fuel Mode Indicator Lamp Control Circuit High P2669 Actuator Supply Voltage "B" Circuit /Open P266A "A" Rocker Arm Actuator Position Sensor Circuit Range/Performance Bank 2 P266C "A" Rocker Arm Actuator Position Sensor Circuit Low Bank 2 P266C "A" Rocker Arm Actuator Position Sensor Circuit High Bank 2 P266C "A" Rocker Arm Actuator Position Sensor Circuit High Bank 2 P266C "A" Rocker Arm Actuator Position Sensor Circuit High Bank 2 P266C "A" Rocker Arm Actuator Position Sensor Circuit High Bank 2 P266E "A" Rocker Arm Actuator Position Sensor Circuit Intermittent/Erratic Bank 2 P266C "A" Rocker Arm Actuator Position Sensor Circuit Intermittent/Erratic Bank 2 P266C "A" Rocker Arm Actuator Position Sensor Circuit Intermittent/Erratic Bank 2 P266C "A" Rocker Arm Actuator Position Sensor Circuit Intermittent/Erratic Bank 2 P2670 Actuator Supply Voltage "B" Circuit Low	P2658	"A" Rocker Arm Actuator Control Circuit Low Bank 2
P265B "B" Rocker Arm Actuator Position Sensor Circuit Range/Performance Bank 1 P265C "B" Rocker Arm Actuator Position Sensor Circuit Low Bank 1 P265D "B" Rocker Arm Actuator Position Sensor Circuit High Bank 1 P265E "B" Rocker Arm Actuator Position Sensor Circuit Intermittent/Erratic Bank 1 P2660 "B" Rocker Arm Actuator Control Circuit/Open Bank 2 P2661 "B" Rocker Arm Actuator System Performance/Stuck Off Bank 2 P2662 "B" Rocker Arm Actuator System Stuck On Bank 2 P2663 "B" Rocker Arm Actuator Control Circuit Low Bank 2 P2664 "B" Rocker Arm Actuator Control Circuit High Bank 2 P2665 Fuel Shutoff Valve "B" Control Circuit High Bank 2 P2666 Fuel Shutoff Valve "B" Control Circuit Low P2667 Fuel Shutoff Valve "B" Control Circuit High P2668 Fuel Mode Indicator Lamp Control Circuit High P2669 Actuator Supply Voltage "B" Circuit /Open P2660 "A" Rocker Arm Actuator Position Sensor Circuit Bank 2 P2660 "A" Rocker Arm Actuator Position Sensor Circuit Range/Performance Bank 2 P2660 "A" Rocker Arm Actuator Position Sensor Circuit High Bank 2 P2660 "A" Rocker Arm Actuator Position Sensor Circuit High Bank 2 P2660 "A" Rocker Arm Actuator Position Sensor Circuit High Bank 2 P2661 "A" Rocker Arm Actuator Position Sensor Circuit High Bank 2 P2662 "A" Rocker Arm Actuator Position Sensor Circuit High Bank 2 P2665 "A" Rocker Arm Actuator Position Sensor Circuit High Bank 2 P2666 "A" Rocker Arm Actuator Position Sensor Circuit High Bank 2 P2667 "A" Rocker Arm Actuator Position Sensor Circuit High Bank 2 P2668 "A" Rocker Arm Actuator Position Sensor Circuit Intermittent/Erratic Bank 2 P2669 "A" Rocker Arm Actuator Position Sensor Circuit Intermittent/Erratic Bank 2 P2660 "A" Rocker Arm Actuator Position Sensor Circuit Intermittent/Erratic Bank 2 P2660 "A" Rocker Arm Actuator Position Sensor Circuit Intermittent/Erratic Bank 2	P2659	"A" Rocker Arm Actuator Control Circuit High Bank 2
P265C "B" Rocker Arm Actuator Position Sensor Circuit Low Bank 1  P265D "B" Rocker Arm Actuator Position Sensor Circuit High Bank 1  P265E "B" Rocker Arm Actuator Position Sensor Circuit Intermittent/Erratic Bank 1  P2660 "B" Rocker Arm Actuator Control Circuit/Open Bank 2  P2661 "B" Rocker Arm Actuator System Performance/Stuck Off Bank 2  P2662 "B" Rocker Arm Actuator System Stuck On Bank 2  P2663 "B" Rocker Arm Actuator Control Circuit Low Bank 2  P2664 "B" Rocker Arm Actuator Control Circuit High Bank 2  P2665 Fuel Shutoff Valve "B" Control Circuit High Bank 2  P2666 Fuel Shutoff Valve "B" Control Circuit Low  P2667 Fuel Shutoff Valve "B" Control Circuit High  P2668 Fuel Mode Indicator Lamp Control Circuit High  P2669 Actuator Supply Voltage "B" Circuit /Open  P2660 "A" Rocker Arm Actuator Position Sensor Circuit Bank 2  P2660 "A" Rocker Arm Actuator Position Sensor Circuit High Bank 2  P2660 "A" Rocker Arm Actuator Position Sensor Circuit High Bank 2  P2660 "A" Rocker Arm Actuator Position Sensor Circuit High Bank 2  P2661 "A" Rocker Arm Actuator Position Sensor Circuit High Bank 2  P2662 "A" Rocker Arm Actuator Position Sensor Circuit High Bank 2  P2663 "A" Rocker Arm Actuator Position Sensor Circuit High Bank 2  P2664 "A" Rocker Arm Actuator Position Sensor Circuit High Bank 2  P2665 "A" Rocker Arm Actuator Position Sensor Circuit Intermittent/Erratic Bank 2  P2666 "A" Rocker Arm Actuator Position Sensor Circuit Intermittent/Erratic Bank 2  P2667 Actuator Supply Voltage "B" Circuit Low	P265A	"B" Rocker Arm Actuator Position Sensor Circuit Bank 1
P265D "B" Rocker Arm Actuator Position Sensor Circuit High Bank 1 P265E "B" Rocker Arm Actuator Position Sensor Circuit Intermittent/Erratic Bank 1 P2660 "B" Rocker Arm Actuator Control Circuit/Open Bank 2 P2661 "B" Rocker Arm Actuator System Performance/Stuck Off Bank 2 P2662 "B" Rocker Arm Actuator System Stuck On Bank 2 P2663 "B" Rocker Arm Actuator Control Circuit Low Bank 2 P2664 "B" Rocker Arm Actuator Control Circuit High Bank 2 P2665 Fuel Shutoff Valve "B" Control Circuit High Bank 2 P2666 Fuel Shutoff Valve "B" Control Circuit Low P2667 Fuel Shutoff Valve "B" Control Circuit High P2668 Fuel Mode Indicator Lamp Control Circuit P2669 Actuator Supply Voltage "B" Circuit /Open P2660 "A" Rocker Arm Actuator Position Sensor Circuit Bank 2 P2660 "A" Rocker Arm Actuator Position Sensor Circuit Low Bank 2 P2660 "A" Rocker Arm Actuator Position Sensor Circuit High Bank 2 P2660 "A" Rocker Arm Actuator Position Sensor Circuit High Bank 2 P2660 "A" Rocker Arm Actuator Position Sensor Circuit High Bank 2 P2660 "A" Rocker Arm Actuator Position Sensor Circuit High Bank 2 P2660 "A" Rocker Arm Actuator Position Sensor Circuit Intermittent/Erratic Bank 2 P2660 "A" Rocker Arm Actuator Position Sensor Circuit Intermittent/Erratic Bank 2 P2670 Actuator Supply Voltage "B" Circuit Low	P265B	"B" Rocker Arm Actuator Position Sensor Circuit Range/Performance Bank 1
P265E "B" Rocker Arm Actuator Position Sensor Circuit Intermittent/Erratic Bank 1 P2660 "B" Rocker Arm Actuator Control Circuit/Open Bank 2 P2661 "B" Rocker Arm Actuator System Performance/Stuck Off Bank 2 P2662 "B" Rocker Arm Actuator System Stuck On Bank 2 P2663 "B" Rocker Arm Actuator Control Circuit Low Bank 2 P2664 "B" Rocker Arm Actuator Control Circuit High Bank 2 P2665 Fuel Shutoff Valve "B" Control Circuit/Open P2666 Fuel Shutoff Valve "B" Control Circuit Low P2667 Fuel Shutoff Valve "B" Control Circuit High P2668 Fuel Mode Indicator Lamp Control Circuit High P2669 Actuator Supply Voltage "B" Circuit /Open P2660 "A" Rocker Arm Actuator Position Sensor Circuit Bank 2 P2660 "A" Rocker Arm Actuator Position Sensor Circuit Low Bank 2 P2660 "A" Rocker Arm Actuator Position Sensor Circuit High Bank 2 P2660 "A" Rocker Arm Actuator Position Sensor Circuit High Bank 2 P2660 "A" Rocker Arm Actuator Position Sensor Circuit High Bank 2 P2660 "A" Rocker Arm Actuator Position Sensor Circuit High Bank 2 P2660 "A" Rocker Arm Actuator Position Sensor Circuit High Bank 2 P2660 "A" Rocker Arm Actuator Position Sensor Circuit Intermittent/Erratic Bank 2 P2670 Actuator Supply Voltage "B" Circuit Low	P265C	"B" Rocker Arm Actuator Position Sensor Circuit Low Bank 1
P2660 "B" Rocker Arm Actuator Control Circuit/Open Bank 2 P2661 "B" Rocker Arm Actuator System Performance/Stuck Off Bank 2 P2662 "B" Rocker Arm Actuator System Stuck On Bank 2 P2663 "B" Rocker Arm Actuator Control Circuit Low Bank 2 P2664 "B" Rocker Arm Actuator Control Circuit High Bank 2 P2665 Fuel Shutoff Valve "B" Control Circuit High Bank 2 P2666 Fuel Shutoff Valve "B" Control Circuit Low P2667 Fuel Shutoff Valve "B" Control Circuit High P2668 Fuel Mode Indicator Lamp Control Circuit High P2669 Actuator Supply Voltage "B" Circuit /Open P2660 "A" Rocker Arm Actuator Position Sensor Circuit Bank 2 P2660 "A" Rocker Arm Actuator Position Sensor Circuit Low Bank 2 P2660 "A" Rocker Arm Actuator Position Sensor Circuit Low Bank 2 P2660 "A" Rocker Arm Actuator Position Sensor Circuit High Bank 2 P2660 "A" Rocker Arm Actuator Position Sensor Circuit High Bank 2 P2661 "A" Rocker Arm Actuator Position Sensor Circuit High Bank 2 P2662 "A" Rocker Arm Actuator Position Sensor Circuit High Bank 2 P2663 "A" Rocker Arm Actuator Position Sensor Circuit Intermittent/Erratic Bank 2 P2664 "A" Rocker Arm Actuator Position Sensor Circuit Intermittent/Erratic Bank 2 P2665 "A" Rocker Arm Actuator Position Sensor Circuit Intermittent/Erratic Bank 2 P2666 "A" Rocker Arm Actuator Position Sensor Circuit Intermittent/Erratic Bank 2	P265D	"B" Rocker Arm Actuator Position Sensor Circuit High Bank 1
P2661 "B" Rocker Arm Actuator System Performance/Stuck Off Bank 2 P2662 "B" Rocker Arm Actuator System Stuck On Bank 2 P2663 "B" Rocker Arm Actuator Control Circuit Low Bank 2 P2664 "B" Rocker Arm Actuator Control Circuit High Bank 2 P2665 Fuel Shutoff Valve "B" Control Circuit/Open P2666 Fuel Shutoff Valve "B" Control Circuit Low P2667 Fuel Shutoff Valve "B" Control Circuit High P2668 Fuel Mode Indicator Lamp Control Circuit High P2669 Actuator Supply Voltage "B" Circuit /Open P2660 "A" Rocker Arm Actuator Position Sensor Circuit Bank 2 P2660 "A" Rocker Arm Actuator Position Sensor Circuit Range/Performance Bank 2 P2660 "A" Rocker Arm Actuator Position Sensor Circuit Low Bank 2 P2660 "A" Rocker Arm Actuator Position Sensor Circuit High Bank 2 P2660 "A" Rocker Arm Actuator Position Sensor Circuit High Bank 2 P2660 "A" Rocker Arm Actuator Position Sensor Circuit High Bank 2 P2660 "A" Rocker Arm Actuator Position Sensor Circuit Intermittent/Erratic Bank 2 P2670 Actuator Supply Voltage "B" Circuit Low	P265E	"B" Rocker Arm Actuator Position Sensor Circuit Intermittent/Erratic Bank 1
P2662 "B" Rocker Arm Actuator System Stuck On Bank 2 P2663 "B" Rocker Arm Actuator Control Circuit Low Bank 2 P2664 "B" Rocker Arm Actuator Control Circuit High Bank 2 P2665 Fuel Shutoff Valve "B" Control Circuit Low P2666 Fuel Shutoff Valve "B" Control Circuit Low P2667 Fuel Shutoff Valve "B" Control Circuit High P2668 Fuel Mode Indicator Lamp Control Circuit High P2669 Actuator Supply Voltage "B" Circuit /Open P266A "A" Rocker Arm Actuator Position Sensor Circuit Bank 2 P266B "A" Rocker Arm Actuator Position Sensor Circuit Range/Performance Bank 2 P266C "A" Rocker Arm Actuator Position Sensor Circuit Low Bank 2 P266D "A" Rocker Arm Actuator Position Sensor Circuit High Bank 2 P266E "A" Rocker Arm Actuator Position Sensor Circuit High Bank 2 P266E "A" Rocker Arm Actuator Position Sensor Circuit Intermittent/Erratic Bank 2 P2670 Actuator Supply Voltage "B" Circuit Low	P2660	"B" Rocker Arm Actuator Control Circuit/Open Bank 2
P2663 "B" Rocker Arm Actuator Control Circuit Low Bank 2 P2664 "B" Rocker Arm Actuator Control Circuit High Bank 2 P2665 Fuel Shutoff Valve "B" Control Circuit/Open P2666 Fuel Shutoff Valve "B" Control Circuit Low P2667 Fuel Shutoff Valve "B" Control Circuit High P2668 Fuel Mode Indicator Lamp Control Circuit High P2669 Actuator Supply Voltage "B" Circuit /Open P266A "A" Rocker Arm Actuator Position Sensor Circuit Bank 2 P266B "A" Rocker Arm Actuator Position Sensor Circuit Range/Performance Bank 2 P266C "A" Rocker Arm Actuator Position Sensor Circuit Low Bank 2 P266D "A" Rocker Arm Actuator Position Sensor Circuit High Bank 2 P266E "A" Rocker Arm Actuator Position Sensor Circuit High Bank 2 P266E "A" Rocker Arm Actuator Position Sensor Circuit Intermittent/Erratic Bank 2 P2670 Actuator Supply Voltage "B" Circuit Low	P2661	"B" Rocker Arm Actuator System Performance/Stuck Off Bank 2
P2664 "B" Rocker Arm Actuator Control Circuit High Bank 2 P2665 Fuel Shutoff Valve "B" Control Circuit/Open P2666 Fuel Shutoff Valve "B" Control Circuit Low P2667 Fuel Shutoff Valve "B" Control Circuit High P2668 Fuel Mode Indicator Lamp Control Circuit P2669 Actuator Supply Voltage "B" Circuit /Open P266A "A" Rocker Arm Actuator Position Sensor Circuit Bank 2 P266B "A" Rocker Arm Actuator Position Sensor Circuit Range/Performance Bank 2 P266C "A" Rocker Arm Actuator Position Sensor Circuit Low Bank 2 P266D "A" Rocker Arm Actuator Position Sensor Circuit High Bank 2 P266E "A" Rocker Arm Actuator Position Sensor Circuit Intermittent/Erratic Bank 2 P2670 Actuator Supply Voltage "B" Circuit Low	P2662	"B" Rocker Arm Actuator System Stuck On Bank 2
P2665 Fuel Shutoff Valve "B" Control Circuit/Open P2666 Fuel Shutoff Valve "B" Control Circuit Low P2667 Fuel Shutoff Valve "B" Control Circuit High P2668 Fuel Mode Indicator Lamp Control Circuit P2669 Actuator Supply Voltage "B" Circuit /Open P266A "A" Rocker Arm Actuator Position Sensor Circuit Bank 2 P266B "A" Rocker Arm Actuator Position Sensor Circuit Range/Performance Bank 2 P266C "A" Rocker Arm Actuator Position Sensor Circuit Low Bank 2 P266D "A" Rocker Arm Actuator Position Sensor Circuit High Bank 2 P266E "A" Rocker Arm Actuator Position Sensor Circuit High Bank 2 P266E "A" Rocker Arm Actuator Position Sensor Circuit Intermittent/Erratic Bank 2 P2670 Actuator Supply Voltage "B" Circuit Low	P2663	"B" Rocker Arm Actuator Control Circuit Low Bank 2
P2666 Fuel Shutoff Valve "B" Control Circuit Low P2667 Fuel Shutoff Valve "B" Control Circuit High P2668 Fuel Mode Indicator Lamp Control Circuit P2669 Actuator Supply Voltage "B" Circuit /Open P266A "A" Rocker Arm Actuator Position Sensor Circuit Bank 2 P266B "A" Rocker Arm Actuator Position Sensor Circuit Range/Performance Bank 2 P266C "A" Rocker Arm Actuator Position Sensor Circuit Low Bank 2 P266D "A" Rocker Arm Actuator Position Sensor Circuit High Bank 2 P266E "A" Rocker Arm Actuator Position Sensor Circuit High Bank 2 P266E "A" Rocker Arm Actuator Position Sensor Circuit Intermittent/Erratic Bank 2 P2670 Actuator Supply Voltage "B" Circuit Low	P2664	"B" Rocker Arm Actuator Control Circuit High Bank 2
P2667 Fuel Shutoff Valve "B" Control Circuit High P2668 Fuel Mode Indicator Lamp Control Circuit P2669 Actuator Supply Voltage "B" Circuit /Open P266A "A" Rocker Arm Actuator Position Sensor Circuit Bank 2 P266B "A" Rocker Arm Actuator Position Sensor Circuit Range/Performance Bank 2 P266C "A" Rocker Arm Actuator Position Sensor Circuit Low Bank 2 P266D "A" Rocker Arm Actuator Position Sensor Circuit High Bank 2 P266E "A" Rocker Arm Actuator Position Sensor Circuit High Bank 2 P266E "A" Rocker Arm Actuator Position Sensor Circuit Intermittent/Erratic Bank 2 P2670 Actuator Supply Voltage "B" Circuit Low	P2665	Fuel Shutoff Valve "B" Control Circuit/Open
P2668 Fuel Mode Indicator Lamp Control Circuit  P2669 Actuator Supply Voltage "B" Circuit /Open  P266A "A" Rocker Arm Actuator Position Sensor Circuit Bank 2  P266B "A" Rocker Arm Actuator Position Sensor Circuit Range/Performance Bank 2  P266C "A" Rocker Arm Actuator Position Sensor Circuit Low Bank 2  P266D "A" Rocker Arm Actuator Position Sensor Circuit High Bank 2  P266E "A" Rocker Arm Actuator Position Sensor Circuit Intermittent/Erratic Bank 2  P2670 Actuator Supply Voltage "B" Circuit Low	P2666	Fuel Shutoff Valve "B" Control Circuit Low
P2669 Actuator Supply Voltage "B" Circuit /Open P266A "A" Rocker Arm Actuator Position Sensor Circuit Bank 2 P266B "A" Rocker Arm Actuator Position Sensor Circuit Range/Performance Bank 2 P266C "A" Rocker Arm Actuator Position Sensor Circuit Low Bank 2 P266D "A" Rocker Arm Actuator Position Sensor Circuit High Bank 2 P266E "A" Rocker Arm Actuator Position Sensor Circuit Intermittent/Erratic Bank 2 P2670 Actuator Supply Voltage "B" Circuit Low	P2667	Fuel Shutoff Valve "B" Control Circuit High
P266A "A" Rocker Arm Actuator Position Sensor Circuit Bank 2 P266B "A" Rocker Arm Actuator Position Sensor Circuit Range/Performance Bank 2 P266C "A" Rocker Arm Actuator Position Sensor Circuit Low Bank 2 P266D "A" Rocker Arm Actuator Position Sensor Circuit High Bank 2 P266E "A" Rocker Arm Actuator Position Sensor Circuit Intermittent/Erratic Bank 2 P2670 Actuator Supply Voltage "B" Circuit Low	P2668	Fuel Mode Indicator Lamp Control Circuit
P266B "A" Rocker Arm Actuator Position Sensor Circuit Range/Performance Bank 2 P266C "A" Rocker Arm Actuator Position Sensor Circuit Low Bank 2 P266D "A" Rocker Arm Actuator Position Sensor Circuit High Bank 2 P266E "A" Rocker Arm Actuator Position Sensor Circuit Intermittent/Erratic Bank 2 P2670 Actuator Supply Voltage "B" Circuit Low	P2669	Actuator Supply Voltage "B" Circuit /Open
P266C "A" Rocker Arm Actuator Position Sensor Circuit Low Bank 2  P266D "A" Rocker Arm Actuator Position Sensor Circuit High Bank 2  P266E "A" Rocker Arm Actuator Position Sensor Circuit Intermittent/Erratic Bank 2  P2670 Actuator Supply Voltage "B" Circuit Low	P266A	"A" Rocker Arm Actuator Position Sensor Circuit Bank 2
P266D "A" Rocker Arm Actuator Position Sensor Circuit High Bank 2  P266E "A" Rocker Arm Actuator Position Sensor Circuit Intermittent/Erratic Bank 2  P2670 Actuator Supply Voltage "B" Circuit Low	P266B	"A" Rocker Arm Actuator Position Sensor Circuit Range/Performance Bank 2
P266E "A" Rocker Arm Actuator Position Sensor Circuit Intermittent/Erratic Bank 2 P2670 Actuator Supply Voltage "B" Circuit Low	P266C	"A" Rocker Arm Actuator Position Sensor Circuit Low Bank 2
P2670 Actuator Supply Voltage "B" Circuit Low	P266D	"A" Rocker Arm Actuator Position Sensor Circuit High Bank 2
11 7 0	P266E	"A" Rocker Arm Actuator Position Sensor Circuit Intermittent/Erratic Bank 2
P2671 Actuator Supply Voltage "B" Circuit High	P2670	Actuator Supply Voltage "B" Circuit Low
	P2671	Actuator Supply Voltage "B" Circuit High

P2672	Injection Pump Timing Offset
P2673	Injection Pump Timing Calibration Not Learned
P2674	Injection Pump Fuel Calibration Not Learned
P2675	Air Cleaner Inlet Control Circuit/Open
P2676	Air Cleaner Inlet Control Circuit Low
P2677	Air Cleaner Inlet Control Circuit High
P2678	Coolant Degassing Valve Control Circuit/Open
P2679	Coolant Degassing Valve Control Circuit Low
P267A	"B" Rocker Arm Actuator Position Sensor Circuit Bank 2
P267B	"B" Rocker Arm Actuator Position Sensor Circuit Range/Performance Bank 2
P267C	"B" Rocker Arm Actuator Position Sensor Circuit Low Bank 2
P267D	"B" Rocker Arm Actuator Position Sensor Circuit High Bank 2
P267E	"B" Rocker Arm Actuator Position Sensor Circuit Intermittent/Erratic Bank 2
P2680	Coolant Degassing Valve Control Circuit High
P2681	Engine Coolant Bypass Valve Control Circuit/Open
P2682	Engine Coolant Bypass Valve Control Circuit Low
P2683	Engine Coolant Bypass Valve Control Circuit High
P2684	Actuator Supply Voltage "C" Circuit/Open
P2685	Actuator Supply Voltage "C" Circuit Low
P2686	Actuator Supply Voltage "C" Circuit High
P2687	Fuel Supply Heater Control Circuit/Open
P2688	Fuel Supply Heater Control Circuit Low
P2689	Fuel Supply Heater Control Circuit High
P268A	Fuel Injector Calibration Not Learned/Programmed
P268B	High Pressure Fuel Pump Calibration Not Learned/Programmed
P268C	Cylinder 1 Injector Data Incompatible
P268D	Cylinder 2 Injector Data Incompatible
P268E	Cylinder 3 Injector Data Incompatible
P268F	Cylinder 4 Injector Data Incompatible
P2690	Cylinder 5 Injector Data Incompatible
P2691	Cylinder 6 Injector Data Incompatible
P2692	Cylinder 7 Injector Data Incompatible
P2693	Cylinder 8 Injector Data Incompatible
P2694	Cylinder 9 Injector Data Incompatible
P2695	Cylinder 10 Injector Data Incompatible
P2696	Injector Data Incompatible
P2697	Exhaust Aftertreatment Fuel Injector "A" Circuit/Open
P2698	Exhaust Aftertreatment Fuel Injector "A" Performance

P2699	Exhaust Aftertreatment Fuel Injector "A" Circuit Low
P269A	Exhaust Aftertreatment Fuel Injector "A" Circuit High
P269B	Exhaust Aftertreatment Glow Plug Control Circuit/Open
P269C	Exhaust Aftertreatment Glow Plug Control Performance
P269D	Exhaust Aftertreatment Glow Plug Control Circuit Low
P269E	Exhaust Aftertreatment Glow Plug Control Circuit High
P269F	Exhaust Aftertreatment Glow Plug Circuit/Open
P26A0	Exhaust Aftertreatment Glow Plug Performance
P26A1	Exhaust Aftertreatment Glow Plug Circuit Low
P26A2	Exhaust Aftertreatment Glow Plug Circuit High
P2700	Transmission Friction Element "A" Apply Time Range/Performance
P2701	Transmission Friction Element "B" Apply Time Range/Performance
P2702	Transmission Friction Element "C" Apply Time Range/Performance
P2703	Transmission Friction Element "D" Apply Time Range/Performance
P2704	Transmission Friction Element "E" Apply Time Range/Performance
P2705	Transmission Friction Element "F" Apply Time Range/Performance
P2706	Shift Solenoid "F"
P2707	Shift Solenoid "F" Performance/Stuck Off
P2708	Shift Solenoid "F" Stuck On
P2709	Shift Solenoid "F" Electrical
P2710	Shift Solenoid "F" Intermittent
P2711	Unexpected Mechanical Gear Disengagement
P2712	Hydraulic Power Unit Leakage
P2713	Pressure Control Solenoid "D"
P2714	Pressure Control Solenoid "D" Performance/Stuck Off
P2715	Pressure Control Solenoid "D" Stuck On
P2716	Pressure Control Solenoid "D" Electrical
P2717	Pressure Control Solenoid "D" Intermittent
P2718	Pressure Control Solenoid "D" Control Circuit/Open
P2719	Pressure Control Solenoid "D" Control Circuit Range/Performance
P2720	Pressure Control Solenoid "D" Control Circuit Low
P2721	Pressure Control Solenoid "D" Control Circuit High
P2722	Pressure Control Solenoid "E"
P2723	Pressure Control Solenoid "E" Performance/Stuck Off
P2724	Pressure Control Solenoid "E" Stuck On
P2725	Pressure Control Solenoid "E" Electrical
P2726	Pressure Control Solenoid "E" Intermittent
P2727	Pressure Control Solenoid "E" Control Circuit/Open

P2728 Pressure Control Solenoid "E" Control Circuit Range/Performance P2729 Pressure Control Solenoid "E" Control Circuit Low P2730 Pressure Control Solenoid "E" Control Circuit High P2731 Pressure Control Solenoid "F" P2732 Pressure Control Solenoid "F" Performance/Stuck Off P2733 Pressure Control Solenoid "F" Stuck On P2734 Pressure Control Solenoid "F" Electrical P2735 Pressure Control Solenoid "F" Electrical P2736 Pressure Control Solenoid "F" Control Circuit/Open P2737 Pressure Control Solenoid "F" Control Circuit Range/Performance P2738 Pressure Control Solenoid "F" Control Circuit Range/Performance P2739 Pressure Control Solenoid "F" Control Circuit Low P2739 Pressure Control Solenoid "F" Control Circuit High P273A Transmission Friction Element "G" Apply Time Range/Performance P273B Transmission Friction Element "H" Apply Time Range/Performance P2740 Transmission Fluid Temperature Sensor "B" Circuit Range/Performance P2741 Transmission Fluid Temperature Sensor "B" Circuit Low P2742 Transmission Fluid Temperature Sensor "B" Circuit Low P2743 Transmission Fluid Temperature Sensor "B" Circuit Low P2744 Transmission Fluid Temperature Sensor "B" Circuit Low P2745 Intermediate Shaft Speed Sensor "B" Circuit Intermittent P2746 Intermediate Shaft Speed Sensor "B" Circuit Range/Performance P2747 Intermediate Shaft Speed Sensor "B" Circuit Range/Performance P2749 Intermediate Shaft Speed Sensor "B" Circuit Range/Performance P2740 Intermediate Shaft Speed Sensor "B" Circuit Range/Performance P2741 Intermediate Shaft Speed Sensor "B" Circuit Range/Performance P2745 Intermediate Shaft Speed Sensor "B" Circuit Range/Performance P2746 Intermediate Shaft Speed Sensor "B" Circuit Range/Performance P2747 Intermediate Shaft Speed Sensor "G" Circuit Range/Performance P2750 Intermediate Shaft Speed Sensor "C" Circuit Range/Performance P2751 Transmission Fluid Cooler Control Circuit High P2752 Transmission Fluid Cooler Control Circuit High P2753 Transmission Fluid Cooler Control Circuit High P2754 Transmission Fluid Cooler Co	P2729 Pressure Control Solenoid "E" Control Circuit Low P2730 Pressure Control Solenoid "E" Control Circuit High P2731 Pressure Control Solenoid "F" P2732 Pressure Control Solenoid "F" P2732 Pressure Control Solenoid "F" Stuck On P2734 Pressure Control Solenoid "F" Stuck On P2735 Pressure Control Solenoid "F" Electrical P2736 Pressure Control Solenoid "F" Intermittent P2736 Pressure Control Solenoid "F" Control Circuit/Open P2737 Pressure Control Solenoid "F" Control Circuit Range/Performance P2738 Pressure Control Solenoid "F" Control Circuit Low P2739 Pressure Control Solenoid "F" Control Circuit Low P2739 Pressure Control Solenoid "F" Control Circuit Low P2730 Pressure Control Solenoid "F" Control Circuit Low P2731 Transmission Friction Element "G" Apply Time Range/Performance P2732 Transmission Fluid Temperature Sensor "B" Circuit P2740 Transmission Fluid Temperature Sensor "B" Circuit Range/Performance P2741 Transmission Fluid Temperature Sensor "B" Circuit Low P2742 Transmission Fluid Temperature Sensor "B" Circuit High P2744 Transmission Fluid Temperature Sensor "B" Circuit High P2744 Transmission Fluid Temperature Sensor "B" Circuit Intermittent P2745 Intermediate Shaft Speed Sensor "B" Circuit Range/Performance P2747 Intermediate Shaft Speed Sensor "B" Circuit Range/Performance P2748 Intermediate Shaft Speed Sensor "B" Circuit Range/Performance P2749 Intermediate Shaft Speed Sensor "B" Circuit Range/Performance P2740 Intermediate Shaft Speed Sensor "B" Circuit Range/Performance P2741 Intermediate Shaft Speed Sensor "B" Circuit Range/Performance P2742 Transmission Fluid Cooler Control Circuit Range/Performance P2743 Intermediate Shaft Speed Sensor "C" Circuit Range/Performance P2744 Intermediate Shaft Speed Sensor "C" Circuit Range/Performance P2750 Intermediate Shaft Speed Sensor "C" Circuit Range/Performance P2751 Intermediate Shaft Speed Sensor "C" Circuit Range/Performance P2752 Transmission Fluid Cooler Control Circuit High P2753 Transmission Fluid Cooler Control Circuit High P2754 Torque Converter		
P2730 Pressure Control Solenoid "E" Control Circuit High P2731 Pressure Control Solenoid "F" P2732 Pressure Control Solenoid "F" Performance/Stuck Off P2733 Pressure Control Solenoid "F" Stuck On P2734 Pressure Control Solenoid "F" Electrical P2735 Pressure Control Solenoid "F" Electrical P2736 Pressure Control Solenoid "F" Control Circuit/Open P2737 Pressure Control Solenoid "F" Control Circuit Range/Performance P2738 Pressure Control Solenoid "F" Control Circuit Low P2739 Pressure Control Solenoid "F" Control Circuit Low P2730 Pressure Control Solenoid "F" Control Circuit High P2731 Transmission Friction Element "G" Apply Time Range/Performance P2732 Transmission Fluid Temperature Sensor "B" Circuit Range/Performance P2734 Transmission Fluid Temperature Sensor "B" Circuit Range/Performance P2740 Transmission Fluid Temperature Sensor "B" Circuit Low P2741 Transmission Fluid Temperature Sensor "B" Circuit Low P2742 Transmission Fluid Temperature Sensor "B" Circuit High P2744 Transmission Fluid Temperature Sensor "B" Circuit High P2745 Intermediate Shaft Speed Sensor "B" Circuit Range/Performance P2747 Intermediate Shaft Speed Sensor "B" Circuit Range/Performance P2748 Intermediate Shaft Speed Sensor "B" Circuit Range/Performance P2749 Intermediate Shaft Speed Sensor "B" Circuit Range/Performance P2749 Intermediate Shaft Speed Sensor "C" Circuit Range/Performance P2749 Intermediate Shaft Speed Sensor "C" Circuit Range/Performance P2750 Intermediate Shaft Speed Sensor "C" Circuit Range/Performance P2751 Intermediate Shaft Speed Sensor "C" Circuit Range/Performance P2752 Transmission Fluid Cooler Control Circuit No Signal P2753 Transmission Fluid Cooler Control Circuit Intermittent P2755 Transmission Fluid Cooler Control Circuit Intermittent P2756 Torque Converter Clutch Pressure Control Solenoid P2757 Torque Converter Clutch Pressure Control Solenoid Control Circuit Stuck On P2758 Torque Converter Clutch Pressure Control Solenoid Control Circuit Intermittent	P2730 Pressure Control Solenoid "E" Control Circuit High P2731 Pressure Control Solenoid "F" P2732 Pressure Control Solenoid "F" Performance/Stuck Off P2733 Pressure Control Solenoid "F" Stuck On P2734 Pressure Control Solenoid "F" Stuck On P2735 Pressure Control Solenoid "F" Intermittent P2736 Pressure Control Solenoid "F" Intermittent P2737 Pressure Control Solenoid "F" Control Circuit/Open P2737 Pressure Control Solenoid "F" Control Circuit Range/Performance P2738 Pressure Control Solenoid "F" Control Circuit Low P2739 Pressure Control Solenoid "F" Control Circuit High P273A Transmission Friction Element "G" Apply Time Range/Performance P273B Transmission Friction Element "G" Apply Time Range/Performance P273A Transmission Fluid Temperature Sensor "B" Circuit Range/Performance P2740 Transmission Fluid Temperature Sensor "B" Circuit Range/Performance P2741 Transmission Fluid Temperature Sensor "B" Circuit Low P2742 Transmission Fluid Temperature Sensor "B" Circuit Low P2743 Transmission Fluid Temperature Sensor "B" Circuit High P2744 Transmission Fluid Temperature Sensor "B" Circuit High P2745 Intermediate Shaft Speed Sensor "B" Circuit Range/Performance P2746 Intermediate Shaft Speed Sensor "B" Circuit Range/Performance P2747 Intermediate Shaft Speed Sensor "B" Circuit Range/Performance P2748 Intermediate Shaft Speed Sensor "B" Circuit Range/Performance P2749 Intermediate Shaft Speed Sensor "B" Circuit Range/Performance P2749 Intermediate Shaft Speed Sensor "C" Circuit Range/Performance P2750 Intermediate Shaft Speed Sensor "C" Circuit Range/Performance P2751 Intermediate Shaft Speed Sensor "C" Circuit Range/Performance P2752 Transmission Fluid Cooler Control Circuit No Signal P2753 Transmission Fluid Cooler Control Circuit High P2754 Transmission Fluid Cooler Control Circuit High P2755 Transmission Fluid Cooler Control Circuit High P2756 Torque Converter Clutch Pressure Control Solenoid Control Circuit Electrical P2757 Torque Converter Clutch Pressure Control Solenoid Control Circuit Intermittent P2760 Torq	P2728	Pressure Control Solenoid "E" Control Circuit Range/Performance
P2731 Pressure Control Solenoid "F" P2732 Pressure Control Solenoid "F" Performance/Stuck Off P2733 Pressure Control Solenoid "F" Stuck On P2734 Pressure Control Solenoid "F" Stuck On P2735 Pressure Control Solenoid "F" Electrical P2736 Pressure Control Solenoid "F" Control Circuit/Open P2737 Pressure Control Solenoid "F" Control Circuit Range/Performance P2738 Pressure Control Solenoid "F" Control Circuit Range/Performance P2739 Pressure Control Solenoid "F" Control Circuit High P2730 Pressure Control Solenoid "F" Control Circuit High P2731 Transmission Friction Element "G" Apply Time Range/Performance P2732 Transmission Friction Element "H" Apply Time Range/Performance P2733 Transmission Fluid Temperature Sensor "B" Circuit Range/Performance P2740 Transmission Fluid Temperature Sensor "B" Circuit Range/Performance P2741 Transmission Fluid Temperature Sensor "B" Circuit Range/Performance P2742 Transmission Fluid Temperature Sensor "B" Circuit Low P2743 Transmission Fluid Temperature Sensor "B" Circuit High P2744 Transmission Fluid Temperature Sensor "B" Circuit Intermittent P2745 Intermediate Shaft Speed Sensor "B" Circuit Intermittent P2746 Intermediate Shaft Speed Sensor "B" Circuit Range/Performance P2747 Intermediate Shaft Speed Sensor "B" Circuit Range/Performance P2749 Intermediate Shaft Speed Sensor "B" Circuit Range/Performance P2749 Intermediate Shaft Speed Sensor "C" Circuit Range/Performance P2750 Intermediate Shaft Speed Sensor "C" Circuit Range/Performance P2751 Intermediate Shaft Speed Sensor "C" Circuit Range/Performance P2752 Transmission Fluid Cooler Control Circuit High P2753 Transmission Fluid Cooler Control Circuit High P2754 Transmission Fluid Cooler Control Circuit High P2755 Transmission Fluid Cooler Control Circuit High P2756 Torque Converter Clutch Pressure Control Solenoid P2757 Torque Converter Clutch Pressure Control Solenoid Control Circuit Stuck On P2758 Torque Converter Clutch Pressure Control Solenoid Control Circuit Hermittent	P2731 Pressure Control Solenoid "F" P2732 Pressure Control Solenoid "F" Performance/Stuck Off P2733 Pressure Control Solenoid "F" Stuck On P2734 Pressure Control Solenoid "F" Electrical P2735 Pressure Control Solenoid "F" Electrical P2736 Pressure Control Solenoid "F" Control Circuit/Open P2737 Pressure Control Solenoid "F" Control Circuit Range/Performance P2738 Pressure Control Solenoid "F" Control Circuit Low P2739 Pressure Control Solenoid "F" Control Circuit Low P2730 Pressure Control Solenoid "F" Control Circuit Low P2731 Transmission Friction Element "G" Apply Time Range/Performance P2732 Transmission Friction Element "H" Apply Time Range/Performance P2738 Transmission Fluid Temperature Sensor "B" Circuit Range/Performance P2740 Transmission Fluid Temperature Sensor "B" Circuit Range/Performance P2741 Transmission Fluid Temperature Sensor "B" Circuit Range/Performance P2742 Transmission Fluid Temperature Sensor "B" Circuit Low P2743 Transmission Fluid Temperature Sensor "B" Circuit High P2744 Transmission Fluid Temperature Sensor "B" Circuit Intermittent P2745 Intermediate Shaft Speed Sensor "B" Circuit Range/Performance P2747 Intermediate Shaft Speed Sensor "B" Circuit Range/Performance P2748 Intermediate Shaft Speed Sensor "B" Circuit Range/Performance P2749 Intermediate Shaft Speed Sensor "C" Circuit Range/Performance P2750 Intermediate Shaft Speed Sensor "C" Circuit Range/Performance P2751 Intermediate Shaft Speed Sensor "C" Circuit Intermittent P2752 Intermediate Shaft Speed Sensor "C" Circuit Intermittent P2753 Transmission Fluid Cooler Control Circuit Low P2755 Transmission Fluid Cooler Control Circuit High P2756 Transmission Fluid Cooler Control Circuit High P2757 Transmission Fluid Cooler Control Circuit High P2758 Torque Converter Clutch Pressure Control Solenoid Control Circuit Stuck On P2759 Torque Converter Clutch Pressure Control Solenoid Control Circuit Intermittent P2760 Torque Converter Clutch Pressure Control Solenoid Control Circuit Intermittent P2761 Torque Converter Clutch Pressure C	P2729	Pressure Control Solenoid "E" Control Circuit Low
P2732 Pressure Control Solenoid "F" Performance/Stuck Off P2733 Pressure Control Solenoid "F" Stuck On P2734 Pressure Control Solenoid "F" Electrical P2735 Pressure Control Solenoid "F" Intermittent P2736 Pressure Control Solenoid "F" Control Circuit Range/Performance P2737 Pressure Control Solenoid "F" Control Circuit Range/Performance P2738 Pressure Control Solenoid "F" Control Circuit Low P2739 Pressure Control Solenoid "F" Control Circuit High P273A Transmission Friction Element "G" Apply Time Range/Performance P273B Transmission Friction Element "H" Apply Time Range/Performance P2740 Transmission Fluid Temperature Sensor "B" Circuit Range/Performance P2741 Transmission Fluid Temperature Sensor "B" Circuit Range/Performance P2742 Transmission Fluid Temperature Sensor "B" Circuit High P2743 Transmission Fluid Temperature Sensor "B" Circuit High P2744 Transmission Fluid Temperature Sensor "B" Circuit Intermittent P2745 Intermediate Shaft Speed Sensor "B" Circuit Range/Performance P2746 Intermediate Shaft Speed Sensor "B" Circuit Range/Performance P2747 Intermediate Shaft Speed Sensor "B" Circuit Range/Performance P2749 Intermediate Shaft Speed Sensor "B" Circuit Range/Performance P2749 Intermediate Shaft Speed Sensor "C" Circuit Range/Performance P2750 Intermediate Shaft Speed Sensor "C" Circuit Range/Performance P2751 Intermediate Shaft Speed Sensor "C" Circuit Intermittent P2752 Intermediate Shaft Speed Sensor "C" Circuit Intermittent P2753 Transmission Fluid Cooler Control Circuit Low P2755 Transmission Fluid Cooler Control Circuit Low P2756 Transmission Fluid Cooler Control Circuit Low P2757 Transmission Fluid Cooler Control Circuit High P2750 Torque Converter Clutch Pressure Control Solenoid P2751 Torque Converter Clutch Pressure Control Solenoid Control Circuit Electrical P2756 Torque Converter Clutch Pressure Control Solenoid Control Circuit Intermittent	P2732 Pressure Control Solenoid "F" Performance/Stuck Off P2733 Pressure Control Solenoid "F" Stuck On P2734 Pressure Control Solenoid "F" Electrical P2735 Pressure Control Solenoid "F" Intermittent P2736 Pressure Control Solenoid "F" Control Circuit/Open P2737 Pressure Control Solenoid "F" Control Circuit Range/Performance P2738 Pressure Control Solenoid "F" Control Circuit Low P2739 Pressure Control Solenoid "F" Control Circuit Low P2739 Pressure Control Solenoid "F" Control Circuit Low P2730 Pressure Control Solenoid "F" Control Circuit High P273A Transmission Friction Element "G" Apply Time Range/Performance P273B Transmission Fluid Temperature Sensor "B" Circuit Range/Performance P2740 Transmission Fluid Temperature Sensor "B" Circuit Range/Performance P2741 Transmission Fluid Temperature Sensor "B" Circuit Range/Performance P2742 Transmission Fluid Temperature Sensor "B" Circuit Low P2743 Transmission Fluid Temperature Sensor "B" Circuit High P2744 Transmission Fluid Temperature Sensor "B" Circuit Intermittent P2745 Intermediate Shaft Speed Sensor "B" Circuit Range/Performance P2747 Intermediate Shaft Speed Sensor "B" Circuit Range/Performance P2748 Intermediate Shaft Speed Sensor "B" Circuit Range/Performance P2749 Intermediate Shaft Speed Sensor "B" Circuit Range/Performance P2749 Intermediate Shaft Speed Sensor "C" Circuit Intermittent P2749 Intermediate Shaft Speed Sensor "C" Circuit Range/Performance P2750 Intermediate Shaft Speed Sensor "C" Circuit Range/Performance P2751 Intermediate Shaft Speed Sensor "C" Circuit Range/Performance P2753 Transmission Fluid Cooler Control Circuit No Signal P2754 Transmission Fluid Cooler Control Circuit High P2755 Transmission Fluid Cooler Control Circuit High P2756 Torque Converter Clutch Pressure Control Solenoid Control Circuit Performance/Stuck Off P2757 Porque Converter Clutch Pressure Control Solenoid Control Circuit Intermittent P2760 Torque Converter Clutch Pressure Control Solenoid Control Circuit Intermittent P2761 Torque Converter Clutch Pressure Control	P2730	Pressure Control Solenoid "E" Control Circuit High
P2733 Pressure Control Solenoid "F" Stuck On P2734 Pressure Control Solenoid "F" Electrical P2735 Pressure Control Solenoid "F" Control Circuit/Open P2736 Pressure Control Solenoid "F" Control Circuit Range/Performance P2737 Pressure Control Solenoid "F" Control Circuit Low P2738 Pressure Control Solenoid "F" Control Circuit Low P2739 Pressure Control Solenoid "F" Control Circuit Low P2739 Pressure Control Solenoid "F" Control Circuit High P273A Transmission Friction Element "G" Apply Time Range/Performance P273B Transmission Friction Element "H" Apply Time Range/Performance P2740 Transmission Fluid Temperature Sensor "B" Circuit" P2741 Transmission Fluid Temperature Sensor "B" Circuit Range/Performance P2742 Transmission Fluid Temperature Sensor "B" Circuit High P2743 Transmission Fluid Temperature Sensor "B" Circuit High P2744 Transmission Fluid Temperature Sensor "B" Circuit Intermittent P2745 Intermediate Shaft Speed Sensor "B" Circuit Range/Performance P2747 Intermediate Shaft Speed Sensor "B" Circuit Range/Performance P2748 Intermediate Shaft Speed Sensor "B" Circuit No Signal P2748 Intermediate Shaft Speed Sensor "B" Circuit Intermittent P2749 Intermediate Shaft Speed Sensor "C" Circuit Intermittent P2749 Intermediate Shaft Speed Sensor "C" Circuit Intermittent P2750 Intermediate Shaft Speed Sensor "C" Circuit Intermittent P2751 Intermediate Shaft Speed Sensor "C" Circuit Intermittent P2752 Intermediate Shaft Speed Sensor "C" Circuit Intermittent P2753 Transmission Fluid Cooler Control Circuit Low P2755 Transmission Fluid Cooler Control Circuit High P2756 Torque Converter Clutch Pressure Control Solenoid Control Circuit Performance/Stuck Off P2757 Torque Converter Clutch Pressure Control Solenoid Control Circuit Stuck On P2759 Torque Converter Clutch Pressure Control Solenoid Control Circuit Intermittent	P2733 Pressure Control Solenoid "F" Stuck On P2734 Pressure Control Solenoid "F" Electrical P2735 Pressure Control Solenoid "F" Intermittent P2736 Pressure Control Solenoid "F" Control Circuit/Open P2737 Pressure Control Solenoid "F" Control Circuit Range/Performance P2738 Pressure Control Solenoid "F" Control Circuit Low P2739 Pressure Control Solenoid "F" Control Circuit High P273A Transmission Friction Element "G" Apply Time Range/Performance P273B Transmission Friction Element "H" Apply Time Range/Performance P2740 Transmission Fluid Temperature Sensor "B" Circuit Range/Performance P2741 Transmission Fluid Temperature Sensor "B" Circuit Range/Performance P2742 Transmission Fluid Temperature Sensor "B" Circuit Low P2743 Transmission Fluid Temperature Sensor "B" Circuit High P2744 Transmission Fluid Temperature Sensor "B" Circuit Intermittent P2745 Intermediate Shaft Speed Sensor "B" Circuit Range/Performance P2746 Intermediate Shaft Speed Sensor "B" Circuit Range/Performance P2747 Intermediate Shaft Speed Sensor "B" Circuit No Signal P2748 Intermediate Shaft Speed Sensor "B" Circuit Intermittent P2749 Intermediate Shaft Speed Sensor "C" Circuit Range/Performance P2750 Intermediate Shaft Speed Sensor "C" Circuit Range/Performance P2751 Intermediate Shaft Speed Sensor "C" Circuit Intermittent P2752 Intermediate Shaft Speed Sensor "C" Circuit Intermittent P2753 Transmission Fluid Cooler Control Circuit Low P2755 Transmission Fluid Cooler Control Circuit High P2756 Torque Converter Clutch Pressure Control Solenoid P2757 Torque Converter Clutch Pressure Control Solenoid Control Circuit Stuck On P2758 Torque Converter Clutch Pressure Control Solenoid Control Circuit Intermittent P2760 Torque Converter Clutch Pressure Control Solenoid Control Circuit Intermittent P2761 Torque Converter Clutch Pressure Control Solenoid Control Circuit Intermittent P2761 Torque Converter Clutch Pressure Control Solenoid Control Circuit Intermittent	P2731	Pressure Control Solenoid "F"
P2734 Pressure Control Solenoid "F" Electrical P2735 Pressure Control Solenoid "F" Intermittent P2736 Pressure Control Solenoid "F" Control Circuit/Open P2737 Pressure Control Solenoid "F" Control Circuit Range/Performance P2738 Pressure Control Solenoid "F" Control Circuit Low P2739 Pressure Control Solenoid "F" Control Circuit High P273A Transmission Friction Element "G" Apply Time Range/Performance P273B Transmission Friction Element "H" Apply Time Range/Performance P2740 Transmission Fluid Temperature Sensor "B" Circuit" P2741 Transmission Fluid Temperature Sensor "B" Circuit Range/Performance P2742 Transmission Fluid Temperature Sensor "B" Circuit Low P2743 Transmission Fluid Temperature Sensor "B" Circuit Intermittent P2744 Transmission Fluid Temperature Sensor "B" Circuit Intermittent P2745 Intermediate Shaft Speed Sensor "B" Circuit Intermittent P2746 Intermediate Shaft Speed Sensor "B" Circuit Range/Performance P2747 Intermediate Shaft Speed Sensor "B" Circuit Intermittent P2748 Intermediate Shaft Speed Sensor "B" Circuit Intermittent P2749 Intermediate Shaft Speed Sensor "C" Circuit Intermittent P2749 Intermediate Shaft Speed Sensor "C" Circuit Range/Performance P2750 Intermediate Shaft Speed Sensor "C" Circuit Range/Performance P2751 Intermediate Shaft Speed Sensor "C" Circuit Intermittent P2752 Intermediate Shaft Speed Sensor "C" Circuit Intermittent P2753 Transmission Fluid Cooler Control Circuit High P2754 Transmission Fluid Cooler Control Circuit High P2755 Transmission Fluid Cooler Control Circuit High P2756 Torque Converter Clutch Pressure Control Solenoid Control Circuit Performance/Stuck Off P2757 Torque Converter Clutch Pressure Control Solenoid Control Circuit Stuck On P2759 Torque Converter Clutch Pressure Control Solenoid Control Circuit Intermittent	P2734 Pressure Control Solenoid "F" Electrical P2735 Pressure Control Solenoid "F" Intermittent P2736 Pressure Control Solenoid "F" Control Circuit/Open P2737 Pressure Control Solenoid "F" Control Circuit Range/Performance P2738 Pressure Control Solenoid "F" Control Circuit Low P2739 Pressure Control Solenoid "F" Control Circuit High P2730 Pressure Control Solenoid "F" Control Circuit High P2731 Transmission Friction Element "G" Apply Time Range/Performance P2732 Transmission Fluid Temperature Sensor "B" Circuit P2741 Transmission Fluid Temperature Sensor "B" Circuit Range/Performance P2742 Transmission Fluid Temperature Sensor "B" Circuit Low P2743 Transmission Fluid Temperature Sensor "B" Circuit High P2744 Transmission Fluid Temperature Sensor "B" Circuit High P2744 Transmission Fluid Temperature Sensor "B" Circuit High P2745 Intermediate Shaft Speed Sensor "B" Circuit Range/Performance P2746 Intermediate Shaft Speed Sensor "B" Circuit Range/Performance P2747 Intermediate Shaft Speed Sensor "B" Circuit Range/Performance P2748 Intermediate Shaft Speed Sensor "B" Circuit Intermittent P2749 Intermediate Shaft Speed Sensor "B" Circuit Intermittent P2749 Intermediate Shaft Speed Sensor "C" Circuit Intermittent P2740 Intermediate Shaft Speed Sensor "C" Circuit P2750 Intermediate Shaft Speed Sensor "C" Circuit P2751 Intermediate Shaft Speed Sensor "C" Circuit Range/Performance P2751 Intermediate Shaft Speed Sensor "C" Circuit No Signal P2752 Intermediate Shaft Speed Sensor "C" Circuit Intermittent P2753 Transmission Fluid Cooler Control Circuit Low P2755 Transmission Fluid Cooler Control Circuit Low P2756 Torque Converter Clutch Pressure Control Solenoid P2757 Torque Converter Clutch Pressure Control Solenoid Control Circuit Stuck On P2758 Torque Converter Clutch Pressure Control Solenoid Control Circuit Intermittent P2760 Torque Converter Clutch Pressure Control Solenoid Control Circuit Intermittent P2761 Torque Converter Clutch Pressure Control Solenoid Control Circuit Intermittent	P2732	Pressure Control Solenoid "F" Performance/Stuck Off
P2735 Pressure Control Solenoid "F" Intermittent P2736 Pressure Control Solenoid "F" Control Circuit/Open P2737 Pressure Control Solenoid "F" Control Circuit Range/Performance P2738 Pressure Control Solenoid "F" Control Circuit Low P2739 Pressure Control Solenoid "F" Control Circuit High P273A Transmission Friction Element "G" Apply Time Range/Performance P273B Transmission Friction Element "H" Apply Time Range/Performance P2740 Transmission Fluid Temperature Sensor "B" Circuit" P2741 Transmission Fluid Temperature Sensor "B" Circuit Range/Performance P2742 Transmission Fluid Temperature Sensor "B" Circuit Range/Performance P2743 Transmission Fluid Temperature Sensor "B" Circuit High P2744 Transmission Fluid Temperature Sensor "B" Circuit High P2745 Intermediate Shaft Speed Sensor "B" Circuit High P2746 Intermediate Shaft Speed Sensor "B" Circuit Range/Performance P2747 Intermediate Shaft Speed Sensor "B" Circuit No Signal P2748 Intermediate Shaft Speed Sensor "B" Circuit Intermittent P2749 Intermediate Shaft Speed Sensor "C" Circuit Intermittent P2749 Intermediate Shaft Speed Sensor "C" Circuit Range/Performance P2750 Intermediate Shaft Speed Sensor "C" Circuit Range/Performance P2751 Intermediate Shaft Speed Sensor "C" Circuit Range/Performance P2751 Intermediate Shaft Speed Sensor "C" Circuit Intermittent P2752 Intermediate Shaft Speed Sensor "C" Circuit Intermittent P2753 Transmission Fluid Cooler Control Circuit High P2754 Transmission Fluid Cooler Control Circuit High P2755 Transmission Fluid Cooler Control Circuit High P2756 Torque Converter Clutch Pressure Control Solenoid Control Circuit Performance/Stuck Off P2757 Torque Converter Clutch Pressure Control Solenoid Control Circuit Stuck On P2759 Torque Converter Clutch Pressure Control Solenoid Control Circuit Intermittent	P2735 Pressure Control Solenoid "F" Intermittent P2736 Pressure Control Solenoid "F" Control Circuit/Open P2737 Pressure Control Solenoid "F" Control Circuit Range/Performance P2738 Pressure Control Solenoid "F" Control Circuit Low P2739 Pressure Control Solenoid "F" Control Circuit High P2734 Transmission Friction Element "G" Apply Time Range/Performance P2738 Transmission Friction Element "H" Apply Time Range/Performance P2740 Transmission Fluid Temperature Sensor "B" Circuit* P2741 Transmission Fluid Temperature Sensor "B" Circuit Range/Performance P2742 Transmission Fluid Temperature Sensor "B" Circuit Range/Performance P2743 Transmission Fluid Temperature Sensor "B" Circuit Range/Performance P2744 Transmission Fluid Temperature Sensor "B" Circuit High P2744 Transmission Fluid Temperature Sensor "B" Circuit High P2745 Intermediate Shaft Speed Sensor "B" Circuit Range/Performance P2747 Intermediate Shaft Speed Sensor "B" Circuit Range/Performance P2748 Intermediate Shaft Speed Sensor "B" Circuit No Signal P2748 Intermediate Shaft Speed Sensor "B" Circuit Intermittent P2749 Intermediate Shaft Speed Sensor "C" Circuit Intermittent P2750 Intermediate Shaft Speed Sensor "C" Circuit Range/Performance P2751 Intermediate Shaft Speed Sensor "C" Circuit Range/Performance P2752 Intermediate Shaft Speed Sensor "C" Circuit Intermittent P2753 Transmission Fluid Cooler Control Circuit Low P2754 Transmission Fluid Cooler Control Circuit Low P2755 Transmission Fluid Cooler Control Circuit High P2756 Torque Converter Clutch Pressure Control Solenoid Control Circuit Performance/Stuck Off P2758 Torque Converter Clutch Pressure Control Solenoid Control Circuit Stuck On P2759 Torque Converter Clutch Pressure Control Solenoid Control Circuit Intermittent P2760 Torque Converter Clutch Pressure Control Solenoid Control Circuit Intermittent P2761 Torque Converter Clutch Pressure Control Solenoid Control Circuit Intermittent	P2733	Pressure Control Solenoid "F" Stuck On
P2736 Pressure Control Solenoid "F" Control Circuit/Open P2737 Pressure Control Solenoid "F" Control Circuit Range/Performance P2738 Pressure Control Solenoid "F" Control Circuit Low P2739 Pressure Control Solenoid "F" Control Circuit High P273A Transmission Friction Element "G" Apply Time Range/Performance P273B Transmission Friction Element "H" Apply Time Range/Performance P2740 Transmission Fluid Temperature Sensor "B" Circuit Range/Performance P2741 Transmission Fluid Temperature Sensor "B" Circuit Range/Performance P2742 Transmission Fluid Temperature Sensor "B" Circuit Low P2743 Transmission Fluid Temperature Sensor "B" Circuit High P2744 Transmission Fluid Temperature Sensor "B" Circuit Intermittent P2745 Intermediate Shaft Speed Sensor "B" Circuit Range/Performance P2746 Intermediate Shaft Speed Sensor "B" Circuit Range/Performance P2747 Intermediate Shaft Speed Sensor "B" Circuit No Signal P2748 Intermediate Shaft Speed Sensor "B" Circuit Intermittent P2749 Intermediate Shaft Speed Sensor "C" Circuit Range/Performance P2750 Intermediate Shaft Speed Sensor "C" Circuit Range/Performance P2751 Intermediate Shaft Speed Sensor "C" Circuit Range/Performance P2752 Intermediate Shaft Speed Sensor "C" Circuit Intermittent P2753 Transmission Fluid Cooler Control Circuit Low P2754 Transmission Fluid Cooler Control Circuit Low P2755 Transmission Fluid Cooler Control Circuit High P2756 Torque Converter Clutch Pressure Control Solenoid Control Circuit Performance/Stuck Off P2757 Torque Converter Clutch Pressure Control Solenoid Control Circuit Stuck On P2758 Torque Converter Clutch Pressure Control Solenoid Control Circuit Electrical P2760 Torque Converter Clutch Pressure Control Solenoid Control Circuit Intermittent	P2736 Pressure Control Solenoid "F" Control Circuit/Open P2737 Pressure Control Solenoid "F" Control Circuit Range/Performance P2738 Pressure Control Solenoid "F" Control Circuit Low P2739 Pressure Control Solenoid "F" Control Circuit High P273A Transmission Friction Element "G" Apply Time Range/Performance P273B Transmission Friction Element "H" Apply Time Range/Performance P2740 Transmission Fluid Temperature Sensor "B" Circuit Range/Performance P2741 Transmission Fluid Temperature Sensor "B" Circuit Range/Performance P2742 Transmission Fluid Temperature Sensor "B" Circuit Range/Performance P2743 Transmission Fluid Temperature Sensor "B" Circuit Low P2744 Transmission Fluid Temperature Sensor "B" Circuit High P2744 Transmission Fluid Temperature Sensor "B" Circuit High P2745 Intermediate Shaft Speed Sensor "B" Circuit Range/Performance P2746 Intermediate Shaft Speed Sensor "B" Circuit Range/Performance P2747 Intermediate Shaft Speed Sensor "B" Circuit Range/Performance P2748 Intermediate Shaft Speed Sensor "B" Circuit Intermittent P2749 Intermediate Shaft Speed Sensor "C" Circuit Intermittent P2750 Intermediate Shaft Speed Sensor "C" Circuit Range/Performance P2751 Intermediate Shaft Speed Sensor "C" Circuit Range/Performance P2752 Intermediate Shaft Speed Sensor "C" Circuit Intermittent P2753 Transmission Fluid Cooler Control Circuit/Open P2754 Transmission Fluid Cooler Control Circuit Low P2755 Transmission Fluid Cooler Control Circuit High P2756 Torque Converter Clutch Pressure Control Solenoid P2757 Torque Converter Clutch Pressure Control Solenoid Control Circuit Performance/Stuck Off P2758 Torque Converter Clutch Pressure Control Solenoid Control Circuit Flectrical P2760 Torque Converter Clutch Pressure Control Solenoid Control Circuit Intermittent P2761 Torque Converter Clutch Pressure Control Solenoid Control Circuit Intermittent P2761 Torque Converter Clutch Pressure Control Solenoid Control Circuit Intermittent	P2734	Pressure Control Solenoid "F" Electrical
P2737 Pressure Control Solenoid "F" Control Circuit Range/Performance P2738 Pressure Control Solenoid "F" Control Circuit Low P2739 Pressure Control Solenoid "F" Control Circuit High P273A Transmission Friction Element "G" Apply Time Range/Performance P273B Transmission Friction Element "H" Apply Time Range/Performance P2740 Transmission Fluid Temperature Sensor "B" Circuit Range/Performance P2741 Transmission Fluid Temperature Sensor "B" Circuit Range/Performance P2742 Transmission Fluid Temperature Sensor "B" Circuit Low P2743 Transmission Fluid Temperature Sensor "B" Circuit High P2744 Transmission Fluid Temperature Sensor "B" Circuit Intermittent P2745 Intermediate Shaft Speed Sensor "B" Circuit Range/Performance P2746 Intermediate Shaft Speed Sensor "B" Circuit Range/Performance P2747 Intermediate Shaft Speed Sensor "B" Circuit No Signal P2748 Intermediate Shaft Speed Sensor "B" Circuit Intermittent P2749 Intermediate Shaft Speed Sensor "C" Circuit Intermittent P2749 Intermediate Shaft Speed Sensor "C" Circuit Range/Performance P2751 Intermediate Shaft Speed Sensor "C" Circuit Range/Performance P2752 Intermediate Shaft Speed Sensor "C" Circuit Intermittent P2753 Transmission Fluid Cooler Control Circuit Low P2754 Transmission Fluid Cooler Control Circuit Low P2755 Transmission Fluid Cooler Control Circuit High P2756 Torque Converter Clutch Pressure Control Solenoid Control Circuit Performance/Stuck Off P2757 Torque Converter Clutch Pressure Control Solenoid Control Circuit Performance/Stuck Off P2758 Torque Converter Clutch Pressure Control Solenoid Control Circuit Electrical P2760 Torque Converter Clutch Pressure Control Solenoid Control Circuit Intermittent	P2737 Pressure Control Solenoid "F" Control Circuit Range/Performance P2738 Pressure Control Solenoid "F" Control Circuit Low P2739 Pressure Control Solenoid "F" Control Circuit High P273A Transmission Friction Element "G" Apply Time Range/Performance P273B Transmission Friction Element "H" Apply Time Range/Performance P2740 Transmission Fluid Temperature Sensor "B" Circuit Range/Performance P2741 Transmission Fluid Temperature Sensor "B" Circuit Range/Performance P2742 Transmission Fluid Temperature Sensor "B" Circuit Low P2743 Transmission Fluid Temperature Sensor "B" Circuit High P2744 Transmission Fluid Temperature Sensor "B" Circuit Intermittent P2745 Intermediate Shaft Speed Sensor "B" Circuit Range/Performance P2746 Intermediate Shaft Speed Sensor "B" Circuit Range/Performance P2747 Intermediate Shaft Speed Sensor "B" Circuit No Signal P2748 Intermediate Shaft Speed Sensor "B" Circuit Intermittent P2749 Intermediate Shaft Speed Sensor "C" Circuit Intermittent P2750 Intermediate Shaft Speed Sensor "C" Circuit Range/Performance P2751 Intermediate Shaft Speed Sensor "C" Circuit Range/Performance P2752 Intermediate Shaft Speed Sensor "C" Circuit No Signal P2753 Transmission Fluid Cooler Control Circuit No P2754 Transmission Fluid Cooler Control Circuit Low P2755 Transmission Fluid Cooler Control Circuit Low P2756 Torque Converter Clutch Pressure Control Solenoid P2757 Torque Converter Clutch Pressure Control Solenoid Control Circuit Performance/Stuck Off P2758 Torque Converter Clutch Pressure Control Solenoid Control Circuit Electrical P2760 Torque Converter Clutch Pressure Control Solenoid Control Circuit Intermittent P2761 Torque Converter Clutch Pressure Control Solenoid Control Circuit Intermittent P2761 Torque Converter Clutch Pressure Control Solenoid Control Circuit Intermittent P2761 Torque Converter Clutch Pressure Control Solenoid Control Circuit Intermittent	P2735	Pressure Control Solenoid "F" Intermittent
P2738 Pressure Control Solenoid "F" Control Circuit Low P2739 Pressure Control Solenoid "F" Control Circuit High P273A Transmission Friction Element "G" Apply Time Range/Performance P273B Transmission Friction Element "H" Apply Time Range/Performance P2740 Transmission Fluid Temperature Sensor "B" Circuit" P2741 Transmission Fluid Temperature Sensor "B" Circuit Range/Performance P2742 Transmission Fluid Temperature Sensor "B" Circuit Low P2743 Transmission Fluid Temperature Sensor "B" Circuit Low P2744 Transmission Fluid Temperature Sensor "B" Circuit High P2744 Transmission Fluid Temperature Sensor "B" Circuit Intermittent P2745 Intermediate Shaft Speed Sensor "B" Circuit Range/Performance P2746 Intermediate Shaft Speed Sensor "B" Circuit Range/Performance P2747 Intermediate Shaft Speed Sensor "B" Circuit No Signal P2748 Intermediate Shaft Speed Sensor "B" Circuit Intermittent P2749 Intermediate Shaft Speed Sensor "C" Circuit Intermittent P2740 Intermediate Shaft Speed Sensor "C" Circuit Range/Performance P2751 Intermediate Shaft Speed Sensor "C" Circuit Range/Performance P2751 Intermediate Shaft Speed Sensor "C" Circuit No Signal P2752 Intermediate Shaft Speed Sensor "C" Circuit Intermittent P2753 Transmission Fluid Cooler Control Circuit Low P2754 Transmission Fluid Cooler Control Circuit Low P2755 Transmission Fluid Cooler Control Circuit High P2756 Torque Converter Clutch Pressure Control Solenoid Control Circuit Performance/Stuck Off P2757 Torque Converter Clutch Pressure Control Solenoid Control Circuit Stuck On P2759 Torque Converter Clutch Pressure Control Solenoid Control Circuit Electrical P2760 Torque Converter Clutch Pressure Control Solenoid Control Circuit Intermittent	P2738 Pressure Control Solenoid "F" Control Circuit Low P2739 Pressure Control Solenoid "F" Control Circuit High P273A Transmission Friction Element "G" Apply Time Range/Performance P273B Transmission Friction Element "H" Apply Time Range/Performance P2740 Transmission Fluid Temperature Sensor "B" Circuit" P2741 Transmission Fluid Temperature Sensor "B" Circuit Range/Performance P2742 Transmission Fluid Temperature Sensor "B" Circuit Low P2743 Transmission Fluid Temperature Sensor "B" Circuit High P2744 Transmission Fluid Temperature Sensor "B" Circuit Intermittent P2745 Intermediate Shaft Speed Sensor "B" Circuit Range/Performance P2746 Intermediate Shaft Speed Sensor "B" Circuit Range/Performance P2747 Intermediate Shaft Speed Sensor "B" Circuit No Signal P2748 Intermediate Shaft Speed Sensor "B" Circuit Intermittent P2749 Intermediate Shaft Speed Sensor "C" Circuit P2750 Intermediate Shaft Speed Sensor "C" Circuit Range/Performance P2751 Intermediate Shaft Speed Sensor "C" Circuit Range/Performance P2752 Intermediate Shaft Speed Sensor "C" Circuit No Signal P2753 Transmission Fluid Cooler Control Circuit No P2754 Transmission Fluid Cooler Control Circuit Low P2755 Transmission Fluid Cooler Control Circuit Low P2756 Torque Converter Clutch Pressure Control Solenoid Control Circuit Performance/Stuck Off P2757 Torque Converter Clutch Pressure Control Solenoid Control Circuit Stuck On P2759 Torque Converter Clutch Pressure Control Solenoid Control Circuit Intermittent P2760 Torque Converter Clutch Pressure Control Solenoid Control Circuit Intermittent P2761 Torque Converter Clutch Pressure Control Solenoid Control Circuit Intermittent P2767 Torque Converter Clutch Pressure Control Solenoid Control Circuit Intermittent P2768 Torque Converter Clutch Pressure Control Solenoid Control Circuit Intermittent P2769 Torque Converter Clutch Pressure Control Solenoid Control Circuit Intermittent P2761 Torque Converter Clutch Pressure Control Solenoid Control Circuit Intermittent	P2736	Pressure Control Solenoid "F" Control Circuit/Open
P2739 Pressure Control Solenoid "F" Control Circuit High P273A Transmission Friction Element "G" Apply Time Range/Performance P273B Transmission Friction Element "H" Apply Time Range/Performance P2740 Transmission Fluid Temperature Sensor "B" Circuit" P2741 Transmission Fluid Temperature Sensor "B" Circuit Range/Performance P2742 Transmission Fluid Temperature Sensor "B" Circuit Low P2743 Transmission Fluid Temperature Sensor "B" Circuit High P2744 Transmission Fluid Temperature Sensor "B" Circuit High P2745 Intermediate Shaft Speed Sensor "B" Circuit Intermittent P2746 Intermediate Shaft Speed Sensor "B" Circuit Range/Performance P2747 Intermediate Shaft Speed Sensor "B" Circuit No Signal P2748 Intermediate Shaft Speed Sensor "B" Circuit Intermittent P2749 Intermediate Shaft Speed Sensor "B" Circuit Intermittent P2749 Intermediate Shaft Speed Sensor "C" Circuit Intermittent P2750 Intermediate Shaft Speed Sensor "C" Circuit Range/Performance P2751 Intermediate Shaft Speed Sensor "C" Circuit No Signal P2752 Intermediate Shaft Speed Sensor "C" Circuit No Signal P2753 Transmission Fluid Cooler Control Circuit Low P2754 Transmission Fluid Cooler Control Circuit Low P2755 Transmission Fluid Cooler Control Circuit Low P2756 Torque Converter Clutch Pressure Control Solenoid Control Circuit Performance/Stuck Off P2757 Torque Converter Clutch Pressure Control Solenoid Control Circuit Stuck On P2759 Torque Converter Clutch Pressure Control Solenoid Control Circuit Electrical P2760 Torque Converter Clutch Pressure Control Solenoid Control Circuit Electrical	P2739 Pressure Control Solenoid "F" Control Circuit High P273A Transmission Friction Element "G" Apply Time Range/Performance P273B Transmission Friction Element "H" Apply Time Range/Performance P2740 Transmission Fluid Temperature Sensor "B" Circuit" P2741 Transmission Fluid Temperature Sensor "B" Circuit Range/Performance P2742 Transmission Fluid Temperature Sensor "B" Circuit Low P2743 Transmission Fluid Temperature Sensor "B" Circuit High P2744 Transmission Fluid Temperature Sensor "B" Circuit High P2745 Intermediate Shaft Speed Sensor "B" Circuit Intermittent P2746 Intermediate Shaft Speed Sensor "B" Circuit Range/Performance P2747 Intermediate Shaft Speed Sensor "B" Circuit No Signal P2748 Intermediate Shaft Speed Sensor "B" Circuit Intermittent P2749 Intermediate Shaft Speed Sensor "C" Circuit Intermittent P2740 Intermediate Shaft Speed Sensor "C" Circuit Range/Performance P2751 Intermediate Shaft Speed Sensor "C" Circuit Range/Performance P2751 Intermediate Shaft Speed Sensor "C" Circuit No Signal P2752 Intermediate Shaft Speed Sensor "C" Circuit No Signal P2753 Transmission Fluid Cooler Control Circuit Low P2754 Transmission Fluid Cooler Control Circuit Low P2755 Transmission Fluid Cooler Control Circuit High P2756 Torque Converter Clutch Pressure Control Solenoid P2757 Torque Converter Clutch Pressure Control Solenoid Control Circuit Performance/Stuck Off P2758 Torque Converter Clutch Pressure Control Solenoid Control Circuit Stuck On P2759 Torque Converter Clutch Pressure Control Solenoid Control Circuit Intermittent P2760 Torque Converter Clutch Pressure Control Solenoid Control Circuit Intermittent P2761 Torque Converter Clutch Pressure Control Solenoid Control Circuit Intermittent P2761 Torque Converter Clutch Pressure Control Solenoid Control Circuit Intermittent	P2737	Pressure Control Solenoid "F" Control Circuit Range/Performance
P273A Transmission Friction Element "G" Apply Time Range/Performance P273B Transmission Friction Element "H" Apply Time Range/Performance P2740 Transmission Fluid Temperature Sensor "B" Circuit" P2741 Transmission Fluid Temperature Sensor "B" Circuit Range/Performance P2742 Transmission Fluid Temperature Sensor "B" Circuit Low P2743 Transmission Fluid Temperature Sensor "B" Circuit High P2744 Transmission Fluid Temperature Sensor "B" Circuit Intermittent P2745 Intermediate Shaft Speed Sensor "B" Circuit Intermittent P2746 Intermediate Shaft Speed Sensor "B" Circuit Range/Performance P2747 Intermediate Shaft Speed Sensor "B" Circuit No Signal P2748 Intermediate Shaft Speed Sensor "B" Circuit Intermittent P2749 Intermediate Shaft Speed Sensor "C" Circuit Range/Performance P2750 Intermediate Shaft Speed Sensor "C" Circuit Range/Performance P2751 Intermediate Shaft Speed Sensor "C" Circuit No Signal P2752 Intermediate Shaft Speed Sensor "C" Circuit Intermittent P2753 Transmission Fluid Cooler Control Circuit Low P2754 Transmission Fluid Cooler Control Circuit Low P2755 Transmission Fluid Cooler Control Circuit High P2756 Torque Converter Clutch Pressure Control Solenoid Control Circuit Performance/Stuck Off P2757 Torque Converter Clutch Pressure Control Solenoid Control Circuit Electrical P2759 Torque Converter Clutch Pressure Control Solenoid Control Circuit Electrical P2760 Torque Converter Clutch Pressure Control Solenoid Control Circuit Intermittent	P273A Transmission Friction Element "G" Apply Time Range/Performance P273B Transmission Friction Element "H" Apply Time Range/Performance P2740 Transmission Fluid Temperature Sensor "B" Circuit" P2741 Transmission Fluid Temperature Sensor "B" Circuit Range/Performance P2742 Transmission Fluid Temperature Sensor "B" Circuit Low P2743 Transmission Fluid Temperature Sensor "B" Circuit High P2744 Transmission Fluid Temperature Sensor "B" Circuit Intermittent P2745 Intermediate Shaft Speed Sensor "B" Circuit Intermittent P2746 Intermediate Shaft Speed Sensor "B" Circuit Range/Performance P2747 Intermediate Shaft Speed Sensor "B" Circuit No Signal P2748 Intermediate Shaft Speed Sensor "B" Circuit Intermittent P2749 Intermediate Shaft Speed Sensor "C" Circuit Intermittent P2740 Intermediate Shaft Speed Sensor "C" Circuit Range/Performance P2751 Intermediate Shaft Speed Sensor "C" Circuit Range/Performance P2751 Intermediate Shaft Speed Sensor "C" Circuit No Signal P2752 Intermediate Shaft Speed Sensor "C" Circuit Intermittent P2753 Transmission Fluid Cooler Control Circuit Low P2754 Transmission Fluid Cooler Control Circuit Low P2755 Transmission Fluid Cooler Control Circuit High P2756 Torque Converter Clutch Pressure Control Solenoid P2757 Torque Converter Clutch Pressure Control Solenoid Control Circuit Stuck On P2758 Torque Converter Clutch Pressure Control Solenoid Control Circuit Stuck On P2759 Torque Converter Clutch Pressure Control Solenoid Control Circuit Electrical P2760 Torque Converter Clutch Pressure Control Solenoid Control Circuit Intermittent P2761 Torque Converter Clutch Pressure Control Solenoid Control Circuit Intermittent P2761 Torque Converter Clutch Pressure Control Solenoid Control Circuit Intermittent	P2738	Pressure Control Solenoid "F" Control Circuit Low
P273B Transmission Friction Element "H" Apply Time Range/Performance P2740 Transmission Fluid Temperature Sensor "B" Circuit" P2741 Transmission Fluid Temperature Sensor "B" Circuit Range/Performance P2742 Transmission Fluid Temperature Sensor "B" Circuit Low P2743 Transmission Fluid Temperature Sensor "B" Circuit High P2744 Transmission Fluid Temperature Sensor "B" Circuit High P2745 Intermediate Shaft Speed Sensor "B" Circuit Intermittent P2746 Intermediate Shaft Speed Sensor "B" Circuit Range/Performance P2747 Intermediate Shaft Speed Sensor "B" Circuit No Signal P2748 Intermediate Shaft Speed Sensor "B" Circuit Intermittent P2749 Intermediate Shaft Speed Sensor "C" Circuit Intermittent P2740 Intermediate Shaft Speed Sensor "C" Circuit Range/Performance P2751 Intermediate Shaft Speed Sensor "C" Circuit Range/Performance P2751 Intermediate Shaft Speed Sensor "C" Circuit No Signal P2752 Intermediate Shaft Speed Sensor "C" Circuit Intermittent P2753 Transmission Fluid Cooler Control Circuit/Open P2754 Transmission Fluid Cooler Control Circuit Low P2755 Transmission Fluid Cooler Control Circuit High P2756 Torque Converter Clutch Pressure Control Solenoid P2757 Torque Converter Clutch Pressure Control Solenoid Control Circuit Performance/Stuck Off P2758 Torque Converter Clutch Pressure Control Solenoid Control Circuit Electrical P2750 Torque Converter Clutch Pressure Control Solenoid Control Circuit Electrical P2757 Torque Converter Clutch Pressure Control Solenoid Control Circuit Electrical P2759 Torque Converter Clutch Pressure Control Solenoid Control Circuit Intermittent	P273B Transmission Friction Element "H" Apply Time Range/Performance P2740 Transmission Fluid Temperature Sensor "B" Circuit" P2741 Transmission Fluid Temperature Sensor "B" Circuit Range/Performance P2742 Transmission Fluid Temperature Sensor "B" Circuit Low P2743 Transmission Fluid Temperature Sensor "B" Circuit High P2744 Transmission Fluid Temperature Sensor "B" Circuit Intermittent P2745 Intermediate Shaft Speed Sensor "B" Circuit Range/Performance P2746 Intermediate Shaft Speed Sensor "B" Circuit Range/Performance P2747 Intermediate Shaft Speed Sensor "B" Circuit No Signal P2748 Intermediate Shaft Speed Sensor "B" Circuit Intermittent P2749 Intermediate Shaft Speed Sensor "C" Circuit Range/Performance P2750 Intermediate Shaft Speed Sensor "C" Circuit Range/Performance P2751 Intermediate Shaft Speed Sensor "C" Circuit No Signal P2752 Intermediate Shaft Speed Sensor "C" Circuit Intermittent P2753 Transmission Fluid Cooler Control Circuit/Open P2754 Transmission Fluid Cooler Control Circuit Low P2755 Transmission Fluid Cooler Control Circuit High P2756 Torque Converter Clutch Pressure Control Solenoid P2757 Torque Converter Clutch Pressure Control Solenoid Control Circuit Performance/Stuck Off P2758 Torque Converter Clutch Pressure Control Solenoid Control Circuit Electrical P2760 Torque Converter Clutch Pressure Control Solenoid Control Circuit Intermittent P2761 Torque Converter Clutch Pressure Control Solenoid Control Circuit Intermittent P2760 Torque Converter Clutch Pressure Control Solenoid Control Circuit Intermittent P2761 Torque Converter Clutch Pressure Control Solenoid Control Circuit Intermittent P2761 Torque Converter Clutch Pressure Control Solenoid Control Circuit Intermittent	P2739	Pressure Control Solenoid "F" Control Circuit High
P2740 Transmission Fluid Temperature Sensor "B" Circuit" P2741 Transmission Fluid Temperature Sensor "B" Circuit Range/Performance P2742 Transmission Fluid Temperature Sensor "B" Circuit Low P2743 Transmission Fluid Temperature Sensor "B" Circuit High P2744 Transmission Fluid Temperature Sensor "B" Circuit Intermittent P2745 Intermediate Shaft Speed Sensor "B" Circuit Range/Performance P2746 Intermediate Shaft Speed Sensor "B" Circuit Range/Performance P2747 Intermediate Shaft Speed Sensor "B" Circuit No Signal P2748 Intermediate Shaft Speed Sensor "B" Circuit Intermittent P2749 Intermediate Shaft Speed Sensor "C" Circuit Intermittent P2740 Intermediate Shaft Speed Sensor "C" Circuit Range/Performance P2751 Intermediate Shaft Speed Sensor "C" Circuit No Signal P2752 Intermediate Shaft Speed Sensor "C" Circuit No Signal P2753 Transmission Fluid Cooler Control Circuit Intermittent P2754 Transmission Fluid Cooler Control Circuit Low P2755 Transmission Fluid Cooler Control Circuit Low P2756 Torque Converter Clutch Pressure Control Solenoid P2757 Torque Converter Clutch Pressure Control Solenoid Control Circuit Performance/Stuck Off P2758 Torque Converter Clutch Pressure Control Solenoid Control Circuit Electrical P2759 Torque Converter Clutch Pressure Control Solenoid Control Circuit Electrical P2760 Torque Converter Clutch Pressure Control Solenoid Control Circuit Intermittent	P2740 Transmission Fluid Temperature Sensor "B" Circuit" P2741 Transmission Fluid Temperature Sensor "B" Circuit Range/Performance P2742 Transmission Fluid Temperature Sensor "B" Circuit Low P2743 Transmission Fluid Temperature Sensor "B" Circuit High P2744 Transmission Fluid Temperature Sensor "B" Circuit High P2745 Intermediate Shaft Speed Sensor "B" Circuit Range/Performance P2746 Intermediate Shaft Speed Sensor "B" Circuit Range/Performance P2747 Intermediate Shaft Speed Sensor "B" Circuit No Signal P2748 Intermediate Shaft Speed Sensor "B" Circuit Intermittent P2749 Intermediate Shaft Speed Sensor "C" Circuit P2750 Intermediate Shaft Speed Sensor "C" Circuit Range/Performance P2751 Intermediate Shaft Speed Sensor "C" Circuit No Signal P2752 Intermediate Shaft Speed Sensor "C" Circuit Intermittent P2753 Transmission Fluid Cooler Control Circuit/Open P2754 Transmission Fluid Cooler Control Circuit Low P2755 Transmission Fluid Cooler Control Circuit High P2756 Torque Converter Clutch Pressure Control Solenoid P2757 Torque Converter Clutch Pressure Control Solenoid Control Circuit Performance/Stuck Off P2758 Torque Converter Clutch Pressure Control Solenoid Control Circuit Electrical P2760 Torque Converter Clutch Pressure Control Solenoid Control Circuit Intermittent P2761 Torque Converter Clutch Pressure Control Solenoid Control Circuit Intermittent P2761 Torque Converter Clutch Pressure Control Solenoid Control Circuit Intermittent P2761 Torque Converter Clutch Pressure Control Solenoid Control Circuit Intermittent P2761 Torque Converter Clutch Pressure Control Solenoid Control Circuit Intermittent	P273A	Transmission Friction Element "G" Apply Time Range/Performance
P2741 Transmission Fluid Temperature Sensor "B" Circuit Range/Performance P2742 Transmission Fluid Temperature Sensor "B" Circuit Low P2743 Transmission Fluid Temperature Sensor "B" Circuit High P2744 Transmission Fluid Temperature Sensor "B" Circuit High P2745 Intermediate Shaft Speed Sensor "B" Circuit Range/Performance P2746 Intermediate Shaft Speed Sensor "B" Circuit Range/Performance P2747 Intermediate Shaft Speed Sensor "B" Circuit No Signal P2748 Intermediate Shaft Speed Sensor "B" Circuit Intermittent P2749 Intermediate Shaft Speed Sensor "C" Circuit P2750 Intermediate Shaft Speed Sensor "C" Circuit Range/Performance P2751 Intermediate Shaft Speed Sensor "C" Circuit No Signal P2752 Intermediate Shaft Speed Sensor "C" Circuit Intermittent P2753 Transmission Fluid Cooler Control Circuit Intermittent P2754 Transmission Fluid Cooler Control Circuit Low P2755 Transmission Fluid Cooler Control Circuit High P2756 Torque Converter Clutch Pressure Control Solenoid P2757 Torque Converter Clutch Pressure Control Solenoid Control Circuit Performance/Stuck Off P2758 Torque Converter Clutch Pressure Control Solenoid Control Circuit Stuck On P2759 Torque Converter Clutch Pressure Control Solenoid Control Circuit Electrical P2760 Torque Converter Clutch Pressure Control Solenoid Control Circuit High Torque Converter Clutch Pressure Control Solenoid Control Circuit Stuck On P2759 Torque Converter Clutch Pressure Control Solenoid Control Circuit High Torque Converter Clutch Pressure Control Solenoid Control Circuit Stuck On P2759 Torque Converter Clutch Pressure Control Solenoid Control Circuit High Torque Converter Clutch Pressure Control Solenoid Control Circuit High Torque Converter Clutch Pressure Control Solenoid Control Circuit High Torque Converter Clutch Pressure Control Solenoid Control Circuit High	P2741 Transmission Fluid Temperature Sensor "B" Circuit Range/Performance P2742 Transmission Fluid Temperature Sensor "B" Circuit Low P2743 Transmission Fluid Temperature Sensor "B" Circuit High P2744 Transmission Fluid Temperature Sensor "B" Circuit Intermittent P2745 Intermediate Shaft Speed Sensor "B" Circuit Range/Performance P2746 Intermediate Shaft Speed Sensor "B" Circuit Range/Performance P2747 Intermediate Shaft Speed Sensor "B" Circuit No Signal P2748 Intermediate Shaft Speed Sensor "B" Circuit Intermittent P2749 Intermediate Shaft Speed Sensor "C" Circuit Intermittent P2750 Intermediate Shaft Speed Sensor "C" Circuit Range/Performance P2751 Intermediate Shaft Speed Sensor "C" Circuit No Signal P2752 Intermediate Shaft Speed Sensor "C" Circuit Intermittent P2753 Transmission Fluid Cooler Control Circuit/Open P2754 Transmission Fluid Cooler Control Circuit Low P2755 Transmission Fluid Cooler Control Circuit High P2756 Torque Converter Clutch Pressure Control Solenoid P2757 Torque Converter Clutch Pressure Control Solenoid Control Circuit Performance/Stuck Off P2758 Torque Converter Clutch Pressure Control Solenoid Control Circuit Electrical P2760 Torque Converter Clutch Pressure Control Solenoid Control Circuit Electrical P2761 Torque Converter Clutch Pressure Control Solenoid Control Circuit Intermittent P2761 Torque Converter Clutch Pressure Control Solenoid Control Circuit Intermittent P2761 Torque Converter Clutch Pressure Control Solenoid Control Circuit Intermittent P2761 Torque Converter Clutch Pressure Control Solenoid Control Circuit Intermittent P2761 Torque Converter Clutch Pressure Control Solenoid Control Circuit Intermittent	P273B	Transmission Friction Element "H" Apply Time Range/Performance
P2742 Transmission Fluid Temperature Sensor "B" Circuit Low P2743 Transmission Fluid Temperature Sensor "B" Circuit High P2744 Transmission Fluid Temperature Sensor "B" Circuit Intermittent P2745 Intermediate Shaft Speed Sensor "B" Circuit Range/Performance P2746 Intermediate Shaft Speed Sensor "B" Circuit Ro Signal P2747 Intermediate Shaft Speed Sensor "B" Circuit No Signal P2748 Intermediate Shaft Speed Sensor "B" Circuit Intermittent P2749 Intermediate Shaft Speed Sensor "C" Circuit P2750 Intermediate Shaft Speed Sensor "C" Circuit Range/Performance P2751 Intermediate Shaft Speed Sensor "C" Circuit No Signal P2752 Intermediate Shaft Speed Sensor "C" Circuit Intermittent P2753 Transmission Fluid Cooler Control Circuit/Open P2754 Transmission Fluid Cooler Control Circuit Low P2755 Transmission Fluid Cooler Control Circuit High P2756 Torque Converter Clutch Pressure Control Solenoid P2757 Torque Converter Clutch Pressure Control Solenoid Control Circuit Stuck On P2758 Torque Converter Clutch Pressure Control Solenoid Control Circuit Electrical P2750 Torque Converter Clutch Pressure Control Solenoid Control Circuit Electrical P2757 Torque Converter Clutch Pressure Control Solenoid Control Circuit Intermittent	P2742 Transmission Fluid Temperature Sensor "B" Circuit Low P2743 Transmission Fluid Temperature Sensor "B" Circuit High P2744 Transmission Fluid Temperature Sensor "B" Circuit Intermittent P2745 Intermediate Shaft Speed Sensor "B" Circuit Range/Performance P2746 Intermediate Shaft Speed Sensor "B" Circuit Range/Performance P2747 Intermediate Shaft Speed Sensor "B" Circuit No Signal P2748 Intermediate Shaft Speed Sensor "B" Circuit Intermittent P2749 Intermediate Shaft Speed Sensor "C" Circuit P2750 Intermediate Shaft Speed Sensor "C" Circuit Range/Performance P2751 Intermediate Shaft Speed Sensor "C" Circuit No Signal P2752 Intermediate Shaft Speed Sensor "C" Circuit Intermittent P2753 Transmission Fluid Cooler Control Circuit/Open P2754 Transmission Fluid Cooler Control Circuit Low P2755 Transmission Fluid Cooler Control Circuit High P2756 Torque Converter Clutch Pressure Control Solenoid P2757 Torque Converter Clutch Pressure Control Solenoid Control Circuit Performance/Stuck Off P2758 Torque Converter Clutch Pressure Control Solenoid Control Circuit Stuck On P2759 Torque Converter Clutch Pressure Control Solenoid Control Circuit Electrical P2760 Torque Converter Clutch Pressure Control Solenoid Control Circuit Intermittent P2761 Torque Converter Clutch Pressure Control Solenoid Control Circuit Intermittent P2761 Torque Converter Clutch Pressure Control Solenoid Control Circuit Intermittent P2761 Torque Converter Clutch Pressure Control Solenoid Control Circuit Intermittent P2761 Torque Converter Clutch Pressure Control Solenoid Control Circuit Intermittent	P2740	Transmission Fluid Temperature Sensor "B" Circuit"
P2743 Transmission Fluid Temperature Sensor "B" Circuit High P2744 Transmission Fluid Temperature Sensor "B" Circuit Intermittent P2745 Intermediate Shaft Speed Sensor "B" Circuit Range/Performance P2746 Intermediate Shaft Speed Sensor "B" Circuit Range/Performance P2747 Intermediate Shaft Speed Sensor "B" Circuit No Signal P2748 Intermediate Shaft Speed Sensor "B" Circuit Intermittent P2749 Intermediate Shaft Speed Sensor "C" Circuit P2750 Intermediate Shaft Speed Sensor "C" Circuit Range/Performance P2751 Intermediate Shaft Speed Sensor "C" Circuit No Signal P2752 Intermediate Shaft Speed Sensor "C" Circuit Intermittent P2753 Transmission Fluid Cooler Control Circuit/Open P2754 Transmission Fluid Cooler Control Circuit Low P2755 Transmission Fluid Cooler Control Circuit High P2756 Torque Converter Clutch Pressure Control Solenoid P2757 Torque Converter Clutch Pressure Control Solenoid Control Circuit Performance/Stuck Off P2758 Torque Converter Clutch Pressure Control Solenoid Control Circuit Electrical P2750 Torque Converter Clutch Pressure Control Solenoid Control Circuit Electrical P2759 Torque Converter Clutch Pressure Control Solenoid Control Circuit Electrical P2760 Torque Converter Clutch Pressure Control Solenoid Control Circuit Intermittent	P2743 Transmission Fluid Temperature Sensor "B" Circuit High P2744 Transmission Fluid Temperature Sensor "B" Circuit Intermittent P2745 Intermediate Shaft Speed Sensor "B" Circuit Range/Performance P2746 Intermediate Shaft Speed Sensor "B" Circuit Range/Performance P2747 Intermediate Shaft Speed Sensor "B" Circuit No Signal P2748 Intermediate Shaft Speed Sensor "B" Circuit Intermittent P2749 Intermediate Shaft Speed Sensor "C" Circuit Range/Performance P2750 Intermediate Shaft Speed Sensor "C" Circuit Range/Performance P2751 Intermediate Shaft Speed Sensor "C" Circuit No Signal P2752 Intermediate Shaft Speed Sensor "C" Circuit Intermittent P2753 Transmission Fluid Cooler Control Circuit/Open P2754 Transmission Fluid Cooler Control Circuit Low P2755 Transmission Fluid Cooler Control Circuit High P2756 Torque Converter Clutch Pressure Control Solenoid P2757 Torque Converter Clutch Pressure Control Solenoid Control Circuit Performance/Stuck Off P2758 Torque Converter Clutch Pressure Control Solenoid Control Circuit Electrical P2760 Torque Converter Clutch Pressure Control Solenoid Control Circuit Intermittent P2761 Torque Converter Clutch Pressure Control Solenoid Control Circuit Intermittent P2761 Torque Converter Clutch Pressure Control Solenoid Control Circuit Intermittent P2761 Torque Converter Clutch Pressure Control Solenoid Control Circuit Intermittent P2761 Torque Converter Clutch Pressure Control Solenoid Control Circuit Intermittent	P2741	Transmission Fluid Temperature Sensor "B" Circuit Range/Performance
P2744 Transmission Fluid Temperature Sensor "B" Circuit Intermittent P2745 Intermediate Shaft Speed Sensor "B" Circuit Range/Performance P2746 Intermediate Shaft Speed Sensor "B" Circuit Range/Performance P2747 Intermediate Shaft Speed Sensor "B" Circuit No Signal P2748 Intermediate Shaft Speed Sensor "B" Circuit Intermittent P2749 Intermediate Shaft Speed Sensor "C" Circuit P2750 Intermediate Shaft Speed Sensor "C" Circuit Range/Performance P2751 Intermediate Shaft Speed Sensor "C" Circuit No Signal P2752 Intermediate Shaft Speed Sensor "C" Circuit Intermittent P2753 Transmission Fluid Cooler Control Circuit/Open P2754 Transmission Fluid Cooler Control Circuit Low P2755 Transmission Fluid Cooler Control Circuit High P2756 Torque Converter Clutch Pressure Control Solenoid P2757 Torque Converter Clutch Pressure Control Solenoid Control Circuit Performance/Stuck Off P2758 Torque Converter Clutch Pressure Control Solenoid Control Circuit Electrical P2760 Torque Converter Clutch Pressure Control Solenoid Control Circuit Electrical P2760 Torque Converter Clutch Pressure Control Solenoid Control Circuit Intermittent	P2744 Transmission Fluid Temperature Sensor "B" Circuit Intermittent  P2745 Intermediate Shaft Speed Sensor "B" Circuit Range/Performance  P2746 Intermediate Shaft Speed Sensor "B" Circuit Range/Performance  P2747 Intermediate Shaft Speed Sensor "B" Circuit No Signal  P2748 Intermediate Shaft Speed Sensor "B" Circuit Intermittent  P2749 Intermediate Shaft Speed Sensor "C" Circuit  P2750 Intermediate Shaft Speed Sensor "C" Circuit Range/Performance  P2751 Intermediate Shaft Speed Sensor "C" Circuit No Signal  P2752 Intermediate Shaft Speed Sensor "C" Circuit Intermittent  P2753 Transmission Fluid Cooler Control Circuit/Open  P2754 Transmission Fluid Cooler Control Circuit Low  P2755 Transmission Fluid Cooler Control Circuit High  P2756 Torque Converter Clutch Pressure Control Solenoid  P2757 Torque Converter Clutch Pressure Control Solenoid Control Circuit Performance/Stuck Off  P2758 Torque Converter Clutch Pressure Control Solenoid Control Circuit Electrical  P2760 Torque Converter Clutch Pressure Control Solenoid Control Circuit Electrical  P2760 Torque Converter Clutch Pressure Control Solenoid Control Circuit Intermittent  P2761 Torque Converter Clutch Pressure Control Solenoid Control Circuit Intermittent  P2761 Torque Converter Clutch Pressure Control Solenoid Control Circuit Intermittent  P2761 Torque Converter Clutch Pressure Control Solenoid Control Circuit Intermittent  P2761 Torque Converter Clutch Pressure Control Solenoid Control Circuit Intermittent	P2742	Transmission Fluid Temperature Sensor "B" Circuit Low
P2745 Intermediate Shaft Speed Sensor "B" Circuit P2746 Intermediate Shaft Speed Sensor "B" Circuit Range/Performance P2747 Intermediate Shaft Speed Sensor "B" Circuit No Signal P2748 Intermediate Shaft Speed Sensor "B" Circuit Intermittent P2749 Intermediate Shaft Speed Sensor "C" Circuit P2750 Intermediate Shaft Speed Sensor "C" Circuit Range/Performance P2751 Intermediate Shaft Speed Sensor "C" Circuit No Signal P2752 Intermediate Shaft Speed Sensor "C" Circuit Intermittent P2753 Transmission Fluid Cooler Control Circuit/Open P2754 Transmission Fluid Cooler Control Circuit Low P2755 Transmission Fluid Cooler Control Circuit High P2756 Torque Converter Clutch Pressure Control Solenoid P2757 Torque Converter Clutch Pressure Control Solenoid Control Circuit Performance/Stuck Off P2758 Torque Converter Clutch Pressure Control Solenoid Control Circuit Electrical P2760 Torque Converter Clutch Pressure Control Solenoid Control Circuit Electrical P2760 Torque Converter Clutch Pressure Control Solenoid Control Circuit Intermittent	P2745 Intermediate Shaft Speed Sensor "B" Circuit P2746 Intermediate Shaft Speed Sensor "B" Circuit Range/Performance P2747 Intermediate Shaft Speed Sensor "B" Circuit No Signal P2748 Intermediate Shaft Speed Sensor "B" Circuit Intermittent P2749 Intermediate Shaft Speed Sensor "C" Circuit P2750 Intermediate Shaft Speed Sensor "C" Circuit Range/Performance P2751 Intermediate Shaft Speed Sensor "C" Circuit No Signal P2752 Intermediate Shaft Speed Sensor "C" Circuit Intermittent P2753 Transmission Fluid Cooler Control Circuit/Open P2754 Transmission Fluid Cooler Control Circuit Low P2755 Transmission Fluid Cooler Control Circuit High P2756 Torque Converter Clutch Pressure Control Solenoid P2757 Torque Converter Clutch Pressure Control Solenoid Control Circuit Performance/Stuck Off P2758 Torque Converter Clutch Pressure Control Solenoid Control Circuit Electrical P2760 Torque Converter Clutch Pressure Control Solenoid Control Circuit Intermittent P2761 Torque Converter Clutch Pressure Control Solenoid Control Circuit Intermittent P2761 Torque Converter Clutch Pressure Control Solenoid Control Circuit Intermittent P2761 Torque Converter Clutch Pressure Control Solenoid Control Circuit Intermittent	P2743	Transmission Fluid Temperature Sensor "B" Circuit High
P2746 Intermediate Shaft Speed Sensor "B" Circuit Range/Performance P2747 Intermediate Shaft Speed Sensor "B" Circuit No Signal P2748 Intermediate Shaft Speed Sensor "B" Circuit Intermittent P2749 Intermediate Shaft Speed Sensor "C" Circuit P2750 Intermediate Shaft Speed Sensor "C" Circuit Range/Performance P2751 Intermediate Shaft Speed Sensor "C" Circuit No Signal P2752 Intermediate Shaft Speed Sensor "C" Circuit Intermittent P2753 Transmission Fluid Cooler Control Circuit/Open P2754 Transmission Fluid Cooler Control Circuit Low P2755 Transmission Fluid Cooler Control Circuit High P2756 Torque Converter Clutch Pressure Control Solenoid P2757 Torque Converter Clutch Pressure Control Solenoid Control Circuit Performance/Stuck Off P2758 Torque Converter Clutch Pressure Control Solenoid Control Circuit Electrical P2760 Torque Converter Clutch Pressure Control Solenoid Control Circuit Intermittent	P2746 Intermediate Shaft Speed Sensor "B" Circuit Range/Performance P2747 Intermediate Shaft Speed Sensor "B" Circuit No Signal P2748 Intermediate Shaft Speed Sensor "B" Circuit Intermittent P2749 Intermediate Shaft Speed Sensor "C" Circuit P2750 Intermediate Shaft Speed Sensor "C" Circuit Range/Performance P2751 Intermediate Shaft Speed Sensor "C" Circuit No Signal P2752 Intermediate Shaft Speed Sensor "C" Circuit Intermittent P2753 Transmission Fluid Cooler Control Circuit/Open P2754 Transmission Fluid Cooler Control Circuit Low P2755 Transmission Fluid Cooler Control Circuit High P2756 Torque Converter Clutch Pressure Control Solenoid P2757 Torque Converter Clutch Pressure Control Solenoid Control Circuit Performance/Stuck Off P2758 Torque Converter Clutch Pressure Control Solenoid Control Circuit Stuck On P2759 Torque Converter Clutch Pressure Control Solenoid Control Circuit Electrical P2760 Torque Converter Clutch Pressure Control Solenoid Control Circuit Intermittent P2761 Torque Converter Clutch Pressure Control Solenoid Control Circuit Intermittent P2761 Torque Converter Clutch Pressure Control Solenoid Control Circuit Intermittent P2761 Torque Converter Clutch Pressure Control Solenoid Control Circuit Intermittent	P2744	Transmission Fluid Temperature Sensor "B" Circuit Intermittent
P2747 Intermediate Shaft Speed Sensor "B" Circuit No Signal P2748 Intermediate Shaft Speed Sensor "B" Circuit Intermittent P2749 Intermediate Shaft Speed Sensor "C" Circuit P2750 Intermediate Shaft Speed Sensor "C" Circuit Range/Performance P2751 Intermediate Shaft Speed Sensor "C" Circuit No Signal P2752 Intermediate Shaft Speed Sensor "C" Circuit Intermittent P2753 Transmission Fluid Cooler Control Circuit/Open P2754 Transmission Fluid Cooler Control Circuit Low P2755 Transmission Fluid Cooler Control Circuit High P2756 Torque Converter Clutch Pressure Control Solenoid P2757 Torque Converter Clutch Pressure Control Solenoid Control Circuit Performance/Stuck Off P2758 Torque Converter Clutch Pressure Control Solenoid Control Circuit Electrical P2760 Torque Converter Clutch Pressure Control Solenoid Control Circuit Electrical	P2747 Intermediate Shaft Speed Sensor "B" Circuit No Signal P2748 Intermediate Shaft Speed Sensor "B" Circuit Intermittent P2749 Intermediate Shaft Speed Sensor "C" Circuit P2750 Intermediate Shaft Speed Sensor "C" Circuit Range/Performance P2751 Intermediate Shaft Speed Sensor "C" Circuit No Signal P2752 Intermediate Shaft Speed Sensor "C" Circuit Intermittent P2753 Transmission Fluid Cooler Control Circuit/Open P2754 Transmission Fluid Cooler Control Circuit Low P2755 Transmission Fluid Cooler Control Circuit High P2756 Torque Converter Clutch Pressure Control Solenoid P2757 Torque Converter Clutch Pressure Control Solenoid Control Circuit Performance/Stuck Off P2758 Torque Converter Clutch Pressure Control Solenoid Control Circuit Stuck On P2759 Torque Converter Clutch Pressure Control Solenoid Control Circuit Electrical P2760 Torque Converter Clutch Pressure Control Solenoid Control Circuit Intermittent P2761 Torque Converter Clutch Pressure Control Solenoid Control Circuit Intermittent P2761 Torque Converter Clutch Pressure Control Solenoid Control Circuit Intermittent	P2745	Intermediate Shaft Speed Sensor "B" Circuit
P2748 Intermediate Shaft Speed Sensor "B" Circuit Intermittent P2749 Intermediate Shaft Speed Sensor "C" Circuit P2750 Intermediate Shaft Speed Sensor "C" Circuit Range/Performance P2751 Intermediate Shaft Speed Sensor "C" Circuit No Signal P2752 Intermediate Shaft Speed Sensor "C" Circuit Intermittent P2753 Transmission Fluid Cooler Control Circuit/Open P2754 Transmission Fluid Cooler Control Circuit Low P2755 Transmission Fluid Cooler Control Circuit High P2756 Torque Converter Clutch Pressure Control Solenoid P2757 Torque Converter Clutch Pressure Control Solenoid Control Circuit Performance/Stuck Off P2758 Torque Converter Clutch Pressure Control Solenoid Control Circuit Stuck On P2759 Torque Converter Clutch Pressure Control Solenoid Control Circuit Electrical P2760 Torque Converter Clutch Pressure Control Solenoid Control Circuit Intermittent	P2748 Intermediate Shaft Speed Sensor "B" Circuit Intermittent P2749 Intermediate Shaft Speed Sensor "C" Circuit P2750 Intermediate Shaft Speed Sensor "C" Circuit Range/Performance P2751 Intermediate Shaft Speed Sensor "C" Circuit No Signal P2752 Intermediate Shaft Speed Sensor "C" Circuit Intermittent P2753 Transmission Fluid Cooler Control Circuit/Open P2754 Transmission Fluid Cooler Control Circuit Low P2755 Transmission Fluid Cooler Control Circuit High P2756 Torque Converter Clutch Pressure Control Solenoid P2757 Torque Converter Clutch Pressure Control Solenoid Control Circuit Performance/Stuck Off P2758 Torque Converter Clutch Pressure Control Solenoid Control Circuit Stuck On P2759 Torque Converter Clutch Pressure Control Solenoid Control Circuit Electrical P2760 Torque Converter Clutch Pressure Control Solenoid Control Circuit Intermittent P2761 Torque Converter Clutch Pressure Control Solenoid Control Circuit Intermittent	P2746	Intermediate Shaft Speed Sensor "B" Circuit Range/Performance
P2749 Intermediate Shaft Speed Sensor "C" Circuit P2750 Intermediate Shaft Speed Sensor "C" Circuit Range/Performance P2751 Intermediate Shaft Speed Sensor "C" Circuit No Signal P2752 Intermediate Shaft Speed Sensor "C" Circuit Intermittent P2753 Transmission Fluid Cooler Control Circuit/Open P2754 Transmission Fluid Cooler Control Circuit Low P2755 Transmission Fluid Cooler Control Circuit High P2756 Torque Converter Clutch Pressure Control Solenoid P2757 Torque Converter Clutch Pressure Control Solenoid Control Circuit Performance/Stuck Off P2758 Torque Converter Clutch Pressure Control Solenoid Control Circuit Stuck On P2759 Torque Converter Clutch Pressure Control Solenoid Control Circuit Electrical P2760 Torque Converter Clutch Pressure Control Solenoid Control Circuit Intermittent	P2750 Intermediate Shaft Speed Sensor "C" Circuit P2750 Intermediate Shaft Speed Sensor "C" Circuit Range/Performance P2751 Intermediate Shaft Speed Sensor "C" Circuit No Signal P2752 Intermediate Shaft Speed Sensor "C" Circuit Intermittent P2753 Transmission Fluid Cooler Control Circuit/Open P2754 Transmission Fluid Cooler Control Circuit Low P2755 Transmission Fluid Cooler Control Circuit High P2756 Torque Converter Clutch Pressure Control Solenoid P2757 Torque Converter Clutch Pressure Control Solenoid Control Circuit Performance/Stuck Off P2758 Torque Converter Clutch Pressure Control Solenoid Control Circuit Stuck On P2759 Torque Converter Clutch Pressure Control Solenoid Control Circuit Electrical P2760 Torque Converter Clutch Pressure Control Solenoid Control Circuit Intermittent P2761 Torque Converter Clutch Pressure Control Solenoid Control Circuit Intermittent	P2747	Intermediate Shaft Speed Sensor "B" Circuit No Signal
P2750 Intermediate Shaft Speed Sensor "C" Circuit Range/Performance P2751 Intermediate Shaft Speed Sensor "C" Circuit No Signal P2752 Intermediate Shaft Speed Sensor "C" Circuit Intermittent P2753 Transmission Fluid Cooler Control Circuit/Open P2754 Transmission Fluid Cooler Control Circuit Low P2755 Transmission Fluid Cooler Control Circuit High P2756 Torque Converter Clutch Pressure Control Solenoid P2757 Torque Converter Clutch Pressure Control Solenoid Control Circuit Performance/Stuck Off P2758 Torque Converter Clutch Pressure Control Solenoid Control Circuit Stuck On P2759 Torque Converter Clutch Pressure Control Solenoid Control Circuit Electrical P2760 Torque Converter Clutch Pressure Control Solenoid Control Circuit Intermittent	P2750 Intermediate Shaft Speed Sensor "C" Circuit Range/Performance P2751 Intermediate Shaft Speed Sensor "C" Circuit No Signal P2752 Intermediate Shaft Speed Sensor "C" Circuit Intermittent P2753 Transmission Fluid Cooler Control Circuit/Open P2754 Transmission Fluid Cooler Control Circuit Low P2755 Transmission Fluid Cooler Control Circuit High P2756 Torque Converter Clutch Pressure Control Solenoid P2757 Torque Converter Clutch Pressure Control Solenoid Control Circuit Performance/Stuck Off P2758 Torque Converter Clutch Pressure Control Solenoid Control Circuit Stuck On P2759 Torque Converter Clutch Pressure Control Solenoid Control Circuit Electrical P2760 Torque Converter Clutch Pressure Control Solenoid Control Circuit Intermittent P2761 Torque Converter Clutch Pressure Control Solenoid Control Circuit Intermittent	P2748	Intermediate Shaft Speed Sensor "B" Circuit Intermittent
P2751 Intermediate Shaft Speed Sensor "C" Circuit No Signal P2752 Intermediate Shaft Speed Sensor "C" Circuit Intermittent P2753 Transmission Fluid Cooler Control Circuit/Open P2754 Transmission Fluid Cooler Control Circuit Low P2755 Transmission Fluid Cooler Control Circuit High P2756 Torque Converter Clutch Pressure Control Solenoid P2757 Torque Converter Clutch Pressure Control Solenoid Control Circuit Performance/Stuck Off P2758 Torque Converter Clutch Pressure Control Solenoid Control Circuit Stuck On P2759 Torque Converter Clutch Pressure Control Solenoid Control Circuit Electrical P2760 Torque Converter Clutch Pressure Control Solenoid Control Circuit Intermittent	P2751 Intermediate Shaft Speed Sensor "C" Circuit No Signal P2752 Intermediate Shaft Speed Sensor "C" Circuit Intermittent P2753 Transmission Fluid Cooler Control Circuit/Open P2754 Transmission Fluid Cooler Control Circuit Low P2755 Transmission Fluid Cooler Control Circuit High P2756 Torque Converter Clutch Pressure Control Solenoid P2757 Torque Converter Clutch Pressure Control Solenoid Control Circuit Performance/Stuck Off P2758 Torque Converter Clutch Pressure Control Solenoid Control Circuit Stuck On P2759 Torque Converter Clutch Pressure Control Solenoid Control Circuit Electrical P2760 Torque Converter Clutch Pressure Control Solenoid Control Circuit Intermittent P2761 Torque Converter Clutch Pressure Control Solenoid Control Circuit Intermittent	P2749	Intermediate Shaft Speed Sensor "C" Circuit
P2752 Intermediate Shaft Speed Sensor "C" Circuit Intermittent P2753 Transmission Fluid Cooler Control Circuit/Open P2754 Transmission Fluid Cooler Control Circuit Low P2755 Transmission Fluid Cooler Control Circuit High P2756 Torque Converter Clutch Pressure Control Solenoid P2757 Torque Converter Clutch Pressure Control Solenoid Control Circuit Performance/Stuck Off P2758 Torque Converter Clutch Pressure Control Solenoid Control Circuit Stuck On P2759 Torque Converter Clutch Pressure Control Solenoid Control Circuit Electrical P2760 Torque Converter Clutch Pressure Control Solenoid Control Circuit Intermittent	P2752 Intermediate Shaft Speed Sensor "C" Circuit Intermittent P2753 Transmission Fluid Cooler Control Circuit/Open P2754 Transmission Fluid Cooler Control Circuit Low P2755 Transmission Fluid Cooler Control Circuit High P2756 Torque Converter Clutch Pressure Control Solenoid P2757 Torque Converter Clutch Pressure Control Solenoid Control Circuit Performance/Stuck Off P2758 Torque Converter Clutch Pressure Control Solenoid Control Circuit Stuck On P2759 Torque Converter Clutch Pressure Control Solenoid Control Circuit Electrical P2760 Torque Converter Clutch Pressure Control Solenoid Control Circuit Intermittent P2761 Torque Converter Clutch Pressure Control Solenoid Control Circuit Intermittent	P2750	Intermediate Shaft Speed Sensor "C" Circuit Range/Performance
P2753 Transmission Fluid Cooler Control Circuit/Open P2754 Transmission Fluid Cooler Control Circuit Low P2755 Transmission Fluid Cooler Control Circuit High P2756 Torque Converter Clutch Pressure Control Solenoid P2757 Torque Converter Clutch Pressure Control Solenoid Control Circuit Performance/Stuck Off P2758 Torque Converter Clutch Pressure Control Solenoid Control Circuit Stuck On P2759 Torque Converter Clutch Pressure Control Solenoid Control Circuit Electrical P2760 Torque Converter Clutch Pressure Control Solenoid Control Circuit Intermittent	P2753 Transmission Fluid Cooler Control Circuit/Open P2754 Transmission Fluid Cooler Control Circuit Low P2755 Transmission Fluid Cooler Control Circuit High P2756 Torque Converter Clutch Pressure Control Solenoid P2757 Torque Converter Clutch Pressure Control Solenoid Control Circuit Performance/Stuck Off P2758 Torque Converter Clutch Pressure Control Solenoid Control Circuit Stuck On P2759 Torque Converter Clutch Pressure Control Solenoid Control Circuit Electrical P2760 Torque Converter Clutch Pressure Control Solenoid Control Circuit Intermittent P2761 Torque Converter Clutch Pressure Control Solenoid Control Circuit Intermittent	P2751	Intermediate Shaft Speed Sensor "C" Circuit No Signal
P2754 Transmission Fluid Cooler Control Circuit Low P2755 Transmission Fluid Cooler Control Circuit High P2756 Torque Converter Clutch Pressure Control Solenoid P2757 Torque Converter Clutch Pressure Control Solenoid Control Circuit Performance/Stuck Off P2758 Torque Converter Clutch Pressure Control Solenoid Control Circuit Stuck On P2759 Torque Converter Clutch Pressure Control Solenoid Control Circuit Electrical P2760 Torque Converter Clutch Pressure Control Solenoid Control Circuit Intermittent	P2754 Transmission Fluid Cooler Control Circuit Low P2755 Transmission Fluid Cooler Control Circuit High P2756 Torque Converter Clutch Pressure Control Solenoid P2757 Torque Converter Clutch Pressure Control Solenoid Control Circuit Performance/Stuck Off P2758 Torque Converter Clutch Pressure Control Solenoid Control Circuit Stuck On P2759 Torque Converter Clutch Pressure Control Solenoid Control Circuit Electrical P2760 Torque Converter Clutch Pressure Control Solenoid Control Circuit Intermittent P2761 Torque Converter Clutch Pressure Control Solenoid Control Circuit Intermittent	P2752	Intermediate Shaft Speed Sensor "C" Circuit Intermittent
P2755 Transmission Fluid Cooler Control Circuit High P2756 Torque Converter Clutch Pressure Control Solenoid  P2757 Torque Converter Clutch Pressure Control Solenoid Control Circuit Performance/Stuck Off P2758 Torque Converter Clutch Pressure Control Solenoid Control Circuit Stuck On P2759 Torque Converter Clutch Pressure Control Solenoid Control Circuit Electrical P2760 Torque Converter Clutch Pressure Control Solenoid Control Circuit Intermittent	P2755 Transmission Fluid Cooler Control Circuit High P2756 Torque Converter Clutch Pressure Control Solenoid  P2757 Torque Converter Clutch Pressure Control Solenoid Control Circuit Performance/Stuck Off  P2758 Torque Converter Clutch Pressure Control Solenoid Control Circuit Stuck On P2759 Torque Converter Clutch Pressure Control Solenoid Control Circuit Electrical P2760 Torque Converter Clutch Pressure Control Solenoid Control Circuit Intermittent P2761 Torque Converter Clutch Pressure Control Solenoid Control Circuit/Open	P2753	Transmission Fluid Cooler Control Circuit/Open
P2756 Torque Converter Clutch Pressure Control Solenoid  P2757 Torque Converter Clutch Pressure Control Solenoid Control Circuit Performance/Stuck Off  P2758 Torque Converter Clutch Pressure Control Solenoid Control Circuit Stuck On P2759 Torque Converter Clutch Pressure Control Solenoid Control Circuit Electrical P2760 Torque Converter Clutch Pressure Control Solenoid Control Circuit Intermittent	P2756 Torque Converter Clutch Pressure Control Solenoid  P2757 Torque Converter Clutch Pressure Control Solenoid Control Circuit Performance/Stuck Off  P2758 Torque Converter Clutch Pressure Control Solenoid Control Circuit Stuck On  P2759 Torque Converter Clutch Pressure Control Solenoid Control Circuit Electrical  P2760 Torque Converter Clutch Pressure Control Solenoid Control Circuit Intermittent  P2761 Torque Converter Clutch Pressure Control Solenoid Control Circuit/Open	P2754	Transmission Fluid Cooler Control Circuit Low
P2757 Torque Converter Clutch Pressure Control Solenoid Control Circuit Performance/Stuck Off  P2758 Torque Converter Clutch Pressure Control Solenoid Control Circuit Stuck On P2759 Torque Converter Clutch Pressure Control Solenoid Control Circuit Electrical P2760 Torque Converter Clutch Pressure Control Solenoid Control Circuit Intermittent	P2757 Torque Converter Clutch Pressure Control Solenoid Control Circuit Performance/Stuck Off  P2758 Torque Converter Clutch Pressure Control Solenoid Control Circuit Stuck On P2759 Torque Converter Clutch Pressure Control Solenoid Control Circuit Electrical P2760 Torque Converter Clutch Pressure Control Solenoid Control Circuit Intermittent P2761 Torque Converter Clutch Pressure Control Solenoid Control Circuit/Open	P2755	Transmission Fluid Cooler Control Circuit High
P2757 Performance/Stuck Off P2758 Torque Converter Clutch Pressure Control Solenoid Control Circuit Stuck On P2759 Torque Converter Clutch Pressure Control Solenoid Control Circuit Electrical P2760 Torque Converter Clutch Pressure Control Solenoid Control Circuit Intermittent	P2757 Performance/Stuck Off  P2758 Torque Converter Clutch Pressure Control Solenoid Control Circuit Stuck On  P2759 Torque Converter Clutch Pressure Control Solenoid Control Circuit Electrical  P2760 Torque Converter Clutch Pressure Control Solenoid Control Circuit Intermittent  P2761 Torque Converter Clutch Pressure Control Solenoid Control Circuit/Open	P2756	Torque Converter Clutch Pressure Control Solenoid
Performance/Stuck Off P2758 Torque Converter Clutch Pressure Control Solenoid Control Circuit Stuck On P2759 Torque Converter Clutch Pressure Control Solenoid Control Circuit Electrical P2760 Torque Converter Clutch Pressure Control Solenoid Control Circuit Intermittent	Performance/Stuck Off P2758 Torque Converter Clutch Pressure Control Solenoid Control Circuit Stuck On P2759 Torque Converter Clutch Pressure Control Solenoid Control Circuit Electrical P2760 Torque Converter Clutch Pressure Control Solenoid Control Circuit Intermittent P2761 Torque Converter Clutch Pressure Control Solenoid Control Circuit/Open	P2757	Torque Converter Clutch Pressure Control Solenoid Control Circuit
P2759 Torque Converter Clutch Pressure Control Solenoid Control Circuit Electrical P2760 Torque Converter Clutch Pressure Control Solenoid Control Circuit Intermittent	P2759 Torque Converter Clutch Pressure Control Solenoid Control Circuit Electrical P2760 Torque Converter Clutch Pressure Control Solenoid Control Circuit Intermittent P2761 Torque Converter Clutch Pressure Control Solenoid Control Circuit/Open		Performance/Stuck Off
P2760 Torque Converter Clutch Pressure Control Solenoid Control Circuit Intermittent	P2760 Torque Converter Clutch Pressure Control Solenoid Control Circuit Intermittent P2761 Torque Converter Clutch Pressure Control Solenoid Control Circuit/Open	P2758	Torque Converter Clutch Pressure Control Solenoid Control Circuit Stuck On
<del>                                     </del>	P2761 Torque Converter Clutch Pressure Control Solenoid Control Circuit/Open	P2759	Torque Converter Clutch Pressure Control Solenoid Control Circuit Electrical
P2761 Torque Converter Clutch Pressure Control Solenoid Control Circuit/Open		P2760	Torque Converter Clutch Pressure Control Solenoid Control Circuit Intermittent
	P2762 Torque Converter Clutch Pressure Control Solenoid Control Circuit	P2761	Torque Converter Clutch Pressure Control Solenoid Control Circuit/Open
P2762 Torque Converter Clutch Pressure Control Solenoid Control Circuit	The state of the s	P2762	Torque Converter Clutch Pressure Control Solenoid Control Circuit

	Range/Performance
P2763	Torque Converter Clutch Pressure Control Solenoid Control Circuit High
P2764	Torque Converter Clutch Pressure Control Solenoid Control Circuit Low
P2765	Input/Turbine Speed Sensor "B" Circuit
P2766	Input/Turbine Speed Sensor "B" Circuit Range/Performance
P2767	Input/Turbine Speed Sensor "B" Circuit No Signal
P2768	Input/Turbine Speed Sensor "B" Circuit Intermittent
P2769	Torque Converter Clutch Circuit Low
P2770	Torque Converter Clutch Circuit High
P2771	Four Wheel Drive (4WD) Low Switch Circuit
P2772	Four Wheel Drive (4WD) Low Switch Circuit Range/Performance
P2773	Four Wheel Drive (4WD) Low Switch Circuit Low
P2774	Four Wheel Drive (4WD) Low Switch Circuit High
P2775	Upshift Switch Circuit Range/Performance
P2776	Upshift Switch Circuit Low
P2777	Upshift Switch Circuit High
P2778	Upshift Switch Circuit Intermittent/Erratic
P2779	Downshift Switch Circuit Range/Performance
P2780	Downshift Switch Circuit Low
P2781	Downshift Switch Circuit High
P2782	Downshift Switch Circuit Intermittent/Erratic
P2783	Torque Converter Temperature Too High
P2784	Input/Turbine Speed Sensor "A"/"B" Correlation
P2785	Clutch Actuator Temperature Too High
P2786	Gear Shift Actuator Temperature Too High
P2787	Clutch Temperature Too High
P2788	Auto Shift Manual Adaptive Learning at Limit
P2789	Clutch "A" Adaptive Learning at Limit
P278A	Kick Down Switch Circuit
P278B	Kick Down Switch Circuit Range/Performance
P278C	Kick Down Switch Circuit Low
P278D	Kick Down Switch Circuit High
P278E	Kick Down Switch Circuit Intermittent/Erratic
P278F	Clutch "B" Adaptive Learning at Limit
P2790	Gate Select Direction Circuit
P2791	Gate Select Direction Circuit Low
P2792	Gate Select Direction Circuit High
P2793	Gear Shift Direction Circuit

P2794	Gear Shift Direction Circuit Low
P2795	Gear Shift Direction Circuit High
P2796	Auxiliary Transmission Fluid Pump Control Circuit/Open
P2797	Auxiliary Transmission Fluid Pump Performance
P2798	Auxiliary Transmission Fluid Pump Control Circuit Low
P2799	Auxiliary Transmission Fluid Pump Control Circuit High
P279A	Transfer Case Gear High Incorrect Ratio
P279B	Transfer Case Gear Low Incorrect Ratio
P279C	Transfer Case Gear Neutral Incorrect Ratio
P279D	Four Wheel Drive (4WD) Range Signal Circuit
P279E	Four Wheel Drive (4WD) Range Signal Circuit Range/Performance
P279F	Four Wheel Drive (4WD) Range Signal Circuit Low
P27A0	Four Wheel Drive (4WD) Range Signal Circuit High
P2800	Transmission Range Sensor "B" Circuit (PRNDL Input)
P2801	Transmission Range Sensor "B" Circuit Range/Performance
P2802	Transmission Range Sensor "B" Circuit Low
P2803	Transmission Range Sensor "B" Circuit High
P2804	Transmission Range Sensor "B" Circuit Intermittent
P2805	Transmission Range Sensor "A"/"B" Correlation
P2806	Transmission Range Sensor Alignment
P2807	Pressure Control Solenoid "G"
P2808	Pressure Control Solenoid "G" Performance/Stuck Off
P2809	Pressure Control Solenoid "G" Stuck On
P280A	Transmission Range Sensor "A" Circuit Not Learned
P280B	Transmission Range Sensor "B" Circuit Not Learned
P2810	Pressure Control Solenoid "G" Electrical
P2811	Pressure Control Solenoid "G" Intermittent
P2812	Pressure Control Solenoid "G" Control Circuit/Open
P2813	Pressure Control Solenoid "G" Control Circuit Range/Performance
P2814	Pressure Control Solenoid "G" Control Circuit Low
P2815	Pressure Control Solenoid "G" Control Circuit High
P2816	Pressure Control Solenoid "H"
P2817	Pressure Control Solenoid "H" Performance/Stuck Off
P2818	Pressure Control Solenoid "H" Stuck On
P2819	Pressure Control Solenoid "H" Electrical
P281A	Pressure Control Solenoid "H" Intermittent
P281B	Pressure Control Solenoid "H" Control Circuit/Open
P281C	Pressure Control Solenoid "H" Control Circuit Range/Performance

P281D	Pressure Control Solenoid "H" Control Circuit Low
P281E	Pressure Control Solenoid "H" Control Circuit High
P281F	Pressure Control Solenoid "J"
P2820	Pressure Control Solenoid "J" Performance/Stuck Off
P2821	Pressure Control Solenoid "J" Stuck On
P2822	Pressure Control Solenoid "J" Electrical
P2823	Pressure Control Solenoid "J" Intermittent
P2824	Pressure Control Solenoid "J" Control Circuit/Open
P2825	Pressure Control Solenoid "J" Control Circuit Range/Performance
P2826	Pressure Control Solenoid "J" Control Circuit Low
P2827	Pressure Control Solenoid "J" Control Circuit High
P2828	Pressure Control Solenoid "K"
P2829	Pressure Control Solenoid "K" Performance/Stuck Off
P282A	Pressure Control Solenoid "K" Stuck On
P282B	Pressure Control Solenoid "K" Electrical
P282C	Pressure Control Solenoid "K" Intermittent
P282D	Pressure Control Solenoid "K" Control Circuit/Open
P282E	Pressure Control Solenoid "K" Control Circuit Range/Performance
P282F	Pressure Control Solenoid "K" Control Circuit Low
P2830	Pressure Control Solenoid "K" Control Circuit High
P2831	Shift Fork "A" Position Circuit
P2832	Shift Fork "A" Position Circuit Range/Performance
P2833	Shift Fork "A" Position Circuit Low
P2834	Shift Fork "A" Position Circuit High
P2835	Shift Fork "A" Position Circuit Intermittent
P2836	Shift Fork "B" Position Circuit
P2837	Shift Fork "B" Position Circuit Range/Performance
P2838	Shift Fork "B" Position Circuit Low
P2839	Shift Fork "B" Position Circuit High
P283A	Shift Fork "B" Position Circuit Intermittent
P283B	Shift Fork "C" Position Circuit
P283C	Shift Fork "C" Position Circuit Range/Performance
P283D	Shift Fork "C" Position Circuit Low
P283E	Shift Fork "C" Position Circuit High
P283F	Shift Fork "C" Position Circuit Intermittent
P2840	Shift Fork "D" Position Circuit
P2841	Shift Fork "D" Position Circuit Range/Performance
P2842	Shift Fork "D" Position Circuit Low

P2843	Shift Fork "D" Position Circuit High
P2844	Shift Fork "D" Position Circuit Intermittent
P2845	Shift Fork "A" Position Sensor Incorrect Neutral Position Indicated
P2846	Shift Fork "B" Position Sensor Incorrect Neutral Position Indicated
P2847	Shift Fork "C" Position Sensor Incorrect Neutral Position Indicated
P2848	Shift Fork "D" Position Sensor Incorrect Neutral Position Indicated
P2849	Shift Fork "A" Stuck
P284A	Shift Fork "B" Stuck
P284B	Shift Fork "C" Stuck
P284C	Shift Fork "D" Stuck
P284D	Shift Fork "A" Unrequested Movement
P284E	Shift Fork "B" Unrequested Movement
P284F	Shift Fork "C" Unrequested Movement
P2850	Shift Fork "D" Unrequested Movement
P2851	Shift Fork Position Sensor "A"/"B" Correlation
P2852	Shift Fork Position Sensor "C"/"D" Correlation
P2853	Clutch "A" Pressure Discharge Performance
P2854	Clutch "B" Pressure Discharge Performance
P2855	Clutch "A" Pressure Charge Performance
P2856	Clutch "B" Pressure Charge Performance
P2857	Clutch "A" Pressure Engagement Performance
P2858	Clutch "B" Pressure Engagement Performance
P2859	Clutch "A" Pressure Disengagement Performance
P285A	Clutch "B" Pressure Disengagement Performance
P2A00	O2 Sensor Circuit Range/Performance Bank 1 Sensor 1
P2A01	O2 Sensor Circuit Range/Performance Bank 1 Sensor 2
P2A02	O2 Sensor Circuit Range/Performance Bank 1 Sensor 3
P2A03	O2 Sensor Circuit Range/Performance Bank 2 Sensor 1
P2A04	O2 Sensor Circuit Range/Performance Bank 2 Sensor 2
P2A05	O2 Sensor Circuit Range/Performance Bank 2 Sensor 3
P2A06	O2 Sensor Negative Voltage Bank 1 Sensor 1
P2A07	O2 Sensor Negative Voltage Bank 1 Sensor 2
P2A08	O2 Sensor Negative Voltage Bank 1 Sensor 3
P2A09	O2 Sensor Negative Voltage Bank 2 Sensor 1
P2A10	O2 Sensor Negative Voltage Bank 2 Sensor 2
P2A11	O2 Sensor Negative Voltage Bank 2 Sensor 3
P2BA7	NOx Exceedence - Empty Reagent Tank
P2BA8	NOx Exceedence - Interruption of Reagent Dosing Activity

P2BA9	NOx Exceedence - Insufficient Reagent Quality
P2BAA	NOx Exceedence - Low Reagent Consumption
P2BAB	NOx Exceedence - Incorrect EGR Flow
P2BAC	NOx Exceedence - Deactivation of EGR
P2BAD	NOx Exceedence - Root Cause Unknown
P2BAE	NOx Exceedence - NOx control monitoring system
P3000	Manufacturer Controlled DTC
P3100	Manufacturer Controlled DTC
P3200	Manufacturer Controlled DTC
P3300	Manufacturer Controlled DTC
P3400	Cylinder Deactivation System Bank 1
P3401	Cylinder 1 Deactivation/Intake Valve Control Circuit/Open
P3402	Cylinder 1 Deactivation/Intake Valve Control Circuit Performance
P3403	Cylinder 1 Deactivation/Intake Valve Control Circuit Low
P3404	Cylinder 1 Deactivation/Intake Valve Control Circuit High
P3405	Cylinder 1 Exhaust Valve Control Circuit/Open
P3406	Cylinder 1 Exhaust Valve Control Circuit Performance
P3407	Cylinder 1 Exhaust Valve Control Circuit Low
P3408	Cylinder 1 Exhaust Valve Control Circuit High
P3409	Cylinder 2 Deactivation/Intake Valve Control Circuit/Open
P3410	Cylinder 2 Deactivation/Intake Valve Control Circuit Performance
P3411	Cylinder 2 Deactivation/Intake Valve Control Circuit Low
P3412	Cylinder 2 Deactivation/Intake Valve Control Circuit High
P3413	Cylinder 2 Exhaust Valve Control Circuit/Open
P3414	Cylinder 2 Exhaust Valve Control Circuit Performance
P3415	Cylinder 2 Exhaust Valve Control Circuit Low
P3416	Cylinder 2 Exhaust Valve Control Circuit High
P3417	Cylinder 3 Deactivation/Intake Valve Control Circuit/Open
P3418	Cylinder 3 Deactivation/Intake Valve Control Circuit Performance
P3419	Cylinder 3 Deactivation/Intake Valve Control Circuit Low
P3420	Cylinder 3 Deactivation/Intake Valve Control Circuit High
P3421	Cylinder 3 Exhaust Valve Control Circuit/Open
P3422	Cylinder 3 Exhaust Valve Control Circuit Performance
P3423	Cylinder 3 Exhaust Valve Control Circuit Low
P3424	Cylinder 3 Exhaust Valve Control Circuit High
P3425	Cylinder 4 Deactivation/Intake Valve Control Circuit/Open
P3426	Cylinder 4 Deactivation/Intake Valve Control Circuit Performance
P3427	Cylinder 4 Deactivation/Intake Valve Control Circuit Low

P3428	Cylinder 4 Deactivation/Intake Valve Control Circuit High
P3429	Cylinder 4 Exhaust Valve Control Circuit/Open
P3430	Cylinder 4 Exhaust Valve Control Circuit Performance
P3431	Cylinder 4 Exhaust Valve Control Circuit Low
P3432	Cylinder 4 Exhaust Valve Control Circuit High
P3433	Cylinder 5 Deactivation/Intake Valve Control Circuit/Open
P3434	Cylinder 5 Deactivation/Intake Valve Control Circuit Performance
P3435	Cylinder 5 Deactivation/Intake Valve Control Circuit Low
P3436	Cylinder 5 Deactivation/Intake Valve Control Circuit High
P3437	Cylinder 5 Exhaust Valve Control Circuit/Open
P3438	Cylinder 5 Exhaust Valve Control Circuit Performance
P3439	Cylinder 5 Exhaust Valve Control Circuit Low
P3440	Cylinder 5 Exhaust Valve Control Circuit High
P3441	Cylinder 6 Deactivation/Intake Valve Control Circuit/Open
P3442	Cylinder 6 Deactivation/Intake Valve Control Circuit Performance
P3443	Cylinder 6 Deactivation/Intake Valve Control Circuit Low
P3444	Cylinder 6 Deactivation/Intake Valve Control Circuit High
P3445	Cylinder 6 Exhaust Valve Control Circuit/Open
P3446	Cylinder 6 Exhaust Valve Control Circuit Performance
P3447	Cylinder 6 Exhaust Valve Control Circuit Low
P3448	Cylinder 6 Exhaust Valve Control Circuit High
P3449	Cylinder 7 Deactivation/Intake Valve Control Circuit/Open
P3450	Cylinder 7 Deactivation/Intake Valve Control Circuit Performance
P3451	Cylinder 7 Deactivation/Intake Valve Control Circuit Low
P3452	Cylinder 7 Deactivation/Intake Valve Control Circuit High
P3453	Cylinder 7 Exhaust Valve Control Circuit/Open
P3454	Cylinder 7 Exhaust Valve Control Circuit Performance
P3455	Cylinder 7 Exhaust Valve Control Circuit Low
P3456	Cylinder 7 Exhaust Valve Control Circuit High
P3457	Cylinder 8 Deactivation/Intake Valve Control Circuit/Open
P3458	Cylinder 8 Deactivation/Intake Valve Control Circuit Performance
P3459	Cylinder 8 Deactivation/Intake Valve Control Circuit Low
P3460	Cylinder 8 Deactivation/Intake Valve Control Circuit High
P3461	Cylinder 8 Exhaust Valve Control Circuit/Open
P3462	Cylinder 8 Exhaust Valve Control Circuit Performance
P3463	Cylinder 8 Exhaust Valve Control Circuit Low
P3464	Cylinder 8 Exhaust Valve Control Circuit High
P3465	Cylinder 9 Deactivation/Intake Valve Control Circuit/Open
. 0.00	, .

P3466	Cylinder 9 Deactivation/Intake Valve Control Circuit Performance
P3467	Cylinder 9 Deactivation/Intake Valve Control Circuit Low
P3468	Cylinder 9 Deactivation/Intake Valve Control Circuit High
P3469	Cylinder 9 Exhaust Valve Control Circuit/Open
P3470	Cylinder 9 Exhaust Valve Control Circuit Performance
P3471	Cylinder 9 Exhaust Valve Control Circuit Low
P3472	Cylinder 9 Exhaust Valve Control Circuit High
P3473	Cylinder 10 Deactivation/Intake Valve Control Circuit/Open
P3474	Cylinder 10 Deactivation/Intake Valve Control Circuit Performance
P3475	Cylinder 10 Deactivation/Intake Valve Control Circuit Low
P3476	Cylinder 10 Deactivation/Intake Valve Control Circuit High
P3477	Cylinder 10 Exhaust Valve Control Circuit/Open
P3478	Cylinder 10 Exhaust Valve Control Circuit Performance
P3479	Cylinder 10 Exhaust Valve Control Circuit Low
P3480	Cylinder 10 Exhaust Valve Control Circuit High
P3481	Cylinder 11 Deactivation/Intake Valve Control Circuit/Open
P3482	Cylinder 11 Deactivation/Intake Valve Control Circuit Performance
P3483	Cylinder 11 Deactivation/Intake Valve Control Circuit Low
P3484	Cylinder 11 Deactivation/Intake Valve Control Circuit High
P3485	Cylinder 11 Exhaust Valve Control Circuit/Open
P3486	Cylinder 11 Exhaust Valve Control Circuit Performance
P3487	Cylinder 11 Exhaust Valve Control Circuit Low
P3488	Cylinder 11 Exhaust Valve Control Circuit High
P3489	Cylinder 12 Deactivation/Intake Valve Control Circuit/Open
P3490	Cylinder 12 Deactivation/Intake Valve Control Circuit Performance
P3491	Cylinder 12 Deactivation/Intake Valve Control Circuit Low
P3492	Cylinder 12 Deactivation/Intake Valve Control Circuit High
P3493	Cylinder 12 Exhaust Valve Control Circuit/Open
P3494	Cylinder 12 Exhaust Valve Control Circuit Performance
P3495	Cylinder 12 Exhaust Valve Control Circuit Low
P3496	Cylinder 12 Exhaust Valve Control Circuit High
P3497	Cylinder Deactivation System Bank 2
U0001	High Speed CAN Communication Bus
U0002	High Speed CAN Communication Bus Performance
U0003	High Speed CAN Communication Bus (+) Open
U0004	High Speed CAN Communication Bus (+) Low
1	High Connection (CAN Connection Configuration Days (a) High
U0005	High Speed CAN Communication Bus (+) High

U0007	High Speed CAN Communication Bus (-) Low
U0008	High Speed CAN Communication Bus (-) High
U0009	High Speed CAN Communication Bus (-) shorted to Bus (+)
U0010	Medium Speed CAN Communication Bus
U0011	Medium Speed CAN Communication Bus Performance
U0012	Medium Speed CAN Communication Bus (+) Open
U0013	Medium Speed CAN Communication Bus (+) Low
U0014	Medium Speed CAN Communication Bus (+) High
U0015	Medium Speed CAN Communication Bus (-) Open
U0016	Medium Speed CAN Communication Bus (-) Low
U0017	Medium Speed CAN Communication Bus (-) High
U0018	Medium Speed CAN Communication Bus (-) shorted to Bus (+)
U0019	Low Speed CAN Communication Bus
U0020	Low Speed CAN Communication Bus Performance
U0021	Low Speed CAN Communication Bus (+) Open
U0022	Low Speed CAN Communication Bus (+) Low
U0023	Low Speed CAN Communication Bus (+) High
U0024	Low Speed CAN Communication Bus (-) Open
U0025	Low Speed CAN Communication Bus (-) Low
U0026	Low Speed CAN Communication Bus (-) High
U0027	Low Speed CAN Communication Bus (-) shorted to Bus (+)
U0028	Vehicle Communication Bus A
U0029	Vehicle Communication Bus A Performance
U0030	Vehicle Communication Bus A (+) Open
U0031	Vehicle Communication Bus A (+) Low
U0032	Vehicle Communication Bus A (+) High
U0033	Vehicle Communication Bus A (-) Open
U0034	Vehicle Communication Bus A (-) Low
U0035	Vehicle Communication Bus A (-) High
U0036	Vehicle Communication Bus A (-) shorted to Bus A (+)
U0037	Vehicle Communication Bus B
U0038	Vehicle Communication Bus B Performance
U0039	Vehicle Communication Bus B (+) Open
U0040	Vehicle Communication Bus B (+) Low
U0041	Vehicle Communication Bus B (+) High
U0042	Vehicle Communication Bus B (-) Open
U0043	Vehicle Communication Bus B (-) Low
U0044	Vehicle Communication Bus B (-) High

U0045	Vehicle Communication Bus B (-) shorted to Bus B (+)
U0046	Vehicle Communication Bus C
U0047	Vehicle Communication Bus C Performance
U0048	Vehicle Communication Bus C (+) Open
U0049	Vehicle Communication Bus C (+) Low
U0050	Vehicle Communication Bus C (+) High
U0051	Vehicle Communication Bus C (-) Open
U0052	Vehicle Communication Bus C (-) Low
U0053	Vehicle Communication Bus C (-) High
U0054	Vehicle Communication Bus C (-) shorted to Bus C (+)
U0055	Vehicle Communication Bus D
U0056	Vehicle Communication Bus D Performance
U0057	Vehicle Communication Bus D (+) Open
U0058	Vehicle Communication Bus D (+) Low
U0059	Vehicle Communication Bus D (+) High
U0060	Vehicle Communication Bus D (-) Open
U0061	Vehicle Communication Bus D (-) Low
U0062	Vehicle Communication Bus D (-) High
U0063	Vehicle Communication Bus D (-) shorted to Bus D (+)
U0064	Vehicle Communication Bus E
U0065	Vehicle Communication Bus E Performance
U0066	Vehicle Communication Bus E (+) Open
U0067	Vehicle Communication Bus E (+) Low
U0068	Vehicle Communication Bus E (+) High
U0069	Vehicle Communication Bus E (-) Open
U0070	Vehicle Communication Bus E (-) Low
U0071	Vehicle Communication Bus E (-) High
U0072	Vehicle Communication Bus E (-) shorted to Bus E (+)
U0073	Control Module Communication Bus "A" Off
U0074	Control Module Communication Bus "B" Off
U0100	Lost Communication With ECM/PCM "A"
U0101	Lost Communication with TCM
U0102	Lost Communication with Transfer Case Control Module
U0103	Lost Communication With Gear Shift Control Module "A"
U0104	Lost Communication With Cruise Control Module
U0105	Lost Communication With Fuel Injector Control Module
U0106	Lost Communication With Glow Plug Control Module
U0107	Lost Communication With Throttle Actuator Control Module

U0108	Lost Communication With Alternative Fuel Control Module
U0109	Lost Communication With Fuel Pump Control Module
U010A	Lost Communication With Exhaust Gas Recirculation Control Module "A"
U010B	Lost Communication With Exhaust Gas Recirculation Control Module "B"
U010C	Lost Communication With Turbocharger/Supercharger Control Module "A"
U010D	Lost Communication With Turbocharger/Supercharger Control Module "B"
U010E	Lost Communication With Reductant Control Module
U010F	Lost Communication With Air Conditioning Control Module
U0110	Lost Communication With Drive Motor Control Module "A"
U0111	Lost Communication With Battery Energy Control Module "A"
U0112	Lost Communication With Battery Energy Control Module "B"
U0113	Lost Communication With Emissions Critical Control Information
U0114	Lost Communication With Four-Wheel Drive Clutch Control Module
U0115	Lost Communication With ECM/PCM "B"
U0116	Lost Communication With Coolant Temperature Control Module
U0117	Lost Communication With PTO Control Module
U0118	Lost Communication With Fuel Additive Control Module
U0119	Lost Communication With Fuel Cell Control Module
U011A	Lost Communication With Exhaust Gas Sensor Module
U011B	Lost Communication With Rocker Arm Control Module "A"
U011C	Lost Communication With Rocker Arm Control Module "B"
U011D	Lost Communication With All Wheel Drive Control Module
U0120	Lost Communication With Starter / Generator Control Module
U0121	Lost Communication With Anti-Lock Brake System (ABS) Control Module
U0122	Lost Communication With Vehicle Dynamics Control Module
U0123	Lost Communication With Yaw Rate Sensor Module
U0124	Lost Communication With Lateral Acceleration Sensor Module
U0125	Lost Communication With Multi-axis Acceleration Sensor Module
U0126	Lost Communication With Steering Angle Sensor Module
U0127	Lost Communication With Tire Pressure Monitor Module
U0128	Lost Communication With Park Brake Control Module
U0129	Lost Communication With Brake System Control Module
U0130	Lost Communication With Steering Effort Control Module
U0131	Lost Communication With Power Steering Control Module
U0132	Lost Communication With Suspension Control Module "A"
U0133	Lost Communication With Active Roll Control Module
U0134	Lost Communication With Power Steering Control Module Rear
U0135	Lost Communication With Differential Control Module Front

U0136	Lost Communication With Differential Control Module Rear
U0137	Lost Communication With Trailer Brake Control Module
U0138	Lost Communication With All Terrain Control Module
U0139	Lost Communication With Suspension Control Module "B"
U0140	Lost Communication With Body Control Module
U0141	Lost Communication With Body Control Module "A"
U0142	Lost Communication With Body Control Module "B"
U0143	Lost Communication With Body Control Module "C"
U0144	Lost Communication With Body Control Module "D"
U0145	Lost Communication With Body Control Module "E"
U0146	Lost Communication With Gateway "A"
U0147	Lost Communication With Gateway "B"
U0148	Lost Communication With Gateway "C"
U0149	Lost Communication With Gateway "D"
U0150	Lost Communication With Gateway "E"
U0151	Lost Communication With Restraints Control Module
U0152	Lost Communication With Side Restraints Control Module Left
U0153	Lost Communication With Side Restraints Control Module Right
U0154	Lost Communication With Restraints Occupant Classification System Module
U0155	Lost Communication With Instrument Panel Cluster (IPC) Control Module
U0156	Lost Communication With Information Center "A"
U0157	Lost Communication With Information Center "B"
U0158	Lost Communication With Head Up Display
U0159	Lost Communication With Parking Assist Control Module "A"
U0160	Lost Communication With Audible Alert Control Module
U0161	Lost Communication With Compass Module
U0162	Lost Communication With Navigation Display Module
U0163	Lost Communication With Navigation Control Module
U0164	Lost Communication With HVAC Control Module
U0165	Lost Communication With HVAC Control Module Rear
U0166	Lost Communication With Auxiliary Heater Control Module
U0167	Lost Communication With Vehicle Immobilizer Control Module
U0168	Lost Communication With Vehicle Security Control Module
U0169	Lost Communication With Sunroof Control Module
U016A	Lost Communication With Global Positioning System Module
U0170	Lost Communication With "Restraints System Sensor A"
U0171	Lost Communication With "Restraints System Sensor B"
U0172	Lost Communication With "Restraints System Sensor C"

U0173	Lost Communication With "Restraints System Sensor D"
U0174	Lost Communication With "Restraints System Sensor E"
U0175	Lost Communication With "Restraints System Sensor F"
U0176	Lost Communication With "Restraints System Sensor G"
U0177	Lost Communication With "Restraints System Sensor H"
U0178	Lost Communication With "Restraints System Sensor I"
U0179	Lost Communication With "Restraints System Sensor J"
U017A	Lost Communication With "Restraints System Sensor K"
U017B	Lost Communication With "Restraints System Sensor L"
U017C	Lost Communication With "Restraints System Sensor M"
U017D	Lost Communication With "Restraints System Sensor N"
U017E	Lost Communication With Seatbelt Pretensioner Module "A"
U017F	Lost Communication With Seatbelt Pretensioner Module "B"
U0180	Lost Communication With Automatic Lighting Control Module
U0181	Lost Communication With Headlamp Leveling Control Module
U0182	Lost Communication With Lighting Control Module Front
U0183	Lost Communication With Lighting Control Module Rear "A"
U0184	Lost Communication With Radio
U0185	Lost Communication With Antenna Control Module
U0186	Lost Communication With Audio Amplifier "A"
U0187	Lost Communication With Digital Disc Player/Changer Module "A"
U0188	Lost Communication With Digital Disc Player/Changer Module "B"
U0189	Lost Communication With Digital Disc Player/Changer Module "C"
U0190	Lost Communication With Digital Disc Player/Changer Module "D"
U0191	Lost Communication With Television
U0192	Lost Communication With Personal Computer
U0193	Lost Communication With "Digital Audio Control Module A"
U0194	Lost Communication With "Digital Audio Control Module B"
U0195	Lost Communication With Subscription Entertainment Receiver Module
U0196	Lost Communication With Entertainment Control Module Rear "A"
U0197	Lost Communication With Telephone Control Module
U0198	Lost Communication With Telematic Control Module
U0199	Lost Communication With "Door Control Module A"
U0200	Lost Communication With "Door Control Module B"
U0201	Lost Communication With "Door Control Module C"
U0202	Lost Communication With "Door Control Module D"
U0203	Lost Communication With "Door Control Module E"
U0204	Lost Communication With "Door Control Module F"

U0205         Lost Communication With Folding Top Control Module           U0206         Lost Communication With Folding Top Control Module           U0207         Lost Communication With With Seat Control Module A"           U0208         Lost Communication With "Seat Control Module B"           U0210         Lost Communication With "Seat Control Module C"           U0211         Lost Communication With "Seat Control Module D"           U0212         Lost Communication With Steering Column Control Module           U0213         Lost Communication With Steering Column Control Module           U0214         Lost Communication With With Control Module           U0215         Lost Communication With With Control Module           U0216         Lost Communication With "Door Switch A"           U0217         Lost Communication With "Door Switch B"           U0218         Lost Communication With "Door Switch C"           U0219         Lost Communication With "Door Switch E"           U0210         Lost Communication With "Door Switch E"           U0221         Lost Communication With "Door Switch B"           U0222         Lost Communication With "Door Window Motor A"           U0223         Lost Communication With "Door Window Motor B"           U0224         Lost Communication With "Door Window Motor B"           U0225         Lost		
U0207 Lost Communication With Moveable Roof Control Module U0208 Lost Communication With "Seat Control Module A" U0209 Lost Communication With "Seat Control Module B" U0210 Lost Communication With "Seat Control Module C" U0211 Lost Communication With "Seat Control Module D" U0212 Lost Communication With Steering Column Control Module U0213 Lost Communication With Mirror Control Module U0214 Lost Communication With Mirror Control Module U0215 Lost Communication With "Door Switch A" U0216 Lost Communication With "Door Switch B" U0217 Lost Communication With "Door Switch B" U0218 Lost Communication With "Door Switch D" U0219 Lost Communication With "Door Switch B" U0210 Lost Communication With "Door Switch B" U0221 Lost Communication With "Door Switch F" U0222 Lost Communication With "Door Switch G" U0223 Lost Communication With "Door Switch G" U0224 Lost Communication With "Door Window Motor A" U0225 Lost Communication With "Door Window Motor B" U0226 Lost Communication With "Door Window Motor B" U0227 Lost Communication With "Door Window Motor C" U0228 Lost Communication With "Door Window Motor C" U0229 Lost Communication With "Door Window Motor F" U0230 Lost Communication With "Bear Gate Module U0231 Lost Communication With Rear Gate Module U0232 Lost Communication With Rear Gate Module U0233 Lost Communication With Side Obstacle Detection Control Module Right U0234 Lost Communication With Side Obstacle Detection Control Module Right U0235 Lost Communication With Side Obstacle Detection Control Module Right U0236 Lost Communication With Column Lock Module U0237 Lost Communication With Column Lock Module U0238 Lost Communication With Digital Audio Control Module C" U0238 Lost Communication With "Digital Audio Control Module "A" U0239 Lost Communication With	U0205	Lost Communication With "Door Control Module G"
U0208         Lost Communication With "Seat Control Module A"           U0209         Lost Communication With "Seat Control Module C"           U0210         Lost Communication With "Seat Control Module C"           U0211         Lost Communication With "Seat Control Module D"           U0212         Lost Communication With Steering Column Control Module           U0213         Lost Communication With Mirror Control Module           U0214         Lost Communication With "Door Switch A"           U0215         Lost Communication With "Door Switch B"           U0216         Lost Communication With "Door Switch B"           U0217         Lost Communication With "Door Switch D"           U0218         Lost Communication With "Door Switch E"           U0219         Lost Communication With "Door Switch F"           U0210         Lost Communication With "Door Switch G"           U0221         Lost Communication With "Door Window Motor A"           U0222         Lost Communication With "Door Window Motor B"           U0223         Lost Communication With "Door Window Motor E"           U0224         Lost Communication With "Door Window Motor E"           U0225         Lost Communication With "Door Window Motor E"           U0226         Lost Communication With "Door Window Motor E"           U0227         Lost Communication With Rear G	U0206	Lost Communication With Folding Top Control Module
U0209 Lost Communication With "Seat Control Module B"  U0210 Lost Communication With "Seat Control Module C"  U0211 Lost Communication With "Seat Control Module D"  U0212 Lost Communication With Steering Column Control Module  U0213 Lost Communication With Mirror Control Module  U0214 Lost Communication With Remote Function Actuation  U0215 Lost Communication With "Door Switch A"  U0216 Lost Communication With "Door Switch B"  U0217 Lost Communication With "Door Switch B"  U0218 Lost Communication With "Door Switch D"  U0219 Lost Communication With "Door Switch E"  U0220 Lost Communication With "Door Switch F"  U0221 Lost Communication With "Door Switch G"  U0222 Lost Communication With "Door Switch G"  U0223 Lost Communication With "Door Window Motor A"  U0224 Lost Communication With "Door Window Motor B"  U0225 Lost Communication With "Door Window Motor B"  U0226 Lost Communication With "Door Window Motor B"  U0227 Lost Communication With "Door Window Motor F"  U0228 Lost Communication With "Door Window Motor F"  U0229 Lost Communication With "Door Window Motor F"  U0220 Lost Communication With "Door Window Motor B"  U0221 Lost Communication With "Door Window Motor B"  U0222 Lost Communication With "Door Window Motor B"  U0223 Lost Communication With "Door Window Motor B"  U0224 Lost Communication With "Door Window Motor B"  U0225 Lost Communication With "Door Window Motor B"  U0226 Lost Communication With "Door Window Motor B"  U0227 Lost Communication With "Door Window Motor B"  U0228 Lost Communication With "Boor Window Motor B"  U0230 Lost Communication With "Boor Window Motor B"  U0231 Lost Communication With "Door Window Motor B"  U0232 Lost Communication With "Door Window Motor B"  U0233 Lost Communication With "Door Window Motor B"  U0234 Lost Communication With Side Obstacle Detection Control Module Right  U0235 Lost Communication With Column Lock Module  U0236 Lost Communication With Column Lock Module  U0237 Lost Communication With "Digital Audio Control Module D"  U0238 Lost Communication With Ent	U0207	Lost Communication With Moveable Roof Control Module
U0210 Lost Communication With "Seat Control Module C" U0211 Lost Communication With Steering Column Control Module U0212 Lost Communication With Steering Column Control Module U0213 Lost Communication With Remote Function Actuation U0214 Lost Communication With "Door Switch A" U0215 Lost Communication With "Door Switch A" U0216 Lost Communication With "Door Switch B" U0217 Lost Communication With "Door Switch B" U0218 Lost Communication With "Door Switch D" U0219 Lost Communication With "Door Switch D" U0219 Lost Communication With "Door Switch F" U0220 Lost Communication With "Door Switch F" U0221 Lost Communication With "Door Switch G" U0222 Lost Communication With "Door Window Motor A" U0223 Lost Communication With "Door Window Motor B" U0224 Lost Communication With "Door Window Motor C" U0225 Lost Communication With "Door Window Motor F" U0226 Lost Communication With "Door Window Motor F" U0227 Lost Communication With "Door Window Motor G" U0228 Lost Communication With "Door Window Motor G" U0229 Lost Communication With "Door Window Motor G" U0229 Lost Communication With "Door Window Motor G" U0229 Lost Communication With "Door Window Motor G" U0230 Lost Communication With "Boor Window Motor G" U0231 Lost Communication With "Boor Window Motor G" U0232 Lost Communication With Rear Gate Module U0231 Lost Communication With Rear Gate Module U0232 Lost Communication With Rain Sensing Module U0233 Lost Communication With Side Obstacle Detection Control Module Right U0234 Lost Communication With Side Obstacle Detection Control Module Right U0235 Lost Communication With Cruise Control Front Distance Range Sensor Single Sensor or Center U0236 Lost Communication With Column Lock Module U0237 Lost Communication With Column Lock Module U0238 Lost Communication With Pigital Audio Control Module C" U0238 Lost Communication With Fingital Audio Control Module C" U0239 Lost Communication With Entrapment Control Module "A"	U0208	Lost Communication With "Seat Control Module A"
U0211         Lost Communication With "Seat Control Module D"           U0212         Lost Communication With Steering Column Control Module           U0213         Lost Communication With Mirror Control Module           U0214         Lost Communication With Remote Function Actuation           U0215         Lost Communication With "Door Switch A"           U0216         Lost Communication With "Door Switch B"           U0217         Lost Communication With "Door Switch C"           U0218         Lost Communication With "Door Switch C"           U0219         Lost Communication With "Door Switch E"           U0210         Lost Communication With "Door Switch F"           U0221         Lost Communication With "Door Switch G"           U0222         Lost Communication With "Door Window Motor A"           U0223         Lost Communication With "Door Window Motor B"           U0224         Lost Communication With "Door Window Motor C"           U0225         Lost Communication With "Door Window Motor F"           U0226         Lost Communication With "Door Window Motor F"           U0227         Lost Communication With "Door Window Motor G"           U0228         Lost Communication With Rear Gate Module           U0230         Lost Communication With Rear Gate Module           U0231         Lost Communication With Side Obstacle Dete	U0209	Lost Communication With "Seat Control Module B"
U0212         Lost Communication With Steering Column Control Module           U0213         Lost Communication With Mirror Control Module           U0214         Lost Communication With Remote Function Actuation           U0215         Lost Communication With "Door Switch A"           U0216         Lost Communication With "Door Switch B"           U0217         Lost Communication With "Door Switch C"           U0218         Lost Communication With "Door Switch D"           U0219         Lost Communication With "Door Switch F"           U0220         Lost Communication With "Door Switch G"           U0221         Lost Communication With "Door Window Motor A"           U0222         Lost Communication With "Door Window Motor B"           U0223         Lost Communication With "Door Window Motor C"           U0224         Lost Communication With "Door Window Motor D"           U0225         Lost Communication With "Door Window Motor F"           U0226         Lost Communication With "Door Window Motor F"           U0227         Lost Communication With Heated Steering Wheel Module           U0230         Lost Communication With Rear Gate Module           U0231         Lost Communication With Rear Gate Module           U0232         Lost Communication With Rear Gate Detection Control Module Right           U0233         Lost Communi	U0210	Lost Communication With "Seat Control Module C"
U0213 Lost Communication With Mirror Control Module U0214 Lost Communication With Remote Function Actuation U0215 Lost Communication With "Door Switch A" U0216 Lost Communication With "Door Switch B" U0217 Lost Communication With "Door Switch D" U0218 Lost Communication With "Door Switch D" U0219 Lost Communication With "Door Switch E" U0220 Lost Communication With "Door Switch F" U0221 Lost Communication With "Door Switch G" U0222 Lost Communication With "Door Switch G" U0223 Lost Communication With "Door Window Motor A" U0224 Lost Communication With "Door Window Motor B" U0225 Lost Communication With "Door Window Motor C" U0226 Lost Communication With "Door Window Motor D" U0226 Lost Communication With "Door Window Motor F" U0227 Lost Communication With "Door Window Motor F" U0228 Lost Communication With "Door Window Motor F" U0229 Lost Communication With "Door Window Motor G" U0230 Lost Communication With "Boor Window Motor G" U0231 Lost Communication With Heated Steering Wheel Module U0230 Lost Communication With Rear Gate Module U0231 Lost Communication With Rain Sensing Module U0232 Lost Communication With Rain Sensing Module U0233 Lost Communication With Side Obstacle Detection Control Module Right U0234 Lost Communication With Convenience Recall Module U0235 Lost Communication With Convenience Recall Module U0236 Lost Communication With Convenience Recall Module U0237 Lost Communication With Column Lock Module U0238 Lost Communication With Column Lock Module U0239 Lost Communication With "Digital Audio Control Module C" U0238 Lost Communication With Entrapment Control Module D" U0239 Lost Communication With Inage Processing Module "A" U0230 Lost Communication With Inage Processing Module "A"	U0211	Lost Communication With "Seat Control Module D"
U0214 Lost Communication With Remote Function Actuation U0215 Lost Communication With "Door Switch A" U0216 Lost Communication With "Door Switch B" U0217 Lost Communication With "Door Switch C" U0218 Lost Communication With "Door Switch D" U0219 Lost Communication With "Door Switch E" U0220 Lost Communication With "Door Switch F" U0221 Lost Communication With "Door Switch G" U0222 Lost Communication With "Door Window Motor A" U0223 Lost Communication With "Door Window Motor B" U0224 Lost Communication With "Door Window Motor C" U0225 Lost Communication With "Door Window Motor D" U0226 Lost Communication With "Door Window Motor D" U0227 Lost Communication With "Door Window Motor F" U0228 Lost Communication With "Door Window Motor F" U0229 Lost Communication With "Door Window Motor G" U0220 Lost Communication With "Door Window Motor G" U0221 Lost Communication With "Door Window Motor G" U0222 Lost Communication With "Door Window Motor G" U0223 Lost Communication With Heated Steering Wheel Module U0230 Lost Communication With Rear Gate Module U0231 Lost Communication With Rear Gate Module U0232 Lost Communication With Side Obstacle Detection Control Module Left U0233 Lost Communication With Side Obstacle Detection Control Module Right U0234 Lost Communication With Cruise Control Front Distance Range Sensor Single Sensor or Center U0236 Lost Communication With Cruise Control Front Distance Range Sensor Single Sensor or Center U0237 Lost Communication With Column Lock Module U0238 Lost Communication With Column Lock Module U0239 Lost Communication With Digital Audio Control Module C" U0238 Lost Communication With Entrapment Control Module "A" U0239 Lost Communication With Inage Processing Module "A"	U0212	Lost Communication With Steering Column Control Module
U0215 Lost Communication With "Door Switch A"  U0216 Lost Communication With "Door Switch B"  U0217 Lost Communication With "Door Switch C"  U0218 Lost Communication With "Door Switch D"  U0219 Lost Communication With "Door Switch E"  U0220 Lost Communication With "Door Switch F"  U0221 Lost Communication With "Door Switch G"  U0222 Lost Communication With "Door Window Motor A"  U0223 Lost Communication With "Door Window Motor B"  U0224 Lost Communication With "Door Window Motor B"  U0225 Lost Communication With "Door Window Motor D"  U0226 Lost Communication With "Door Window Motor D"  U0227 Lost Communication With "Door Window Motor F"  U0228 Lost Communication With "Door Window Motor F"  U0229 Lost Communication With "Door Window Motor G"  U0220 Lost Communication With "Door Window Motor G"  U0221 Lost Communication With "Door Window Motor G"  U0222 Lost Communication With "Door Window Motor G"  U0223 Lost Communication With Paced Steering Wheel Module  U0230 Lost Communication With Rear Gate Module  U0231 Lost Communication With Rear Gate Module  U0232 Lost Communication With Side Obstacle Detection Control Module Right  U0233 Lost Communication With Side Obstacle Detection Control Module Right  U0234 Lost Communication With Convenience Recall Module  Lost	U0213	Lost Communication With Mirror Control Module
U0216 Lost Communication With "Door Switch B"  U0217 Lost Communication With "Door Switch C"  U0218 Lost Communication With "Door Switch D"  U0219 Lost Communication With "Door Switch E"  U0220 Lost Communication With "Door Switch F"  U0221 Lost Communication With "Door Switch G"  U0222 Lost Communication With "Door Window Motor A"  U0223 Lost Communication With "Door Window Motor B"  U0224 Lost Communication With "Door Window Motor B"  U0225 Lost Communication With "Door Window Motor D"  U0226 Lost Communication With "Door Window Motor D"  U0227 Lost Communication With "Door Window Motor E"  U0228 Lost Communication With "Door Window Motor F"  U0229 Lost Communication With "Door Window Motor F"  U0229 Lost Communication With "Door Window Motor G"  U0229 Lost Communication With "Boor Window Motor G"  U0229 Lost Communication With "Boor Window Motor G"  U0220 Lost Communication With "Boor Window Motor G"  U0221 Lost Communication With Rear Gate Module  U0230 Lost Communication With Rear Gate Module  U0231 Lost Communication With Rain Sensing Module  U0232 Lost Communication With Side Obstacle Detection Control Module Right  U0233 Lost Communication With Side Obstacle Detection Control Module Right  U0234 Lost Communication With Convenience Recall Module  U0235 Lost Communication With Convenience Recall Module  U0236 Lost Communication With Column Lock Module  U0237 Lost Communication With Column Lock Module  U0238 Lost Communication With "Digital Audio Control Module C"  U0239 Lost Communication With Entrapment Control Module "A"  U0230 Lost Communication With Inage Processing Module "A"	U0214	Lost Communication With Remote Function Actuation
U0217 Lost Communication With "Door Switch C"  U0218 Lost Communication With "Door Switch D"  U0219 Lost Communication With "Door Switch E"  U0220 Lost Communication With "Door Switch F"  U0221 Lost Communication With "Door Switch G"  U0222 Lost Communication With "Door Window Motor A"  U0223 Lost Communication With "Door Window Motor B"  U0224 Lost Communication With "Door Window Motor B"  U0225 Lost Communication With "Door Window Motor C"  U0226 Lost Communication With "Door Window Motor D"  U0227 Lost Communication With "Door Window Motor F"  U0228 Lost Communication With "Door Window Motor F"  U0229 Lost Communication With "Door Window Motor G"  U0229 Lost Communication With "Door Window Motor G"  U0229 Lost Communication With Heated Steering Wheel Module  U0230 Lost Communication With Rear Gate Module  U0231 Lost Communication With Rain Sensing Module  U0232 Lost Communication With Side Obstacle Detection Control Module Right  U0233 Lost Communication With Side Obstacle Detection Control Module Right  U0234 Lost Communication With Convenience Recall Module  U0235 Lost Communication With Convenience Recall Module  U0236 Lost Communication With Convenience Recall Module  U0237 Lost Communication With Column Lock Module  U0238 Lost Communication With "Digital Audio Control Module C"  U0239 Lost Communication With "Digital Audio Control Module "A"  U0230 Lost Communication With Entrapment Control Module "A"  U0231 Lost Communication With Image Processing Module "A"	U0215	Lost Communication With "Door Switch A"
U0218 Lost Communication With "Door Switch D"  U0219 Lost Communication With "Door Switch E"  U0220 Lost Communication With "Door Switch F"  U0221 Lost Communication With "Door Switch G"  U0222 Lost Communication With "Door Window Motor A"  U0223 Lost Communication With "Door Window Motor B"  U0224 Lost Communication With "Door Window Motor C"  U0225 Lost Communication With "Door Window Motor D"  U0226 Lost Communication With "Door Window Motor E"  U0227 Lost Communication With "Door Window Motor F"  U0228 Lost Communication With "Door Window Motor G"  U0229 Lost Communication With "Door Window Motor G"  U0229 Lost Communication With Heated Steering Wheel Module  U0230 Lost Communication With Rear Gate Module  U0231 Lost Communication With Rain Sensing Module  U0232 Lost Communication With Side Obstacle Detection Control Module Left  U0233 Lost Communication With Side Obstacle Detection Control Module Right  U0234 Lost Communication With Convenience Recall Module  U0235 Lost Communication With Convenience Recall Module  U0236 Lost Communication With Convenience Recall Module  U0237 Lost Communication With Column Lock Module  U0238 Lost Communication With "Digital Audio Control Module C"  U0239 Lost Communication With "Digital Audio Control Module D"  U0230 Lost Communication With "Digital Audio Control Module "A"  U0230 Lost Communication With Image Processing Module "A"	U0216	Lost Communication With "Door Switch B"
U0219 Lost Communication With "Door Switch E"  U0220 Lost Communication With "Door Switch F"  U0221 Lost Communication With "Door Switch G"  U0222 Lost Communication With "Door Window Motor A"  U0223 Lost Communication With "Door Window Motor B"  U0224 Lost Communication With "Door Window Motor C"  U0225 Lost Communication With "Door Window Motor D"  U0226 Lost Communication With "Door Window Motor E"  U0227 Lost Communication With "Door Window Motor F"  U0228 Lost Communication With "Door Window Motor G"  U0229 Lost Communication With "Door Window Motor G"  U0229 Lost Communication With Heated Steering Wheel Module  U0230 Lost Communication With Rear Gate Module  U0231 Lost Communication With Rain Sensing Module  U0232 Lost Communication With Side Obstacle Detection Control Module Left  U0233 Lost Communication With Side Obstacle Detection Control Module Right  U0234 Lost Communication With Convenience Recall Module  U0235 Lost Communication With Convenience Recall Module  U0236 Lost Communication With Column Lock Module  U0237 Lost Communication With Column Lock Module  U0238 Lost Communication With "Digital Audio Control Module C"  U0239 Lost Communication With "Digital Audio Control Module D"  U0239 Lost Communication With Entrapment Control Module "A"  U0230 Lost Communication With Inage Processing Module "A"	U0217	Lost Communication With "Door Switch C"
U0221 Lost Communication With "Door Switch F"  U0222 Lost Communication With "Door Switch G"  U0223 Lost Communication With "Door Window Motor A"  U0224 Lost Communication With "Door Window Motor B"  U0225 Lost Communication With "Door Window Motor C"  U0226 Lost Communication With "Door Window Motor D"  U0227 Lost Communication With "Door Window Motor F"  U0228 Lost Communication With "Door Window Motor F"  U0229 Lost Communication With "Door Window Motor G"  U0229 Lost Communication With "Door Window Motor G"  U0230 Lost Communication With Heated Steering Wheel Module  U0231 Lost Communication With Rear Gate Module  U0232 Lost Communication With Rain Sensing Module  U0233 Lost Communication With Side Obstacle Detection Control Module Right  U0234 Lost Communication With Side Obstacle Detection Control Module Right  U0235 Lost Communication With Convenience Recall Module  U0236 Lost Communication With Cruise Control Front Distance Range Sensor  Single Sensor or Center  U0236 Lost Communication With Column Lock Module  U0237 Lost Communication With "Digital Audio Control Module C"  U0238 Lost Communication With "Digital Audio Control Module D"  U0239 Lost Communication With Entrapment Control Module "A"  U023A Lost Communication With Image Processing Module "A"	U0218	Lost Communication With "Door Switch D"
U0221 Lost Communication With "Door Switch G"  U0222 Lost Communication With "Door Window Motor A"  U0223 Lost Communication With "Door Window Motor B"  U0224 Lost Communication With "Door Window Motor C"  U0225 Lost Communication With "Door Window Motor D"  U0226 Lost Communication With "Door Window Motor E"  U0227 Lost Communication With "Door Window Motor F"  U0228 Lost Communication With "Door Window Motor G"  U0229 Lost Communication With Heated Steering Wheel Module  U0230 Lost Communication With Rear Gate Module  U0231 Lost Communication With Rain Sensing Module  U0232 Lost Communication With Side Obstacle Detection Control Module Left  U0233 Lost Communication With Side Obstacle Detection Control Module Right  U0234 Lost Communication With Convenience Recall Module  U0235 Lost Communication With Convenience Recall Module  U0236 Lost Communication With Cruise Control Front Distance Range Sensor  Single Sensor or Center  U0236 Lost Communication With Column Lock Module  U0237 Lost Communication With "Digital Audio Control Module C"  U0238 Lost Communication With "Digital Audio Control Module D"  U0239 Lost Communication With Entrapment Control Module "A"  U023A Lost Communication With Image Processing Module "A"	U0219	Lost Communication With "Door Switch E"
U0222 Lost Communication With "Door Window Motor A"  U0223 Lost Communication With "Door Window Motor B"  U0224 Lost Communication With "Door Window Motor C"  U0225 Lost Communication With "Door Window Motor D"  U0226 Lost Communication With "Door Window Motor F"  U0227 Lost Communication With "Door Window Motor F"  U0228 Lost Communication With "Door Window Motor G"  U0229 Lost Communication With "Boor Window Motor G"  U0230 Lost Communication With Rear Gate Module  U0231 Lost Communication With Rain Sensing Module  U0232 Lost Communication With Side Obstacle Detection Control Module Left  U0233 Lost Communication With Side Obstacle Detection Control Module Right  U0234 Lost Communication With Convenience Recall Module  U0235 Lost Communication With Cruise Control Front Distance Range Sensor  Single Sensor or Center  U0236 Lost Communication With Column Lock Module  U0237 Lost Communication With "Digital Audio Control Module C"  U0238 Lost Communication With "Digital Audio Control Module D"  U0239 Lost Communication With Entrapment Control Module "A"  U023A Lost Communication With Image Processing Module "A"	U0220	Lost Communication With "Door Switch F"
U0224 Lost Communication With "Door Window Motor B"  U0225 Lost Communication With "Door Window Motor D"  U0226 Lost Communication With "Door Window Motor E"  U0227 Lost Communication With "Door Window Motor F"  U0228 Lost Communication With "Door Window Motor G"  U0229 Lost Communication With "Door Window Motor G"  U0229 Lost Communication With Heated Steering Wheel Module  U0230 Lost Communication With Rear Gate Module  U0231 Lost Communication With Rain Sensing Module  U0232 Lost Communication With Side Obstacle Detection Control Module Left  U0233 Lost Communication With Side Obstacle Detection Control Module Right  U0234 Lost Communication With Convenience Recall Module  U0235 Lost Communication With Cruise Control Front Distance Range Sensor  Single Sensor or Center  U0236 Lost Communication With Column Lock Module  U0237 Lost Communication With "Digital Audio Control Module C"  U0238 Lost Communication With "Digital Audio Control Module D"  U0239 Lost Communication With Entrapment Control Module "A"  U023A Lost Communication With Image Processing Module "A"	U0221	Lost Communication With "Door Switch G"
U0224 Lost Communication With "Door Window Motor C"  U0225 Lost Communication With "Door Window Motor D"  U0226 Lost Communication With "Door Window Motor E"  U0227 Lost Communication With "Door Window Motor F"  U0228 Lost Communication With "Door Window Motor G"  U0229 Lost Communication With Heated Steering Wheel Module  U0230 Lost Communication With Rear Gate Module  U0231 Lost Communication With Rain Sensing Module  U0232 Lost Communication With Side Obstacle Detection Control Module Left  U0233 Lost Communication With Side Obstacle Detection Control Module Right  U0234 Lost Communication With Convenience Recall Module  U0235 Lost Communication With Cruise Control Front Distance Range Sensor  Single Sensor or Center  U0236 Lost Communication With Column Lock Module  U0237 Lost Communication With "Digital Audio Control Module C"  U0238 Lost Communication With "Digital Audio Control Module D"  U0239 Lost Communication With Entrapment Control Module "A"  U023A Lost Communication With Image Processing Module "A"	U0222	Lost Communication With "Door Window Motor A"
U0225 Lost Communication With "Door Window Motor D" U0226 Lost Communication With "Door Window Motor E" U0227 Lost Communication With "Door Window Motor F" U0228 Lost Communication With "Door Window Motor G" U0229 Lost Communication With Heated Steering Wheel Module U0230 Lost Communication With Rear Gate Module U0231 Lost Communication With Rain Sensing Module U0232 Lost Communication With Side Obstacle Detection Control Module Left U0233 Lost Communication With Side Obstacle Detection Control Module Right U0234 Lost Communication With Convenience Recall Module U0235 Lost Communication With Cruise Control Front Distance Range Sensor Single Sensor or Center U0236 Lost Communication With Column Lock Module U0237 Lost Communication With "Digital Audio Control Module C" U0238 Lost Communication With "Digital Audio Control Module D" U0239 Lost Communication With Entrapment Control Module "A" U023A Lost Communication With Image Processing Module "A"	U0223	Lost Communication With "Door Window Motor B"
U0226 Lost Communication With "Door Window Motor E"  U0227 Lost Communication With "Door Window Motor F"  U0228 Lost Communication With "Door Window Motor G"  U0229 Lost Communication With Heated Steering Wheel Module  U0230 Lost Communication With Rear Gate Module  U0231 Lost Communication With Rain Sensing Module  U0232 Lost Communication With Side Obstacle Detection Control Module Left  U0233 Lost Communication With Side Obstacle Detection Control Module Right  U0234 Lost Communication With Convenience Recall Module  U0235 Lost Communication With Cruise Control Front Distance Range Sensor  Single Sensor or Center  U0236 Lost Communication With Column Lock Module  U0237 Lost Communication With "Digital Audio Control Module C"  U0238 Lost Communication With "Digital Audio Control Module D"  U0239 Lost Communication With Entrapment Control Module "A"  U023A Lost Communication With Image Processing Module "A"	U0224	Lost Communication With "Door Window Motor C"
U0227 Lost Communication With "Door Window Motor F"  U0228 Lost Communication With "Door Window Motor G"  U0229 Lost Communication With Heated Steering Wheel Module  U0230 Lost Communication With Rear Gate Module  U0231 Lost Communication With Rain Sensing Module  U0232 Lost Communication With Side Obstacle Detection Control Module Left  U0233 Lost Communication With Side Obstacle Detection Control Module Right  U0234 Lost Communication With Convenience Recall Module  U0235 Lost Communication With Cruise Control Front Distance Range Sensor  Single Sensor or Center  U0236 Lost Communication With Column Lock Module  U0237 Lost Communication With "Digital Audio Control Module C"  U0238 Lost Communication With "Digital Audio Control Module D"  U0239 Lost Communication With Entrapment Control Module "A"  U023A Lost Communication With Image Processing Module "A"	U0225	Lost Communication With "Door Window Motor D"
U0228 Lost Communication With "Door Window Motor G" U0229 Lost Communication With Heated Steering Wheel Module U0230 Lost Communication With Rear Gate Module U0231 Lost Communication With Rain Sensing Module U0232 Lost Communication With Side Obstacle Detection Control Module Left U0233 Lost Communication With Side Obstacle Detection Control Module Right U0234 Lost Communication With Convenience Recall Module U0235 Lost Communication With Cruise Control Front Distance Range Sensor Single Sensor or Center U0236 Lost Communication With Column Lock Module U0237 Lost Communication With "Digital Audio Control Module C" U0238 Lost Communication With "Digital Audio Control Module D" U0239 Lost Communication With Entrapment Control Module "A" U023A Lost Communication With Image Processing Module "A"	U0226	Lost Communication With "Door Window Motor E"
U0229 Lost Communication With Heated Steering Wheel Module U0230 Lost Communication With Rear Gate Module U0231 Lost Communication With Rain Sensing Module U0232 Lost Communication With Side Obstacle Detection Control Module Left U0233 Lost Communication With Side Obstacle Detection Control Module Right U0234 Lost Communication With Convenience Recall Module U0235 Lost Communication With Cruise Control Front Distance Range Sensor Single Sensor or Center U0236 Lost Communication With Column Lock Module U0237 Lost Communication With "Digital Audio Control Module C" U0238 Lost Communication With "Digital Audio Control Module D" U0239 Lost Communication With Entrapment Control Module "A" U023A Lost Communication With Image Processing Module "A"	U0227	Lost Communication With "Door Window Motor F"
U0230 Lost Communication With Rear Gate Module U0231 Lost Communication With Rain Sensing Module U0232 Lost Communication With Side Obstacle Detection Control Module Left U0233 Lost Communication With Side Obstacle Detection Control Module Right U0234 Lost Communication With Convenience Recall Module U0235 Lost Communication With Cruise Control Front Distance Range Sensor Single Sensor or Center U0236 Lost Communication With Column Lock Module U0237 Lost Communication With "Digital Audio Control Module C" U0238 Lost Communication With "Digital Audio Control Module D" U0239 Lost Communication With Entrapment Control Module "A" U023A Lost Communication With Image Processing Module "A"	U0228	Lost Communication With "Door Window Motor G"
U0231 Lost Communication With Rain Sensing Module U0232 Lost Communication With Side Obstacle Detection Control Module Left U0233 Lost Communication With Side Obstacle Detection Control Module Right U0234 Lost Communication With Convenience Recall Module U0235 Lost Communication With Cruise Control Front Distance Range Sensor Single Sensor or Center U0236 Lost Communication With Column Lock Module U0237 Lost Communication With "Digital Audio Control Module C" U0238 Lost Communication With "Digital Audio Control Module D" U0239 Lost Communication With Entrapment Control Module "A" U023A Lost Communication With Image Processing Module "A"	U0229	Lost Communication With Heated Steering Wheel Module
U0232 Lost Communication With Side Obstacle Detection Control Module Left U0233 Lost Communication With Side Obstacle Detection Control Module Right U0234 Lost Communication With Convenience Recall Module  Lost Communication With Cruise Control Front Distance Range Sensor Single Sensor or Center  U0236 Lost Communication With Column Lock Module U0237 Lost Communication With "Digital Audio Control Module C"  U0238 Lost Communication With "Digital Audio Control Module D"  U0239 Lost Communication With Entrapment Control Module "A"  U023A Lost Communication With Image Processing Module "A"	U0230	Lost Communication With Rear Gate Module
U0233 Lost Communication With Side Obstacle Detection Control Module Right U0234 Lost Communication With Convenience Recall Module  U0235 Lost Communication With Cruise Control Front Distance Range Sensor Single Sensor or Center  U0236 Lost Communication With Column Lock Module U0237 Lost Communication With "Digital Audio Control Module C"  U0238 Lost Communication With "Digital Audio Control Module D"  U0239 Lost Communication With Entrapment Control Module "A"  U023A Lost Communication With Image Processing Module "A"	U0231	Lost Communication With Rain Sensing Module
U0234 Lost Communication With Convenience Recall Module  Lost Communication With Cruise Control Front Distance Range Sensor Single Sensor or Center  U0236 Lost Communication With Column Lock Module  U0237 Lost Communication With "Digital Audio Control Module C"  U0238 Lost Communication With "Digital Audio Control Module D"  U0239 Lost Communication With Entrapment Control Module "A"  U023A Lost Communication With Image Processing Module "A"	U0232	Lost Communication With Side Obstacle Detection Control Module Left
U0235 Lost Communication With Cruise Control Front Distance Range Sensor Single Sensor or Center U0236 Lost Communication With Column Lock Module U0237 Lost Communication With "Digital Audio Control Module C" U0238 Lost Communication With "Digital Audio Control Module D" U0239 Lost Communication With Entrapment Control Module "A" U023A Lost Communication With Image Processing Module "A"	U0233	Lost Communication With Side Obstacle Detection Control Module Right
Single Sensor or Center  U0236 Lost Communication With Column Lock Module  U0237 Lost Communication With "Digital Audio Control Module C"  U0238 Lost Communication With "Digital Audio Control Module D"  U0239 Lost Communication With Entrapment Control Module "A"  U023A Lost Communication With Image Processing Module "A"	U0234	Lost Communication With Convenience Recall Module
Single Sensor or Center  U0236 Lost Communication With Column Lock Module  U0237 Lost Communication With "Digital Audio Control Module C"  U0238 Lost Communication With "Digital Audio Control Module D"  U0239 Lost Communication With Entrapment Control Module "A"  U023A Lost Communication With Image Processing Module "A"	LIOOSE	Lost Communication With Cruise Control Front Distance Range Sensor
U0237 Lost Communication With "Digital Audio Control Module C"  U0238 Lost Communication With "Digital Audio Control Module D"  U0239 Lost Communication With Entrapment Control Module "A"  U023A Lost Communication With Image Processing Module "A"	00235	Single Sensor or Center
U0238 Lost Communication With "Digital Audio Control Module D"  U0239 Lost Communication With Entrapment Control Module "A"  U023A Lost Communication With Image Processing Module "A"	U0236	Lost Communication With Column Lock Module
U0239 Lost Communication With Entrapment Control Module "A" U023A Lost Communication With Image Processing Module "A"	U0237	Lost Communication With "Digital Audio Control Module C"
U023A Lost Communication With Image Processing Module "A"	U0238	Lost Communication With "Digital Audio Control Module D"
	U0239	Lost Communication With Entrapment Control Module "A"
U023B Lost Communication With Image Processing Module "B"	U023A	Lost Communication With Image Processing Module "A"
	U023B	Lost Communication With Image Processing Module "B"

U023C	Lost Communication With Image Processing Module "C"
U023D	Lost Communication With Cruise Control Front Distance Range Sensor Left
U023E	Lost Communication With Cruise Control Front Distance Range Sensor Right
U0240	Lost Communication With Entrapment Control Module "B"
U0241	Lost Communication With Headlamp Control Module "A"
U0242	Lost Communication With Headlamp Control Module "B"
U0243	Lost Communication With Parking Assist Control Module "B"
U0244	Lost Communication With Running Board Control Module "A"
U0245	Lost Communication With Entertainment Control Module Front
U0246	Lost Communication With "Seat Control Module E"
U0247	Lost Communication With "Seat Control Module F"
U0248	Lost Communication With Remote Accessory Module
U0249	Lost Communication With Entertainment Control Module Rear "B"
U024A	Lost Communication With Interior Lighting Control Module
U0250	Lost Communication With Impact Classification System Module
U0251	Lost Communication With Running Board Control Module "B"
U0252	Lost Communication With Lighting Control Module Rear "B"
U0253	Lost Communication With Accessory Protocol Interface Module
U0254	Lost Communication With Remote Start Module
U0255	Lost Communication With Front Display Interface Module
U0256	Lost Communication With Front Controls Interface Module "A"
U0257	Lost Communication With Front Controls/Display Interface Module
U0258	Lost Communication With Radio Transceiver
U0259	Lost Communication With Special Purpose Vehicle Control Module "A"
U025A	Lost Communication With Special Purpose Vehicle Control Module "B"
U025B	Lost Communication With Special Purpose Vehicle Control Module "C"
U025C	Lost Communication With Special Purpose Vehicle Control Module "D"
U025D	Lost Communication With Front Controls Interface Module "B"
U0260	Lost Communication With Seat Control Switch Module "A"
U0261	Lost Communication With Seat Control Switch Module "B"
U0262	Lost Communication With Audio Amplifier "B"
U0263	Lost Communication With Speech Recognition Module
U0264	Lost Communication With Camera Module Rear
U0286	Lost Communication With Radiator Anti Tamper Device
U0287	Lost Communication With Transmission Fluid Pump Module
U0288	Lost Communication With DC to AC Converter Control Module "A"
U0289	Lost Communication With DC to AC Converter Control Module "B"
U0291	Lost Communication With Gear Shift Control Module "B"

U0292 Lost Communication With Prive Motor Control Module U0294 Lost Communication With Hybrid Powertrain Control Module U0295 Lost Communication With AC to AC Converter Control Module U0296 Lost Communication With AC to AC Converter Control Module U0296 Lost Communication With AC to DC Converter Control Module "A" U0297 Lost Communication With AC to DC Converter Control Module "B" U0298 Lost Communication With DC to DC Converter Control Module "A" U0299 Lost Communication With DC to DC Converter Control Module "B" U0299 Lost Communication With DD to DC Converter Control Module "B" U0299 Lost Communication With Hybrid Battery Pack Sensor Module U0298 Lost Communication With Drive Motor Control Module "C" U0290 Lost Communication With Drive Motor Control Module "C" U0291 Lost Communication With NOX Sensor "A" U0292 Lost Communication With NOX Sensor "B" U0292 Lost Communication With NOX Sensor "B" U0293 Internal Control Module Software Incompatibility U0301 Internal Control Module Software Incompatibility U0302 Software Incompatibility With Transmission Control Module U0303 Software Incompatibility With Transfer Case Control Module U0304 Software Incompatibility With Gruise Control Module U0305 Software Incompatibility With Fuel Injector Control Module U0306 Software Incompatibility With Fuel Injector Control Module U0307 Software Incompatibility With Transfer Control Module U0308 Software Incompatibility With Transfer Control Module U0309 Software Incompatibility With Transfer Control Module U0310 Software Incompatibility With Transfer Control Module U0311 Software Incompatibility With Fuel Pump Control Module U0312 Software Incompatibility With Transfer Control Module U0313 Software Incompatibility With Drive Motor Control Module U0314 Software Incompatibility With Drive Motor Control Module U0315 Software Incompatibility With Drive Motor Control Module U0316 Software Incompatibility With Pump Control Module U0317 Software Incompatibility With Pump With Pump Control Module U0318 Software Incompatibility With Pu		
U0294 Lost Communication With Powertrain Control Monitor Module U0295 Lost Communication With AC to AC Converter Control Module U0296 Lost Communication With AC to DC Converter Control Module "A" U0297 Lost Communication With AC to DC Converter Control Module "B" U0298 Lost Communication With DC to DC Converter Control Module "A" U0299 Lost Communication With DC to DC Converter Control Module "B" U0299 Lost Communication With DC to DC Converter Control Module "B" U0290 Lost Communication With Hybrid Battery Pack Sensor Module U029B Lost Communication With Drive Motor Control Module "C" U029C Lost Communication With NOX Sensor "A" U029E Lost Communication With NOX Sensor "B" U0309 Internal Control Module Software Incompatibility U0301 Internal Control Module Software Incompatibility U0302 Software Incompatibility With Transmission Control Module U0303 Software Incompatibility With Transfer Case Control Module U0304 Software Incompatibility With Transfer Case Control Module U0305 Software Incompatibility With Fuel Injector Control Module U0306 Software Incompatibility With Fuel Injector Control Module U0307 Software Incompatibility With Fuel Injector Control Module U0308 Software Incompatibility With Transfer Case Control Module U0309 Software Incompatibility With Fuel Pupg Control Module U0301 Software Incompatibility With Fuel Pupg Control Module U0303 Software Incompatibility With Fuel Pupg Control Module U0309 Software Incompatibility With Battery Energy Control Module U0310 Software Incompatibility With Battery Energy Control Module U0311 Software Incompatibility With Battery Energy Control Module U0312 Software Incompatibility With Battery Energy Control Module U0313 Software Incompatibility With Battery Energy Control Module U0314 Software Incompatibility With Battery Energy Control Module U0315 Software Incompatibility With Park Brake System Control Module U0316 Software Incompatibility With Park Brake Control Module U0317 Software Incompatibility With Park Brake Control Module U0318 Software Incompatibil	U0292	Lost Communication With Drive Motor Control Module "B"
U0295 Lost Communication With AC to AC Converter Control Module U0296 Lost Communication With AC to DC Converter Control Module "A" U0297 Lost Communication With AC to DC Converter Control Module "B" U0298 Lost Communication With DC to DC Converter Control Module "B" U0299 Lost Communication With DC to DC Converter Control Module "B" U0299 Lost Communication With DC to DC Converter Control Module "B" U0290 Lost Communication With Pybrid Battery Pack Sensor Module U0291 Lost Communication With Pybrid Battery Pack Sensor Module U0292 Lost Communication With Drive Motor Control Module "D" U0292 Lost Communication With NOX Sensor "A" U0293 Lost Communication With NOX Sensor "B" U0304 Lost Communication With NOX Sensor "B" U0305 Software Incompatibility With ECM/PCM U0306 Software Incompatibility With Transfier Case Control Module U0307 Software Incompatibility With Gear Shift Control Module "A" U0308 Software Incompatibility With Gruise Control Module U0309 Software Incompatibility With Fuel Injector Control Module U0301 Software Incompatibility With Fuel Injector Control Module U0302 Software Incompatibility With Glow Plug Control Module U0303 Software Incompatibility With Throttle Actuator Control Module U0309 Software Incompatibility With Throttle Actuator Control Module U0309 Software Incompatibility With Throttle Actuator Control Module U0310 Software Incompatibility With Drive Motor Control Module U0311 Software Incompatibility With Drive Motor Control Module U0312 Software Incompatibility With Battery Energy Control Module U0313 Software Incompatibility With Battery Energy Control Module U0314 Software Incompatibility With Battery Energy Control Module U0315 Software Incompatibility With Battery Energy Control Module U0316 Software Incompatibility With Battery Energy Control Module U0317 Software Incompatibility With Park Brake Control Module U0318 Software Incompatibility With Park Brake Control Module U0319 Software Incompatibility With Stering Effort Control Module U0320 Software Incompatibility With Suer	U0293	Lost Communication With Hybrid Powertrain Control Module
U0296 Lost Communication With AC to DC Converter Control Module "A"  U0297 Lost Communication With AC to DC Converter Control Module "B"  U0298 Lost Communication With DC to DC Converter Control Module "A"  U0299 Lost Communication With DC to DC Converter Control Module "B"  U029A Lost Communication With Drive Motor Control Module "C"  U029B Lost Communication With Drive Motor Control Module "C"  U029C Lost Communication With Drive Motor Control Module "D"  U029D Lost Communication With NOX Sensor "A"  U029E Lost Communication With NOX Sensor "B"  U0300 Internal Control Module Software Incompatibility  U0301 Software Incompatibility With Transmission Control Module  U0302 Software Incompatibility With Transfer Case Control Module  U0303 Software Incompatibility With Gear Shift Control Module "A"  U0306 Software Incompatibility With Fuel Injector Control Module  U0307 Software Incompatibility With Fuel Injector Control Module  U0308 Software Incompatibility With Transfer Case Control Module  U0309 Software Incompatibility With Throttle Actuator Control Module  U0309 Software Incompatibility With Throttle Actuator Control Module  U0301 Software Incompatibility With Alternative Fuel Control Module  U0302 Software Incompatibility With Throttle Actuator Control Module  U0303 Software Incompatibility With Throttle Actuator Control Module  U0304 Software Incompatibility With Throttle Actuator Control Module  U0305 Software Incompatibility With Throttle Actuator Control Module  U0310 Software Incompatibility With Throttle Actuator Control Module  U0311 Software Incompatibility With Battery Energy Control Module  U0312 Software Incompatibility With Battery Energy Control Module  U0313 Software Incompatibility With Battery Energy Control Module  U0314 Software Incompatibility With Park Brake Control Module  U0315 Software Incompatibility With Park Brake Control Module  U0316 Software Incompatibility With Park Brake Control Module  U0317 Software Incompatibility With Park Brake Control Module  U0318 Software Incompatibili	U0294	Lost Communication With Powertrain Control Monitor Module
U0297 Lost Communication With AC to DC Converter Control Module "B"  U0298 Lost Communication With DC to DC Converter Control Module "A"  U0299 Lost Communication With DC to DC Converter Control Module "B"  U029A Lost Communication With DC to DC Converter Control Module  U029B Lost Communication With Drive Motor Control Module "C"  U029C Lost Communication With Drive Motor Control Module "D"  U029D Lost Communication With NOX Sensor "A"  U029E Lost Communication With NOX Sensor "B"  U0300 Internal Control Module Software Incompatibility  U0301 Software Incompatibility With ECM/PCM  U0302 Software Incompatibility With Transmission Control Module  U0303 Software Incompatibility With Gear Shift Control Module "A"  U0305 Software Incompatibility With Gruise Control Module  U0306 Software Incompatibility With Fuel Injector Control Module  U0307 Software Incompatibility With Fuel Injector Control Module  U0308 Software Incompatibility With Glow Plug Control Module  U0309 Software Incompatibility With Throttle Actuator Control Module  U0309 Software Incompatibility With Throttle Actuator Control Module  U0310 Software Incompatibility With Throttle Actuator Control Module  U0311 Software Incompatibility With Fuel Pump Control Module  U0312 Software Incompatibility With Battery Energy Control Module  U0313 Software Incompatibility With Battery Energy Control Module  U0314 Software Incompatibility With Battery Energy Control Module B  U0315 Software Incompatibility With Apti-Lock Brake System Control Module  U0316 Software Incompatibility With Four-Wheel Drive Clutch Control Module  U0317 Software Incompatibility With Park Brake Control Module  U0318 Software Incompatibility With Park Brake Control Module  U0319 Software Incompatibility With Park Brake Control Module  U0311 Software Incompatibility With Park Brake Control Module  U0312 Software Incompatibility With Suspension Control Module  U0313 Software Incompatibility With Suspension Control Module  U0320 Software Incompatibility With Suspension Control Module  U0321	U0295	Lost Communication With AC to AC Converter Control Module
U0298 Lost Communication With DC to DC Converter Control Module "A"  U0299 Lost Communication With DC to DC Converter Control Module "B"  U029A Lost Communication With Hybrid Battery Pack Sensor Module  U029B Lost Communication With Drive Motor Control Module "C"  U029C Lost Communication With Drive Motor Control Module "D"  U029D Lost Communication With NOX Sensor "A"  U029E Lost Communication With NOX Sensor "B"  U0300 Internal Control Module Software Incompatibility  U0301 Software Incompatibility With Transmission Control Module  U0302 Software Incompatibility With Transfer Case Control Module  U0303 Software Incompatibility With Gear Shift Control Module  U0304 Software Incompatibility With Full Injector Control Module  U0305 Software Incompatibility With Full Injector Control Module  U0306 Software Incompatibility With Glow Plug Control Module  U0307 Software Incompatibility With Holow Plug Control Module  U0308 Software Incompatibility With Alternative Fuel Control Module  U0309 Software Incompatibility With Throttle Actuator Control Module  U0310 Software Incompatibility With Fuel Pump Control Module  U0311 Software Incompatibility With Fuel Pump Control Module  U0312 Software Incompatibility With Battery Energy Control Module  U0313 Software Incompatibility With Battery Energy Control Module  U0314 Software Incompatibility With Battery Energy Control Module  U0315 Software Incompatibility With Anti-Lock Brake System Control Module  U0316 Software Incompatibility With Anti-Lock Brake System Control Module  U0317 Software Incompatibility With Park Brake Control Module  U0318 Software Incompatibility With Park Brake Control Module  U0319 Software Incompatibility With Park Brake Control Module  U0310 Software Incompatibility With Park Brake Control Module  U0311 Software Incompatibility With Park Brake Control Module  U0312 Software Incompatibility With Park Brake Control Module  U0313 Software Incompatibility With Park Brake Control Module  U0316 Software Incompatibility With Park Brake Control Module  U0	U0296	Lost Communication With AC to DC Converter Control Module "A"
U0299 Lost Communication With DC to DC Converter Control Module "B"  U029A Lost Communication With Hybrid Battery Pack Sensor Module  U029B Lost Communication With Drive Motor Control Module "C"  U029C Lost Communication With Drive Motor Control Module "D"  U029D Lost Communication With NOX Sensor "A"  U029E Lost Communication With NOX Sensor "B"  U0300 Internal Control Module Software Incompatibility  U0301 Software Incompatibility With ECM/PCM  U0302 Software Incompatibility With Transfers Case Control Module  U0303 Software Incompatibility With Transfer Case Control Module  U0305 Software Incompatibility With Gear Shift Control Module  U0306 Software Incompatibility With Fuel Injector Control Module  U0307 Software Incompatibility With Glow Plug Control Module  U0308 Software Incompatibility With Throttle Actuator Control Module  U0309 Software Incompatibility With Alternative Fuel Control Module  U0310 Software Incompatibility With Fuel Pump Control Module  U0311 Software Incompatibility With Drive Motor Control Module  U0312 Software Incompatibility With Battery Energy Control Module  U0313 Software Incompatibility With Battery Energy Control Module A  U0314 Software Incompatibility With Battery Energy Control Module A  U0315 Software Incompatibility With Battery Energy Control Module B  U0316 Software Incompatibility With Battery Energy Control Module A  U0317 Software Incompatibility With Anti-Lock Brake System Control Module  U0318 Software Incompatibility With Anti-Lock Brake System Control Module  U0319 Software Incompatibility With Park Brake Control Module  U0319 Software Incompatibility With Park Brake Control Module  U0319 Software Incompatibility With Park Brake Control Module  U0320 Software Incompatibility With Steering Effort Control Module  U0321 Software Incompatibility With Brake System Control Module  U0322 Software Incompatibility With Body Control Module  U0323 Software Incompatibility With Instrument Panel Control Module	U0297	Lost Communication With AC to DC Converter Control Module "B"
U029A Lost Communication With Hybrid Battery Pack Sensor Module U029B Lost Communication With Drive Motor Control Module "C" U029C Lost Communication With Drive Motor Control Module "D" U029D Lost Communication With NOX Sensor "A" U029E Lost Communication With NOX Sensor "B" U0300 Internal Control Module Software Incompatibility U0301 Software Incompatibility With ECM/PCM U0302 Software Incompatibility With Transmission Control Module U0303 Software Incompatibility With Transfer Case Control Module U0304 Software Incompatibility With Gear Shift Control Module U0305 Software Incompatibility With Fusion Control Module U0306 Software Incompatibility With Fusion Control Module U0307 Software Incompatibility With Glow Plug Control Module U0308 Software Incompatibility With Glow Plug Control Module U0309 Software Incompatibility With Alternative Fuel Control Module U0310 Software Incompatibility With Fusion Pump Control Module U0311 Software Incompatibility With Fuel Pump Control Module U0312 Software Incompatibility With Battery Energy Control Module U0313 Software Incompatibility With Battery Energy Control Module A U0314 Software Incompatibility With Battery Energy Control Module B U0315 Software Incompatibility With Battery Energy Control Module Software Incompatibility With Four-Wheel Drive Clutch Control Module U0316 Software Incompatibility With Four-Wheel Drive Clutch Control Module U0317 Software Incompatibility With Park Brake System Control Module U0318 Software Incompatibility With Park Brake Control Module U0319 Software Incompatibility With Park Brake Control Module U0319 Software Incompatibility With Park Brake Control Module U0320 Software Incompatibility With Park Brake Control Module U0321 Software Incompatibility With Steering Effort Control Module U0322 Software Incompatibility With Buspension Control Module U0323 Software Incompatibility With Body Control Module	U0298	Lost Communication With DC to DC Converter Control Module "A"
U029B Lost Communication With Drive Motor Control Module "C"  U029C Lost Communication With Drive Motor Control Module "D"  U029D Lost Communication With NOX Sensor "A"  U029E Lost Communication With NOX Sensor "B"  U0300 Internal Control Module Software Incompatibility  U0301 Software Incompatibility With ECM/PCM  U0302 Software Incompatibility With Transmission Control Module  U0303 Software Incompatibility With Transfer Case Control Module  U0304 Software Incompatibility With Gear Shift Control Module "A"  U0305 Software Incompatibility With Fuel Injector Control Module  U0306 Software Incompatibility With Glow Plug Control Module  U0307 Software Incompatibility With Throttle Actuator Control Module  U0308 Software Incompatibility With Fuel Pump Control Module  U0310 Software Incompatibility With Fuel Pump Control Module  U0311 Software Incompatibility With Drive Motor Control Module  U0312 Software Incompatibility With Battery Energy Control Module  U0313 Software Incompatibility With Battery Energy Control Module B  U0314 Software Incompatibility With Battery Energy Control Module B  U0315 Software Incompatibility With Battery Energy Control Module  U0316 Software Incompatibility With Pour-Wheel Drive Clutch Control Module  U0317 Software Incompatibility With Four-Wheel Drive Clutch Control Module  U0318 Software Incompatibility With Park Brake System Control Module  U0319 Software Incompatibility With Park Brake Control Module  U0319 Software Incompatibility With Park Brake Control Module  U0319 Software Incompatibility With Seering Effort Control Module  U0320 Software Incompatibility With Suspension Control Module  U0321 Software Incompatibility With Suspension Control Module  U0322 Software Incompatibility With Body Control Module	U0299	Lost Communication With DC to DC Converter Control Module "B"
U029C Lost Communication With Drive Motor Control Module "D"  U029D Lost Communication With NOX Sensor "A"  U029E Lost Communication With NOX Sensor "B"  U0300 Internal Control Module Software Incompatibility  U0301 Software Incompatibility With ECM/PCM  U0302 Software Incompatibility With Transmission Control Module  U0303 Software Incompatibility With Transfer Case Control Module  U0304 Software Incompatibility With Gear Shift Control Module "A"  U0305 Software Incompatibility With Fuel Injector Control Module  U0306 Software Incompatibility With Glow Plug Control Module  U0307 Software Incompatibility With Glow Plug Control Module  U0308 Software Incompatibility With Alternative Fuel Control Module  U0310 Software Incompatibility With Fuel Pump Control Module  U0311 Software Incompatibility With Battery Energy Control Module  U0312 Software Incompatibility With Battery Energy Control Module A  U0313 Software Incompatibility With Battery Energy Control Module B  U0314 Software Incompatibility With Battery Energy Control Module B  U0315 Software Incompatibility With Battery Energy Control Module B  U0316 Software Incompatibility With Four-Wheel Drive Clutch Control Module  U0317 Software Incompatibility With Four-Wheel Drive Clutch Control Module  U0318 Software Incompatibility With Park Brake System Control Module  U0319 Software Incompatibility With Park Brake Control Module  U0319 Software Incompatibility With Brake System Control Module  U0319 Software Incompatibility With Steering Effort Control Module  U0320 Software Incompatibility With Suspension Control Module  U0321 Software Incompatibility With Body Control Module  U0322 Software Incompatibility With Body Control Module	U029A	Lost Communication With Hybrid Battery Pack Sensor Module
U029D Lost Communication With NOX Sensor "A"  U029E Lost Communication With NOX Sensor "B"  U0300 Internal Control Module Software Incompatibility  U0301 Software Incompatibility With ECM/PCM  U0302 Software Incompatibility With Transmission Control Module  U0303 Software Incompatibility With Transfer Case Control Module  U0304 Software Incompatibility With Gear Shift Control Module "A"  U0305 Software Incompatibility With Cruise Control Module "A"  U0306 Software Incompatibility With Fuel Injector Control Module  U0307 Software Incompatibility With Glow Plug Control Module  U0308 Software Incompatibility With Throttle Actuator Control Module  U0309 Software Incompatibility With Alternative Fuel Control Module  U0310 Software Incompatibility With Fuel Pump Control Module  U0311 Software Incompatibility With Drive Motor Control Module  U0312 Software Incompatibility With Battery Energy Control Module A  U0313 Software Incompatibility With Battery Energy Control Module B  U0314 Software Incompatibility With Battery Energy Control Module B  U0315 Software Incompatibility With Four-Wheel Drive Clutch Control Module  U0316 Software Incompatibility With Anti-Lock Brake System Control Module  U0317 Software Incompatibility With Park Brake Control Module  U0318 Software Incompatibility With Brake System Control Module  U0319 Software Incompatibility With Steering Effort Control Module  U0320 Software Incompatibility With Power Steering Control Module  U0321 Software Incompatibility With Suspension Control Module  U0322 Software Incompatibility With Body Control Module	U029B	Lost Communication With Drive Motor Control Module "C"
U029E Lost Communication With NOX Sensor "B"  U0300 Internal Control Module Software Incompatibility  U0301 Software Incompatibility With ECM/PCM  U0302 Software Incompatibility With Transmission Control Module  U0303 Software Incompatibility With Transfer Case Control Module  U0304 Software Incompatibility With Gear Shift Control Module "A"  U0305 Software Incompatibility With Cruise Control Module "A"  U0306 Software Incompatibility With Fuel Injector Control Module  U0307 Software Incompatibility With Glow Plug Control Module  U0308 Software Incompatibility With Throttle Actuator Control Module  U0309 Software Incompatibility With Alternative Fuel Control Module  U0310 Software Incompatibility With Fuel Pump Control Module  U0311 Software Incompatibility With Drive Motor Control Module  U0312 Software Incompatibility With Battery Energy Control Module A  U0313 Software Incompatibility With Battery Energy Control Module B  U0314 Software Incompatibility With Four-Wheel Drive Clutch Control Module  U0315 Software Incompatibility With Four-Wheel Drive Clutch Control Module  U0316 Software Incompatibility With Park Brake System Control Module  U0317 Software Incompatibility With Park Brake Control Module  U0318 Software Incompatibility With Brake System Control Module  U0319 Software Incompatibility With Steering Effort Control Module  U0320 Software Incompatibility With Suspension Control Module  U0321 Software Incompatibility With Suspension Control Module  U0322 Software Incompatibility With Body Control Module	U029C	Lost Communication With Drive Motor Control Module "D"
U0300 Internal Control Module Software Incompatibility  U0301 Software Incompatibility With ECM/PCM  U0302 Software Incompatibility With Transmission Control Module  U0303 Software Incompatibility With Transfer Case Control Module  U0304 Software Incompatibility With Gear Shift Control Module "A"  U0305 Software Incompatibility With Cruise Control Module  U0306 Software Incompatibility With Fuel Injector Control Module  U0307 Software Incompatibility With Glow Plug Control Module  U0308 Software Incompatibility With Throttle Actuator Control Module  U0309 Software Incompatibility With Alternative Fuel Control Module  U0310 Software Incompatibility With Fuel Pump Control Module  U0311 Software Incompatibility With Drive Motor Control Module  U0312 Software Incompatibility With Battery Energy Control Module A  U0313 Software Incompatibility With Battery Energy Control Module B  U0314 Software Incompatibility With Four-Wheel Drive Clutch Control Module  U0315 Software Incompatibility With Anti-Lock Brake System Control Module  U0316 Software Incompatibility With Park Brake Control Module  U0317 Software Incompatibility With Park Brake Control Module  U0318 Software Incompatibility With Park Brake Control Module  U0319 Software Incompatibility With Batkery Energy Control Module  U0319 Software Incompatibility With Brake System Control Module  U0310 Software Incompatibility With Steering Effort Control Module  U0311 Software Incompatibility With Steering Effort Control Module  U0312 Software Incompatibility With Suspension Control Module  U0321 Software Incompatibility With Body Control Module  U0322 Software Incompatibility With Instrument Panel Control Module	U029D	Lost Communication With NOX Sensor "A"
U0301 Software Incompatibility With ECM/PCM  U0302 Software Incompatibility With Transmission Control Module  U0303 Software Incompatibility With Transfer Case Control Module  U0304 Software Incompatibility With Gear Shift Control Module "A"  U0305 Software Incompatibility With Cruise Control Module  U0306 Software Incompatibility With Fuel Injector Control Module  U0307 Software Incompatibility With Glow Plug Control Module  U0308 Software Incompatibility With Throttle Actuator Control Module  U0309 Software Incompatibility With Alternative Fuel Control Module  U0310 Software Incompatibility With Fuel Pump Control Module  U0311 Software Incompatibility With Battery Energy Control Module A  U0312 Software Incompatibility With Battery Energy Control Module B  U0314 Software Incompatibility With Four-Wheel Drive Clutch Control Module  U0315 Software Incompatibility With Anti-Lock Brake System Control Module  U0316 Software Incompatibility With Park Brake Control Module  U0317 Software Incompatibility With Park Brake Control Module  U0318 Software Incompatibility With Park Brake Control Module  U0319 Software Incompatibility With Park Brake Control Module  U0319 Software Incompatibility With Park Brake Control Module  U0319 Software Incompatibility With Steering Effort Control Module  U0320 Software Incompatibility With Suspension Control Module  U0321 Software Incompatibility With Suspension Control Module  U0322 Software Incompatibility With Body Control Module	U029E	Lost Communication With NOX Sensor "B"
U0302 Software Incompatibility With Transmission Control Module  U0303 Software Incompatibility With Transfer Case Control Module  U0304 Software Incompatibility With Gear Shift Control Module "A"  U0305 Software Incompatibility With Cruise Control Module  U0306 Software Incompatibility With Fuel Injector Control Module  U0307 Software Incompatibility With Glow Plug Control Module  U0308 Software Incompatibility With Throttle Actuator Control Module  U0309 Software Incompatibility With Alternative Fuel Control Module  U0310 Software Incompatibility With Fuel Pump Control Module  U0311 Software Incompatibility With Drive Motor Control Module  U0312 Software Incompatibility With Battery Energy Control Module A  U0313 Software Incompatibility With Battery Energy Control Module B  U0314 Software Incompatibility With Four-Wheel Drive Clutch Control Module  U0315 Software Incompatibility With Anti-Lock Brake System Control Module  U0316 Software Incompatibility With Vehicle Dynamics Control Module  U0317 Software Incompatibility With Park Brake Control Module  U0318 Software Incompatibility With Park Brake Control Module  U0319 Software Incompatibility With Steering Effort Control Module  U0320 Software Incompatibility With Power Steering Control Module  U0321 Software Incompatibility With Suspension Control Module  U0322 Software Incompatibility With Body Control Module  Software Incompatibility With Body Control Module	U0300	Internal Control Module Software Incompatibility
U0303 Software Incompatibility With Transfer Case Control Module  U0304 Software Incompatibility With Gear Shift Control Module "A"  U0305 Software Incompatibility With Cruise Control Module  U0306 Software Incompatibility With Fuel Injector Control Module  U0307 Software Incompatibility With Glow Plug Control Module  U0308 Software Incompatibility With Throttle Actuator Control Module  U0309 Software Incompatibility With Alternative Fuel Control Module  U0310 Software Incompatibility With Fuel Pump Control Module  U0311 Software Incompatibility With Drive Motor Control Module  U0312 Software Incompatibility With Battery Energy Control Module A  U0313 Software Incompatibility With Battery Energy Control Module B  U0314 Software Incompatibility With Four-Wheel Drive Clutch Control Module  U0315 Software Incompatibility With Anti-Lock Brake System Control Module  U0316 Software Incompatibility With Vehicle Dynamics Control Module  U0317 Software Incompatibility With Park Brake Control Module  U0318 Software Incompatibility With Brake System Control Module  U0319 Software Incompatibility With Steering Effort Control Module  U0320 Software Incompatibility With Power Steering Control Module  U0321 Software Incompatibility With Suspension Control Module  U0322 Software Incompatibility With Body Control Module  Software Incompatibility With Body Control Module	U0301	Software Incompatibility With ECM/PCM
U0304 Software Incompatibility With Gear Shift Control Module "A"  U0305 Software Incompatibility With Cruise Control Module  U0306 Software Incompatibility With Fuel Injector Control Module  U0307 Software Incompatibility With Glow Plug Control Module  U0308 Software Incompatibility With Throttle Actuator Control Module  U0309 Software Incompatibility With Alternative Fuel Control Module  U0310 Software Incompatibility With Fuel Pump Control Module  U0311 Software Incompatibility With Drive Motor Control Module  U0312 Software Incompatibility With Battery Energy Control Module A  U0313 Software Incompatibility With Battery Energy Control Module B  U0314 Software Incompatibility With Four-Wheel Drive Clutch Control Module  U0315 Software Incompatibility With Anti-Lock Brake System Control Module  U0316 Software Incompatibility With Vehicle Dynamics Control Module  U0317 Software Incompatibility With Park Brake Control Module  U0318 Software Incompatibility With Brake System Control Module  U0319 Software Incompatibility With Steering Effort Control Module  U0320 Software Incompatibility With Suspension Control Module  U0321 Software Incompatibility With Body Control Module  Software Incompatibility With Body Control Module  U0323 Software Incompatibility With Instrument Panel Control Module	U0302	Software Incompatibility With Transmission Control Module
U0305 Software Incompatibility With Cruise Control Module U0306 Software Incompatibility With Fuel Injector Control Module U0307 Software Incompatibility With Glow Plug Control Module U0308 Software Incompatibility With Throttle Actuator Control Module U0309 Software Incompatibility With Alternative Fuel Control Module U0310 Software Incompatibility With Fuel Pump Control Module U0311 Software Incompatibility With Drive Motor Control Module U0312 Software Incompatibility With Battery Energy Control Module A U0313 Software Incompatibility With Battery Energy Control Module B U0314 Software Incompatibility With Four-Wheel Drive Clutch Control Module U0315 Software Incompatibility With Anti-Lock Brake System Control Module U0316 Software Incompatibility With Vehicle Dynamics Control Module U0317 Software Incompatibility With Park Brake Control Module U0318 Software Incompatibility With Brake System Control Module U0319 Software Incompatibility With Steering Effort Control Module U0320 Software Incompatibility With Power Steering Control Module U0321 Software Incompatibility With Body Control Module	U0303	Software Incompatibility With Transfer Case Control Module
U0306 Software Incompatibility With Fuel Injector Control Module U0307 Software Incompatibility With Glow Plug Control Module U0308 Software Incompatibility With Throttle Actuator Control Module U0309 Software Incompatibility With Alternative Fuel Control Module U0310 Software Incompatibility With Fuel Pump Control Module U0311 Software Incompatibility With Drive Motor Control Module U0312 Software Incompatibility With Battery Energy Control Module A U0313 Software Incompatibility With Battery Energy Control Module B U0314 Software Incompatibility With Four-Wheel Drive Clutch Control Module U0315 Software Incompatibility With Anti-Lock Brake System Control Module U0316 Software Incompatibility With Vehicle Dynamics Control Module U0317 Software Incompatibility With Park Brake Control Module U0318 Software Incompatibility With Brake System Control Module U0319 Software Incompatibility With Steering Effort Control Module U0320 Software Incompatibility With Power Steering Control Module U0321 Software Incompatibility With Suspension Control Module U0322 Software Incompatibility With Body Control Module U0323 Software Incompatibility With Instrument Panel Control Module	U0304	Software Incompatibility With Gear Shift Control Module "A"
U0307 Software Incompatibility With Glow Plug Control Module U0308 Software Incompatibility With Throttle Actuator Control Module U0309 Software Incompatibility With Alternative Fuel Control Module U0310 Software Incompatibility With Fuel Pump Control Module U0311 Software Incompatibility With Drive Motor Control Module U0312 Software Incompatibility With Battery Energy Control Module A U0313 Software Incompatibility With Battery Energy Control Module B U0314 Software Incompatibility With Four-Wheel Drive Clutch Control Module U0315 Software Incompatibility With Anti-Lock Brake System Control Module U0316 Software Incompatibility With Vehicle Dynamics Control Module U0317 Software Incompatibility With Park Brake Control Module U0318 Software Incompatibility With Brake System Control Module U0319 Software Incompatibility With Steering Effort Control Module U0320 Software Incompatibility With Power Steering Control Module U0321 Software Incompatibility With Suspension Control Module U0322 Software Incompatibility With Body Control Module U0323 Software Incompatibility With Body Control Module	U0305	Software Incompatibility With Cruise Control Module
U0308 Software Incompatibility With Throttle Actuator Control Module  U0309 Software Incompatibility With Alternative Fuel Control Module  U0310 Software Incompatibility With Fuel Pump Control Module  U0311 Software Incompatibility With Drive Motor Control Module  U0312 Software Incompatibility With Battery Energy Control Module A  U0313 Software Incompatibility With Battery Energy Control Module B  U0314 Software Incompatibility With Four-Wheel Drive Clutch Control Module  U0315 Software Incompatibility With Anti-Lock Brake System Control Module  U0316 Software Incompatibility With Vehicle Dynamics Control Module  U0317 Software Incompatibility With Park Brake Control Module  U0318 Software Incompatibility With Brake System Control Module  U0319 Software Incompatibility With Steering Effort Control Module  U0320 Software Incompatibility With Power Steering Control Module  U0321 Software Incompatibility With Suspension Control Module "A"  U0322 Software Incompatibility With Body Control Module  U0323 Software Incompatibility With Instrument Panel Control Module	U0306	Software Incompatibility With Fuel Injector Control Module
U0309 Software Incompatibility With Alternative Fuel Control Module  U0310 Software Incompatibility With Fuel Pump Control Module  U0311 Software Incompatibility With Drive Motor Control Module  U0312 Software Incompatibility With Battery Energy Control Module A  U0313 Software Incompatibility With Battery Energy Control Module B  U0314 Software Incompatibility With Four-Wheel Drive Clutch Control Module  U0315 Software Incompatibility With Anti-Lock Brake System Control Module  U0316 Software Incompatibility With Vehicle Dynamics Control Module  U0317 Software Incompatibility With Park Brake Control Module  U0318 Software Incompatibility With Brake System Control Module  U0319 Software Incompatibility With Steering Effort Control Module  U0320 Software Incompatibility With Power Steering Control Module  U0321 Software Incompatibility With Suspension Control Module "A"  U0322 Software Incompatibility With Body Control Module  U0323 Software Incompatibility With Instrument Panel Control Module	U0307	Software Incompatibility With Glow Plug Control Module
U0310 Software Incompatibility With Fuel Pump Control Module U0311 Software Incompatibility With Drive Motor Control Module U0312 Software Incompatibility With Battery Energy Control Module A U0313 Software Incompatibility With Battery Energy Control Module B U0314 Software Incompatibility With Four-Wheel Drive Clutch Control Module U0315 Software Incompatibility With Anti-Lock Brake System Control Module U0316 Software Incompatibility With Vehicle Dynamics Control Module U0317 Software Incompatibility With Park Brake Control Module U0318 Software Incompatibility With Brake System Control Module U0319 Software Incompatibility With Steering Effort Control Module U0320 Software Incompatibility With Power Steering Control Module U0321 Software Incompatibility With Suspension Control Module "A" U0322 Software Incompatibility With Body Control Module U0323 Software Incompatibility With Instrument Panel Control Module	U0308	Software Incompatibility With Throttle Actuator Control Module
U0311 Software Incompatibility With Drive Motor Control Module U0312 Software Incompatibility With Battery Energy Control Module A U0313 Software Incompatibility With Battery Energy Control Module B U0314 Software Incompatibility With Four-Wheel Drive Clutch Control Module U0315 Software Incompatibility With Anti-Lock Brake System Control Module U0316 Software Incompatibility With Vehicle Dynamics Control Module U0317 Software Incompatibility With Park Brake Control Module U0318 Software Incompatibility With Brake System Control Module U0319 Software Incompatibility With Steering Effort Control Module U0320 Software Incompatibility With Power Steering Control Module U0321 Software Incompatibility With Suspension Control Module "A" U0322 Software Incompatibility With Body Control Module U0323 Software Incompatibility With Instrument Panel Control Module	U0309	Software Incompatibility With Alternative Fuel Control Module
U0312 Software Incompatibility With Battery Energy Control Module A U0313 Software Incompatibility With Battery Energy Control Module B U0314 Software Incompatibility With Four-Wheel Drive Clutch Control Module U0315 Software Incompatibility With Anti-Lock Brake System Control Module U0316 Software Incompatibility With Vehicle Dynamics Control Module U0317 Software Incompatibility With Park Brake Control Module U0318 Software Incompatibility With Brake System Control Module U0319 Software Incompatibility With Steering Effort Control Module U0320 Software Incompatibility With Power Steering Control Module U0321 Software Incompatibility With Suspension Control Module "A" U0322 Software Incompatibility With Body Control Module U0323 Software Incompatibility With Instrument Panel Control Module	U0310	Software Incompatibility With Fuel Pump Control Module
U0313 Software Incompatibility With Battery Energy Control Module B U0314 Software Incompatibility With Four-Wheel Drive Clutch Control Module U0315 Software Incompatibility With Anti-Lock Brake System Control Module U0316 Software Incompatibility With Vehicle Dynamics Control Module U0317 Software Incompatibility With Park Brake Control Module U0318 Software Incompatibility With Brake System Control Module U0319 Software Incompatibility With Steering Effort Control Module U0320 Software Incompatibility With Power Steering Control Module U0321 Software Incompatibility With Suspension Control Module "A" U0322 Software Incompatibility With Body Control Module U0323 Software Incompatibility With Instrument Panel Control Module	U0311	Software Incompatibility With Drive Motor Control Module
U0314 Software Incompatibility With Four-Wheel Drive Clutch Control Module U0315 Software Incompatibility With Anti-Lock Brake System Control Module U0316 Software Incompatibility With Vehicle Dynamics Control Module U0317 Software Incompatibility With Park Brake Control Module U0318 Software Incompatibility With Brake System Control Module U0319 Software Incompatibility With Steering Effort Control Module U0320 Software Incompatibility With Power Steering Control Module U0321 Software Incompatibility With Suspension Control Module "A" U0322 Software Incompatibility With Body Control Module U0323 Software Incompatibility With Instrument Panel Control Module	U0312	Software Incompatibility With Battery Energy Control Module A
U0315 Software Incompatibility With Anti-Lock Brake System Control Module U0316 Software Incompatibility With Vehicle Dynamics Control Module U0317 Software Incompatibility With Park Brake Control Module U0318 Software Incompatibility With Brake System Control Module U0319 Software Incompatibility With Steering Effort Control Module U0320 Software Incompatibility With Power Steering Control Module U0321 Software Incompatibility With Suspension Control Module "A" U0322 Software Incompatibility With Body Control Module U0323 Software Incompatibility With Instrument Panel Control Module	U0313	Software Incompatibility With Battery Energy Control Module B
U0316 Software Incompatibility With Vehicle Dynamics Control Module U0317 Software Incompatibility With Park Brake Control Module U0318 Software Incompatibility With Brake System Control Module U0319 Software Incompatibility With Steering Effort Control Module U0320 Software Incompatibility With Power Steering Control Module U0321 Software Incompatibility With Suspension Control Module "A" U0322 Software Incompatibility With Body Control Module U0323 Software Incompatibility With Instrument Panel Control Module	U0314	Software Incompatibility With Four-Wheel Drive Clutch Control Module
U0317 Software Incompatibility With Park Brake Control Module U0318 Software Incompatibility With Brake System Control Module U0319 Software Incompatibility With Steering Effort Control Module U0320 Software Incompatibility With Power Steering Control Module U0321 Software Incompatibility With Suspension Control Module "A" U0322 Software Incompatibility With Body Control Module U0323 Software Incompatibility With Instrument Panel Control Module	U0315	Software Incompatibility With Anti-Lock Brake System Control Module
U0318 Software Incompatibility With Brake System Control Module U0319 Software Incompatibility With Steering Effort Control Module U0320 Software Incompatibility With Power Steering Control Module U0321 Software Incompatibility With Suspension Control Module "A" U0322 Software Incompatibility With Body Control Module U0323 Software Incompatibility With Instrument Panel Control Module	U0316	Software Incompatibility With Vehicle Dynamics Control Module
U0319 Software Incompatibility With Steering Effort Control Module U0320 Software Incompatibility With Power Steering Control Module U0321 Software Incompatibility With Suspension Control Module "A" U0322 Software Incompatibility With Body Control Module U0323 Software Incompatibility With Instrument Panel Control Module	U0317	Software Incompatibility With Park Brake Control Module
U0320 Software Incompatibility With Power Steering Control Module U0321 Software Incompatibility With Suspension Control Module "A" U0322 Software Incompatibility With Body Control Module U0323 Software Incompatibility With Instrument Panel Control Module	U0318	Software Incompatibility With Brake System Control Module
U0321 Software Incompatibility With Suspension Control Module "A"  U0322 Software Incompatibility With Body Control Module  U0323 Software Incompatibility With Instrument Panel Control Module	U0319	Software Incompatibility With Steering Effort Control Module
U0322 Software Incompatibility With Body Control Module U0323 Software Incompatibility With Instrument Panel Control Module	U0320	Software Incompatibility With Power Steering Control Module
U0323 Software Incompatibility With Instrument Panel Control Module	U0321	Software Incompatibility With Suspension Control Module "A"
	U0322	Software Incompatibility With Body Control Module
U0324 Software Incompatibility With HVAC Control Module	U0323	Software Incompatibility With Instrument Panel Control Module
	U0324	Software Incompatibility With HVAC Control Module

U0325	Software Incompatibility With Auxiliary Heater Control Module
U0326	Software Incompatibility With Vehicle Immobilizer Control Module
U0327	Software Incompatibility With Vehicle Security Control Module
U0328	Software Incompatibility With Steering Angle Sensor Module
U0329	Software Incompatibility With Steering Column Control Module
U0330	Software Incompatibility With Tire Pressure Monitor Module
U0331	Software Incompatibility With Body Control Module "A"
U0332	Software Incompatibility With Multi-axis Acceleration Sensor Module
U0333	Software Incompatibility With Gear Shift Control Module "B"
U0334	Software Incompatibility With Radio
U0335	Software Incompatibility With Hybrid Battery Pack Sensor Module
U0336	Software Incompatibility with Restraints Control Module
U0400	Invalid Data Received
U0401	Invalid Data Received From ECM/PCM "A"
U0402	Invalid Data Received From TCM
U0403	Invalid Data Received From Transfer Case Control Module
U0404	Invalid Data Received From Gear Shift Control Module "A"
U0405	Invalid Data Received From Cruise Control Module
U0406	Invalid Data Received From Fuel Injector Control Module
U0407	Invalid Data Received From Glow Plug Control Module
U0408	Invalid Data Received From Throttle Actuator Control Module
U0409	Invalid Data Received From Alternative Fuel Control Module
U040A	Invalid Data Received From Air Conditioning Control Module
U040B	Invalid Data Received From Exhaust Gas Recirculation Control Module "A"
U040C	Invalid Data Received From Exhaust Gas Recirculation Control Module "B"
U040D	Invalid Data Received From Turbocharger/Supercharger Control Module "A"
U040E	Invalid Data Received From Turbocharger/Supercharger Control Module "B"
U040F	Invalid Data Received From Reductant Control Module
U0410	Invalid Data Received From Fuel Pump Control Module
U0411	Invalid Data Received From Drive Motor Control Module "A"
U0412	Invalid Data Received From Battery Energy Control Module "A"
U0413	Invalid Data Received From Battery Energy Control Module "B"
U0414	Invalid Data Received From Four-Wheel Drive Clutch Control Module
U0415	Invalid Data Received From Anti-Lock Brake System (ABS) Control Module
U0416	Invalid Data Received From Vehicle Dynamics Control Module
U0417	Invalid Data Received From Park Brake Control Module
U0418	Invalid Data Received From Brake System Control Module
U0419	Invalid Data Received From Steering Effort Control Module

U041B Invalid Data Received From Exhaust Gas Sensor Module U041C Invalid Data Received From Rocker Arm Control Module "A" U041D Invalid Data Received From Rocker Arm Control Module "B" U041E Invalid Data Received From Acker Arm Control Module U042D Invalid Data Received From Power Steering Control Module U0421 Invalid Data Received From Suspension Control Module U0422 Invalid Data Received From Body Control Module U0423 Invalid Data Received From Instrument Panel Cluster Control Module U0424 Invalid Data Received From HVAC Control Module U0425 Invalid Data Received From HVAC Control Module U0426 Invalid Data Received From Wehicle Immobilizer Control Module U0426 Invalid Data Received From Vehicle Immobilizer Control Module U0427 Invalid Data Received From Vehicle Security Control Module U0428 Invalid Data Received From Steering Angle Sensor Module U0429 Invalid Data Received From Steering Column Control Module U0430 Invalid Data Received From Steering Column Control Module U0431 Invalid Data Received From Steering Column Control Module U0431 Invalid Data Received From Body Control Module "A" U0432 Invalid Data Received From Multi-axis Acceleration Sensor Module U0433 Invalid Data Received From Cruise Control Front Distance Range Sensor Single Sensor or Center U0434 Invalid Data Received From Cruise Control Front Distance Range Sensor Single Sensor or Center U0435 Invalid Data Received From Differential Control Module Rear U0436 Invalid Data Received From Differential Control Module U0437 Invalid Data Received From Differential Control Module U0438 Invalid Data Received From Trailer Brake Control Module U0439 Invalid Data Received From Emissions Critical Control Information U0431 Invalid Data Received From Emissions Critical Control Information U0432 Invalid Data Received From Emissions Critical Control Information U0443 Invalid Data Received From Emissions Critical Control Information U0444 Invalid Data Received From Body Control Module "B" U0445 Invalid Data Received From Body Control Module "C" U0446 Invalid		
U041D Invalid Data Received From Rocker Arm Control Module "B"  U041E Invalid Data Received From All Wheel Drive Control Module  U0420 Invalid Data Received From Power Steering Control Module  U0421 Invalid Data Received From Body Control Module "A"  U0422 Invalid Data Received From Body Control Module "A"  U0423 Invalid Data Received From Body Control Module  U0424 Invalid Data Received From HVAC Control Module  U0425 Invalid Data Received From HVAC Control Module  U0426 Invalid Data Received From Auxiliary Heater Control Module  U0427 Invalid Data Received From Vehicle Immobilizer Control Module  U0428 Invalid Data Received From Steering Angle Sensor Module  U0429 Invalid Data Received From Steering Angle Sensor Module  U0420 Invalid Data Received From Steering Column Control Module  U0430 Invalid Data Received From Steering Column Control Module  U0431 Invalid Data Received From Body Control Module "A"  U0432 Invalid Data Received From Multi-axis Acceleration Sensor Module  U0433 Invalid Data Received From Cruise Control Front Distance Range Sensor Single Sensor or Center  U0434 Invalid Data Received From Active Roll Control Module Rear  U0435 Invalid Data Received From Differential Control Module Rear  U0436 Invalid Data Received From Differential Control Module Rear  U0437 Invalid Data Received From Differential Control Module Rear  U0438 Invalid Data Received From Differential Control Module Rear  U0439 Invalid Data Received From Malti-erian Control Module  U0439 Invalid Data Received From Suspension Control Module  U0430 Invalid Data Received From Suspension Control Module  U0431 Invalid Data Received From Suspension Control Module "B"  U0443 Invalid Data Received From Emissions Critical Control Information  U0444 Invalid Data Received From Body Control Module "C"  U0445 Invalid Data Received From Body Control Module "C"  U0446 Invalid Data Received From Body Control Module "C"  U0447 Invalid Data Received From Body Control Module "E"  U0448 Invalid Data Received From Gateway "A"  U0449 Invalid Data Rece	U041B	Invalid Data Received From Exhaust Gas Sensor Module
U041E Invalid Data Received From All Wheel Drive Control Module U0420 Invalid Data Received From Power Steering Control Module U0421 Invalid Data Received From Body Control Module U0422 Invalid Data Received From Body Control Module U0423 Invalid Data Received From Body Control Module U0424 Invalid Data Received From HVAC Control Module U0425 Invalid Data Received From HVAC Control Module U0426 Invalid Data Received From Auxiliary Heater Control Module U0427 Invalid Data Received From Vehicle Immobilizer Control Module U0428 Invalid Data Received From Vehicle Security Control Module U0429 Invalid Data Received From Steering Angle Sensor Module U0429 Invalid Data Received From Steering Column Control Module U0430 Invalid Data Received From Steering Column Control Module U0431 Invalid Data Received From Body Control Module "A" U0432 Invalid Data Received From Body Control Module "A" U0433 Invalid Data Received From Multi-axis Acceleration Sensor Module Invalid Data Received From Cruise Control Front Distance Range Sensor Single Sensor or Center U0434 Invalid Data Received From Active Roll Control Module Rear U0435 Invalid Data Received From Power Steering Control Module Rear U0436 Invalid Data Received From Differential Control Module Rear U0437 Invalid Data Received From Differential Control Module Rear U0438 Invalid Data Received From Suppension Control Module U0439 Invalid Data Received From Suspension Control Module U0430 Invalid Data Received From Suspension Control Module U0431 Invalid Data Received From Suspension Control Module U0432 Invalid Data Received From Cruise Control Front Distance Range Sensor Right U0431 Invalid Data Received From Emissions Critical Control Information U0432 Invalid Data Received From Emissions Critical Control Information U0441 Invalid Data Received From Body Control Module "B" U0443 Invalid Data Received From Body Control Module "C" U0444 Invalid Data Received From Body Control Module "C" U0445 Invalid Data Received From Body Control Module "C" U0446 Invalid Data Received From	U041C	Invalid Data Received From Rocker Arm Control Module "A"
U0420 Invalid Data Received From Power Steering Control Module  U0421 Invalid Data Received From Suspension Control Module "A"  U0422 Invalid Data Received From Body Control Module  U0423 Invalid Data Received From Instrument Panel Cluster Control Module  U0424 Invalid Data Received From HVAC Control Module  U0425 Invalid Data Received From HVAC Control Module  U0426 Invalid Data Received From Vehicle Immobilizer Control Module  U0426 Invalid Data Received From Vehicle Immobilizer Control Module  U0427 Invalid Data Received From Steering Angle Sensor Module  U0428 Invalid Data Received From Steering Angle Sensor Module  U0429 Invalid Data Received From Steering Column Control Module  U0430 Invalid Data Received From Steering Column Control Module  U0431 Invalid Data Received From Multi-axis Acceleration Sensor Module  U0432 Invalid Data Received From Multi-axis Acceleration Sensor Module  U0433 Invalid Data Received From Cruise Control Front Distance Range Sensor Single Sensor or Center  U0434 Invalid Data Received From Active Roll Control Module Rear  U0435 Invalid Data Received From Differential Control Module Rear  U0436 Invalid Data Received From Differential Control Module Rear  U0437 Invalid Data Received From Differential Control Module Rear  U0438 Invalid Data Received From Mil Terrain Control Module  U0439 Invalid Data Received From Suspension Control Module  U0430 Invalid Data Received From Suspension Control Module  U0431 Invalid Data Received From Suspension Control Module  U0432 Invalid Data Received From Suspension Control Module  U0433 Invalid Data Received From Suspension Control Module  U0444 Invalid Data Received From Body Control Module "B"  U0445 Invalid Data Received From Body Control Module "B"  U0446 Invalid Data Received From Body Control Module "B"  U0447 Invalid Data Received From Body Control Module "C"  U0448 Invalid Data Received From Gateway "A"  U0449 Invalid Data Received From Gateway "B"  U0449 Invalid Data Received From Gateway "B"  U0449 Invalid Data Received From Gateway "C"	U041D	Invalid Data Received From Rocker Arm Control Module "B"
U0421 Invalid Data Received From Suspension Control Module "A"  U0422 Invalid Data Received From Body Control Module  U0423 Invalid Data Received From Instrument Panel Cluster Control Module  U0424 Invalid Data Received From HVAC Control Module  U0425 Invalid Data Received From Auxiliary Heater Control Module  U0426 Invalid Data Received From Vehicle Immobilizer Control Module  U0427 Invalid Data Received From Vehicle Security Control Module  U0428 Invalid Data Received From Steering Angle Sensor Module  U0429 Invalid Data Received From Steering Angle Sensor Module  U0430 Invalid Data Received From Steering Column Control Module  U0431 Invalid Data Received From Tire Pressure Monitor Module  U0432 Invalid Data Received From Multi-axis Acceleration Sensor Module  Invalid Data Received From Cruise Control Front Distance Range Sensor Single Sensor or Center  U0433 Invalid Data Received From Active Roll Control Module Rear  U0434 Invalid Data Received From Differential Control Module Rear  U0435 Invalid Data Received From Differential Control Module Rear  U0436 Invalid Data Received From Differential Control Module Rear  U0437 Invalid Data Received From Trailer Brake Control Module  U0439 Invalid Data Received From Trailer Brake Control Module  U0430 Invalid Data Received From Suspension Control Module  U0431 Invalid Data Received From Suspension Control Module  U0432 Invalid Data Received From Emissions Critical Control Information  U0435 Invalid Data Received From Emissions Critical Control Information  U0436 Invalid Data Received From Body Control Module "B"  U0437 Invalid Data Received From Body Control Module "B"  U0448 Invalid Data Received From Body Control Module "C"  U0441 Invalid Data Received From Body Control Module "C"  U0442 Invalid Data Received From Body Control Module "C"  U0443 Invalid Data Received From Body Control Module "C"  U0444 Invalid Data Received From Gateway "A"  U0445 Invalid Data Received From Gateway "B"  U0446 Invalid Data Received From Gateway "B"  U0449 Invalid Data Received From	U041E	Invalid Data Received From All Wheel Drive Control Module
U0422 Invalid Data Received From Body Control Module U0423 Invalid Data Received From Instrument Panel Cluster Control Module U0424 Invalid Data Received From HVAC Control Module U0425 Invalid Data Received From Auxiliary Heater Control Module U0426 Invalid Data Received From Vehicle Immobilizer Control Module U0427 Invalid Data Received From Vehicle Security Control Module U0428 Invalid Data Received From Steering Angle Sensor Module U0429 Invalid Data Received From Steering Angle Sensor Module U0429 Invalid Data Received From Steering Column Control Module U0430 Invalid Data Received From Steering Column Control Module U0431 Invalid Data Received From Body Control Module "A" U0432 Invalid Data Received From Multi-axis Acceleration Sensor Module U0433 Invalid Data Received From Cruise Control Front Distance Range Sensor Single Sensor or Center U0434 Invalid Data Received From Active Roll Control Module Rear U0435 Invalid Data Received From Differential Control Module Rear U0436 Invalid Data Received From Differential Control Module Rear U0437 Invalid Data Received From Differential Control Module Rear U0438 Invalid Data Received From Suspension Control Module U0439 Invalid Data Received From Suspension Control Module U0430 Invalid Data Received From Cruise Control Front Distance Range Sensor Left U0430 Invalid Data Received From Cruise Control Front Distance Range Sensor Left U0431 Invalid Data Received From Emissions Critical Control Information U0442 Invalid Data Received From Emissions Critical Control Information U0442 Invalid Data Received From Body Control Module "B" U0443 Invalid Data Received From Body Control Module "C" U0444 Invalid Data Received From Body Control Module "C" U0445 Invalid Data Received From Body Control Module "C" U0446 Invalid Data Received From Gateway "A" U0448 Invalid Data Received From Gateway "B" U0449 Invalid Data Received From Gateway "B" U0449 Invalid Data Received From Gateway "B"	U0420	Invalid Data Received From Power Steering Control Module
U0423 Invalid Data Received From Instrument Panel Cluster Control Module U0424 Invalid Data Received From HVAC Control Module U0425 Invalid Data Received From Auxiliary Heater Control Module U0426 Invalid Data Received From Vehicle Immobilizer Control Module U0427 Invalid Data Received From Vehicle Security Control Module U0428 Invalid Data Received From Steering Angle Sensor Module U0429 Invalid Data Received From Steering Column Control Module U0430 Invalid Data Received From Steering Column Control Module U0431 Invalid Data Received From Body Control Module "A" U0432 Invalid Data Received From Multi-axis Acceleration Sensor Module Invalid Data Received From Multi-axis Acceleration Sensor Module Invalid Data Received From Cruise Control Front Distance Range Sensor Single Sensor or Center U0434 Invalid Data Received From Power Steering Control Module U0435 Invalid Data Received From Differential Control Module Rear U0436 Invalid Data Received From Differential Control Module Rear U0437 Invalid Data Received From Differential Control Module Rear U0438 Invalid Data Received From Cruise Control Module U0439 Invalid Data Received From Suspension Control Module U0430 Invalid Data Received From Suspension Control Module "B" U0431 Invalid Data Received From Cruise Control Front Distance Range Sensor Right U0432 Invalid Data Received From Cruise Control Front Distance Range Sensor Right U0433 Invalid Data Received From Emissions Critical Control Information U0434 Invalid Data Received From Body Control Module "B" U0441 Invalid Data Received From Body Control Module "B" U0442 Invalid Data Received From Body Control Module "C" U0443 Invalid Data Received From Body Control Module "E" U0444 Invalid Data Received From Body Control Module "E" U0445 Invalid Data Received From Gateway "A" U0446 Invalid Data Received From Gateway "B" U0448 Invalid Data Received From Gateway "B" U0449 Invalid Data Received From Gateway "B" U0449 Invalid Data Received From Gateway "C"	U0421	Invalid Data Received From Suspension Control Module "A"
U0424 Invalid Data Received From HVAC Control Module U0425 Invalid Data Received From Auxiliary Heater Control Module U0426 Invalid Data Received From Vehicle Immobilizer Control Module U0427 Invalid Data Received From Vehicle Security Control Module U0428 Invalid Data Received From Steering Angle Sensor Module U0429 Invalid Data Received From Steering Column Control Module U0430 Invalid Data Received From Tire Pressure Monitor Module U0431 Invalid Data Received From Body Control Module "A" U0432 Invalid Data Received From Multi-axis Acceleration Sensor Module Invalid Data Received From Cruise Control Front Distance Range Sensor Single Sensor or Center U0433 Invalid Data Received From Power Steering Control Module Rear U0434 Invalid Data Received From Power Steering Control Module Rear U0435 Invalid Data Received From Differential Control Module Rear U0436 Invalid Data Received From Differential Control Module Rear U0437 Invalid Data Received From Differential Control Module Rear U0438 Invalid Data Received From Differential Control Module U0439 Invalid Data Received From Suspension Control Module U0430 Invalid Data Received From Cruise Control Front Distance Range Sensor Left U0430 Invalid Data Received From Cruise Control Front Distance Range Sensor Right U0431 Invalid Data Received From Cruise Control Front Distance Range Sensor Right U0432 Invalid Data Received From Emissions Critical Control Information U0431 Invalid Data Received From Body Control Module "B" U0442 Invalid Data Received From Body Control Module "C" U0443 Invalid Data Received From Body Control Module "C" U0444 Invalid Data Received From Body Control Module "E" U0445 Invalid Data Received From Body Control Module "E" U0446 Invalid Data Received From Gateway "A" U0448 Invalid Data Received From Gateway "A" U0449 Invalid Data Received From Gateway "B" U0449 Invalid Data Received From Gateway "B"	U0422	Invalid Data Received From Body Control Module
U0425   Invalid Data Received From Auxiliary Heater Control Module   U0426   Invalid Data Received From Vehicle Immobilizer Control Module   U0427   Invalid Data Received From Vehicle Security Control Module   U0428   Invalid Data Received From Steering Angle Sensor Module   U0429   Invalid Data Received From Steering Column Control Module   U0430   Invalid Data Received From Tire Pressure Monitor Module   U0431   Invalid Data Received From Body Control Module "A"   U0432   Invalid Data Received From Multi-axis Acceleration Sensor Module   Invalid Data Received From Cruise Control Front Distance Range Sensor Single Sensor or Center   U0434   Invalid Data Received From Active Roll Control Module   Rear   U0435   Invalid Data Received From Differential Control Module   Rear   U0436   Invalid Data Received From Differential Control Module   Rear   U0437   Invalid Data Received From Differential Control Module   Rear   U0438   Invalid Data Received From Trailer Brake Control Module   U0439   Invalid Data Received From All Terrain Control Module   U0430   Invalid Data Received From Suspension Control Module   U0430   Invalid Data Received From Cruise Control Front Distance Range Sensor   Left   U0430   Invalid Data Received From Cruise Control Front Distance Range Sensor   Left   U0430   Invalid Data Received From Emissions Critical Control Information   U0442   Invalid Data Received From Emissions Critical Control Information   U0442   Invalid Data Received From Body Control Module "B"   U0444   Invalid Data Received From Body Control Module "C"   U0445   Invalid Data Received From Body Control Module "C"   U0446   Invalid Data Received From Body Control Module "C"   U0447   Invalid Data Received From Gateway "A"   U0448   Invalid Data Received From Gateway "A"   U0448   Invalid Data Received From Gateway "B"   U0449   Invalid Data Received From Gateway "C"   U0449   I	U0423	Invalid Data Received From Instrument Panel Cluster Control Module
U0426	U0424	Invalid Data Received From HVAC Control Module
U0427	U0425	Invalid Data Received From Auxiliary Heater Control Module
U0428   Invalid Data Received From Steering Angle Sensor Module	U0426	Invalid Data Received From Vehicle Immobilizer Control Module
U0429 Invalid Data Received From Steering Column Control Module  U0430 Invalid Data Received From Tire Pressure Monitor Module  U0431 Invalid Data Received From Body Control Module "A"  U0432 Invalid Data Received From Multi-axis Acceleration Sensor Module  Invalid Data Received From Cruise Control Front Distance Range Sensor Single Sensor or Center  U0434 Invalid Data Received From Active Roll Control Module  U0435 Invalid Data Received From Power Steering Control Module Rear  U0436 Invalid Data Received From Differential Control Module Front  U0437 Invalid Data Received From Differential Control Module Rear  U0438 Invalid Data Received From Trailer Brake Control Module  U0439 Invalid Data Received From All Terrain Control Module  U0430 Invalid Data Received From Suspension Control Module "B"  U0430 Invalid Data Received From Cruise Control Front Distance Range Sensor Left  U0430 Invalid Data Received From Cruise Control Front Distance Range Sensor Right  U0430 Invalid Data Received From Emissions Critical Control Information  U0441 Invalid Data Received From EcM/PCM "B"  U0442 Invalid Data Received From Body Control Module "C"  U0443 Invalid Data Received From Body Control Module "C"  U0444 Invalid Data Received From Body Control Module "C"  U0445 Invalid Data Received From Body Control Module "C"  U0446 Invalid Data Received From Gateway "A"  U0448 Invalid Data Received From Gateway "B"  U0449 Invalid Data Received From Gateway "C"	U0427	Invalid Data Received From Vehicle Security Control Module
U0430	U0428	Invalid Data Received From Steering Angle Sensor Module
U0431 Invalid Data Received From Body Control Module "A"  U0432 Invalid Data Received From Multi-axis Acceleration Sensor Module  U0433 Invalid Data Received From Cruise Control Front Distance Range Sensor Single Sensor or Center  U0434 Invalid Data Received From Active Roll Control Module  U0435 Invalid Data Received From Power Steering Control Module Rear  U0436 Invalid Data Received From Differential Control Module Front  U0437 Invalid Data Received From Differential Control Module Rear  U0438 Invalid Data Received From Trailer Brake Control Module  U0439 Invalid Data Received From All Terrain Control Module  U0430 Invalid Data Received From Suspension Control Module "B"  U0431 Invalid Data Received From Cruise Control Front Distance Range Sensor Left  U0432 Invalid Data Received From Cruise Control Front Distance Range Sensor Right  U0443 Invalid Data Received From Emissions Critical Control Information  U0442 Invalid Data Received From Body Control Module "B"  U0443 Invalid Data Received From Body Control Module "C"  U0444 Invalid Data Received From Body Control Module "C"  U0445 Invalid Data Received From Body Control Module "C"  U0446 Invalid Data Received From Body Control Module "C"  U0447 Invalid Data Received From Body Control Module "E"  U0448 Invalid Data Received From Gateway "A"  U0449 Invalid Data Received From Gateway "B"  U0449 Invalid Data Received From Gateway "C"	U0429	Invalid Data Received From Steering Column Control Module
U0432 Invalid Data Received From Multi-axis Acceleration Sensor Module  U0433 Invalid Data Received From Cruise Control Front Distance Range Sensor Single Sensor or Center  U0434 Invalid Data Received From Active Roll Control Module U0435 Invalid Data Received From Power Steering Control Module Rear U0436 Invalid Data Received From Differential Control Module Front U0437 Invalid Data Received From Differential Control Module Rear U0438 Invalid Data Received From Trailer Brake Control Module U0439 Invalid Data Received From All Terrain Control Module U0430 Invalid Data Received From Suspension Control Module "B" U0431 Invalid Data Received From Cruise Control Front Distance Range Sensor Left U0432 Invalid Data Received From Cruise Control Front Distance Range Sensor Right U0441 Invalid Data Received From Emissions Critical Control Information U0442 Invalid Data Received From Body Control Module "B" U0443 Invalid Data Received From Body Control Module "B" U0444 Invalid Data Received From Body Control Module "C" U0445 Invalid Data Received From Body Control Module "C" U0446 Invalid Data Received From Body Control Module "E" U0447 Invalid Data Received From Gateway "A" U0448 Invalid Data Received From Gateway "B" U0449 Invalid Data Received From Gateway "C"	U0430	Invalid Data Received From Tire Pressure Monitor Module
U0433 Invalid Data Received From Cruise Control Front Distance Range Sensor Single Sensor or Center  U0434 Invalid Data Received From Active Roll Control Module  U0435 Invalid Data Received From Power Steering Control Module Rear  U0436 Invalid Data Received From Differential Control Module Front  U0437 Invalid Data Received From Differential Control Module Rear  U0438 Invalid Data Received From Trailer Brake Control Module  U0439 Invalid Data Received From All Terrain Control Module  U043A Invalid Data Received From Suspension Control Module "B"  U043B Invalid Data Received From Cruise Control Front Distance Range Sensor Left  U043C Invalid Data Received From Cruise Control Front Distance Range Sensor Right  U0441 Invalid Data Received From EcM/PCM "B"  U0442 Invalid Data Received From Body Control Module "B"  U0443 Invalid Data Received From Body Control Module "B"  U0444 Invalid Data Received From Body Control Module "C"  U0445 Invalid Data Received From Body Control Module "C"  U0446 Invalid Data Received From Body Control Module "E"  U0447 Invalid Data Received From Gateway "A"  U0448 Invalid Data Received From Gateway "B"  U0449 Invalid Data Received From Gateway "C"	U0431	Invalid Data Received From Body Control Module "A"
Single Sensor or Center  U0434 Invalid Data Received From Active Roll Control Module  U0435 Invalid Data Received From Power Steering Control Module Rear  U0436 Invalid Data Received From Differential Control Module Front  U0437 Invalid Data Received From Differential Control Module Rear  U0438 Invalid Data Received From Trailer Brake Control Module  U0439 Invalid Data Received From All Terrain Control Module  U0430 Invalid Data Received From Suspension Control Module  U0431 Invalid Data Received From Cruise Control Front Distance Range Sensor Left  U0432 Invalid Data Received From Cruise Control Front Distance Range Sensor Right  U0431 Invalid Data Received From Emissions Critical Control Information  U0442 Invalid Data Received From ECM/PCM "B"  U0443 Invalid Data Received From Body Control Module "B"  U0444 Invalid Data Received From Body Control Module "C"  U0445 Invalid Data Received From Body Control Module "C"  U0446 Invalid Data Received From Body Control Module "E"  U0447 Invalid Data Received From Body Control Module "E"  U0448 Invalid Data Received From Gateway "A"  U0449 Invalid Data Received From Gateway "B"  U0449 Invalid Data Received From Gateway "C"	U0432	Invalid Data Received From Multi-axis Acceleration Sensor Module
Single Sensor or Center  U0434 Invalid Data Received From Active Roll Control Module  U0435 Invalid Data Received From Power Steering Control Module Rear  U0436 Invalid Data Received From Differential Control Module Front  U0437 Invalid Data Received From Differential Control Module Rear  U0438 Invalid Data Received From Trailer Brake Control Module  U0439 Invalid Data Received From All Terrain Control Module  U0430 Invalid Data Received From Suspension Control Module "B"  U0431 Invalid Data Received From Cruise Control Front Distance Range Sensor Left  U0432 Invalid Data Received From Cruise Control Front Distance Range Sensor Right  U0441 Invalid Data Received From Emissions Critical Control Information  U0442 Invalid Data Received From ECM/PCM "B"  U0443 Invalid Data Received From Body Control Module "B"  U0444 Invalid Data Received From Body Control Module "C"  U0445 Invalid Data Received From Body Control Module "C"  U0446 Invalid Data Received From Gateway "A"  U0448 Invalid Data Received From Gateway "B"  U0449 Invalid Data Received From Gateway "C"	110422	Invalid Data Received From Cruise Control Front Distance Range Sensor
U0435 Invalid Data Received From Power Steering Control Module Rear U0436 Invalid Data Received From Differential Control Module Front U0437 Invalid Data Received From Differential Control Module Rear U0438 Invalid Data Received From Trailer Brake Control Module U0439 Invalid Data Received From All Terrain Control Module U043A Invalid Data Received From Suspension Control Module "B" U043B Invalid Data Received From Cruise Control Front Distance Range Sensor Left U043C Invalid Data Received From Cruise Control Front Distance Range Sensor Right U0441 Invalid Data Received From Emissions Critical Control Information U0442 Invalid Data Received From ECM/PCM "B" U0443 Invalid Data Received From Body Control Module "B" U0444 Invalid Data Received From Body Control Module "C" U0445 Invalid Data Received From Body Control Module "C" U0446 Invalid Data Received From Body Control Module "E" U0447 Invalid Data Received From Gateway "A" U0448 Invalid Data Received From Gateway "B" U0449 Invalid Data Received From Gateway "C"	00433	Single Sensor or Center
U0436 Invalid Data Received From Differential Control Module Front U0437 Invalid Data Received From Differential Control Module Rear U0438 Invalid Data Received From Trailer Brake Control Module U0439 Invalid Data Received From All Terrain Control Module U043A Invalid Data Received From Suspension Control Module "B" U043B Invalid Data Received From Cruise Control Front Distance Range Sensor Left U043C Invalid Data Received From Cruise Control Front Distance Range Sensor Right U0441 Invalid Data Received From Emissions Critical Control Information U0442 Invalid Data Received From ECM/PCM "B" U0443 Invalid Data Received From Body Control Module "B" U0444 Invalid Data Received From Body Control Module "C" U0445 Invalid Data Received From Body Control Module "C" U0446 Invalid Data Received From Body Control Module "E" U0447 Invalid Data Received From Gateway "A" U0448 Invalid Data Received From Gateway "B" U0449 Invalid Data Received From Gateway "C"	U0434	Invalid Data Received From Active Roll Control Module
U0437 Invalid Data Received From Differential Control Module Rear U0438 Invalid Data Received From Trailer Brake Control Module U0439 Invalid Data Received From All Terrain Control Module U043A Invalid Data Received From Suspension Control Module "B" U043B Invalid Data Received From Cruise Control Front Distance Range Sensor Left U043C Invalid Data Received From Cruise Control Front Distance Range Sensor Right U0441 Invalid Data Received From Emissions Critical Control Information U0442 Invalid Data Received From ECM/PCM "B" U0443 Invalid Data Received From Body Control Module "B" U0444 Invalid Data Received From Body Control Module "C" U0445 Invalid Data Received From Body Control Module "D" U0446 Invalid Data Received From Body Control Module "E" U0447 Invalid Data Received From Gateway "A" U0448 Invalid Data Received From Gateway "B" U0449 Invalid Data Received From Gateway "C"	U0435	Invalid Data Received From Power Steering Control Module Rear
U0438 Invalid Data Received From Trailer Brake Control Module U0439 Invalid Data Received From All Terrain Control Module U043A Invalid Data Received From Suspension Control Module "B" U043B Invalid Data Received From Cruise Control Front Distance Range Sensor Left U043C Invalid Data Received From Cruise Control Front Distance Range Sensor Right U0441 Invalid Data Received From Emissions Critical Control Information U0442 Invalid Data Received From ECM/PCM "B" U0443 Invalid Data Received From Body Control Module "B" U0444 Invalid Data Received From Body Control Module "C" U0445 Invalid Data Received From Body Control Module "D" U0446 Invalid Data Received From Body Control Module "E" U0447 Invalid Data Received From Gateway "A" U0448 Invalid Data Received From Gateway "B" U0449 Invalid Data Received From Gateway "C"	U0436	Invalid Data Received From Differential Control Module Front
U0439 Invalid Data Received From All Terrain Control Module U043A Invalid Data Received From Suspension Control Module "B" U043B Invalid Data Received From Cruise Control Front Distance Range Sensor Left U043C Invalid Data Received From Cruise Control Front Distance Range Sensor Right U0441 Invalid Data Received From Emissions Critical Control Information U0442 Invalid Data Received From ECM/PCM "B" U0443 Invalid Data Received From Body Control Module "B" U0444 Invalid Data Received From Body Control Module "C" U0445 Invalid Data Received From Body Control Module "D" U0446 Invalid Data Received From Body Control Module "E" U0447 Invalid Data Received From Gateway "A" U0448 Invalid Data Received From Gateway "B" U0449 Invalid Data Received From Gateway "C"	U0437	Invalid Data Received From Differential Control Module Rear
U043A Invalid Data Received From Suspension Control Module "B"  U043B Invalid Data Received From Cruise Control Front Distance Range Sensor Left  U043C Invalid Data Received From Cruise Control Front Distance Range Sensor Right  U0441 Invalid Data Received From Emissions Critical Control Information  U0442 Invalid Data Received From ECM/PCM "B"  U0443 Invalid Data Received From Body Control Module "B"  U0444 Invalid Data Received From Body Control Module "C"  U0445 Invalid Data Received From Body Control Module "D"  U0446 Invalid Data Received From Body Control Module "E"  U0447 Invalid Data Received From Gateway "A"  U0448 Invalid Data Received From Gateway "B"  U0449 Invalid Data Received From Gateway "C"	U0438	Invalid Data Received From Trailer Brake Control Module
U043B Invalid Data Received From Cruise Control Front Distance Range Sensor Left U043C Invalid Data Received From Cruise Control Front Distance Range Sensor Right U0441 Invalid Data Received From Emissions Critical Control Information U0442 Invalid Data Received From ECM/PCM "B"  U0443 Invalid Data Received From Body Control Module "B" U0444 Invalid Data Received From Body Control Module "C" U0445 Invalid Data Received From Body Control Module "D" U0446 Invalid Data Received From Body Control Module "E" U0447 Invalid Data Received From Gateway "A" U0448 Invalid Data Received From Gateway "B" U0449 Invalid Data Received From Gateway "C"	U0439	Invalid Data Received From All Terrain Control Module
U043C Invalid Data Received From Cruise Control Front Distance Range Sensor Right U0441 Invalid Data Received From Emissions Critical Control Information U0442 Invalid Data Received From ECM/PCM "B" U0443 Invalid Data Received From Body Control Module "B" U0444 Invalid Data Received From Body Control Module "C" U0445 Invalid Data Received From Body Control Module "D" U0446 Invalid Data Received From Body Control Module "E" U0447 Invalid Data Received From Gateway "A" U0448 Invalid Data Received From Gateway "B" U0449 Invalid Data Received From Gateway "C"	U043A	Invalid Data Received From Suspension Control Module "B"
U0441 Invalid Data Received From Emissions Critical Control Information U0442 Invalid Data Received From ECM/PCM "B"  U0443 Invalid Data Received From Body Control Module "B"  U0444 Invalid Data Received From Body Control Module "C"  U0445 Invalid Data Received From Body Control Module "D"  U0446 Invalid Data Received From Body Control Module "E"  U0447 Invalid Data Received From Gateway "A"  U0448 Invalid Data Received From Gateway "B"  U0449 Invalid Data Received From Gateway "C"	U043B	Invalid Data Received From Cruise Control Front Distance Range Sensor Left
U0442 Invalid Data Received From ECM/PCM "B"  U0443 Invalid Data Received From Body Control Module "B"  U0444 Invalid Data Received From Body Control Module "C"  U0445 Invalid Data Received From Body Control Module "D"  U0446 Invalid Data Received From Body Control Module "E"  U0447 Invalid Data Received From Gateway "A"  U0448 Invalid Data Received From Gateway "B"  U0449 Invalid Data Received From Gateway "C"	U043C	Invalid Data Received From Cruise Control Front Distance Range Sensor Right
U0443 Invalid Data Received From Body Control Module "B" U0444 Invalid Data Received From Body Control Module "C" U0445 Invalid Data Received From Body Control Module "D" U0446 Invalid Data Received From Body Control Module "E" U0447 Invalid Data Received From Gateway "A" U0448 Invalid Data Received From Gateway "B" U0449 Invalid Data Received From Gateway "C"	U0441	Invalid Data Received From Emissions Critical Control Information
U0444 Invalid Data Received From Body Control Module "C" U0445 Invalid Data Received From Body Control Module "D" U0446 Invalid Data Received From Body Control Module "E" U0447 Invalid Data Received From Gateway "A" U0448 Invalid Data Received From Gateway "B" U0449 Invalid Data Received From Gateway "C"	U0442	Invalid Data Received From ECM/PCM "B"
U0445 Invalid Data Received From Body Control Module "D" U0446 Invalid Data Received From Body Control Module "E" U0447 Invalid Data Received From Gateway "A" U0448 Invalid Data Received From Gateway "B" U0449 Invalid Data Received From Gateway "C"	U0443	Invalid Data Received From Body Control Module "B"
U0446 Invalid Data Received From Body Control Module "E" U0447 Invalid Data Received From Gateway "A" U0448 Invalid Data Received From Gateway "B" U0449 Invalid Data Received From Gateway "C"	U0444	Invalid Data Received From Body Control Module "C"
U0447 Invalid Data Received From Gateway "A"  U0448 Invalid Data Received From Gateway "B"  U0449 Invalid Data Received From Gateway "C"	U0445	Invalid Data Received From Body Control Module "D"
U0448 Invalid Data Received From Gateway "B" U0449 Invalid Data Received From Gateway "C"	U0446	Invalid Data Received From Body Control Module "E"
U0449 Invalid Data Received From Gateway "C"	U0447	Invalid Data Received From Gateway "A"
· · · · · · · · · · · · · · · · · · ·	U0448	Invalid Data Received From Gateway "B"
U044A Invalid Data Received From Gateway "D"	U0449	Invalid Data Received From Gateway "C"
	U044A	Invalid Data Received From Gateway "D"

U0452 Invalid Data Received From Restraints Control Module U0453 Invalid Data Received From Restraints Control Module Left U0454 Invalid Data Received From Side Restraints Control Module Right U0454 Invalid Data Received From Side Restraints Control Module Right U0455 Invalid Data Received From Restraints Occupant Classification System Module U0456 Invalid Data Received From Coolant Temperature Control Module U0457 Invalid Data Received From Information Center "A" U0458 Invalid Data Received From Information Center "B" U0459 Invalid Data Received From Parking Assist Control Module U0451 Invalid Data Received From Parking Assist Control Module U0462 Invalid Data Received From Audible Alert Control Module U0462 Invalid Data Received From Navigation Display Module U0463 Invalid Data Received From Navigation Display Module U0464 Invalid Data Received From Navigation Module U0465 Invalid Data Received From PTO Control Module U0466 Invalid Data Received From HVAC Control Module U0466 Invalid Data Received From Fuel Additive Control Module U0468 Invalid Data Received From Fuel Cell Control Module U0468 Invalid Data Received From Starter / Generator Control Module U0468 Invalid Data Received From Starter / Generator Control Module U0468 Invalid Data Received From Starter / Generator Control Module U0468 Invalid Data Received From Starter / Generator Control Module U0469 Invalid Data Received From "Restraints System Sensor B" U0471 Invalid Data Received From "Restraints System Sensor B" U0472 Invalid Data Received From "Restraints System Sensor B" U0473 Invalid Data Received From "Restraints System Sensor B" U0474 Invalid Data Received From "Restraints System Sensor C" U0475 Invalid Data Received From "Restraints System Sensor C" U0476 Invalid Data Received From "Restraints System Sensor C" U0477 Invalid Data Received From "Restraints System Sensor F" U0478 Invalid Data Received From "Restraints System Sensor F" U0479 Invalid Data Received From "Restraints System Sensor H" U0479 Invalid Data Received From "Restraints Sy		<del>-</del>
U0453 Invalid Data Received From Side Restraints Control Module Left U0454 Invalid Data Received From Side Restraints Control Module Right U0455 Invalid Data Received From Restraints Occupant Classification System Module U0456 Invalid Data Received From Coolant Temperature Control Module U0457 Invalid Data Received From Information Center "A" U0458 Invalid Data Received From Information Center "B" U0459 Invalid Data Received From Head Up Display U0450 Invalid Data Received From Head Up Display U0451 Invalid Data Received From Parking Assist Control Module "A" U0461 Invalid Data Received From Audible Alert Control Module U0462 Invalid Data Received From Navigation Display Module U0463 Invalid Data Received From Navigation Display Module U0464 Invalid Data Received From Navigation Control Module U0465 Invalid Data Received From Navigation Control Module U0466 Invalid Data Received From PTO Control Module U0466 Invalid Data Received From PTO Control Module U0466 Invalid Data Received From Fuel Additive Control Module U0468 Invalid Data Received From Fuel Cell Control Module U0469 Invalid Data Received From Starter / Generator Control Module U0469 Invalid Data Received From Starter / Generator Control Module U0469 Invalid Data Received From Starter / Generator Control Module U0469 Invalid Data Received From Starter / Sensor D" U0471 Invalid Data Received From "Restraints System Sensor A" U0472 Invalid Data Received From "Restraints System Sensor B" U0473 Invalid Data Received From "Restraints System Sensor C" U0474 Invalid Data Received From "Restraints System Sensor C" U0475 Invalid Data Received From "Restraints System Sensor F" U0476 Invalid Data Received From "Restraints System Sensor F" U0477 Invalid Data Received From "Restraints System Sensor F" U0478 Invalid Data Received From "Restraints System Sensor F" U0479 Invalid Data Received From "Restraints System Sensor F" U0470 Invalid Data Received From "Restraints System Sensor F" U0471 Invalid Data Received From "Restraints System Sensor F" U0472 Invalid Data	U0451	Invalid Data Received From Gateway "E"
U0454 Invalid Data Received From Side Restraints Control Module Right U0455 Invalid Data Received From Restraints Occupant Classification System Module U0456 Invalid Data Received From Roolant Temperature Control Module U0457 Invalid Data Received From Information Center "A" U0458 Invalid Data Received From Information Center "B" U0459 Invalid Data Received From Head Up Display U045A Invalid Data Received From Head Up Display U045A Invalid Data Received From Parking Assist Control Module "A" U0461 Invalid Data Received From Audible Alert Control Module U0462 Invalid Data Received From Navigation Display Module U0463 Invalid Data Received From Navigation Display Module U0464 Invalid Data Received From Navigation Octorlol Module U0465 Invalid Data Received From PTO Control Module U0466 Invalid Data Received From PTO Control Module U0466 Invalid Data Received From HVAC Control Module Rear U0467 Invalid Data Received From Fuel Additive Control Module U0468 Invalid Data Received From Starter / Generator Control Module U0469 Invalid Data Received From Starter / Generator Control Module U046A Invalid Data Received From Starter / Generator Control Module U046B Invalid Data Received From Global Positioning System Module U046B Invalid Data Received From "Restraints System Sensor A" U0472 Invalid Data Received From "Restraints System Sensor B" U0473 Invalid Data Received From "Restraints System Sensor C" U0474 Invalid Data Received From "Restraints System Sensor C" U0475 Invalid Data Received From "Restraints System Sensor D" U0476 Invalid Data Received From "Restraints System Sensor C" U0477 Invalid Data Received From "Restraints System Sensor D" U0478 Invalid Data Received From "Restraints System Sensor D" U0479 Invalid Data Received From "Restraints System Sensor D" U0470 Invalid Data Received From "Restraints System Sensor D" U0471 Invalid Data Received From "Restraints System Sensor D" U0472 Invalid Data Received From "Restraints System Sensor N" U0479 Invalid Data Received From "Restraints System Sensor N" U0470 Inv	U0452	Invalid Data Received From Restraints Control Module
U0455 Invalid Data Received From Restraints Occupant Classification System Module U0456 Invalid Data Received From Coolant Temperature Control Module U0457 Invalid Data Received From Information Center "A" U0458 Invalid Data Received From Information Center "B" U0459 Invalid Data Received From Head Up Display U045A Invalid Data Received From Parking Assist Control Module "A" U0461 Invalid Data Received From Audible Alert Control Module U0462 Invalid Data Received From Compass Module U0463 Invalid Data Received From Navigation Display Module U0464 Invalid Data Received From Navigation Display Module U0465 Invalid Data Received From PTO Control Module U0466 Invalid Data Received From HVAC Control Module U0467 Invalid Data Received From PTO Control Module U0468 Invalid Data Received From Fuel Additive Control Module U0469 Invalid Data Received From Fuel Cell Control Module U0460 Invalid Data Received From Starter / Generator Control Module U0460 Invalid Data Received From Starter / Generator Control Module U0461 Invalid Data Received From Starter / Generator Control Module U0462 Invalid Data Received From Starter / Generator Control Module U0463 Invalid Data Received From "Restraints System Sensor A" U0471 Invalid Data Received From "Restraints System Sensor B" U0472 Invalid Data Received From "Restraints System Sensor B" U0473 Invalid Data Received From "Restraints System Sensor C" U0474 Invalid Data Received From "Restraints System Sensor C" U0475 Invalid Data Received From "Restraints System Sensor D" U0476 Invalid Data Received From "Restraints System Sensor D" U0477 Invalid Data Received From "Restraints System Sensor F" U0478 Invalid Data Received From "Restraints System Sensor F" U0479 Invalid Data Received From "Restraints System Sensor F" U0470 Invalid Data Received From "Restraints System Sensor F" U0471 Invalid Data Received From "Restraints System Sensor F" U0472 Invalid Data Received From "Restraints System Sensor F" U0473 Invalid Data Received From "Restraints System Sensor F" U0474 Invalid Data Rece	U0453	Invalid Data Received From Side Restraints Control Module Left
U0456 Invalid Data Received From Coolant Temperature Control Module U0457 Invalid Data Received From Information Center "A"  U0458 Invalid Data Received From Information Center "B"  U0459 Invalid Data Received From Head Up Display  U045A Invalid Data Received From Parking Assist Control Module "A"  U0461 Invalid Data Received From Audible Alert Control Module U0462 Invalid Data Received From Audible Alert Control Module U0463 Invalid Data Received From Navigation Display Module U0464 Invalid Data Received From Navigation Control Module U0465 Invalid Data Received From PTO Control Module U0466 Invalid Data Received From PTO Control Module U0466 Invalid Data Received From Fuel Additive Control Module U0467 Invalid Data Received From Fuel Cell Control Module U0468 Invalid Data Received From Starter / Generator Control Module U0469 Invalid Data Received From Surroof Control Module U0460 Invalid Data Received From Surroof Control Module U0461 Invalid Data Received From Global Positioning System Module U0462 Invalid Data Received From "Restraints System Sensor A" U0472 Invalid Data Received From "Restraints System Sensor C" U0473 Invalid Data Received From "Restraints System Sensor C" U0474 Invalid Data Received From "Restraints System Sensor C" U0475 Invalid Data Received From "Restraints System Sensor C" U0476 Invalid Data Received From "Restraints System Sensor F" U0477 Invalid Data Received From "Restraints System Sensor F" U0478 Invalid Data Received From "Restraints System Sensor F" U0479 Invalid Data Received From "Restraints System Sensor F" U0470 Invalid Data Received From "Restraints System Sensor F" U0471 Invalid Data Received From "Restraints System Sensor F" U0472 Invalid Data Received From "Restraints System Sensor F" U0473 Invalid Data Received From "Restraints System Sensor F" U0476 Invalid Data Received From "Restraints System Sensor F" U0477 Invalid Data Received From "Restraints System Sensor F" U0478 Invalid Data Received From "Restraints System Sensor I" U0479 Invalid Data Received From "Restrain	U0454	Invalid Data Received From Side Restraints Control Module Right
U0457 Invalid Data Received From Information Center "A"  U0458 Invalid Data Received From Information Center "B"  U0459 Invalid Data Received From Head Up Display  U045A Invalid Data Received From Parking Assist Control Module "A"  U0461 Invalid Data Received From Audible Alert Control Module  U0462 Invalid Data Received From Compass Module  U0463 Invalid Data Received From Navigation Display Module  U0464 Invalid Data Received From Navigation Display Module  U0465 Invalid Data Received From Navigation Control Module  U0466 Invalid Data Received From PTO Control Module Rear  U0467 Invalid Data Received From HVAC Control Module Rear  U0468 Invalid Data Received From Fuel Additive Control Module  U0469 Invalid Data Received From Starter / Generator Control Module  U0469 Invalid Data Received From Starter / Generator Control Module  U0460 Invalid Data Received From Sunroof Control Module  U0461 Invalid Data Received From Global Positioning System Module  U0462 Invalid Data Received From Global Positioning System Module  U0463 Invalid Data Received From "Restraints System Sensor A"  U0471 Invalid Data Received From "Restraints System Sensor B"  U0472 Invalid Data Received From "Restraints System Sensor C"  U0474 Invalid Data Received From "Restraints System Sensor C"  U0475 Invalid Data Received From "Restraints System Sensor C"  U0476 Invalid Data Received From "Restraints System Sensor F"  U0477 Invalid Data Received From "Restraints System Sensor F"  U0478 Invalid Data Received From "Restraints System Sensor F"  U0479 Invalid Data Received From "Restraints System Sensor F"  U0470 Invalid Data Received From "Restraints System Sensor F"  U0471 Invalid Data Received From "Restraints System Sensor F"  U0472 Invalid Data Received From "Restraints System Sensor F"  U0475 Invalid Data Received From "Restraints System Sensor F"  U0476 Invalid Data Received From "Restraints System Sensor F"  U0477 Invalid Data Received From "Restraints System Sensor F"  U0478 Invalid Data Received From "Restraints System Sensor F"  U0479	U0455	Invalid Data Received From Restraints Occupant Classification System Module
U0458 Invalid Data Received From Information Center "B"  U0459 Invalid Data Received From Head Up Display  U045A Invalid Data Received From Parking Assist Control Module "A"  U0461 Invalid Data Received From Audible Alert Control Module  U0462 Invalid Data Received From Compass Module  U0463 Invalid Data Received From Navigation Display Module  U0464 Invalid Data Received From Navigation Control Module  U0465 Invalid Data Received From PTO Control Module  U0466 Invalid Data Received From HVAC Control Module Rear  U0467 Invalid Data Received From Fuel Additive Control Module  U0468 Invalid Data Received From Fuel Cell Control Module  U0469 Invalid Data Received From Surroof Control Module  U0460 Invalid Data Received From Surroof Control Module  U0461 Invalid Data Received From Surroof Control Module  U0462 Invalid Data Received From Surroof Control Module  U0463 Invalid Data Received From Surroof Control Module  U0464 Invalid Data Received From Winton Control Module  U0465 Invalid Data Received From Winton System Module  U0466 Invalid Data Received From "Restraints System Sensor A"  U0471 Invalid Data Received From "Restraints System Sensor B"  U0472 Invalid Data Received From "Restraints System Sensor C"  U0473 Invalid Data Received From "Restraints System Sensor C"  U0474 Invalid Data Received From "Restraints System Sensor F"  U0475 Invalid Data Received From "Restraints System Sensor F"  U0476 Invalid Data Received From "Restraints System Sensor F"  U0477 Invalid Data Received From "Restraints System Sensor F"  U0478 Invalid Data Received From "Restraints System Sensor F"  U0479 Invalid Data Received From "Restraints System Sensor F"  U0470 Invalid Data Received From "Restraints System Sensor F"  U0471 Invalid Data Received From "Restraints System Sensor F"  U0472 Invalid Data Received From "Restraints System Sensor F"  U0479 Invalid Data Received From "Restraints System Sensor F"  U0470 Invalid Data Received From "Restraints System Sensor F"  U0471 Invalid Data Received From "Restraints System Sensor F"  U	U0456	Invalid Data Received From Coolant Temperature Control Module
U0459 Invalid Data Received From Head Up Display U045A Invalid Data Received From Parking Assist Control Module "A" U0461 Invalid Data Received From Audible Alert Control Module U0462 Invalid Data Received From Compass Module U0463 Invalid Data Received From Navigation Display Module U0464 Invalid Data Received From Navigation Control Module U0465 Invalid Data Received From PTO Control Module U0466 Invalid Data Received From HVAC Control Module Rear U0467 Invalid Data Received From Fuel Additive Control Module U0468 Invalid Data Received From Fuel Cell Control Module U0469 Invalid Data Received From Starter / Generator Control Module U0460 Invalid Data Received From Starter / Generator Control Module U0460 Invalid Data Received From Sunroof Control Module U0460 Invalid Data Received From Sunroof Control Module U0461 Invalid Data Received From Global Positioning System Module U0462 Invalid Data Received From "Restraints System Sensor A" U0471 Invalid Data Received From "Restraints System Sensor B" U0472 Invalid Data Received From "Restraints System Sensor C" U0473 Invalid Data Received From "Restraints System Sensor C" U0474 Invalid Data Received From "Restraints System Sensor F" U0475 Invalid Data Received From "Restraints System Sensor F" U0476 Invalid Data Received From "Restraints System Sensor F" U0477 Invalid Data Received From "Restraints System Sensor F" U0478 Invalid Data Received From "Restraints System Sensor F" U0479 Invalid Data Received From "Restraints System Sensor F" U0470 Invalid Data Received From "Restraints System Sensor F" U0471 Invalid Data Received From "Restraints System Sensor F" U0472 Invalid Data Received From "Restraints System Sensor F" U0475 Invalid Data Received From "Restraints System Sensor F" U0476 Invalid Data Received From "Restraints System Sensor F" U0477 Invalid Data Received From "Restraints System Sensor F" U0478 Invalid Data Received From "Restraints System Sensor F" U0479 Invalid Data Received From "Restraints System Sensor F" U0476 Invalid Data Received From "Restrain	U0457	Invalid Data Received From Information Center "A"
U045A Invalid Data Received From Parking Assist Control Module "A"  U0461 Invalid Data Received From Audible Alert Control Module  U0462 Invalid Data Received From Compass Module  U0463 Invalid Data Received From Navigation Display Module  U0464 Invalid Data Received From Navigation Control Module  U0465 Invalid Data Received From PTO Control Module  U0466 Invalid Data Received From HVAC Control Module Rear  U0467 Invalid Data Received From Fuel Additive Control Module  U0468 Invalid Data Received From Fuel Cell Control Module  U0469 Invalid Data Received From Starter / Generator Control Module  U0460 Invalid Data Received From Starter / Generator Control Module  U0461 Invalid Data Received From Sunroof Control Module  U0462 Invalid Data Received From Global Positioning System Module  U0463 Invalid Data Received From "Restraints System Sensor A"  U0471 Invalid Data Received From "Restraints System Sensor B"  U0472 Invalid Data Received From "Restraints System Sensor B"  U0473 Invalid Data Received From "Restraints System Sensor D"  U0474 Invalid Data Received From "Restraints System Sensor D"  U0475 Invalid Data Received From "Restraints System Sensor F"  U0476 Invalid Data Received From "Restraints System Sensor F"  U0477 Invalid Data Received From "Restraints System Sensor F"  U0478 Invalid Data Received From "Restraints System Sensor F"  U0479 Invalid Data Received From "Restraints System Sensor F"  U0470 Invalid Data Received From "Restraints System Sensor F"  U0471 Invalid Data Received From "Restraints System Sensor F"  U0472 Invalid Data Received From "Restraints System Sensor F"  U0474 Invalid Data Received From "Restraints System Sensor F"  U0475 Invalid Data Received From "Restraints System Sensor F"  U0476 Invalid Data Received From "Restraints System Sensor F"  U0477 Invalid Data Received From "Restraints System Sensor F"  U0478 Invalid Data Received From "Restraints System Sensor F"  U0479 Invalid Data Received From "Restraints System Sensor F"  U0470 Invalid Data Received From "Restraints System S	U0458	Invalid Data Received From Information Center "B"
U0461 Invalid Data Received From Audible Alert Control Module U0462 Invalid Data Received From Compass Module U0463 Invalid Data Received From Navigation Display Module U0464 Invalid Data Received From Navigation Control Module U0465 Invalid Data Received From PTO Control Module U0466 Invalid Data Received From HVAC Control Module U0467 Invalid Data Received From Fuel Additive Control Module U0468 Invalid Data Received From Fuel Cell Control Module U0469 Invalid Data Received From Starter / Generator Control Module U0460 Invalid Data Received From Sunroof Control Module U0461 Invalid Data Received From Global Positioning System Module U0462 Invalid Data Received From Global Positioning System Module U0463 Invalid Data Received From "Restraints System Sensor A" U0471 Invalid Data Received From "Restraints System Sensor B" U0472 Invalid Data Received From "Restraints System Sensor B" U0473 Invalid Data Received From "Restraints System Sensor C" U0474 Invalid Data Received From "Restraints System Sensor B" U0475 Invalid Data Received From "Restraints System Sensor B" U0476 Invalid Data Received From "Restraints System Sensor B" U0477 Invalid Data Received From "Restraints System Sensor B" U0478 Invalid Data Received From "Restraints System Sensor B" U0479 Invalid Data Received From "Restraints System Sensor B" U0479 Invalid Data Received From "Restraints System Sensor B" U0470 Invalid Data Received From "Restraints System Sensor B" U0471 Invalid Data Received From "Restraints System Sensor B" U0472 Invalid Data Received From "Restraints System Sensor B" U0473 Invalid Data Received From "Restraints System Sensor B" U0474 Invalid Data Received From "Restraints System Sensor B" U0475 Invalid Data Received From "Restraints System Sensor B" U0476 Invalid Data Received From "Restraints System Sensor B" U0477 Invalid Data Received From "Restraints System Sensor B" U0478 Invalid Data Received From "Restraints System Sensor B" U0479 Invalid Data Received From "Restraints System Sensor B" U0470 Invalid Data Received From "R	U0459	Invalid Data Received From Head Up Display
U0462 Invalid Data Received From Compass Module U0463 Invalid Data Received From Navigation Display Module U0464 Invalid Data Received From Navigation Control Module U0465 Invalid Data Received From PTO Control Module U0466 Invalid Data Received From HVAC Control Module Rear U0467 Invalid Data Received From Fuel Additive Control Module U0468 Invalid Data Received From Fuel Cell Control Module U0469 Invalid Data Received From Starter / Generator Control Module U0460 Invalid Data Received From Starter / Generator Control Module U0461 Invalid Data Received From Sunroof Control Module U0462 Invalid Data Received From Global Positioning System Module U0463 Invalid Data Received From "Restraints System Sensor A" U0471 Invalid Data Received From "Restraints System Sensor B" U0472 Invalid Data Received From "Restraints System Sensor C" U0473 Invalid Data Received From "Restraints System Sensor D" U0474 Invalid Data Received From "Restraints System Sensor D" U0475 Invalid Data Received From "Restraints System Sensor E" U0476 Invalid Data Received From "Restraints System Sensor F" U0477 Invalid Data Received From "Restraints System Sensor F" U0478 Invalid Data Received From "Restraints System Sensor H" U0479 Invalid Data Received From "Restraints System Sensor I" U0470 Invalid Data Received From "Restraints System Sensor I" U0471 Invalid Data Received From "Restraints System Sensor I" U0472 Invalid Data Received From "Restraints System Sensor I" U0473 Invalid Data Received From "Restraints System Sensor I" U0474 Invalid Data Received From "Restraints System Sensor I" U0475 Invalid Data Received From "Restraints System Sensor I" U0476 Invalid Data Received From "Restraints System Sensor I" U0477 Invalid Data Received From "Restraints System Sensor I" U0478 Invalid Data Received From "Restraints System Sensor I" U0479 Invalid Data Received From "Restraints System Sensor I" U0470 Invalid Data Received From Seatbelt Pretensioner Module "A" U0471 Invalid Data Received From Seatbelt Pretensioner Module "B"	U045A	Invalid Data Received From Parking Assist Control Module "A"
U0463 Invalid Data Received From Navigation Display Module U0464 Invalid Data Received From Navigation Control Module U0465 Invalid Data Received From PTO Control Module U0466 Invalid Data Received From HVAC Control Module Rear U0467 Invalid Data Received From Fuel Additive Control Module U0468 Invalid Data Received From Fuel Cell Control Module U0469 Invalid Data Received From Starter / Generator Control Module U0460 Invalid Data Received From Starter / Generator Control Module U0461 Invalid Data Received From Sunroof Control Module U0462 Invalid Data Received From Global Positioning System Module U0463 Invalid Data Received From "Restraints System Sensor A" U0471 Invalid Data Received From "Restraints System Sensor B" U0472 Invalid Data Received From "Restraints System Sensor C" U0473 Invalid Data Received From "Restraints System Sensor D" U0474 Invalid Data Received From "Restraints System Sensor D" U0475 Invalid Data Received From "Restraints System Sensor E" U0476 Invalid Data Received From "Restraints System Sensor F" U0477 Invalid Data Received From "Restraints System Sensor F" U0478 Invalid Data Received From "Restraints System Sensor H" U0479 Invalid Data Received From "Restraints System Sensor I" U0470 Invalid Data Received From "Restraints System Sensor I" U0471 Invalid Data Received From "Restraints System Sensor I" U0472 Invalid Data Received From "Restraints System Sensor I" U0473 Invalid Data Received From "Restraints System Sensor I" U0474 Invalid Data Received From "Restraints System Sensor I" U0475 Invalid Data Received From "Restraints System Sensor I" U0476 Invalid Data Received From "Restraints System Sensor I" U0477 Invalid Data Received From "Restraints System Sensor I" U0476 Invalid Data Received From "Restraints System Sensor I" U0477 Invalid Data Received From "Restraints System Sensor I" U0478 Invalid Data Received From "Restraints System Sensor I" U0479 Invalid Data Received From "Restraints System Sensor I" U0479 Invalid Data Received From "Restraints System Sensor I" U0479 Invalid	U0461	Invalid Data Received From Audible Alert Control Module
U0464 Invalid Data Received From Navigation Control Module  U0465 Invalid Data Received From PTO Control Module  U0466 Invalid Data Received From HVAC Control Module Rear  U0467 Invalid Data Received From Fuel Additive Control Module  U0468 Invalid Data Received From Fuel Cell Control Module  U0469 Invalid Data Received From Starter / Generator Control Module  U046A Invalid Data Received From Sunroof Control Module  U046B Invalid Data Received From Global Positioning System Module  U0471 Invalid Data Received From "Restraints System Sensor A"  U0472 Invalid Data Received From "Restraints System Sensor B"  U0473 Invalid Data Received From "Restraints System Sensor C"  U0474 Invalid Data Received From "Restraints System Sensor D"  U0475 Invalid Data Received From "Restraints System Sensor F"  U0476 Invalid Data Received From "Restraints System Sensor F"  U0477 Invalid Data Received From "Restraints System Sensor F"  U0478 Invalid Data Received From "Restraints System Sensor F"  U0479 Invalid Data Received From "Restraints System Sensor I"  U0470 Invalid Data Received From "Restraints System Sensor I"  U0471 Invalid Data Received From "Restraints System Sensor I"  U0472 Invalid Data Received From "Restraints System Sensor I"  U0473 Invalid Data Received From "Restraints System Sensor I"  U0474 Invalid Data Received From "Restraints System Sensor I"  U0475 Invalid Data Received From "Restraints System Sensor I"  U0476 Invalid Data Received From "Restraints System Sensor I"  U0477 Invalid Data Received From "Restraints System Sensor I"  U0478 Invalid Data Received From "Restraints System Sensor I"  U0479 Invalid Data Received From "Restraints System Sensor I"  U0470 Invalid Data Received From "Restraints System Sensor I"  U0471 Invalid Data Received From "Restraints System Sensor I"  U0475 Invalid Data Received From "Restraints System Sensor I"  U0476 Invalid Data Received From "Restraints System Sensor I"  U0477 Invalid Data Received From "Restraints System Sensor I"	U0462	Invalid Data Received From Compass Module
U0465 Invalid Data Received From PTO Control Module  U0466 Invalid Data Received From HVAC Control Module Rear  U0467 Invalid Data Received From Fuel Additive Control Module  U0468 Invalid Data Received From Fuel Cell Control Module  U0469 Invalid Data Received From Starter / Generator Control Module  U046A Invalid Data Received From Sunroof Control Module  U046B Invalid Data Received From Global Positioning System Module  U0471 Invalid Data Received From "Restraints System Sensor A"  U0472 Invalid Data Received From "Restraints System Sensor B"  U0473 Invalid Data Received From "Restraints System Sensor C"  U0474 Invalid Data Received From "Restraints System Sensor D"  U0475 Invalid Data Received From "Restraints System Sensor E"  U0476 Invalid Data Received From "Restraints System Sensor F"  U0477 Invalid Data Received From "Restraints System Sensor G"  U0478 Invalid Data Received From "Restraints System Sensor I"  U0479 Invalid Data Received From "Restraints System Sensor I"  U0470 Invalid Data Received From "Restraints System Sensor I"  U0471 Invalid Data Received From "Restraints System Sensor I"  U0472 Invalid Data Received From "Restraints System Sensor I"  U0473 Invalid Data Received From "Restraints System Sensor I"  U0474 Invalid Data Received From "Restraints System Sensor I"  U0475 Invalid Data Received From "Restraints System Sensor I"  U0476 Invalid Data Received From "Restraints System Sensor I"  U0477 Invalid Data Received From "Restraints System Sensor I"  U0478 Invalid Data Received From "Restraints System Sensor I"  U0479 Invalid Data Received From "Restraints System Sensor I"  U0470 Invalid Data Received From "Restraints System Sensor I"  U0471 Invalid Data Received From "Restraints System Sensor I"  U0475 Invalid Data Received From "Restraints System Sensor I"  U0476 Invalid Data Received From "Restraints System Sensor I"  U0477 Invalid Data Received From "Restraints System Sensor I"  U0478 Invalid Data Received From "Restraints System Sensor I"	U0463	Invalid Data Received From Navigation Display Module
U0466 Invalid Data Received From HVAC Control Module Rear  U0467 Invalid Data Received From Fuel Additive Control Module  U0468 Invalid Data Received From Fuel Cell Control Module  U0469 Invalid Data Received From Starter / Generator Control Module  U046A Invalid Data Received From Sunroof Control Module  U046B Invalid Data Received From Global Positioning System Module  U0471 Invalid Data Received From "Restraints System Sensor A"  U0472 Invalid Data Received From "Restraints System Sensor B"  U0473 Invalid Data Received From "Restraints System Sensor C"  U0474 Invalid Data Received From "Restraints System Sensor D"  U0475 Invalid Data Received From "Restraints System Sensor E"  U0476 Invalid Data Received From "Restraints System Sensor F"  U0477 Invalid Data Received From "Restraints System Sensor F"  U0478 Invalid Data Received From "Restraints System Sensor H"  U0479 Invalid Data Received From "Restraints System Sensor I"  U047A Invalid Data Received From "Restraints System Sensor I"  U047B Invalid Data Received From "Restraints System Sensor I"  U047C Invalid Data Received From "Restraints System Sensor L"  U047C Invalid Data Received From "Restraints System Sensor L"  U047D Invalid Data Received From "Restraints System Sensor N"  U047E Invalid Data Received From "Restraints System Sensor N"  U047F Invalid Data Received From "Restraints System Sensor N"  U047F Invalid Data Received From Seatbelt Pretensioner Module "A"  U0480 Invalid Data Received From Seatbelt Pretensioner Module "B"	U0464	Invalid Data Received From Navigation Control Module
U0467 Invalid Data Received From Fuel Additive Control Module  U0468 Invalid Data Received From Starter / Generator Control Module  U0469 Invalid Data Received From Starter / Generator Control Module  U046A Invalid Data Received From Sunroof Control Module  U046B Invalid Data Received From Global Positioning System Module  U0471 Invalid Data Received From "Restraints System Sensor A"  U0472 Invalid Data Received From "Restraints System Sensor B"  U0473 Invalid Data Received From "Restraints System Sensor C"  U0474 Invalid Data Received From "Restraints System Sensor D"  U0475 Invalid Data Received From "Restraints System Sensor E"  U0476 Invalid Data Received From "Restraints System Sensor F"  U0477 Invalid Data Received From "Restraints System Sensor G"  U0478 Invalid Data Received From "Restraints System Sensor H"  U0479 Invalid Data Received From "Restraints System Sensor I"  U047A Invalid Data Received From "Restraints System Sensor I"  U047B Invalid Data Received From "Restraints System Sensor I"  U047C Invalid Data Received From "Restraints System Sensor L"  U047D Invalid Data Received From "Restraints System Sensor L"  U047D Invalid Data Received From "Restraints System Sensor M"  U047E Invalid Data Received From "Restraints System Sensor M"  U047F Invalid Data Received From "Restraints System Sensor N"  U047F Invalid Data Received From Seatbelt Pretensioner Module "A"  U0480 Invalid Data Received From Seatbelt Pretensioner Module "B"	U0465	Invalid Data Received From PTO Control Module
U0468 Invalid Data Received From Fuel Cell Control Module  U0469 Invalid Data Received From Starter / Generator Control Module  U046A Invalid Data Received From Sunroof Control Module  U046B Invalid Data Received From Global Positioning System Module  U0471 Invalid Data Received From "Restraints System Sensor A"  U0472 Invalid Data Received From "Restraints System Sensor B"  U0473 Invalid Data Received From "Restraints System Sensor C"  U0474 Invalid Data Received From "Restraints System Sensor D"  U0475 Invalid Data Received From "Restraints System Sensor E"  U0476 Invalid Data Received From "Restraints System Sensor F"  U0477 Invalid Data Received From "Restraints System Sensor G"  U0478 Invalid Data Received From "Restraints System Sensor H"  U0479 Invalid Data Received From "Restraints System Sensor I"  U047A Invalid Data Received From "Restraints System Sensor I"  U047B Invalid Data Received From "Restraints System Sensor I"  U047B Invalid Data Received From "Restraints System Sensor K"  U047C Invalid Data Received From "Restraints System Sensor L"  U047D Invalid Data Received From "Restraints System Sensor N"  U047E Invalid Data Received From "Restraints System Sensor N"  U047F Invalid Data Received From "Restraints System Sensor N"  U0480 Invalid Data Received From Seatbelt Pretensioner Module "A"  U0480 Invalid Data Received From Seatbelt Pretensioner Module "B"	U0466	Invalid Data Received From HVAC Control Module Rear
U0469 Invalid Data Received From Starter / Generator Control Module U046A Invalid Data Received From Sunroof Control Module U046B Invalid Data Received From Global Positioning System Module U0471 Invalid Data Received From "Restraints System Sensor A" U0472 Invalid Data Received From "Restraints System Sensor B" U0473 Invalid Data Received From "Restraints System Sensor C" U0474 Invalid Data Received From "Restraints System Sensor D" U0475 Invalid Data Received From "Restraints System Sensor E" U0476 Invalid Data Received From "Restraints System Sensor F" U0477 Invalid Data Received From "Restraints System Sensor G" U0478 Invalid Data Received From "Restraints System Sensor H" U0479 Invalid Data Received From "Restraints System Sensor I" U0470 Invalid Data Received From "Restraints System Sensor I" U0471 Invalid Data Received From "Restraints System Sensor I" U0472 Invalid Data Received From "Restraints System Sensor I" U0473 Invalid Data Received From "Restraints System Sensor I" U0474 Invalid Data Received From "Restraints System Sensor I" U0475 Invalid Data Received From "Restraints System Sensor I" U0476 Invalid Data Received From "Restraints System Sensor I" U0477 Invalid Data Received From "Restraints System Sensor I" U0478 Invalid Data Received From "Restraints System Sensor I" U0479 Invalid Data Received From "Restraints System Sensor I" U0470 Invalid Data Received From "Restraints System Sensor I" U0477 Invalid Data Received From "Restraints System Sensor I" U0478 Invalid Data Received From "Restraints System Sensor I" U0479 Invalid Data Received From "Restraints System Sensor I" U0470 Invalid Data Received From "Restraints System Sensor I" U0471 Invalid Data Received From "Restraints System Sensor I" U0471 Invalid Data Received From "Restraints System Sensor I"	U0467	Invalid Data Received From Fuel Additive Control Module
U046A Invalid Data Received From Sunroof Control Module U046B Invalid Data Received From Global Positioning System Module U0471 Invalid Data Received From "Restraints System Sensor A" U0472 Invalid Data Received From "Restraints System Sensor B" U0473 Invalid Data Received From "Restraints System Sensor C" U0474 Invalid Data Received From "Restraints System Sensor D" U0475 Invalid Data Received From "Restraints System Sensor E" U0476 Invalid Data Received From "Restraints System Sensor F" U0477 Invalid Data Received From "Restraints System Sensor G" U0478 Invalid Data Received From "Restraints System Sensor H" U0479 Invalid Data Received From "Restraints System Sensor I" U047A Invalid Data Received From "Restraints System Sensor J" U047B Invalid Data Received From "Restraints System Sensor K" U047C Invalid Data Received From "Restraints System Sensor L" U047D Invalid Data Received From "Restraints System Sensor M" U047E Invalid Data Received From "Restraints System Sensor M" U047F Invalid Data Received From "Restraints System Sensor N" U0480 Invalid Data Received From Seatbelt Pretensioner Module "A" U0480 Invalid Data Received From Seatbelt Pretensioner Module "B"	U0468	Invalid Data Received From Fuel Cell Control Module
U046B Invalid Data Received From Global Positioning System Module U0471 Invalid Data Received From "Restraints System Sensor A" U0472 Invalid Data Received From "Restraints System Sensor B" U0473 Invalid Data Received From "Restraints System Sensor C" U0474 Invalid Data Received From "Restraints System Sensor D" U0475 Invalid Data Received From "Restraints System Sensor E" U0476 Invalid Data Received From "Restraints System Sensor F" U0477 Invalid Data Received From "Restraints System Sensor G" U0478 Invalid Data Received From "Restraints System Sensor H" U0479 Invalid Data Received From "Restraints System Sensor I" U047A Invalid Data Received From "Restraints System Sensor J" U047B Invalid Data Received From "Restraints System Sensor K" U047C Invalid Data Received From "Restraints System Sensor L" U047D Invalid Data Received From "Restraints System Sensor M" U047E Invalid Data Received From "Restraints System Sensor N" U047F Invalid Data Received From "Restraints System Sensor N" U047F Invalid Data Received From "Restraints System Sensor N" U0480 Invalid Data Received From Seatbelt Pretensioner Module "B"	U0469	Invalid Data Received From Starter / Generator Control Module
U0471 Invalid Data Received From "Restraints System Sensor A"  U0472 Invalid Data Received From "Restraints System Sensor B"  U0473 Invalid Data Received From "Restraints System Sensor C"  U0474 Invalid Data Received From "Restraints System Sensor D"  U0475 Invalid Data Received From "Restraints System Sensor E"  U0476 Invalid Data Received From "Restraints System Sensor F"  U0477 Invalid Data Received From "Restraints System Sensor G"  U0478 Invalid Data Received From "Restraints System Sensor H"  U0479 Invalid Data Received From "Restraints System Sensor I"  U047A Invalid Data Received From "Restraints System Sensor J"  U047B Invalid Data Received From "Restraints System Sensor K"  U047C Invalid Data Received From "Restraints System Sensor L"  U047D Invalid Data Received From "Restraints System Sensor M"  U047E Invalid Data Received From "Restraints System Sensor N"  U047F Invalid Data Received From "Restraints System Sensor N"  U0480 Invalid Data Received From Seatbelt Pretensioner Module "A"  U0480 Invalid Data Received From Seatbelt Pretensioner Module "B"	U046A	Invalid Data Received From Sunroof Control Module
U0472 Invalid Data Received From "Restraints System Sensor B"  U0473 Invalid Data Received From "Restraints System Sensor C"  U0474 Invalid Data Received From "Restraints System Sensor D"  U0475 Invalid Data Received From "Restraints System Sensor E"  U0476 Invalid Data Received From "Restraints System Sensor F"  U0477 Invalid Data Received From "Restraints System Sensor G"  U0478 Invalid Data Received From "Restraints System Sensor H"  U0479 Invalid Data Received From "Restraints System Sensor I"  U047A Invalid Data Received From "Restraints System Sensor J"  U047B Invalid Data Received From "Restraints System Sensor K"  U047C Invalid Data Received From "Restraints System Sensor L"  U047D Invalid Data Received From "Restraints System Sensor M"  U047E Invalid Data Received From "Restraints System Sensor N"  U047F Invalid Data Received From "Restraints System Sensor N"  U0480 Invalid Data Received From Seatbelt Pretensioner Module "B"	U046B	Invalid Data Received From Global Positioning System Module
U0473 Invalid Data Received From "Restraints System Sensor C"  U0474 Invalid Data Received From "Restraints System Sensor D"  U0475 Invalid Data Received From "Restraints System Sensor E"  U0476 Invalid Data Received From "Restraints System Sensor F"  U0477 Invalid Data Received From "Restraints System Sensor G"  U0478 Invalid Data Received From "Restraints System Sensor H"  U0479 Invalid Data Received From "Restraints System Sensor I"  U047A Invalid Data Received From "Restraints System Sensor J"  U047B Invalid Data Received From "Restraints System Sensor K"  U047C Invalid Data Received From "Restraints System Sensor L"  U047D Invalid Data Received From "Restraints System Sensor M"  U047E Invalid Data Received From "Restraints System Sensor N"  U047F Invalid Data Received From Seatbelt Pretensioner Module "A"  U0480 Invalid Data Received From Seatbelt Pretensioner Module "B"	U0471	Invalid Data Received From "Restraints System Sensor A"
U0474 Invalid Data Received From "Restraints System Sensor D"  U0475 Invalid Data Received From "Restraints System Sensor E"  U0476 Invalid Data Received From "Restraints System Sensor F"  U0477 Invalid Data Received From "Restraints System Sensor G"  U0478 Invalid Data Received From "Restraints System Sensor H"  U0479 Invalid Data Received From "Restraints System Sensor I"  U047A Invalid Data Received From "Restraints System Sensor J"  U047B Invalid Data Received From "Restraints System Sensor K"  U047C Invalid Data Received From "Restraints System Sensor L"  U047D Invalid Data Received From "Restraints System Sensor M"  U047E Invalid Data Received From "Restraints System Sensor N"  U047F Invalid Data Received From "Restraints System Sensor Module "A"  U0480 Invalid Data Received From Seatbelt Pretensioner Module "B"	U0472	Invalid Data Received From "Restraints System Sensor B"
U0475 Invalid Data Received From "Restraints System Sensor E"  U0476 Invalid Data Received From "Restraints System Sensor F"  U0477 Invalid Data Received From "Restraints System Sensor G"  U0478 Invalid Data Received From "Restraints System Sensor H"  U0479 Invalid Data Received From "Restraints System Sensor I"  U047A Invalid Data Received From "Restraints System Sensor J"  U047B Invalid Data Received From "Restraints System Sensor K"  U047C Invalid Data Received From "Restraints System Sensor L"  U047D Invalid Data Received From "Restraints System Sensor M"  U047E Invalid Data Received From "Restraints System Sensor N"  U047F Invalid Data Received From "Restraints System Sensor N"  U0480 Invalid Data Received From Seatbelt Pretensioner Module "B"	U0473	Invalid Data Received From "Restraints System Sensor C"
U0476 Invalid Data Received From "Restraints System Sensor F"  U0477 Invalid Data Received From "Restraints System Sensor G"  U0478 Invalid Data Received From "Restraints System Sensor H"  U0479 Invalid Data Received From "Restraints System Sensor I"  U047A Invalid Data Received From "Restraints System Sensor J"  U047B Invalid Data Received From "Restraints System Sensor K"  U047C Invalid Data Received From "Restraints System Sensor L"  U047D Invalid Data Received From "Restraints System Sensor M"  U047E Invalid Data Received From "Restraints System Sensor N"  U047F Invalid Data Received From Seatbelt Pretensioner Module "A"  U0480 Invalid Data Received From Seatbelt Pretensioner Module "B"	U0474	Invalid Data Received From "Restraints System Sensor D"
U0477 Invalid Data Received From "Restraints System Sensor G"  U0478 Invalid Data Received From "Restraints System Sensor H"  U0479 Invalid Data Received From "Restraints System Sensor I"  U047A Invalid Data Received From "Restraints System Sensor J"  U047B Invalid Data Received From "Restraints System Sensor K"  U047C Invalid Data Received From "Restraints System Sensor L"  U047D Invalid Data Received From "Restraints System Sensor M"  U047E Invalid Data Received From "Restraints System Sensor N"  U047F Invalid Data Received From Seatbelt Pretensioner Module "A"  U0480 Invalid Data Received From Seatbelt Pretensioner Module "B"	U0475	Invalid Data Received From "Restraints System Sensor E"
U0478 Invalid Data Received From "Restraints System Sensor H"  U0479 Invalid Data Received From "Restraints System Sensor I"  U047A Invalid Data Received From "Restraints System Sensor J"  U047B Invalid Data Received From "Restraints System Sensor K"  U047C Invalid Data Received From "Restraints System Sensor L"  U047D Invalid Data Received From "Restraints System Sensor M"  U047E Invalid Data Received From "Restraints System Sensor N"  U047F Invalid Data Received From Seatbelt Pretensioner Module "A"  U0480 Invalid Data Received From Seatbelt Pretensioner Module "B"	U0476	Invalid Data Received From "Restraints System Sensor F"
U0479 Invalid Data Received From "Restraints System Sensor I"  U047A Invalid Data Received From "Restraints System Sensor J"  U047B Invalid Data Received From "Restraints System Sensor K"  U047C Invalid Data Received From "Restraints System Sensor L"  U047D Invalid Data Received From "Restraints System Sensor M"  U047E Invalid Data Received From "Restraints System Sensor N"  U047F Invalid Data Received From Seatbelt Pretensioner Module "A"  U0480 Invalid Data Received From Seatbelt Pretensioner Module "B"	U0477	Invalid Data Received From "Restraints System Sensor G"
U047A Invalid Data Received From "Restraints System Sensor J"  U047B Invalid Data Received From "Restraints System Sensor K"  U047C Invalid Data Received From "Restraints System Sensor L"  U047D Invalid Data Received From "Restraints System Sensor M"  U047E Invalid Data Received From "Restraints System Sensor N"  U047F Invalid Data Received From "Restraints System Sensor N"  U0480 Invalid Data Received From Seatbelt Pretensioner Module "A"	U0478	Invalid Data Received From "Restraints System Sensor H"
U047B Invalid Data Received From "Restraints System Sensor K"  U047C Invalid Data Received From "Restraints System Sensor L"  U047D Invalid Data Received From "Restraints System Sensor M"  U047E Invalid Data Received From "Restraints System Sensor N"  U047F Invalid Data Received From Seatbelt Pretensioner Module "A"  U0480 Invalid Data Received From Seatbelt Pretensioner Module "B"	U0479	Invalid Data Received From "Restraints System Sensor I"
U047C Invalid Data Received From "Restraints System Sensor L"  U047D Invalid Data Received From "Restraints System Sensor M"  U047E Invalid Data Received From "Restraints System Sensor N"  U047F Invalid Data Received From Seatbelt Pretensioner Module "A"  U0480 Invalid Data Received From Seatbelt Pretensioner Module "B"	U047A	Invalid Data Received From "Restraints System Sensor J"
U047D Invalid Data Received From "Restraints System Sensor M"  U047E Invalid Data Received From "Restraints System Sensor N"  U047F Invalid Data Received From Seatbelt Pretensioner Module "A"  U0480 Invalid Data Received From Seatbelt Pretensioner Module "B"	U047B	Invalid Data Received From "Restraints System Sensor K"
U047E Invalid Data Received From "Restraints System Sensor N"  U047F Invalid Data Received From Seatbelt Pretensioner Module "A"  U0480 Invalid Data Received From Seatbelt Pretensioner Module "B"	U047C	Invalid Data Received From "Restraints System Sensor L"
U047F Invalid Data Received From Seatbelt Pretensioner Module "A"  U0480 Invalid Data Received From Seatbelt Pretensioner Module "B"	U047D	Invalid Data Received From "Restraints System Sensor M"
U0480 Invalid Data Received From Seatbelt Pretensioner Module "B"	U047E	Invalid Data Received From "Restraints System Sensor N"
	U047F	Invalid Data Received From Seatbelt Pretensioner Module "A"
U0481 Invalid Data Received From Automatic Lighting Control Module	U0480	Invalid Data Received From Seatbelt Pretensioner Module "B"
	U0481	Invalid Data Received From Automatic Lighting Control Module

U0482	Invalid Data Received From Headlamp Leveling Control Module
U0483	Invalid Data Received From Lighting Control Module Front
U0484	Invalid Data Received From Lighting Control Module Rear "A"
U0485	Invalid Data Received From Radio
U0486	Invalid Data Received From Antenna Control Module
U0487	Invalid Data Received From Audio Amplifier "A"
U0488	Invalid Data Received From Digital Disc Player/Changer Module "A"
U0489	Invalid Data Received From Digital Disc Player/Changer Module "B"
U048A	Invalid Data Received From Digital Disc Player/Changer Module "C"
U0491	Invalid Data Received From Digital Disc Player/Changer Module "D"
U0492	Invalid Data Received From Television
U0493	Invalid Data Received From Personal Computer
U0494	Invalid Data Received From "Digital Audio Control Module A"
U0495	Invalid Data Received From "Digital Audio Control Module B"
U0496	Invalid Data Received From Subscription Entertainment Receiver Module
U0497	Invalid Data Received From Entertainment Control Module Rear "A"
U0498	Invalid Data Received From Telephone Control Module
U0499	Invalid Data Received From Telematic Control Module
U049A	Invalid Data Received From "Door Control Module A"
U0501	Invalid Data Received From "Door Control Module B"
U0502	Invalid Data Received From "Door Control Module C"
U0503	Invalid Data Received From "Door Control Module D"
U0504	Invalid Data Received From "Door Control Module E"
U0505	Invalid Data Received From "Door Control Module F"
U0506	Invalid Data Received From "Door Control Module G"
U0507	Invalid Data Received From Folding Top Control Module
U0508	Invalid Data Received From Moveable Roof Control Module
U0509	Invalid Data Received From "Seat Control Module A"
U050A	Invalid Data Received From "Seat Control Module B"
U0511	Invalid Data Received From "Seat Control Module C"
U0512	Invalid Data Received From "Seat Control Module D"
U0513	Invalid Data Received From Yaw Rate Sensor Module
U0514	Invalid Data Received From Mirror Control Module
U0515	Invalid Data Received From Remote Function Actuation
U0516	Invalid Data Received From "Door Switch A"
U0517	Invalid Data Received From "Door Switch B"
U0518	Invalid Data Received From "Door Switch C"
U0519	Invalid Data Received From "Door Switch D"

U051A   Invalid Data Received From "Door Switch E"		
U0522 Invalid Data Received From "Door Switch G"  U0523 Invalid Data Received From "Door Window Motor A"  U0524 Invalid Data Received From "Door Window Motor B"  U0525 Invalid Data Received From "Door Window Motor C"  U0526 Invalid Data Received From "Door Window Motor C"  U0527 Invalid Data Received From "Door Window Motor E"  U0528 Invalid Data Received From "Door Window Motor F"  U0529 Invalid Data Received From "Door Window Motor F"  U0529 Invalid Data Received From "Door Window Motor G"  U0520 Invalid Data Received From Poor Window Motor G"  U0521 Invalid Data Received From Rear Gate Module  U0531 Invalid Data Received From Rear Gate Module  U0532 Invalid Data Received From Rein Sensing Module  U0533 Invalid Data Received From Side Obstacle Detection Control Module Right  U0534 Invalid Data Received From Side Obstacle Detection Control Module Right  U0535 Invalid Data Received From Convenience Recall Module  U0536 Invalid Data Received From Convenience Recall Module  U0537 Invalid Data Received From "Digital Audio Control Module C"  U0538 Invalid Data Received From "Digital Audio Control Module C"  U0539 Invalid Data Received From "Digital Audio Control Module C"  U0539 Invalid Data Received From "Digital Audio Control Module C"  U0530 Invalid Data Received From Image Processing Module "A"  U0530 Invalid Data Received From Image Processing Module "B"  U0531 Invalid Data Received From Image Processing Module "B"  U0542 Invalid Data Received From Headlamp Control Module "B"  U0543 Invalid Data Received From Headlamp Control Module "B"  U0544 Invalid Data Received From Headlamp Control Module "B"  U0545 Invalid Data Received From Headlamp Control Module "B"  U0546 Invalid Data Received From Headlamp Control Module "B"  U0547 Invalid Data Received From Headlamp Control Module "B"  U0548 Invalid Data Received From Seat Control Module "B"  U0549 Invalid Data Received From Seat Control Module F"  U0549 Invalid Data Received From Seat Control Module F"  U0549 Invalid Data Received From Seat Control Module F"  U054	U051A	Invalid Data Received From "Door Switch E"
U0523 Invalid Data Received From "Door Window Motor A"  U0524 Invalid Data Received From "Door Window Motor B"  U0525 Invalid Data Received From "Door Window Motor C"  U0526 Invalid Data Received From "Door Window Motor D"  U0527 Invalid Data Received From "Door Window Motor E"  U0528 Invalid Data Received From "Door Window Motor F"  U0529 Invalid Data Received From "Door Window Motor G"  U0520 Invalid Data Received From "Door Window Motor G"  U0521 Invalid Data Received From Rear Gate Module  U0531 Invalid Data Received From Rear Gate Module  U0532 Invalid Data Received From Rain Sensing Module  U0533 Invalid Data Received From Side Obstacle Detection Control Module Left  U0533 Invalid Data Received From Side Obstacle Detection Control Module Right  U0535 Invalid Data Received From Convenience Recall Module  U0536 Invalid Data Received From Convenience Recall Module  U0537 Invalid Data Received From Column Lock Module  U0538 Invalid Data Received From "Digital Audio Control Module C"  U0539 Invalid Data Received From "Digital Audio Control Module C"  U0530 Invalid Data Received From Image Processing Module "A"  U0530 Invalid Data Received From Image Processing Module "A"  U0531 Invalid Data Received From Image Processing Module "A"  U0532 Invalid Data Received From Image Processing Module "B"  U0533 Invalid Data Received From Image Processing Module "B"  U0544 Invalid Data Received From Headlamp Control Module "B"  U0545 Invalid Data Received From Parking Assist Control Module "B"  U0546 Invalid Data Received From Headlamp Control Module "B"  U0547 Invalid Data Received From Entrapment Control Module "B"  U0548 Invalid Data Received From Entrapment Control Module "B"  U0549 Invalid Data Received From Seat Control Module E"  U0549 Invalid Data Received From Seat Control Module E"  U0549 Invalid Data Received From Seat Control Module E"  U0549 Invalid Data Received From Intertainment Control Module  Invalid Data Received From Seat Control Module  Invalid Data Received From Intertor Lighting Control Module  Inval	U0521	Invalid Data Received From "Door Switch F"
U0524 Invalid Data Received From "Door Window Motor B"  U0525 Invalid Data Received From "Door Window Motor C"  U0526 Invalid Data Received From "Door Window Motor D"  U0527 Invalid Data Received From "Door Window Motor E"  U0528 Invalid Data Received From "Door Window Motor F"  U0529 Invalid Data Received From "Door Window Motor G"  U0520 Invalid Data Received From "Door Window Motor G"  U0520 Invalid Data Received From Heated Steering Wheel Module  U0531 Invalid Data Received From Rear Gate Module  U0532 Invalid Data Received From Rain Sensing Module  U0533 Invalid Data Received From Side Obstacle Detection Control Module Left  U0534 Invalid Data Received From Side Obstacle Detection Control Module Right  U0535 Invalid Data Received From Side Obstacle Detection Control Module Right  U0536 Invalid Data Received From Lateral Acceleration Sensor Module  U0537 Invalid Data Received From Convenience Recall Module  U0538 Invalid Data Received From Column Lock Module  U0539 Invalid Data Received From "Digital Audio Control Module C"  U0539 Invalid Data Received From "Digital Audio Control Module D"  U0530 Invalid Data Received From Image Processing Module "A"  U0530 Invalid Data Received From Image Processing Module "A"  U0531 Invalid Data Received From Image Processing Module "B"  U0532 Invalid Data Received From Headlamp Control Module "B"  U0533 Invalid Data Received From Headlamp Control Module "B"  U0544 Invalid Data Received From Headlamp Control Module "B"  U0545 Invalid Data Received From Entrapment Control Module "B"  U0546 Invalid Data Received From Entertainment Control Module "B"  U0547 Invalid Data Received From Seat Control Module "B"  U0548 Invalid Data Received From Seat Control Module F"  U0549 Invalid Data Received From Seat Control Module F"  U0540 Invalid Data Received From Seat Control Module F"  U0541 Invalid Data Received From Seat Control Module Rear "B"  U0542 Invalid Data Received From Seat Control Module Rear "B"  U0543 Invalid Data Received From Intertainment Control Module Rear "B"  U054	U0522	Invalid Data Received From "Door Switch G"
U0525 Invalid Data Received From "Door Window Motor C"  U0526 Invalid Data Received From "Door Window Motor D"  U0527 Invalid Data Received From "Door Window Motor E"  U0528 Invalid Data Received From "Door Window Motor F"  U0529 Invalid Data Received From "Door Window Motor G"  U0520 Invalid Data Received From Heated Steering Wheel Module  U0531 Invalid Data Received From Rar Gate Module  U0532 Invalid Data Received From Rain Sensing Module  U0533 Invalid Data Received From Side Obstacle Detection Control Module Right  U0534 Invalid Data Received From Side Obstacle Detection Control Module Right  U0535 Invalid Data Received From Convenience Recall Module  U0536 Invalid Data Received From Convenience Recall Module  U0537 Invalid Data Received From Column Lock Module  U0538 Invalid Data Received From "Digital Audio Control Module C"  U0539 Invalid Data Received From "Digital Audio Control Module C"  U0530 Invalid Data Received From Entrapment Control Module D"  U0531 Invalid Data Received From Image Processing Module "A"  U0532 Invalid Data Received From Image Processing Module "A"  U0533 Invalid Data Received From Image Processing Module "B"  U0534 Invalid Data Received From Image Processing Module "B"  U0535 Invalid Data Received From Image Processing Module "B"  U0541 Invalid Data Received From Intrapment Control Module "B"  U0542 Invalid Data Received From Headlamp Control Module "B"  U0543 Invalid Data Received From Headlamp Control Module "B"  U0544 Invalid Data Received From Running Board Control Module "B"  U0545 Invalid Data Received From Entertainment Control Module "B"  U0546 Invalid Data Received From Entertainment Control Module Front  U0547 Invalid Data Received From Seat Control Module Front  U0548 Invalid Data Received From Running Board Control Module  U0549 Invalid Data Received From Remote Accessory Module  U0540 Invalid Data Received From Entertainment Control Module Rear "B"  U0541 Invalid Data Received From Intertor Lighting Control Module  U0542 Invalid Data Received From Intertor Lighting	U0523	Invalid Data Received From "Door Window Motor A"
U0526 Invalid Data Received From "Door Window Motor D"  U0527 Invalid Data Received From "Door Window Motor E"  U0528 Invalid Data Received From "Door Window Motor F"  U0529 Invalid Data Received From "Door Window Motor G"  U052A Invalid Data Received From Heated Steering Wheel Module  U0531 Invalid Data Received From Rear Gate Module  U0532 Invalid Data Received From Rain Sensing Module  U0533 Invalid Data Received From Side Obstacle Detection Control Module Left  U0534 Invalid Data Received From Side Obstacle Detection Control Module Right  U0535 Invalid Data Received From Convenience Recall Module  U0536 Invalid Data Received From Convenience Recall Module  U0537 Invalid Data Received From Column Lock Module  U0538 Invalid Data Received From "Digital Audio Control Module C"  U0539 Invalid Data Received From "Digital Audio Control Module C"  U0530 Invalid Data Received From "Digital Audio Control Module D"  U0530 Invalid Data Received From Intrapment Control Module "A"  U0530 Invalid Data Received From Image Processing Module "A"  U0530 Invalid Data Received From Image Processing Module "B"  U0530 Invalid Data Received From Intrapment Control Module "B"  U0541 Invalid Data Received From Headlamp Control Module "B"  U0542 Invalid Data Received From Headlamp Control Module "B"  U0543 Invalid Data Received From Headlamp Control Module "B"  U0544 Invalid Data Received From Running Board Control Module "B"  U0545 Invalid Data Received From Entrapment Control Module "B"  U0546 Invalid Data Received From Entratinment Control Module "B"  U0547 Invalid Data Received From Entertainment Control Module Front  U0548 Invalid Data Received From Seat Control Module F"  U0549 Invalid Data Received From Seat Control Module Rear "B"  U0549 Invalid Data Received From Entertainment Control Module  U0540 Invalid Data Received From Seat Control Module Rear "B"  U0541 Invalid Data Received From Entertainment Control Module  U0542 Invalid Data Received From Seat Control Module  U0543 Invalid Data Received From Entertainment Control M	U0524	Invalid Data Received From "Door Window Motor B"
U0527	U0525	Invalid Data Received From "Door Window Motor C"
U0528 Invalid Data Received From "Door Window Motor F" U0529 Invalid Data Received From "Door Window Motor G" U052A Invalid Data Received From Heated Steering Wheel Module U0531 Invalid Data Received From Rear Gate Module U0532 Invalid Data Received From Rain Sensing Module U0533 Invalid Data Received From Side Obstacle Detection Control Module Left U0534 Invalid Data Received From Side Obstacle Detection Control Module Right U0535 Invalid Data Received From Convenience Recall Module U0536 Invalid Data Received From Convenience Recall Module U0537 Invalid Data Received From Column Lock Module U0538 Invalid Data Received From "Digital Audio Control Module C" U0539 Invalid Data Received From "Digital Audio Control Module D" U0530 Invalid Data Received From "Digital Audio Control Module "A" U0530 Invalid Data Received From Image Processing Module "A" U0530 Invalid Data Received From Image Processing Module "A" U0530 Invalid Data Received From Image Processing Module "B" U0531 Invalid Data Received From Image Processing Module "B" U0532 Invalid Data Received From Image Processing Module "B" U0534 Invalid Data Received From Headlamp Control Module "B" U0541 Invalid Data Received From Headlamp Control Module "B" U0542 Invalid Data Received From Headlamp Control Module "B" U0543 Invalid Data Received From Parking Assist Control Module "B" U0544 Invalid Data Received From Entratament Control Module "B" U0545 Invalid Data Received From Entertainment Control Module Front U0546 Invalid Data Received From Entertainment Control Module Front U0547 Invalid Data Received From Remote Accessory Module U0548 Invalid Data Received From Remote Accessory Module U0549 Invalid Data Received From Intertainment Control Module Rear "B" U0549 Invalid Data Received From Intertainment Control Module U0540 Invalid Data Received From Intertainment Control Module U0541 Invalid Data Received From Intertor Lighting Control Module	U0526	Invalid Data Received From "Door Window Motor D"
U0529	U0527	Invalid Data Received From "Door Window Motor E"
U052A   Invalid Data Received From Heated Steering Wheel Module   U0531   Invalid Data Received From Rear Gate Module   U0532   Invalid Data Received From Rain Sensing Module   U0533   Invalid Data Received From Side Obstacle Detection Control Module   Left   U0534   Invalid Data Received From Side Obstacle Detection Control Module   Right   U0535   Invalid Data Received From Convenience Recall Module   U0536   Invalid Data Received From Lateral Acceleration Sensor Module   U0537   Invalid Data Received From Column Lock Module   U0538   Invalid Data Received From "Digital Audio Control Module C"   U0539   Invalid Data Received From "Digital Audio Control Module D"   U0530   Invalid Data Received From "Digital Audio Control Module "A"   U0538   Invalid Data Received From Intrapment Control Module "A"   U0530   Invalid Data Received From Image Processing Module "A"   U0530   Invalid Data Received From Image Processing Module "B"   U0530   Invalid Data Received From Image Processing Module "B"   U0541   Invalid Data Received From Entrapment Control Module "B"   U0542   Invalid Data Received From Headlamp Control Module "B"   U0543   Invalid Data Received From Headlamp Control Module "B"   U0545   Invalid Data Received From Entrapment Control Module "B"   U0546   Invalid Data Received From Entertainment Control Module "B"   U0547   Invalid Data Received From Entertainment Control Module Front   U0548   Invalid Data Received From Entertainment Control Module Front   U0549   Invalid Data Received From Running Board Control Module Rear "B"   U0548   Invalid Data Received From Remote Accessory Module   U0548   Invalid Data Received From Remote Accessory Module   U0548   Invalid Data Received From Entertainment Control Module Rear "B"   U0549   Invalid Data Received From Entertainment Control Module Rear "B"   U0549   Invalid Data Received From Entertainment Control Module Rear "B"   U0548   Invalid Data Received From Entertainment Control Module Rear "B"   U0549   Invalid Data Received From Entertainment Control Modu	U0528	Invalid Data Received From "Door Window Motor F"
U0531   Invalid Data Received From Rear Gate Module   U0532   Invalid Data Received From Rain Sensing Module   U0533   Invalid Data Received From Side Obstacle Detection Control Module   Left   U0534   Invalid Data Received From Side Obstacle Detection Control Module   Right   U0535   Invalid Data Received From Convenience Recall Module   U0536   Invalid Data Received From Lateral Acceleration Sensor Module   U0537   Invalid Data Received From Column Lock Module   U0538   Invalid Data Received From "Digital Audio Control Module C"   U0539   Invalid Data Received From "Digital Audio Control Module D"   U0530   Invalid Data Received From Entrapment Control Module "A"   U0538   Invalid Data Received From Entrapment Control Module "A"   U0538   Invalid Data Received From Image Processing Module "A"   U0530   Invalid Data Received From Image Processing Module "B"   U0541   Invalid Data Received From Image Processing Module "B"   U0542   Invalid Data Received From Headlamp Control Module "B"   U0543   Invalid Data Received From Headlamp Control Module "B"   U0544   Invalid Data Received From Headlamp Control Module "B"   U0545   Invalid Data Received From Running Board Control Module "B"   U0546   Invalid Data Received From Entertainment Control Module Front   U0547   Invalid Data Received From Entertainment Control Module Front   U0548   Invalid Data Received From Entertainment Control Module Front   U0549   Invalid Data Received From Remote Accessory Module   U0548   Invalid Data Received From Entertainment Control Module Rear "B"   U0549   Invalid Data Received From Entertainment Control Module Rear "B"   U0549   Invalid Data Received From Entertainment Control Module Rear "B"   U0549   Invalid Data Received From Entertainment Control Module Rear "B"   U0551   Invalid Data Received From Interior Lighting Control Module   U0551   Invalid Data Received From Interior Lighting Control Module   U0552   Invalid Data Received From Running Board Control Module   U0552   Invalid Data Received From Running Board Control M	U0529	Invalid Data Received From "Door Window Motor G"
U0532	U052A	Invalid Data Received From Heated Steering Wheel Module
U0533	U0531	Invalid Data Received From Rear Gate Module
U0534 Invalid Data Received From Side Obstacle Detection Control Module Right U0535 Invalid Data Received From Convenience Recall Module U0536 Invalid Data Received From Lateral Acceleration Sensor Module U0537 Invalid Data Received From Column Lock Module U0538 Invalid Data Received From "Digital Audio Control Module C" U0539 Invalid Data Received From "Digital Audio Control Module D" U053A Invalid Data Received From Entrapment Control Module "A" U053B Invalid Data Received From Image Processing Module "A" U053C Invalid Data Received From Image Processing Module "B" U053D Invalid Data Received From Image Processing Module "B" U0541 Invalid Data Received From Entrapment Control Module "B" U0542 Invalid Data Received From Headlamp Control Module "B" U0543 Invalid Data Received From Headlamp Control Module "B" U0544 Invalid Data Received From Parking Assist Control Module "B" U0545 Invalid Data Received From Running Board Control Module U0546 Invalid Data Received From Entertainment Control Module U0547 Invalid Data Received From Entertainment Control Module Front U0549 Invalid Data Received From Seat Control Module E" U0549 Invalid Data Received From Remote Accessory Module U0540 Invalid Data Received From Entertainment Control Module Rear "B" U0541 Invalid Data Received From Entertainment Control Module U0542 Invalid Data Received From Entertainment Control Module Rear "B" U0543 Invalid Data Received From Entertainment Control Module U0544 Invalid Data Received From Entertainment Control Module U0545 Invalid Data Received From Intertior Lighting Control Module U0546 Invalid Data Received From Intertior Lighting Control Module U0551 Invalid Data Received From Impact Classification System Module U0552 Invalid Data Received From Running Board Control Module	U0532	Invalid Data Received From Rain Sensing Module
U0535 Invalid Data Received From Convenience Recall Module U0536 Invalid Data Received From Lateral Acceleration Sensor Module U0537 Invalid Data Received From Column Lock Module U0538 Invalid Data Received From "Digital Audio Control Module C" U0539 Invalid Data Received From "Digital Audio Control Module D" U0530 Invalid Data Received From Entrapment Control Module "A" U0531 Invalid Data Received From Image Processing Module "A" U0532 Invalid Data Received From Image Processing Module "B" U0530 Invalid Data Received From Image Processing Module "B" U0541 Invalid Data Received From Entrapment Control Module "B" U0542 Invalid Data Received From Headlamp Control Module "B" U0543 Invalid Data Received From Headlamp Control Module "B" U0544 Invalid Data Received From Parking Assist Control Module "B" U0545 Invalid Data Received From Entertainment Control Module "B" U0546 Invalid Data Received From Entertainment Control Module Front U0547 Invalid Data Received From Entertainment Control Module Front U0548 Invalid Data Received From "Seat Control Module E" U0549 Invalid Data Received From Remote Accessory Module U0540 Invalid Data Received From Remote Accessory Module U0541 Invalid Data Received From Entertainment Control Module Rear "B" U0543 Invalid Data Received From Entertainment Control Module Rear "B" U0544 Invalid Data Received From Entertainment Control Module Rear "B" U0545 Invalid Data Received From Interior Lighting Control Module U0551 Invalid Data Received From Impact Classification System Module U0552 Invalid Data Received From Running Board Control Module "B"	U0533	Invalid Data Received From Side Obstacle Detection Control Module Left
U0536 Invalid Data Received From Lateral Acceleration Sensor Module U0537 Invalid Data Received From Column Lock Module U0538 Invalid Data Received From "Digital Audio Control Module C" U0539 Invalid Data Received From "Digital Audio Control Module D" U0530 Invalid Data Received From Entrapment Control Module "A" U0531 Invalid Data Received From Image Processing Module "A" U0532 Invalid Data Received From Image Processing Module "B" U0533 Invalid Data Received From Image Processing Module "B" U0534 Invalid Data Received From Entrapment Control Module "B" U0541 Invalid Data Received From Entrapment Control Module "B" U0542 Invalid Data Received From Headlamp Control Module "B" U0543 Invalid Data Received From Headlamp Control Module "B" U0544 Invalid Data Received From Parking Assist Control Module "B" U0545 Invalid Data Received From Running Board Control Module U0546 Invalid Data Received From Entertainment Control Module Front U0547 Invalid Data Received From "Seat Control Module E" U0548 Invalid Data Received From Remote Accessory Module U0549 Invalid Data Received From Remote Accessory Module U0540 Invalid Data Received From Entertainment Control Module Rear "B" U0541 Invalid Data Received From Entertainment Control Module Rear "B" U0543 Invalid Data Received From Entertainment Control Module Rear "B" U0544 Invalid Data Received From Entertainment Control Module Rear "B" U0545 Invalid Data Received From Interior Lighting Control Module U0551 Invalid Data Received From Impact Classification System Module U0552 Invalid Data Received From Running Board Control Module "B"	U0534	Invalid Data Received From Side Obstacle Detection Control Module Right
U0537	U0535	Invalid Data Received From Convenience Recall Module
U0538 Invalid Data Received From "Digital Audio Control Module C"  U0539 Invalid Data Received From "Digital Audio Control Module D"  U053A Invalid Data Received From Entrapment Control Module "A"  U053B Invalid Data Received From Image Processing Module "A"  U053C Invalid Data Received From Image Processing Module "B"  U053D Invalid Data Received From Image Processing Module "C"  U0541 Invalid Data Received From Entrapment Control Module "B"  U0542 Invalid Data Received From Headlamp Control Module "B"  U0543 Invalid Data Received From Headlamp Control Module "B"  U0544 Invalid Data Received From Parking Assist Control Module "B"  U0545 Invalid Data Received From Running Board Control Module  U0546 Invalid Data Received From Entertainment Control Module Front  U0547 Invalid Data Received From "Seat Control Module E"  U0548 Invalid Data Received From "Seat Control Module F"  U0549 Invalid Data Received From Remote Accessory Module  U054A Invalid Data Received From Entertainment Control Module Rear "B"  U054B Invalid Data Received From Interior Lighting Control Module  U0551 Invalid Data Received From Impact Classification System Module  U0552 Invalid Data Received From Running Board Control Module "B"	U0536	Invalid Data Received From Lateral Acceleration Sensor Module
U0539	U0537	Invalid Data Received From Column Lock Module
U053A Invalid Data Received From Entrapment Control Module "A"  U053B Invalid Data Received From Image Processing Module "A"  U053C Invalid Data Received From Image Processing Module "B"  U053D Invalid Data Received From Image Processing Module "C"  U0541 Invalid Data Received From Entrapment Control Module "B"  U0542 Invalid Data Received From Headlamp Control Module "A"  U0543 Invalid Data Received From Headlamp Control Module "B"  U0544 Invalid Data Received From Parking Assist Control Module "B"  U0545 Invalid Data Received From Running Board Control Module  U0546 Invalid Data Received From Entertainment Control Module Front  U0547 Invalid Data Received From "Seat Control Module E"  U0548 Invalid Data Received From "Seat Control Module F"  U0549 Invalid Data Received From Remote Accessory Module  U054A Invalid Data Received From Entertainment Control Module Rear "B"  U054B Invalid Data Received From Interior Lighting Control Module  U0551 Invalid Data Received From Impact Classification System Module  U0552 Invalid Data Received From Running Board Control Module "B"	U0538	Invalid Data Received From "Digital Audio Control Module C"
U053B Invalid Data Received From Image Processing Module "A"  U053C Invalid Data Received From Image Processing Module "B"  U053D Invalid Data Received From Image Processing Module "C"  U0541 Invalid Data Received From Entrapment Control Module "B"  U0542 Invalid Data Received From Headlamp Control Module "A"  U0543 Invalid Data Received From Headlamp Control Module "B"  U0544 Invalid Data Received From Parking Assist Control Module "B"  U0545 Invalid Data Received From Running Board Control Module  U0546 Invalid Data Received From Entertainment Control Module Front  U0547 Invalid Data Received From "Seat Control Module E"  U0548 Invalid Data Received From "Seat Control Module F"  U0549 Invalid Data Received From Remote Accessory Module  U054A Invalid Data Received From Entertainment Control Module Rear "B"  U054B Invalid Data Received From Interior Lighting Control Module  U0551 Invalid Data Received From Impact Classification System Module  U0552 Invalid Data Received From Running Board Control Module "B"	U0539	Invalid Data Received From "Digital Audio Control Module D"
U053C Invalid Data Received From Image Processing Module "B"  U053D Invalid Data Received From Image Processing Module "C"  U0541 Invalid Data Received From Entrapment Control Module "B"  U0542 Invalid Data Received From Headlamp Control Module "A"  U0543 Invalid Data Received From Headlamp Control Module "B"  U0544 Invalid Data Received From Parking Assist Control Module "B"  U0545 Invalid Data Received From Running Board Control Module  U0546 Invalid Data Received From Entertainment Control Module Front  U0547 Invalid Data Received From "Seat Control Module E"  U0548 Invalid Data Received From "Seat Control Module F"  U0549 Invalid Data Received From Remote Accessory Module  U054A Invalid Data Received From Entertainment Control Module Rear "B"  U054B Invalid Data Received From Interior Lighting Control Module  U0551 Invalid Data Received From Impact Classification System Module  U0552 Invalid Data Received From Running Board Control Module "B"	U053A	Invalid Data Received From Entrapment Control Module "A"
U053D Invalid Data Received From Image Processing Module "C" U0541 Invalid Data Received From Entrapment Control Module "B"  U0542 Invalid Data Received From Headlamp Control Module "A"  U0543 Invalid Data Received From Headlamp Control Module "B"  U0544 Invalid Data Received From Parking Assist Control Module "B"  U0545 Invalid Data Received From Running Board Control Module  U0546 Invalid Data Received From Entertainment Control Module Front  U0547 Invalid Data Received From "Seat Control Module E"  U0548 Invalid Data Received From "Seat Control Module F"  U0549 Invalid Data Received From Remote Accessory Module  U054A Invalid Data Received From Entertainment Control Module Rear "B"  U054B Invalid Data Received From Interior Lighting Control Module  U0551 Invalid Data Received From Impact Classification System Module  U0552 Invalid Data Received From Running Board Control Module "B"	U053B	Invalid Data Received From Image Processing Module "A"
U0541 Invalid Data Received From Entrapment Control Module "B"  U0542 Invalid Data Received From Headlamp Control Module "A"  U0543 Invalid Data Received From Headlamp Control Module "B"  U0544 Invalid Data Received From Parking Assist Control Module "B"  U0545 Invalid Data Received From Running Board Control Module  U0546 Invalid Data Received From Entertainment Control Module Front  U0547 Invalid Data Received From "Seat Control Module E"  U0548 Invalid Data Received From "Seat Control Module F"  U0549 Invalid Data Received From Remote Accessory Module  U054A Invalid Data Received From Entertainment Control Module Rear "B"  U054B Invalid Data Received From Interior Lighting Control Module  U0551 Invalid Data Received From Impact Classification System Module  U0552 Invalid Data Received From Running Board Control Module "B"	U053C	Invalid Data Received From Image Processing Module "B"
U0542 Invalid Data Received From Headlamp Control Module "A"  U0543 Invalid Data Received From Headlamp Control Module "B"  U0544 Invalid Data Received From Parking Assist Control Module "B"  U0545 Invalid Data Received From Running Board Control Module  U0546 Invalid Data Received From Entertainment Control Module Front  U0547 Invalid Data Received From "Seat Control Module E"  U0548 Invalid Data Received From "Seat Control Module F"  U0549 Invalid Data Received From Remote Accessory Module  U054A Invalid Data Received From Entertainment Control Module Rear "B"  U054B Invalid Data Received From Interior Lighting Control Module  U0551 Invalid Data Received From Impact Classification System Module  U0552 Invalid Data Received From Running Board Control Module "B"	U053D	Invalid Data Received From Image Processing Module "C"
U0543 Invalid Data Received From Headlamp Control Module "B"  U0544 Invalid Data Received From Parking Assist Control Module "B"  U0545 Invalid Data Received From Running Board Control Module  U0546 Invalid Data Received From Entertainment Control Module Front  U0547 Invalid Data Received From "Seat Control Module E"  U0548 Invalid Data Received From "Seat Control Module F"  U0549 Invalid Data Received From Remote Accessory Module  U054A Invalid Data Received From Entertainment Control Module Rear "B"  U054B Invalid Data Received From Interior Lighting Control Module  U0551 Invalid Data Received From Impact Classification System Module  U0552 Invalid Data Received From Running Board Control Module "B"	U0541	Invalid Data Received From Entrapment Control Module "B"
U0544 Invalid Data Received From Parking Assist Control Module "B"  U0545 Invalid Data Received From Running Board Control Module  U0546 Invalid Data Received From Entertainment Control Module Front  U0547 Invalid Data Received From "Seat Control Module E"  U0548 Invalid Data Received From "Seat Control Module F"  U0549 Invalid Data Received From Remote Accessory Module  U054A Invalid Data Received From Entertainment Control Module Rear "B"  U054B Invalid Data Received From Interior Lighting Control Module  U0551 Invalid Data Received From Impact Classification System Module  U0552 Invalid Data Received From Running Board Control Module "B"	U0542	Invalid Data Received From Headlamp Control Module "A"
U0545 Invalid Data Received From Running Board Control Module U0546 Invalid Data Received From Entertainment Control Module Front U0547 Invalid Data Received From "Seat Control Module E" U0548 Invalid Data Received From "Seat Control Module F" U0549 Invalid Data Received From Remote Accessory Module U054A Invalid Data Received From Entertainment Control Module Rear "B" U054B Invalid Data Received From Interior Lighting Control Module U0551 Invalid Data Received From Impact Classification System Module U0552 Invalid Data Received From Running Board Control Module "B"	U0543	Invalid Data Received From Headlamp Control Module "B"
U0546 Invalid Data Received From Entertainment Control Module Front U0547 Invalid Data Received From "Seat Control Module E" U0548 Invalid Data Received From "Seat Control Module F" U0549 Invalid Data Received From Remote Accessory Module U054A Invalid Data Received From Entertainment Control Module Rear "B" U054B Invalid Data Received From Interior Lighting Control Module U0551 Invalid Data Received From Impact Classification System Module U0552 Invalid Data Received From Running Board Control Module "B"	U0544	Invalid Data Received From Parking Assist Control Module "B"
U0547 Invalid Data Received From "Seat Control Module E" U0548 Invalid Data Received From "Seat Control Module F" U0549 Invalid Data Received From Remote Accessory Module U054A Invalid Data Received From Entertainment Control Module Rear "B" U054B Invalid Data Received From Interior Lighting Control Module U0551 Invalid Data Received From Impact Classification System Module U0552 Invalid Data Received From Running Board Control Module "B"	U0545	Invalid Data Received From Running Board Control Module
U0548 Invalid Data Received From "Seat Control Module F" U0549 Invalid Data Received From Remote Accessory Module U054A Invalid Data Received From Entertainment Control Module Rear "B" U054B Invalid Data Received From Interior Lighting Control Module U0551 Invalid Data Received From Impact Classification System Module U0552 Invalid Data Received From Running Board Control Module "B"	U0546	Invalid Data Received From Entertainment Control Module Front
U0549 Invalid Data Received From Remote Accessory Module U054A Invalid Data Received From Entertainment Control Module Rear "B" U054B Invalid Data Received From Interior Lighting Control Module U0551 Invalid Data Received From Impact Classification System Module U0552 Invalid Data Received From Running Board Control Module "B"	U0547	Invalid Data Received From "Seat Control Module E"
U054A Invalid Data Received From Entertainment Control Module Rear "B" U054B Invalid Data Received From Interior Lighting Control Module U0551 Invalid Data Received From Impact Classification System Module U0552 Invalid Data Received From Running Board Control Module "B"	U0548	Invalid Data Received From "Seat Control Module F"
U054B Invalid Data Received From Interior Lighting Control Module U0551 Invalid Data Received From Impact Classification System Module U0552 Invalid Data Received From Running Board Control Module "B"	U0549	Invalid Data Received From Remote Accessory Module
U0551 Invalid Data Received From Impact Classification System Module U0552 Invalid Data Received From Running Board Control Module "B"	U054A	Invalid Data Received From Entertainment Control Module Rear "B"
U0552 Invalid Data Received From Running Board Control Module "B"	U054B	Invalid Data Received From Interior Lighting Control Module
· · · · · · · · · · · · · · · · · · ·	U0551	Invalid Data Received From Impact Classification System Module
U0553 Invalid Data Received From Lighting Control Module Rear "B"	U0552	Invalid Data Received From Running Board Control Module "B"
	U0553	Invalid Data Received From Lighting Control Module Rear "B"

U0554	Invalid Data Received From Accessory Protocol Interface Module
U0555	Invalid Data Received From Remote Start Module
U0556	Invalid Data Received From Front Display Interface Module
U0557	Invalid Data Received From Front Controls Interface Module "A"
U0558	Invalid Data Received From Front Controls/Display Interface Module
U0559	Invalid Data Received From Radio Transceiver
U055A	Invalid Data Received From Special Purpose Vehicle Control Module "A"
U055B	Invalid Data Received From Special Purpose Vehicle Control Module "B"
U055C	Invalid Data Received From Special Purpose Vehicle Control Module "C"
U055D	Invalid Data Received From Special Purpose Vehicle Control Module "D"
U055E	Invalid Data Received From Front Controls Interface Module "B"
U0561	Invalid Data Received From Seat Control Switch Module "A"
U0562	Invalid Data Received From Seat Control Switch Module "B"
U0563	Invalid Data Received From Audio Amplifier "B"
U0564	Invalid Data Received From Speech Recognition Module
U0565	Invalid Data Received From Camera Module Rear
U0587	Invalid Data Received From With Radiator Anti Tamper Device
U0588	Invalid Data Received From Transmission Fluid Pump Module
U0589	Invalid Data Received From DC to AC Converter Control Module "A"
U058A	Invalid Data Received From DC to AC Converter Control Module "B"
U0592	Invalid Data Received From Gear Shift Control Module "B"
U0593	Invalid Data Received From Drive Motor Control Module "B"
U0594	Invalid Data Received From Hybrid Powertrain Control Module
U0595	Invalid Data Received From Powertrain Control Monitor Module
U0596	Invalid Data Received From AC to AC Converter Control Module
U0597	Invalid Data Received From AC to DC Converter Control Module "A"
U0598	Invalid Data Received From AC to DC Converter Control Module "B"
U0599	Invalid Data Received From DC to DC Converter Control Module "A"
U059A	Invalid Data Received From DC to DC Converter Control Module "B"
U059B	Invalid Data Received From Hybrid Battery Pack Sensor Module
U059C	Invalid Data Received From Drive Motor Control Module "C"
U059D	Invalid Data Received From Drive Motor Control Module "D"
U059E	Invalid Data Received From NOX Sensor "A"
U059F	Invalid Data Received From NOX Sensor "B"
U1000	Manufacturer Controlled DTC
U2000	Manufacturer Controlled DTC
U3000	Control Module
U3001	Control Module Improper Shutdown

U3002	Vehicle Identification Number
U3003	Battery Voltage
U3004	Accessory Power Relay
U3005	Retained Accessory Power
U3006	Control Module Input Power "A"
U3007	Control Module Input Power "B"
U3008	Control Module Ground "A"
U3009	Control Module Ground "B"
U300A	Ignition Switch
U300B	Ignition Input Accessory/On/Start
U300C	Ignition Input Off/On/Start
U300D	Ignition Input On/Start
U300E	Ignition Input On
U300F	Ignition Input Accessory
U3010	Ignition Input Start
U3011	Ignition Input Off